

# Moving beyond transparency











### Republic of the Philippines

Department of Environment and Natural Resources

## Mines and Geosciences Bureau

### Message from the Director

First, I would like to congratulate the Philippine Extractive Industries Transparency Initiative (PH-EITI) for achieving compliant status and being recognized as the first country to achieve satisfactory progress against the 2016 EITI Standard. This is a great milestone in the Philippine EITI implementation.

Before, when I was at the Mines and Geosciences Bureau (MGB) Regional Office (RO) No. XI, I knew little about EITI when it was launched in February of 2012. We, at the Regional Offices, were already informed that DENR-MGB is part of the EITI and committed to provide all information needed to complete the Annual Report. As part of the family of DENR-MGB, MGB RO No. XI regularly provides data to MGB Central Office and participated in all activities and projects of the PH-EITI.

Now that I was designated as the Acting MGB Director, rest assured that we will continue to provide full support to the PH-EITI in achieving its objectives especially in promoting transparency as well as improving the natural resources governance.

Currently, the DENR-MGB is working on the recommendations of the Multi-Stakeholder Group on the standardization of monitoring of all operating mines. We have already piloted the Integrated Safety and Health, Environment, and Social Development Monitoring Checklist in CARAGA region, the Mining Capital of the Philippines, and evaluation of its results is in progress. Eventually, by 2018, the same will be fully implemented. Likewise, the MGB has created monitoring teams for the CARAGA Region, through Special Order No. 2017-114, to augment the technical workforce of the MGB Regional Office No. XIII in the conduct of quarterly monitoring of operating mines, initially focusing on nickel mines in the Region. These are in addition to the issuance of DENR Administrative Order No. 2017-07 which mandated the participation of mining contractors in PH-EITI.

These are just among the reforms initiated and introduced by the DENR-MGB for the improvement of our natural resources governance. We, at the DENR-MGB, commit that we will strive to implement reforms and updates in our system, particularly in disclosing and timely submission of information for the successful implementation of the EITI process to maintain our current status as a compliant country, aligned with the objectives of the EITI.

Finally, I would like to congratulate the people behind the completion of the fourth country report. "Mabuhay Tayong Lahat!" Again, CONGRATULATIONS.





# Message from the Chamber of Mines of the Philippines

Congratulations to the Philippine Extractive Industries Transparency Initiative Multi-Stakeholder Group (PH-EITI MSG) and National Secretariat on the publication of another remarkable country report.

The country's first three reports have been recognized by the EITI international community for their comprehensiveness and for helping drive significant reforms in mining revenue distribution and management. They are testaments to the cooperation, respect, and understanding shared by all stakeholders represented in the MSG. The 3rd Report, in particular, was subject of the Philippines' Validation by the EITI Board this year, which process resulted in our country being declared the first to achieve 'satisfactory progress' against the latest EITI Standard—truly a significant achievement.

This year's Report builds on the progress of its predecessors by covering two fiscal years (2015-2016), thereby enhancing its relevance and materiality as a source of data on the extractive industry. It also includes a pilot report on the non-metallic mining sector, and improved LGU reporting from use of the enhanced Environment and Natural Resources Data Management Tool (ENRDMT).

Given the PH-EITI's measured success, the challenge for all is to sustain the fervor of involved stakeholders and ensure material progress in the areas and activities identified by the PH-EITI MSG in its annual workplan. The forthcoming requirement to include beneficial ownership reporting in future country reports will also be a daunting task for the MSG and its champions.

For the Chamber of Mines, we reiterate our unwavering commitment to transparency. Our sustained engagement with our partners in civil society organizations and government through the PH-EITI continues to yield positive results, and we are encouraged to take even bolder steps to expand our transparency reporting to other initiatives that will include our environmental protection and social development activities. We will also continue to participate in the PH-EITI's regional roadshows, to better inform the public of the real contributions of the mining industry to the country's economy, and to receive much-needed feedback on our key initiatives.

PH-EITI is no longer just about reporting on extractive industry revenues. It has broadened its use to become a platform for studied debate and discussion on the extractive industry, often leading to beneficial improvements in mining revenue management. We hope that our work in the PH-EITI will serve as basis for future government policies that will lead to more rational regulation, effect much-needed reform in the sector, and yield a robust and competitive mining industry.



Chairman, Chamber of Mines of the Philippines



## Message from the Philippine Petroleum Association of the Upstream Industry (Oil & Gas), Inc. (PAP)

The Fourth Country Report is another significant milestone to the country's journey to become a fully Compliant Member of the Extractive Industries Transparency Initiative (EITI). Only last October, the Philippines was recognized as the first country to meet all the requirements of the EITI Standard. The product of the endeavors of the different stakeholders in the extractive industries cohesively working together and continuing to learn and improve from previous years' lessons and experiences. The Fourth Country Report is another significant milestone to the country's journey to become a fully compliant member of the Extractive Industries Transparency Initiative (EITI).

The Philippine upstream petroleum industry has been challenged by the depressed crude oil price and a declining production rate from the maturing oil fields in offshore Northwest Palawan. Correspondingly, government shares and taxes from the upstream oil industry have significantly declined. However, the zero variance between payments made by the upstream oil and gas companies and the revenues received by government collecting agencies as validated by the Independent Auditor is noteworthy and a testament that transparency can be done.

The Petroleum Association of the Philippines is looking forward to another year of productive collaboration among government, industry, and civil society in responsibly exploring, developing, and utilizing the indigenous petroleum resources for the benefit of the Filipino people. We are also looking forward to being a partner in the country's quest to become a fully compliant member of the EITI.

Congratulations and Mabuhay!



**ANTHONY P. FERRER**President, Petroleum Association of the Philippines



## Message from Bantay Kita

We congratulate the Philippine Extractive Industries Transparency Initiative (PH-EITI) for producing the Fourth Country Report. We are pleased to see that PH-EITI took into account the recommendations for more timely reporting. This Fourth PH-EITI Country Report contains data from 2015 and 2016. Previous reports reflected the fiscal year two years prior.

We recognize the efforts of all stakeholders – the Department of Finance for their leadership in steering the EITI process; the industry for their openness and willingness to sustain their substantial participation; and the CSOs and the communities who have decided to engage in this meaningful process. Everyone's contribution is necessary for the PH-EITI process to be successful.

The efforts of PH-EITI have also been recognized by the international community. In October 2017, the Philippines was acknowledged as the first country to make satisfactory progress against the 2016 EITI Standard. Beyond compliance, contributing to the community's well-being through improved natural resource governance is the ultimate objective. To sustain the efforts of PH-EITI, Bantay Kita appeals for its institutionalization by law.

Transparency is necessary for governance to advance. Information disclosed by PH-EITI has the potential to serve as a sound basis for assessment, learning, decision making and input to policy change. To achieve this, access and dissemination of data to stakeholders is crucial.

We appreciate the creation of the Environment and Natural Resources Data Management Tool (ENRDMT) as an offshoot of a PH-EITI recommendation for data disaggregation. The ENRDMT has the capacity to track local government revenue share from extractives and expenditures made against it by local governments.

The ENRDMT has the ability to illustrate sectoral priorities of a local government based on spending. It can demonstrate if the funds were used for the purpose stipulated by law. This tool has the potential to produce indicators that can gauge the economic impact of extractives on communities. It can also estimate allocation for each local government unit from national wealth. Bantay Kita sees this is an important step towards mainstreaming EITI at the local level. Embedding EITI principles in the subnational would guarantee continuity of efforts.

Beyond transparency, it is crucial that citizens assess the PH-EITI Report and use findings to their benefit. To realize this, we consider several conditions necessary: PH-EITI data is presented in a more comprehensible and relevant manner; capacities of stakeholders to analyze information are enhanced; and platforms and mechanisms for genuine community engagement are present.

Accountability is also a pre-requisite for governance to prosper. Beneficial ownership reporting is a concrete step towards its achievement. Bantay Kita applauds the PH-EITI efforts in this direction. We are hopeful that once a database is created, it will help communities hold individuals to account. In the long run, we look forward to the establishment of redress and grievance mechanisms that citizens can access with confidence.



## Message from Bantay Kita

To contribute to the achievement of improved natural resource governance, Bantay Kita calls upon members of the PH-EITI Multi-stakeholder Group (MSG) to provide timelines for their commitments, and adhere to them. We appeal that reporting entities increase disclosure of timely, comprehensive, disaggregated and relevant data. Bantay Kita believes that the full impact of extractives can only be appreciated if social and environmental concerns are given equal weight as economic impacts. As such, we strongly encourage the PH-EITI to broaden its scope.

We enjoin the participation of all large-scale metallic mining companies. We welcome the initial participation of non-metallic large-scale mines. We regret that Semirara Mining and Power Corporation (SMPC) has never participated in the PH-EITI process. SMPC is the only material coal company in the country. Bantay Kita urges regulatory agencies to exercise their function over the industries they supervise. We anticipate the Department of Environment and Natural Resources to implement Administrative Order 2017-07, which compels the participation of all mining contractors in EITI.

We implore the National Commission on Indigenous Peoples to promote IP rights and their well-being in the stewardship of natural resources within their ancestral domain. Bantay Kita is committed to work towards an improved understanding and utilization of the PH-EITI Report by stakeholders and to broaden civic space. Further, we pledge to push for natural resource governance reforms anchored on equity and inclusivity.

Bantay Kita respects the diverse perspectives of PH-EITI MSG members. Despite our differences, we are one in our belief that extractives, when managed well can contribute to sustainable and equitable economic growth and social development.



We, the members of the Philippine Extractive Industries Transparency Initiative Multi-Stakeholder Group, have reviewed this 4<sup>th</sup> Country Report to our satisfaction and hereby approve and endorse the same to the EITI International Board.

Signed this 30th day of December 2017.

Mr. Jayan S. hluta HON. MA. TERESA S. HABITAN

Assistant Secretary
Department of Finance

MR. GERARD H. BRIMO

Chairman

Chamber of Mines of the Philippines

MR. ANTHONY P. FERRER

President

Petroleum Association of the Philippines

MR. CHADWICK G. LLANOS

Chairperson

United Sibonga Residents for Environmental Protection and Development\*

<sup>\*</sup> A member organization of Bantay Kita-Publish What You Pay Philippines

# **Contents**

| Chap  | Chapter 1                                     |     |
|-------|---|-----|
| I.    | The legal framework                           | 2   |
| II.   | Exploration and production                    | 71  |
| III.  | Revenue allocations                           | 123 |
| IV.   | Social and economic spending                  | 129 |
| V.    | Others  | 146 |
|       |   |     |
| Chap  | oter 2  | 170 |
| I.    | Executive Summary                             | 171 |
| II.   | The reconciliation process                    | 222 |
| III.  | Reconciliation results overview               | 223 |
| IV.   | Key findings for LGUs                         | 346 |
| V.    | Deep dive into variances                      | 372 |
| VI.   | Scope of the report                           | 391 |
| VII.  | Methodology                                   | 401 |
| VIII. | Discrepancies                                 | 406 |
| IX.   | Audit procedures                              | 428 |
| X.    | Recommendations                               | 430 |
| XI.   | MSG recommendation and assessment of progress | 432 |
|       |   |     |
| List  | of annexes                                    | 441 |
| Lega  | Legal references                              |     |
| Abbr  | Abbreviations                                 |     |
| Anne  | x   | 448 |

# List of tables, figures, illustrations

| Tabl | es   |    |
|------|--|----|
| 1    | List of mining companies ordered for closure   | 10 |
| 2    | Summary of proposed streamlining of applications   | 14 |
| 3    | Permits granted for non-metallic mineral production  | 22 |
| 4    | List of EPs awarded in 2015  | 23 |
| 5    | List of EPs awarded in 2016  | 24 |
| 6    | List of approved renewal of MPSAs in 2016  | 26 |
| 7    | List of MPSAs transferred/assigned in 2015   | 26 |
| 8    | List of MPSAs transferred/assigned in 2016   | 27 |
| 9    | List of MPSA with approved area expansion as of 31 October 2017  | 28 |
| 10   | List of ISAGs awarded in 2015 and 2016   | 29 |
| 11   | Status of MPSAs as of October 2017   | 33 |
| 12   | List of operating metallic mines in the Philippines as of December 2015  | 35 |
| 13   | List of operating metallic mines in the Philippines as of December 2016  | 36 |
| 14   | Number metallic mines per region as at December 2015 and 2016  | 38 |
| 15   | List of operating non-metallic mines in the Philippines as of December 2015  | 39 |
| 16   | List of operating non-metallic mines in the Philippines as of December 2016  | 40 |
| 17   | Number of non-metallic mines per region as at December 2015 and 2016   | 42 |
| 18   | Awarded areas in PECR5 (Petroleum)   | 44 |
| 19   | List of petroleum service contracts, 2015 and 2016   | 45 |
| 20   | COCs awarded in 2015   | 49 |
| 21   | List of Coal Operating Contracts, 2015 and 2016  | 49 |
| 22   | Summary of licensing processes   |    |
| 23   | List of mining companies operating within ancestral domains covered in Chapter 2 of this Report as of December 2015 and 2016 | 53 |

| Tabl | es  |    |
|------|---|----|
| 24   | Contractual and fiscal information on GOCCs in the extractive industries in 2015 and 2016 | 61 |
| 25   | Equity share of PNOC EC in petroleum service contracts                                    | 63 |
| 26   | PNOC EC CSR activities in 2015 and 2016   | 65 |
| 27   | PMDC revenues in 2015 and 2016  | 66 |
| 28   | Summary of PMDC projects for 2015 and 2016  | 67 |
| 29   | PMDC CSR activities in 2015 and 2016  | 70 |
| 30   | Production volume (in thousand unit) and value (in million PHP) of metallic products      | 72 |
| 31   | Exports of metals and metallic products (in million USS)                                  | 74 |
| 32   | Percentage share of exports of metallic products to total Philippine exports              | 75 |
| 33   | Gross value added from metallic mining (current prices, in million PH <del>P</del> )      | 75 |
| 34   | Direct share of metallic mining in the gross domestic product (in %)                      | 76 |
| 35   | Production Volume (in thousand unit) and value (in million PHP) of non-metallic products  | 77 |
| 36   | Domestic production of oil (in billion barrels of oil, bbl)                               | 78 |
| 37   | Domestic production of gas (million cubic feet of gas)                                    | 78 |
| 38   | Domestic production of coal (at 10,000 Btu/lb, Btu = British thermal unit)                | 79 |
| 39   | Exports of non-metals and non-metallic products (FOB in million US <del>S</del> )         | 82 |
| 40   | Share of exports of non-metal products to total Philippine exports (in %)                 | 82 |
| 41   | Gross value added from non-metallic mining (current prices, in million PHF)               | 83 |

| Tabl | es  |    |
|------|---|----|
| 42   | Share of non-metallic mining in gross domestic  | 83 |
| 43   | Value of production of metallic and non-metallic  | 83 |
| 44   | mining (in million PhP)  Employment in mining and quarrying (in thousands)  | 84 |
| 45   | and share to total national employment  Gross value added in mining and quarrying (current  | 84 |
|      | prices, in million pesos)   |    |
| 46   | Taxes, fees, and royalties from Mining (in million PH <del>P</del> )  | 85 |
| 47   | Share in the gross value added in mining and quarrying of each region to gross regional domestic product (current prices, and in %) | 85 |
| 48   | Employment in mining and quarrying (in thousands) per region and share to total regional employment                                 | 86 |
| 49   | Mining in 2015  | 87 |
| 50   | Mining in 2016  | 87 |
| 51   | The mining multipliers  | 88 |
| 52   | Revenues of the 45 largest mining frms in the Philippines   | 89 |
| 53   | Induced impacts of the 45 largest mining firms' operations  | 90 |
| 54   | Mining firms' expenditures on Corporate Social Responsibility   | 90 |
| 55   | Direct, indirect, and induced impacts of metallic and nonmetallic mining on the national economy, and government revenues generated | 90 |
| 56   | Exports of metals and non-metals (in million USS)   | 91 |
| 57   | Contribution to employment and multiplier impact on employment  | 91 |
| 58   | Summary of taxes and fees per government agency, per industry sector, 2015  | 93 |
| 59   | Summary of taxes and fees per government agency, per industry sector, 2016  | 93 |
| 60   | Percentage of government agency per industry sector to total, 2015  | 93 |
| 61   | Percentage of government agency per industry sector to total, 2016  | 93 |
| 62   | Metal and non-metal extraction sector's payment of taxes, royalties, and other government fees                                      | 94 |
| 63   | Metal and non-metal extraction sector's payment of taxes, royalties, and other government fees                                      | 94 |
| 64   | Disaggregation of taxes, royalties, and other government fees paid by the metal extraction sector                                   | 94 |
| 65   | Disaggregation of taxes, royalties, and other government fees paid by the non-metal extraction sector for 2015                      | 95 |
| 66   | Disaggregation of taxes, royalties, and other government fees paid by the metal extraction sector                                   | 95 |
| 67   | Disaggregation of taxes, royalties, and other government fees paid by the non-metal extraction sector for 2015                      | 96 |

| Tabl | es  |     |
|------|---|-----|
| 68   | Metallic mineral products in the Philippines  | 96  |
| 69   | Summary of export data of large-scale metallic companies for 2015   | 97  |
| 70   | Summary of export data of large-scale metallic companies for 2016   | 100 |
| 71   | Summary of export data 2015, per country  | 102 |
| 72   | Summary of export data 2016, per country  |     |
| 73   | 2015 summary of export data, per ore and destination  | 106 |
| 74   | 2016 summary of export data, per ore and destination  | 107 |
| 75   | Summary of production data of large-scale metallic companies for 2015   | 108 |
| 76   | Summary of production data of large-scale metallic companies for 2016   | 111 |
| 77   | Summary of production data of large-scale non-<br>metallic companies for 2015 and 2016                                | 113 |
| 78   | Summary of employment data of participating entities for 2015   | 114 |
| 79   | Summary of employment data of participating entities for 2016   | 116 |
| 80   | 2015 BOC and BIR revenues from extractive industries in absolute terms and as percentage of total government revenues | 120 |
| 81   | 2016 BOC and BIR revenues from extractive industries in absolute terms and as percentage of total government revenues | 130 |
| 82   | Sources of national wealth and related collecting government agency   | 124 |
| 83   | Local revenue streams mapped to GFS codes   | 127 |
| 84   | SDMP of participating entities, 2015  | 130 |
| 85   | SDMP of participating entities, 2016  | 131 |
| 86   | Annual EPEP expenditures of participating entities, 2015  | 132 |
| 87   | Annual EPEP expenditures of participating entities, 2016  | 138 |
| 88   | CSR activities of participating companies, excluding PNOC EC and PMDC, in 2015  | 143 |
| 89   | CSR activities of participating companies, excluding PNOC EC and PMDC, in 2016  | 144 |
| 90   | General categories and coverage of non-metallic mineral products  | 148 |
| 91   | List of IPs with MOAs   | 151 |
| 92   | Declared Minahang Bayan as of 2017  | 153 |
| 93   | Survey of ISHES reports for 2015 and 2016   | 157 |
| 94   | Survey of MMT reports for 2015 and 2016   | 158 |
| 95   | Status of MMT recommendations for 2015 and 2016   | 160 |
| 96   | Projects sourced through the Malampaya Fund, 2013   | 168 |
| 97   | SAGF 151 balance and cash flows, 2015-2016  | 168 |

| Table | es  |     |
|-------|---|-----|
| 98    | Percentage representation of participating companies to total sector based on reported sales in 2015 and 2016                             | 173 |
| 99    | Percentage coverage of participating companies to total sector based on reported tax revenues of the government agencies in 2015 and 2016 | 173 |
| 100   | Aggregate data for revenue streams and other taxes as reported by each government agency in 2015 and 2016                                 | 174 |
| 101   | Percentage coverage of reconciled revenue streams of participating companies to total collections reported by government agencies         | 174 |
| 102   | Disaggregated reconciled revenue streams and other taxes per government agencies  | 175 |
| 103   | Number of targeted and participating companies for the fourth report  | 176 |
| 104   | Targeted companies for the fourth PH-EITI report  | 177 |
| 105   | Targeted non-metallic mining companies for the fourth PH-EITI report  | 179 |
| 106   | Summary of non-pariticipating companies, excluding non-metallic companies   | 179 |
| 107   | Semirara Mining and Power Corporation tax payments in 2015 and 2016   | 180 |
| 108   | Summary of non-participating non-metallic mining companies  | 181 |
| 109   | Percentage representation of participating companies to total sales per sector  | 181 |
| 110   | List of participating entities and related BIR waiver submissions   | 182 |
| 111   | Summary of reconciliation results for revenue streams per agency  | 186 |
| 112   | Summary of total reconciled revenue streams in 2016, 2015, and 2014   | 187 |
| 113   | Reconciliation summary per government agency per industry sector  | 188 |
| 114   | Summary of reconciliation results for revenue streams per agency and per commodity  | 189 |
| 115   | Summary of reconciliation results for revenue streams per participating company   | 197 |
| 116   | Overall results for BIR revenue streams per sector  | 201 |
| 117   | Overall results of BOC revenue streams per sector   | 204 |
| 118   | Overall results of MGB revenue streams per sector   | 205 |
| 119   | Overall results of DOE revenue streams  | 206 |
| 120   | Overall results of LGU revenue streams per sector   | 207 |
| 121   | Overall results of NCIP revenue streams per sector  | 209 |
| 122   | NCIP unreconciled revenue stream  | 210 |
| 123   | BIR unreconciled revenue streams  | 211 |
| 124   | Percentage contribution of each agency to reported total collections or receipts  | 212 |
| 125   | Total revenue streams and other taxes per mineral sector  | 212 |
|       |   |     |

| Table | es  |     |
|-------|---|-----|
| 126   | Results of reconciliation of targeted non-metallic mining companies                               | 216 |
| 127   | Actual LGU receipts from participating mining companies per region                                | 218 |
| 128   | Summary of results for social and environmental expenditures                                      | 219 |
| 129   | Summary of reconciliation results per industry and government agency                              | 223 |
| 130   | Details of the reconciliation results per industry sector and revenue stream                      | 225 |
| 131   | Summary of reconciliation results per entity  | 232 |
| 132   | Detailed reconciliation results for each company and in scope revenue streams and other taxes     | 263 |
| 133   | Summary of revenue streams and other taxes and funds per non-participating company and per agency | 318 |
| 134   | Summary of LGU collections disaggregated per region   | 346 |
| 135   | Summary of LGU collections disaggregated by province  | 347 |
| 136   | Summary of LGU collections disaggregated by municipality/city                                     | 347 |
| 137   | Summary of LGU collections per region, segregated per participating entity                        | 349 |
| 138   | LGU collections per region and municipality/city  | 351 |
| 139   | Shares in national wealth   | 355 |
| 140   | Variance per industry sector and per government agency  | 372 |
| 141   | Mining - 42 large-scale metallic mining entities  | 391 |
| 142   | Mining - 7 large-scale non-metallic mining entities   | 393 |
| 143   | Oil and gas – 9 entities  | 393 |
| 144   | Summary of discrepancies for all agencies - Mining  | 406 |
| 145   | Summary of discrepancies for all agencies - Oil and gas   | 409 |

| 1 ETT validation scenarios vii 2 Production sharing - service contract (FPIA) 4 4 Production sharing - coal operating contract 5 5 Key government agencies regulating the extractive industry sector 6 Laws governing public disclosure in the extractive industry sector 7 Number of existing exploration permits and land area (in hectares) covered as of October 2017 8 Potential mineral products of existing EPs and corresponding hectares covered as of October 2017 9 Number of MPSAs and FTAAs existing as of October 33 2017 10 Geographically prospective areas in the Philippines (in hectares) 11 Approval procedure for EPs 54 12 Approval procedure for EPs 54 13 Approval procedure for FTAAs 55 14 Approval procedure for FTAAs 55 15 DOE license approval process 56 16 Petroleum service contract approval process 57 17 Coal operating contract approval process 57 18 Production value of metallic products (in million PHP) 74 19 Exports of metallic products (in million USS) 75 20 Gross value added from metallic mining (current prices, in million PHP) 74 19 Exports of metallic products (in million USS) 75 20 Gross value added from metallic products (in million PHP) 74 21 Production value of non-metallic products (in million USS) 75 22 Gross Value Added from Metallic products (in million USS) 75 23 Domestic production of gas (million cubic feet of gas) 79 24 Domestic production of gas (million cubic feet of gas) 79 25 Exports of non-metal products (in million USS) 82 26 Gross Value Added from Nonmetallic Mining (current prices, in million PHP) 82 27 Mining tax revenues from 2013 to 2016 (in million USS) 82 28 Local government budgeting process 124 29 Release of share in national wealth: excise taxes 126 31 Location map of Philippine large-scale non-metallic minerals 149 32 Summary of total reconciled revenue streams in 2016, 2015, and 2014 33 Percentage of unexplained variances to total reported 213 34 Proportion of revenue streams for the metallic mining 214 | Figu | ires  |      |
|---|------|---|------|
| 2 Production sharing - service contract (FPIA) 4 4 Production sharing - service contract (FPIA) 4 4 Production sharing - coal operating contract 5 5 Key government agencies regulating the extractive industry sector 6 6 Laws governing public disclosure in the extractive industry sector 7 7 Number of existing exploration permits and land area (in hectares) covered as of October 2017 8 8 Potential mineral products of existing EPs and corresponding hectares covered as of October 2017 9 9 Number of MPSAs and FTAAs existing as of October 2017 10 10 Geographically prospective areas in the Philippines (in hectares) 11 11 Approval procedure for EPs 54 12 Approval procedure for FTAAs 55 13 Approval procedure for mineral agreements 55 14 Approval procedure for ronn-metallic mining permits 56 15 DOE license approval process 57 16 Petroleum service contract approval process 57 17 Coal operating contract approval process 57 18 Production value of metallic products (in million PHP) 74 19 Exports of metallic products (in million US\$) 75 20 Gross value added from metallic mining (current prices, in million PHP) 74 12 Production value of non-metallic products (in million PHP) 74 12 Production value of non-metallic products (in million US\$) 75 14 Domestic production of gas (million cubic feet of gas) 79 15 Domestic production of gas (million cubic feet of gas) 79 16 Domestic production of gas (million cubic feet of gas) 79 17 Exports of non-metal products (in million US\$) 82 18 Local government budgeting process 124 19 Release of share in national wealth: royalty income from mineral reservation 125 18 Location map of Philippine large-scale non-metallic 149 18 minerals 18 18 Summary of total reconciled revenue streams in 188 2016, 2015, and 2014 19 18 Proportion of revenue streams for the metallic mining 214  |      |   | viii |
| Production sharing - service contract (FPIA) 4 Production sharing - coal operating contract 5 Key government agencies regulating the extractive industry sector  Laws governing public disclosure in the extractive industry sector  Laws governing public disclosure in the extractive industry  Number of existing exploration permits and land area (in hectares) covered as of October 2017  Potential mineral products of existing EPs and corresponding hectares covered as of October 2017  Number of MPSAs and FTAAs existing as of October 2017  Number of MPSAs and FTAAs existing as of October 2017  Approval procedure for EPs 54 Approval procedure for EPs 54 Approval procedure for mineral agreements 55 Approval procedure for FTAAs 55 Approval procedure for non-metallic mining permits 56 DOE license approval process 56 Petroleum service contract approval process 57 Coal operating contract approval process 57 Production value of metallic products (in million PHP) 74 Exports of metallic products (in million USS) 75 Gross value added from metallic mining (current prices, in million PHP) 74 Production value of non-metallic products (in million PHP) 75 Domestic production of gas (million cubic feet of gas) 79 Domestic production of gas (million cubic feet of gas) 79 Exports of non-metal products (in million USS) 82 Cross Value Added from Nonmetallic Mining (current prices, in million PHP) 82 Domestic production of gas (million cubic feet of gas) 79 Mining tax revenues from 2013 to 2016 (in million USS) 82 Exports of non-metal products (in million USS) 82 Local government budgeting process 124 Deflease of share in national wealth: royalty income from mineral reservation 93 Release of share in national wealth: excise taxes 126 Summary of total reconciled revenue streams in 2016, 2015, and 2014 Summary of total reconciled revenue streams in 2016, 2015, and 2014 Proportion of revenue streams for the metallic mining 214  |      |   |      |
| 4 Production sharing - coal operating contract 5 Key government agencies regulating the extractive industry sector 6 Laws governing public disclosure in the extractive industry 7 Number of existing exploration permits and land area (in hectares) covered as of October 2017 8 Potential mineral products of existing EPs and corresponding hectares covered as of October 2017 9 Number of MPSAs and FTAAs existing as of October 2017 10 Geographically prospective areas in the Philippines (in hectares) 11 Approval procedure for EPs 54 12 Approval procedure for EPs 54 13 Approval procedure for FTAAs 55 14 Approval procedure for mineral agreements 55 15 DOE license approval process 56 16 Petroleum service contract approval process 57 17 Coal operating contract approval process 57 18 Production value of metallic products (in million PHP) 74 19 Exports of metallic products (in million USS) 75 20 Gross value added from metallic mining (current prices, in million PHP) 21 Production value of non-metallic products (in million PHP) 22 Domestic production of oil (in billion barrels of oil, bbl) 78 23 Domestic production of gas (million cubic feet of gas) 79 24 Domestic production of gas (million ubic feet of gas) 79 25 Exports of non-metal products (in million USS) 82 26 Gross Value Added from Nonmetallic Mining (current prices, in million PHP) 27 Mining tax revenues from 2013 to 2016 (in million USS) 82 28 Local government budgeting process 124 29 Release of share in national wealth: royalty income from mineral reservation 125 30 Release of share in national wealth: excise taxes 126 31 Location map of Philippine large-scale non-metallic minerals 2016, 2015, and 2014 33 Percentage of unexplained variances to total reported 213 collections or receipts 34 34 Proportion of revenue streams for the metallic mining 214   |      |   |      |
| 5 Key government agencies regulating the extractive industry sector  6 Laws governing public disclosure in the extractive industry  7 Number of existing exploration permits and land area (in hectares) covered as of October 2017  8 Potential mineral products of existing EPs and corresponding hectares covered as of October 2017  9 Number of MPSAs and FTAAs existing as of October 2017  10 Geographically prospective areas in the Philippines (in hectares)  11 Approval procedure for EPs 54  12 Approval procedure for EPs 54  13 Approval procedure for FTAAs 55  14 Approval procedure for FTAAs 55  15 DOE license approval process 56  16 Petroleum service contract approval process 57  17 Coal operating contract approval process 57  18 Production value of metallic products (in million PHP) 74  19 Exports of metallic products (in million US\$) 75  20 Gross value added from metallic mining (current prices, in million PHP)  21 Production value of non-metallic products (in million PHP)  22 Domestic production of oil (in billion barrels of oil, bbl) 78  23 Domestic production of gas (million cubic feet of gas) 79  24 Domestic production of gas (million usbries of oil, bbl) 78  25 Exports of non-metal products (in million US\$) 82  26 Gross Value Added from Nonmetallic Mining (current prices, in million PHP)  27 Mining tax revenues from 2013 to 2016 (in million US\$) 82  28 Local government budgeting process 124  29 Release of share in national wealth: royalty income from mineral reservation 125  30 Release of share in national wealth: excise taxes 126  31 Location map of Philippine large-scale non-metallic minerals 2016, 2015, and 2014  33 Percentage of unexplained variances to total reported 213  20 Collections or receipts 34  34 Proportion of revenue streams for the metallic mining 214   |      |   | -    |
| industry sector  Laws governing public disclosure in the extractive industry  Number of existing exploration permits and land area (in hectares) covered as of October 2017  Potential mineral products of existing EPs and corresponding hectares covered as of October 2017  Number of MPSAs and FTAAs existing as of October 2017  Number of MPSAs and FTAAs existing as of October 2017  Number of MPSAs and FTAAs existing as of October 2017  Approval procedure for EPs 34  Approval procedure for EPs 54  Approval procedure for FTAAs 55  Approval procedure for FTAAs 55  Approval procedure for FTAAs 55  Approval procedure for non-metallic mining permits 56  DOE license approval process 56  Petroleum service contract approval process 57  Coal operating contract approval process 57  Production value of metallic products (in million PHP) 74  Exports of metallic products (in million USS) 75  Gross value added from metallic mining (current prices, in million PHP) 74  Production value of non-metallic products (in million PHP) 74  Domestic production of gas (million cubic feet of gas) 79  Domestic production of gas (million cubic feet of gas) 79  Exports of non-metal products (in million USS) 82  Gross Value Added from Nonmetallic Mining (current prices, in million PHP) 82  Mining tax revenues from 2013 to 2016 (in million USS) 82  Release of share in national wealth: royalty income 125  from mineral reservation 93  Release of share in national wealth: excise taxes 126  Location map of Philippine large-scale non-metallic minerals 94  Summary of total reconciled revenue streams in 2016, 2015, and 2014  Summary of total reconciled revenue streams in 2016, 2015, and 2014  Proportion of revenue streams for the metallic mining 214  |      |   |      |
| industry  Number of existing exploration permits and land area (in hectares) covered as of October 2017  Potential mineral products of existing EPs and corresponding hectares covered as of October 2017  Number of MPSAs and FTAAs existing as of October 2017  Number of MPSAs and FTAAs existing as of October 2017  Geographically prospective areas in the Philippines (in hectares)  Approval procedure for EPs 54  Approval procedure for FTAAS 55  Approval procedure for mineral agreements 55  Approval procedure for non-metallic mining permits 56  Pote license approval process 56  Petroleum service contract approval process 57  Coal operating contract approval process 57  Production value of metallic products (in million PHP) 74  Exports of metallic products (in million USS) 75  Gross value added from metallic mining (current prices, in million PHP)  Production value of non-metallic products (in million PHP)  Production value of non-metallic products (in million permits 76  Domestic production of gas (million cubic feet of gas) 79  Exports of non-metal products (in million USS) 82  Domestic production of gas (million cubic feet of gas) 79  Exports of non-metal products (in million USS) 82  Exports of non-metal products (in million USS) 82  Becass Value Added from Nonmetallic Mining (current prices, in million PHP)  Release of share in national wealth: royalty income from mineral reservation 30  Release of share in national wealth: royalty income from mineral reservation 30  Release of share in national wealth: excise taxes 126  Local government budgeting process 124  Summary of total reconciled revenue streams in 2016, 2015, and 2014  Summary of total reconciled revenue streams in 2016, 2015, and 2014  Proportion of revenue streams for the metallic mining 214  | 5    |   |      |
| (in hectares) covered as of October 2017  Potential mineral products of existing EPs and corresponding hectares covered as of October 2017  Number of MPSAs and FTAAs existing as of October 2017  Number of MPSAs and FTAAs existing as of October 2017  Minectares)  Approval procedure for EPs 54  Approval procedure for EPs 55  Approval procedure for mineral agreements 55  Approval procedure for ron-metallic mining permits 56  DOE license approval process 56  Petroleum service contract approval process 57  Coal operating contract approval process 57  Production value of metallic products (in million PHP) 74  Exports of metallic products (in million USS) 75  Gross value added from metallic mining (current prices, in million PHP)  Production value of non-metallic products (in million PHP)  Domestic production of gas (million cubic feet of gas) 79  Domestic production of gas (million cubic feet of gas) 79  Exports of non-metal products (in million USS) 82  Gross Value Added from Nonmetallic Mining (current prices, in million PHP)  Mining tax revenues from 2013 to 2016 (in million USS) 82  Release of share in national wealth: royalty income from mineral reservation 125  Release of share in national wealth: excise taxes 126  Location map of Philippine large-scale non-metallic minerals 149  minerals 92  Summary of total reconciled revenue streams in 2016, 2015, and 2014  Proportion of revenue streams for the metallic mining 214  Proportion of revenue streams for the metallic mining 214   | 6    | 0 0.  | 30   |
| corresponding hectares covered as of October 2017  Number of MPSAs and FTAAs existing as of October 2017  Ceographically prospective areas in the Philippines (in hectares)  Approval procedure for EPs 54  Approval procedure for FTAAS 55  Approval procedure for FTAAS 55  Approval procedure for non-metallic mining permits 56  DOE license approval process 56  Petroleum service contract approval process 57  Coal operating contract approval process 57  Production value of metallic products (in million PHP) 74  Exports of metallic products (in million USS) 75  Corss value added from metallic mining (current prices, in million PHP)  Domestic production of oil (in billion barrels of oil, bbl) 78  Domestic production of gas (million cubic feet of gas) 79  Domestic production of gas (million cubic feet of gas) 79  Exports of non-metal products (in million USS) 82  Gross Value Added from Nonmetallic Mining (current prices, in million PHP)  Mining tax revenues from 2013 to 2016 (in million USS) 82  Release of share in national wealth: royalty income from mineral reservation 92  Release of share in national wealth: excise taxes 126  Location map of Philippine large-scale non-metallic minerals 214  Release of share in national wealth: excise taxes 126  Summary of total reconciled revenue streams in 2016, 2015, and 2014  Rerecentage of unexplained variances to total reported 213 collections or receipts 94  Proportion of revenue streams for the metallic mining 214   | 7    |   | 32   |
| 2017  10 Geographically prospective areas in the Philippines (in hectares)  11 Approval procedure for EPs 54  12 Approval procedure for mineral agreements 55  13 Approval procedure for FTAAs 55  14 Approval procedure for non-metallic mining permits 56  15 DOE license approval process 56  16 Petroleum service contract approval process 57  17 Coal operating contract approval process 57  18 Production value of metallic products (in million PHP) 74  19 Exports of metallic products (in million USS) 75  20 Gross value added from metallic mining (current prices, in million PHP)  21 Production value of non-metallic products (in million PHP)  22 Domestic production of oil (in billion barrels of oil, bbl) 78  23 Domestic production of gas (million cubic feet of gas) 79  24 Domestic production of gas (million cubic feet of gas) 79  25 Exports of non-metal products (in million USS) 82  26 Gross Value Added from Nonmetallic Mining (current prices, in million PHP)  27 Mining tax revenues from 2013 to 2016 (in million USS)  28 Local government budgeting process 124  29 Release of share in national wealth: royalty income from mineral reservation  30 Release of share in national wealth: excise taxes 126  31 Location map of Philippine large-scale non-metallic minerals  32 Summary of total reconciled revenue streams in 2016, 2015, and 2014  33 Percentage of unexplained variances to total reported collections or receipts  34 Proportion of revenue streams for the metallic mining 214  | 8    |   | 32   |
| (in hectares)  11 Approval procedure for EPS 54  12 Approval procedure for mineral agreements 55  13 Approval procedure for FTAAs 55  14 Approval procedure for non-metallic mining permits 56  15 DOE license approval process 56  16 Petroleum service contract approval process 57  17 Coal operating contract approval process 57  18 Production value of metallic products (in million PHP) 74  19 Exports of metallic products (in million USS) 75  20 Gross value added from metallic mining (current prices, in million PHP)  21 Production value of non-metallic products (in million PHP)  22 Domestic production of oil (in billion barrels of oil, bbl) 78  23 Domestic production of gas (million cubic feet of gas) 79  24 Domestic production of gas (million USS) 82  25 Exports of non-metal products (in million USS) 82  26 Gross Value Added from Nonmetallic Mining (current prices, in million PHP)  27 Mining tax revenues from 2013 to 2016 (in million USS)  28 Local government budgeting process 124  29 Release of share in national wealth: royalty income from mineral reservation  30 Release of share in national wealth: excise taxes 126  31 Location map of Philippine large-scale non-metallic minerals  32 Summary of total reconciled revenue streams in 2016, 2015, and 2014  33 Percentage of unexplained variances to total reported collections or receipts  34 Proportion of revenue streams for the metallic mining 214   | 9    | · · · · · · · · · · · · · · · · · · ·                       | 33   |
| Approval procedure for mineral agreements 55 Approval procedure for FTAAs 55 Approval procedure for FTAAs 55 Approval procedure for non-metallic mining permits 56 DOE license approval process 56 Petroleum service contract approval process 57 Coal operating contract approval process 57 Production value of metallic products (in million PHP) 74 Exports of metallic products (in million USS) 75 Gross value added from metallic mining (current prices, in million PHP) Production value of non-metallic products (in million PHP) Production value of non-metallic products (in million PHP) Domestic production of oil (in billion barrels of oil, bbl) 78 Domestic production of gas (million cubic feet of gas) 79 Domestic production of gas (million cubic feet of gas) 79 Exports of non-metal products (in million USS) 82 Gross Value Added from Nonmetallic Mining (current prices, in million PHP) Mining tax revenues from 2013 to 2016 (in million 92 USS) Release of share in national wealth: royalty income from mineral reservation Release of share in national wealth: excise taxes 126 Location map of Philippine large-scale non-metallic minerals Summary of total reconciled revenue streams in 2016, 2015, and 2014 Summary of total reconciled revenue streams in 2016, 2015, and 2014 Rerectage of unexplained variances to total reported collections or receipts Proportion of revenue streams for the metallic mining 214   | 10   |   | 34   |
| Approval procedure for FTAAs 55  Approval procedure for non-metallic mining permits 56  DOE license approval process 56  Petroleum service contract approval process 57  Coal operating contract approval process 57  Production value of metallic products (in million PHP) 74  Exports of metallic products (in million USS) 75  Gross value added from metallic mining (current prices, in million PHP)  Production value of non-metallic products (in million PHP)  Production value of non-metallic products (in million PHP)  Domestic production of oil (in billion barrels of oil, bbl) 78  Domestic production of gas (million cubic feet of gas) 79  Domestic production of gas (million cubic feet of gas) 79  Exports of non-metal products (in million USS) 82  Gross Value Added from Nonmetallic Mining (current prices, in million PHP)  Mining tax revenues from 2013 to 2016 (in million USS)  Local government budgeting process 124  Release of share in national wealth: royalty income from mineral reservation  Release of share in national wealth: excise taxes 126  Location map of Philippine large-scale non-metallic minerals  Summary of total reconciled revenue streams in 2016, 2015, and 2014  Rerecentage of unexplained variances to total reported collections or receipts  Approval process 55  Fraction in permits 56  Fraction in million PHP)  Proportion of revenue streams for the metallic mining 214   | 11   | Approval procedure for EPs                                  | 54   |
| Approval procedure for non-metallic mining permits 56  DOE license approval process 56  Petroleum service contract approval process 57  Coal operating contract approval process 57  Production value of metallic products (in million PHP) 74  Exports of metallic products (in million USS) 75  Gross value added from metallic mining (current prices, in million PHP)  Production value of non-metallic products (in million PHP)  Domestic production of oil (in billion barrels of oil, bbl) 78  Domestic production of gas (million cubic feet of gas) 79  Domestic production of gas (million cubic feet of gas) 79  Exports of non-metal products (in million USS) 82  Gross Value Added from Nonmetallic Mining (current prices, in million PHP)  Mining tax revenues from 2013 to 2016 (in million USS)  Release of share in national wealth: royalty income from mineral reservation  Release of share in national wealth: excise taxes 126  Location map of Philippine large-scale non-metallic minerals  Summary of total reconciled revenue streams in 2016, 2015, and 2014  Reroentage of unexplained variances to total reported collections or receipts  Poportion of revenue streams for the metallic mining 214   | 12   | Approval procedure for mineral agreements                   | 55   |
| 15 DOE license approval process 56 16 Petroleum service contract approval process 57 17 Coal operating contract approval process 57 18 Production value of metallic products (in million PHP) 74 19 Exports of metallic products (in million USS) 75 20 Gross value added from metallic mining (current prices, in million PHP) 21 Production value of non-metallic products (in million PHP) 22 Domestic production of oil (in billion barrels of oil, bbl) 78 23 Domestic production of gas (million cubic feet of gas) 79 24 Domestic production of gas (million cubic feet of gas) 79 25 Exports of non-metal products (in million USS) 82 26 Gross Value Added from Nonmetallic Mining (current prices, in million PHP) 27 Mining tax revenues from 2013 to 2016 (in million USS) 28 Local government budgeting process 124 29 Release of share in national wealth: royalty income from mineral reservation 30 Release of share in national wealth: excise taxes 126 31 Location map of Philippine large-scale non-metallic minerals 32 Summary of total reconciled revenue streams in 2016, 2015, and 2014 33 Percentage of unexplained variances to total reported collections or receipts 34 Proportion of revenue streams for the metallic mining 214  | 13   | Approval procedure for FTAAs                                | 55   |
| 16 Petroleum service contract approval process 57 17 Coal operating contract approval process 57 18 Production value of metallic products (in million PHP) 74 19 Exports of metallic products (in million USS) 75 20 Gross value added from metallic mining (current prices, in million PHP) 21 Production value of non-metallic products (in million PHP) 22 Domestic production of oil (in billion barrels of oil, bbl) 78 23 Domestic production of gas (million cubic feet of gas) 79 24 Domestic production of gas (million cubic feet of gas) 79 25 Exports of non-metal products (in million USS) 82 26 Gross Value Added from Nonmetallic Mining (current prices, in million PHP) 27 Mining tax revenues from 2013 to 2016 (in million USS) 28 Local government budgeting process 124 29 Release of share in national wealth: royalty income from mineral reservation 30 Release of share in national wealth: excise taxes 126 31 Location map of Philippine large-scale non-metallic minerals 32 Summary of total reconciled revenue streams in 2016, 2015, and 2014 33 Percentage of unexplained variances to total reported collections or receipts 34 Proportion of revenue streams for the metallic mining 214   | 14   | Approval procedure for non-metallic mining permits          | 56   |
| 16 Petroleum service contract approval process 57 17 Coal operating contract approval process 57 18 Production value of metallic products (in million PHP) 74 19 Exports of metallic products (in million USS) 75 20 Gross value added from metallic mining (current prices, in million PHP) 21 Production value of non-metallic products (in million PHP) 22 Domestic production of oil (in billion barrels of oil, bbl) 78 23 Domestic production of gas (million cubic feet of gas) 79 24 Domestic production of gas (million cubic feet of gas) 79 25 Exports of non-metal products (in million USS) 82 26 Gross Value Added from Nonmetallic Mining (current prices, in million PHP) 27 Mining tax revenues from 2013 to 2016 (in million USS) 28 Local government budgeting process 124 29 Release of share in national wealth: royalty income from mineral reservation 30 Release of share in national wealth: excise taxes 126 31 Location map of Philippine large-scale non-metallic minerals 32 Summary of total reconciled revenue streams in 2016, 2015, and 2014 33 Percentage of unexplained variances to total reported collections or receipts 34 Proportion of revenue streams for the metallic mining 214   | 15   | DOE license approval process                                | 56   |
| Production value of metallic products (in million PHP) 74  19 Exports of metallic products (in million USS) 75  20 Gross value added from metallic mining (current prices, in million PHP)  21 Production value of non-metallic products (in million PHP)  22 Domestic production of oil (in billion barrels of oil, bbl) 78  23 Domestic production of gas (million cubic feet of gas) 79  24 Domestic production of gas (million cubic feet of gas) 79  25 Exports of non-metal products (in million USS) 82  26 Gross Value Added from Nonmetallic Mining (current prices, in million PHP)  27 Mining tax revenues from 2013 to 2016 (in million USS)  28 Local government budgeting process 124  29 Release of share in national wealth: royalty income from mineral reservation  30 Release of share in national wealth: excise taxes 126  31 Location map of Philippine large-scale non-metallic minerals  32 Summary of total reconciled revenue streams in 2016, 2015, and 2014  33 Percentage of unexplained variances to total reported collections or receipts  34 Proportion of revenue streams for the metallic mining 214   | 16   | Petroleum service contract approval process                 | 57   |
| Production value of metallic products (in million PHP) 74  19 Exports of metallic products (in million USS) 75  20 Gross value added from metallic mining (current prices, in million PHP)  21 Production value of non-metallic products (in million PHP)  22 Domestic production of oil (in billion barrels of oil, bbl) 78  23 Domestic production of gas (million cubic feet of gas) 79  24 Domestic production of gas (million cubic feet of gas) 79  25 Exports of non-metal products (in million USS) 82  26 Gross Value Added from Nonmetallic Mining (current prices, in million PHP)  27 Mining tax revenues from 2013 to 2016 (in million USS)  28 Local government budgeting process 124  29 Release of share in national wealth: royalty income from mineral reservation  30 Release of share in national wealth: excise taxes 126  31 Location map of Philippine large-scale non-metallic minerals  32 Summary of total reconciled revenue streams in 2016, 2015, and 2014  33 Percentage of unexplained variances to total reported collections or receipts  34 Proportion of revenue streams for the metallic mining 214   | 17   | Coal operating contract approval process                    | 57   |
| Gross value added from metallic mining (current prices, in million PHP)  1 Production value of non-metallic products (in million PHP)  2 Domestic production of oil (in billion barrels of oil, bbl) 78  2 Domestic production of gas (million cubic feet of gas) 79  2 Domestic production of gas (million cubic feet of gas) 79  2 Exports of non-metal products (in million USS) 82  2 Gross Value Added from Nonmetallic Mining (current prices, in million PHP)  2 Mining tax revenues from 2013 to 2016 (in million USS)  2 Local government budgeting process 124  2 Release of share in national wealth: royalty income from mineral reservation  3 Release of share in national wealth: excise taxes 126  3 Location map of Philippine large-scale non-metallic minerals  3 Summary of total reconciled revenue streams in 2016, 2015, and 2014  3 Percentage of unexplained variances to total reported collections or receipts  3 Proportion of revenue streams for the metallic mining 214  | 18   | Production value of metallic products (in million PHP)      | 74   |
| prices, in million PHP)  21 Production value of non-metallic products (in million PHP)  22 Domestic production of oil (in billion barrels of oil, bbl) 78  23 Domestic production of gas (million cubic feet of gas) 79  24 Domestic production of gas (million cubic feet of gas) 79  25 Exports of non-metal products (in million USS) 82  26 Gross Value Added from Nonmetallic Mining (current prices, in million PHP)  27 Mining tax revenues from 2013 to 2016 (in million USS)  28 Local government budgeting process 124  29 Release of share in national wealth: royalty income from mineral reservation  30 Release of share in national wealth: excise taxes 126  31 Location map of Philippine large-scale non-metallic minerals  32 Summary of total reconciled revenue streams in 2016, 2015, and 2014  33 Percentage of unexplained variances to total reported collections or receipts  34 Proportion of revenue streams for the metallic mining 214  | 19   | . ,   |      |
| PHP)  22 Domestic production of oil (in billion barrels of oil, bbl) 78  23 Domestic production of gas (million cubic feet of gas) 79  24 Domestic production of gas (million cubic feet of gas) 79  25 Exports of non-metal products (in million USS) 82  26 Gross Value Added from Nonmetallic Mining (current prices, in million PHP)  27 Mining tax revenues from 2013 to 2016 (in million USS)  28 Local government budgeting process 124  29 Release of share in national wealth: royalty income from mineral reservation  30 Release of share in national wealth: excise taxes 126  31 Location map of Philippine large-scale non-metallic minerals  32 Summary of total reconciled revenue streams in 2016, 2015, and 2014  33 Percentage of unexplained variances to total reported 213 collections or receipts  34 Proportion of revenue streams for the metallic mining 214  | 20   | 9 (   | 76   |
| Domestic production of gas (million cubic feet of gas) 79  Domestic production of gas (million cubic feet of gas) 79  Exports of non-metal products (in million US\$) 82  Gross Value Added from Nonmetallic Mining (current prices, in million PHP)  Mining tax revenues from 2013 to 2016 (in million US\$)  Release of share in national wealth: royalty income from mineral reservation  Release of share in national wealth: excise taxes 126  Location map of Philippine large-scale non-metallic minerals  Summary of total reconciled revenue streams in 2016, 2015, and 2014  Percentage of unexplained variances to total reported collections or receipts  Proportion of revenue streams for the metallic mining 214   | 21   | • • •   | 77   |
| 24 Domestic production of gas (million cubic feet of gas) 79 25 Exports of non-metal products (in million US\$) 82 26 Gross Value Added from Nonmetallic Mining (current prices, in million PHP) 27 Mining tax revenues from 2013 to 2016 (in million US\$) 28 Local government budgeting process 124 29 Release of share in national wealth: royalty income from mineral reservation 30 Release of share in national wealth: excise taxes 126 31 Location map of Philippine large-scale non-metallic minerals 32 Summary of total reconciled revenue streams in 2016, 2015, and 2014 33 Percentage of unexplained variances to total reported collections or receipts 34 Proportion of revenue streams for the metallic mining 214   | 22   | Domestic production of oil (in billion barrels of oil, bbl) | 78   |
| 25 Exports of non-metal products (in million US\$) 82 26 Gross Value Added from Nonmetallic Mining (current prices, in million PH₱) 27 Mining tax revenues from 2013 to 2016 (in million US\$) 28 Local government budgeting process 124 29 Release of share in national wealth: royalty income from mineral reservation 30 Release of share in national wealth: excise taxes 126 31 Location map of Philippine large-scale non-metallic minerals 32 Summary of total reconciled revenue streams in 2016, 2015, and 2014 33 Percentage of unexplained variances to total reported collections or receipts 34 Proportion of revenue streams for the metallic mining 214  | 23   | Domestic production of gas (million cubic feet of gas)      | 79   |
| 26 Gross Value Added from Nonmetallic Mining (current prices, in million PHP)  27 Mining tax revenues from 2013 to 2016 (in million USS)  28 Local government budgeting process 124  29 Release of share in national wealth: royalty income from mineral reservation  30 Release of share in national wealth: excise taxes 126  31 Location map of Philippine large-scale non-metallic minerals  32 Summary of total reconciled revenue streams in 2016, 2015, and 2014  33 Percentage of unexplained variances to total reported collections or receipts  34 Proportion of revenue streams for the metallic mining 214   | 24   | Domestic production of gas (million cubic feet of gas)      | 79   |
| prices, in million PHP)  27 Mining tax revenues from 2013 to 2016 (in million USS)  28 Local government budgeting process 124  29 Release of share in national wealth: royalty income from mineral reservation  30 Release of share in national wealth: excise taxes 126  31 Location map of Philippine large-scale non-metallic minerals  32 Summary of total reconciled revenue streams in 2016, 2015, and 2014  33 Percentage of unexplained variances to total reported collections or receipts  34 Proportion of revenue streams for the metallic mining 214   | 25   | Exports of non-metal products (in million USS)              | 82   |
| USS)  28 Local government budgeting process 124  29 Release of share in national wealth: royalty income from mineral reservation 125  30 Release of share in national wealth: excise taxes 126  31 Location map of Philippine large-scale non-metallic minerals 149  32 Summary of total reconciled revenue streams in 2016, 2015, and 2014  33 Percentage of unexplained variances to total reported collections or receipts  34 Proportion of revenue streams for the metallic mining 214   | 26   |   | 83   |
| 29 Release of share in national wealth: royalty income from mineral reservation  30 Release of share in national wealth: excise taxes 126  31 Location map of Philippine large-scale non-metallic minerals  32 Summary of total reconciled revenue streams in 2016, 2015, and 2014  33 Percentage of unexplained variances to total reported collections or receipts  34 Proportion of revenue streams for the metallic mining 214  | 27   | ` `   | 92   |
| from mineral reservation  Release of share in national wealth: excise taxes 126  Location map of Philippine large-scale non-metallic minerals  Summary of total reconciled revenue streams in 2016, 2015, and 2014  Percentage of unexplained variances to total reported collections or receipts  Proportion of revenue streams for the metallic mining 214  | 28   | Local government budgeting process                          | 124  |
| 31 Location map of Philippine large-scale non-metallic minerals  32 Summary of total reconciled revenue streams in 2016, 2015, and 2014  33 Percentage of unexplained variances to total reported collections or receipts  34 Proportion of revenue streams for the metallic mining 214   | 29   |   | 125  |
| minerals  32 Summary of total reconciled revenue streams in 2016, 2015, and 2014  33 Percentage of unexplained variances to total reported collections or receipts  34 Proportion of revenue streams for the metallic mining 214  | 30   | Release of share in national wealth: excise taxes           | 126  |
| 2016, 2015, and 2014  33 Percentage of unexplained variances to total reported collections or receipts  34 Proportion of revenue streams for the metallic mining 214  | 31   |   | 149  |
| collections or receipts  34 Proportion of revenue streams for the metallic mining 214   | 32   |   | 188  |
|   | 33   |   | 213  |
|   | 34   | •   | 214  |

| Figu | ires   |     |
|------|--|-----|
| 35   | Proportion of revenue streams for the oil and gas sector                               | 215 |
| 36   | Comparison of LGU collections to other national agencies in the metallic mining sector | 217 |
| 37   | Rules on confidentiality for the mining sector   | 405 |
| 38   | LTS data collection and reconciliation   | 410 |
| 39   | Collection and remittance process flow of BOC to BTr                                   | 415 |
| 40   | Process flow of DOE Collections  | 424 |

| Illustrations |   |    |
|---------------|---|----|
| 1             | List of mining companies ordered for closure      | Х  |
| 2             | Map of areas with potential mineral deposits      | 73 |
| 3             | Map of areas with potential deposits of petroleum | 80 |
| 4             | Map of areas with potential mineral deposits      | 81 |

# The Extractive Industries Transparency Initiative (EITI): Primer

The EITI is a global standard to promote the open and accountable management of oil, gas and mineral resources.

The initiative aims to encourage countries to be more transparent in reporting the benefits they receive from their country's natural resources. By publishing material information on payments and revenues, the EITI aims to promote the prudent use of natural resource wealth as an important engine for sustainable economic growth that contributes to continuing development and poverty reduction. It is composed of governments, civil society organizations and companies with the shared belief that natural resource wealth should benefit citizens and that this requires high standards of transparency and accountability.

The EITI standards rest on three pillars:

- All revenues from extractive industries should be regularly published and independently verified.
- Publication of data should be managed by a multistakeholder group composed of members from the government, the extractive industries, and civil society organizations, and
- Data should be effectively shared with the country's citizens and stimulate an informed debate about how natural resources are governed.

Benefits of EITI implementation include the following:

**Governments** benefit from following an internationally recognized transparency standard that demonstrates commitment to reform and combatting corruption, which then leads to improvements in the tax collection process, and enhances trust and stability in the extractive industry.

**Companies** benefit from a level playing field in which all companies are required to disclose the same information. They also benefit from an improved and more stable investment climate in which they can more effectively engage with citizens and civil society.

**Citizens and civil society** benefit from receiving reliable information about the sector and a multistakeholder platform where they can better hold to account the government and companies.

#### The EITI organization

Globally, EITI is overseen by an international board led by a Chairman, and composed of 21 members who represent implementing countries, supporting countries, civil society groups, business, and investment companies.

The EITI Board is supported by an International secretariat which operates under Norwegian law.

The International community provides support to countries implementing EITI, including technical advice and oversight of the Validation process (further explained in the EITI process section below).

At the national level, the EITI is governed by a multistakeholder group composed of representatives from the government, the extractive industries, and civil society. This body sets the direction for EITI implementation by formulating country objectives, engaging stakeholders, crafting and implementing a work plan, publishing an EITI report, and recommending reforms based on the findings of the EITI report.

#### The EITI process

A country admitted to the EITI first assumes the status of a Candidate Country. It then publishes within 18 months from admission a report which contains the following information:

- Contextual information about the extractive industries
- 2. Material payments from the extractive sector as reported by the companies and the government
- 3. Identification and explanation of discrepancies in the reported figures, and
- 4. Recommendations on how to address the problems identified by the report.

An Independent Administrator performs the reconciliation process. After publication, the report is widely disseminated to stimulate public debate and improve the citizens' understanding of how their natural resources are and should be governed.

A validator appointed by the International Board evaluates the country's overall implementation according to the following requirements:

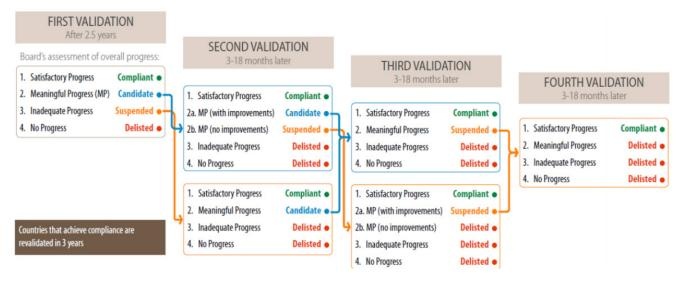
- 1. Effective oversight by the multi-stakeholder group
- 2. Timely publication of comprehensive and reliable EITI Reports
- 3. EITI Reports that include contextual information about the extractive industries, particularly licenses and contracts and data on exploration and production
- 4. Production of comprehensive EITI Reports that include full government disclosure of extractive industry revenues, disclosure of all material payments to government by oil, gas and mining companies, including disclosure on revenue management and distribution and on socioeconomic spending
  - Figure 1. EITI Validation Scenarios

- A credible assurance process applying international standards
- 6. EITI Reports that are comprehensible, actively promoted, publicly accessible, and contribute to public debate, and
- 7. The multi-stakeholder group is taking steps to act on lessons learned and to review the outcomes and impact of EITI implementation.

In addition to the above assessment, the validator also conducts an impact analysis, addressing the following areas:

- 1. Impact of EITI on national priorities for the extractive industries as identified by the Multi-Stakeholder Group's (MSG) work plan
- 2. Sustainability of the process, describing the outlook for EITI in the country
- 3. Assessment of innovations and actions being undertaken by the MSG that are complementary to and exceeding the EITI provisions, and
- 4. Conclusions, lessons learnt and recommendations for widening the impact of the EITI process, including opportunities for embedding the EITI in government systems.

Compliance with each individual EITI requirement will be assessed based on progress, whether it is (1) satisfactory, (2) meaningful, (3) inadequate, or if (4) there was no progress. Drawing on this assessment, the EITI Board will make an assessment of overall compliance with all requirements in the EITI Standard. Where validation verifies that a country has made satisfactory progress on all of the requirements, the EITI Board will designate that country as EITI compliant. Consequences of non-compliance are detailed in Figure 1.



A country may hold EITI candidate status for not more than seven (7) years from the date of its admission as an EITI candidate. If a country has not achieved compliant status within two and a half years of becoming a candidate, the country will be considered an EITI candidate country and be requested to undertake corrective actions. Failure to comply after the subsequent validations will cause a country's suspension or worst, delisting. The Board may revoke the country's candidate status when it has exceeded the maximum candidacy period, or where the validation shows inadequate progress has been achieved in the subsequent validations.

#### **EITI implementation in the Philippines**

The Philippines expressed its commitment to participate in the EITI through Executive Order (EO) No. 79 and EO No. 147 (Annex A). The latter executive issuance formally established the Philippine EITI MSG and laid down the operational requirements for the initiative. The MSG is tasked to ensure sustained commitment to the initiative, set the strategic direction for implementing the EITI, remove barriers to its implementation, set the scope of the EITI process, and make sure that the initiative is effectively aligned with the government's reform agenda.

The Philippine MSG is composed of representatives from the government, the extractive industries, and civil society. The government is represented by the following:

- Department of Finance (DOF);
- 2. Department of Environment and Natural Resources (DENR), Mines and Geosciences Bureau (MGB);
- 3. Department of Energy (DOE);
- 4. Department of the Interior and Local Government (DILG); and
- 5. Union of Local Authorities of the Philippines (ULAP)

Civil society is mainly represented by Bantay Kita Philippines (Publish What You Pay Philippines), a broad coalition of civil society organizations advocating transparency and accountability.

The extractive industries are represented by the Petroleum Association of the Philippines, Chamber of Mines of the Philippines, and an elected representative from non-chamber members.

The MSG is supported by a Technical Working Group (TWG) and a Secretariat lodged in the DOF which implements the directives of the MSG. (The list of MSG and TWG members, Secretariat and profiles of the agencies or organizations they represent are provided in Annexes B-D)

The Philippines was admitted as a Candidate Country by the EITI Board on 22 May 2013 at the EITI Global Conference in Sydney, Australia. Subsequently, the MSG determined its objectives for EITI implementation by examining major issues in natural resource management in the country.

Consultations with government, industries, and civil society organization (CSO) representatives revealed several issues that should be addressed, which include more transparency and accountability in the extractive industries; conflicting laws and fiscal regime in relation to extractive industries, and lack of or conflicting information on taxes paid, and benefits received by communities from extractive industries, among others. To address the issues noted, the action plans should be governed by the following common goals and objectives:

- 1. Show direct and indirect contribution of extractives to the economy.
- 2. Improve public understanding of the management of natural resources and availability of data.
- 3. Strengthen national resource management and governance systems.
- 4. Create opportunities for dialogue and constructive engagement in natural resource management in order to build trust and reduce conflict among stakeholders.
- 5. Pursue and strengthen the extractive sector's contribution to sustainable development.

Validation of the Philippines report against the 2016 EITI Standard commenced on 1 January 2017. On 5 October 2017, the EITI Board concluded that the Philippines is the first country to have made satisfactory progress overall in implementing the EITI Standard, as the country was able to achieve at least satisfactory progress on all of the EITI's requirements. As a compliant country, the Philippines is required to be revalidated every three years, i.e., 5 October 2020.

The previous PH-EITI reports also include a detailed overview of EITI. Learn more about PH-EITI at <u>www.ph-eiti.org</u>.

## Overview of the fourth PH-EITI Report

Moving towards the country's push towards compliance, transparency and accountability, the Republic of the Philippines published its fourth PH-EITI Report covering 2015 and 2016 collections/revenues to the EITI International Board in December 2017. The report targeted to cover operating mining and oil and gas companies, comprised of 40 large-scale metallic mining companies, five non-metallic mining projects for 2015 and 2016, nine oil and gas companies and one coal company. However, only 30 large scale-metallic mining companies, four non-metallic mining projects for 2015, three non-metallic mining projects for 2016, and 5 oil and gas companies participated.

The report also covers seven national government agencies and 61 and 57 Local Government Units (LGUs) for years 2015 and 2016, respectively. The national government agencies include the Bureau of Internal Revenue (BIR), Department of Environment and Natural Resources-Mines and Geosciences Bureau (DENR-MGB), Department of Energy (DOE), Department of Budget and Management (DBM), Bureau of Customs (BOC), Philippine Ports Authority (PPA), and National Commission on Indigenous Peoples (NCIP). For reconciliation purposes, however, revenue streams attributed to PPA such as wharfage fees were not considered material; hence, excluded. The LGUs were limited to provinces and municipalities that host large-scale companies.

The fourth PH-EITI report covers the following chapters:

1. **Chapter 1** covers the contextual information about the Philippine extractive industry, focusing on updates and developments that affect the mining, oil and gas and coal industries in the country. It provides a comprehensive picture of the legal framework and governance mechanisms for the sector, the contracts and licensing processes, including payments and revenue-sharing schemes

at the national and sub-national (local) levels. It also covers discussions on state-owned extractive enterprises and beneficial ownership, among others.

The contents of this report should be read together with the previous PH-EITI reports as detailed discussions on the legal and regulatory environment are included therein. As such, reference to such reports can be found throughout the fourth PH-EITI report, where applicable.

**Chapter 2** presents the results of the reconciliation procedures performed by the Independent Administrator, including additional information on the material revenue streams from the extractive industries as reported by the participating companies and the national government agencies. As with the previous reports, these cover both fiscal payments (taxes, fees, charges) and nonfiscal payments, such as Social Development and Management Program (SDMP) funds, rehabilitation funds, and royalty payments to indigenous peoples. Chapter 2 also identifies and explains any discrepancies in the reported figures, offering recommendations to both the companies and government agencies alike on how these issues can be addressed.

In the previous reports, participating companies only represent the large-scale metallic mining sector and operating oil and gas and coal entities. For the fourth PH-EITI report, the coverage includes large-scale non-metallic mining projects. Small-scale metallic mining, on the other hand, is still being assessed and will continue to be evaluated for inclusion in the succeeding report, in respect of the scoping study related to the same as presented in the second PH-EITI report.

### Composition • 7,107 islands 3,144 named • Approx. 300,000 sq. km. Land areas of major islands (in sq. km.) Region I - Ilocos Region Luzon island: 142,655.5 Cordillerra Administrative Region Mindanao island: Region II - Cagayan Valley 102,812.6 Samar: 13,428.8 Negros: 13,309.6 Region III - Central Luzon Palawan: 14,896.3 Panay: 12,507.1 Region IV-A - Calabarzon Mindoro: 10,245.6 **National Capital Region** Leyte: 8,349.9 Cebu: 6,331.1 Region V - Bicol Region Bohol: 4,117.3 Region IV-B - Mimaropa Region VIII - Eastern Visayas Region VI - Western Visayas Region VII - Central Visayas Region XIII - Caraga Region X - Northern Mindanao Region IX - Zamboanga Peninsula Region XII - Soccskargen ARMM

Region XI - Davao Region

# chapter

## I. The legal framework

#### A. The legal framework and fiscal regime

The fourth report aims to provide updates on the legal framework and fiscal regime governing the oil and gas, mining, and coal industries. It is expounded to cover the laws, policies, and issuances specifically governing the non-metallic mining industry. The fourth report should be read in conjunction with the prior PH-EITI reports. The legal and regulatory framework for extractive industries in the country, including discussions on license processes, fiscal regime, subnational payments, state-owned enterprises, Indigenous Peoples' FPIC processes, and the sector's contribution to the economy were discussed thoroughly in the first PH-EITI report. The second and third reports, on the other hand, covered subsequent developments, reforms and more recent data from the different government agencies, focusing on large-scale metallic mining companies, and included a discussion on the level of fiscal devolution pertinent to the industry covered.

Ongoing reforms on relevant laws, policies, and issuances are discussed in the succeeding section.

#### 1. Revenue sharing scheme

#### **Mining**

#### a. Mineral agreements

Large-scale mining operations are covered mainly by the following forms of mineral agreements: Mineral Production Sharing Agreement (MPSA), Co-production Agreement (CA), and Joint Venture Agreement (JVA), as stated in Section 2 of the Philippine Mining Act of 1995 or the Republic Act (RA) No. 7942, limited by Section 2, Article XII of the 1987 Philippine Constitution. For these arrangements, corporations must have at least 60% of their capital owned by Filipinos.

There have been no significant changes on mineral agreements, such that income derived by the national government from these mineral agreements continue to follow a revenue-sharing scheme, wherein collections consist of the contractor's income tax, royalty fees on mineral reservations, excise tax, special allowance, withholding tax due from its foreign stockholders, other taxes, duties, and fees under existing laws.<sup>1</sup>

The 1987 Philippine Constitution and the Philippine Mining Act of 1995 also authorize the national government to enter into financial or technical assistance agreements (FTAAs) with any qualified person, including foreign-owned corporations, with technical and financial capability to undertake large-scale exploration, development, and utilization of mineral resources. Unlike mineral agreements, FTAA allows for 100% foreign equity ownership.

PwC

2

Section 81, RA No. 7942, The Philippine Mining Act of 1995 Sections 213-214, DENR Administrative Order (DAO) No. 2010-21, Consolidated DAO for the Implementing Rules and Regulations (IRR) of RA No. 7942, The Philippine Mining Act of 1995

#### b. Revenue sharing mechanism

The national government's share in FTAAs is revenue-sharing in nature and consists of Basic Government Share and an Additional Government Share, where the latter is the amount to be paid by the Contractor when the Basic Government Share is less than 50% of the Net Mining Revenue. The Basic Government Share consists of all direct taxes, royalties, fees and related payments required by existing laws, rules, and regulations to be paid by the Contractor.

For mineral reservations, the national government collects an additional share of 5% royalty. The royalty is at least 5% of the market value of the gross output of the minerals, exclusive of all other taxes. The 10% of this royalty from mining on mineral reservations accrues to the MGB as a trust fund and is allotted for special projects and administrative expenses related to the exploration, development, and environmental management of minerals in these reservations<sup>2</sup>. Meanwhile, government share on mineral agreements shall be the 2% excise tax on mineral products.


#### Oil and gas

Extractive activities for oil and gas and coal remain covered and governed by service contracts. Unlike the revenue-sharing scheme followed by the mining sector, income derived by the national government from the petroleum and coal sectors covered by service contracts follows a proceeds-sharing fiscal regime.

Section 18(b) of PD No. 87 provides that the Government share, including all taxes paid by or on behalf of the service contractor, should not be less than 60% of the net proceeds. The service contractor receives as a service fee up to 40% of the net proceeds from petroleum operations. The service contractor bears all the costs of exploration and development, and is allowed to recover costs up to 70% of gross proceeds. Any unrecovered costs are carried forward. The national government collects its share of the gross sales through the DOE and the BIR.

Details on the production sharing mechanism for petroleum and coal service contracts are found in the second PH-EITI report.

Figure 2. Production sharing - service contract

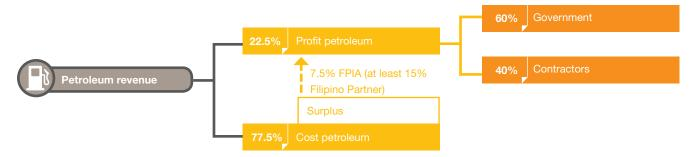


<sup>&</sup>lt;sup>2</sup> Section 13, DAO No. 2010-21, Consolidated DAO for the Implementing Rules and Regulations (IRR) of RA No. 7942, The Philippine Mining Act of 1995

To further encourage Philippine participation in the development of the petroleum sector, a Filipino Participation Incentive Allowance (FPIA) of up to 7.5% of gross proceeds is allowed, depending on the aggregate participation in the contract by Filipino citizens and corporations.

The operating expense limit cannot exceed 70%. Moreover, the contractors' share of net proceeds, after deducting operating expenses and FPIA, cannot exceed 40%.

Figure 3. Production sharing - service contract (FPIA)



As discussed earlier, Section 18(b) of PD No. 87 provides that the government share, including all taxes paid by or on behalf of the service contractor, should not be less than 60% of the net proceeds. Income tax (and any other applicable taxes) is part of the national government share in oil and gas.

However, as discussed in the previous PH-EITI report, the Commission on Audit (COA), in its 2009 COA audit report, has a different interpretation of the above legal provision specifically for the Service Contract (SC) 38 or the Malampaya Deepwater Gas-to-Power Project (the Malampaya Gas Project). The SC-38 contractors consist of Shell Philippines Exploration B.V. (SPEX), Chevron Malampaya LLC (Chevron Malampaya) and state-owned Philippine National Oil Company Exploration Corporation (PNOC EC). These companies are collectively referred to as the Consortium.

The COA's position is that the corporate income taxes of the Consortium members should not form part of the 60% national government share. On the other hand, the DOE believes that the payment of corporate income tax from the government's share is authorized under PD No. 87 and is not contrary to law. COA has since instructed the DOE to collect the alleged undercollection of PH₱151bn in royalties from 2002 to June 2015. The issue remains the subject of proceedings before the COA Commission Proper, and is under appeal through a Motion for Reconsideration by both the DOE and the Consortium.

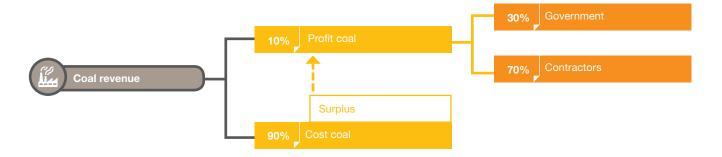
SPEX has since taken the dispute to the International Centre for Settlement of Investment Disputes (ICSID), a unit of the World Bank, for arbitration pursuant to the bilateral investment treaty between the Philippines and the Netherlands (ICSID Case No. ARB/16/22). As of report date, proceedings are still ongoing.<sup>3</sup>

#### Coal

Under the existing sharing scheme of coal revenues, a Coal Operating Contractor may reimburse operating expenses not exceeding 90% of the gross proceeds from production in any year. Operating expenses in excess of the 90% or operating expenses incurred when no gross proceeds are recorded can be carried forward by the Contractor. In addition to the recoverable cost, the Contractor is entitled to a fee not exceeding 40% of the net proceeds. The Contractor is also entitled to a special allowance of not exceeding 30% of the balance of the gross proceeds after deducting all operating expenses or net operating income.

Details of the case can be found in https://icsid.worldbank.org/en/Pages/cases/casedetail.aspx?CaseNo=ARB/16/22

Figure 4. Production sharing - coal operating contract



#### 2. Fiscal devolution

As detailed in the second and third PH-EITI report, LGUs have the responsibility of delivering local and basic public services, and raising local revenues for financing their expenditure assignment, in accordance with the Local Government Code (LGC) of 1991. While provisions of the LGC may be appended by ordinances and legislations at the barangay, municipal, city, and provincial levels, LGUs, in general, have the autonomy to decide on the composition of local spending, taxing, and borrowing that would meet local development objectives. The LGUs are also encouraged to explore alternative sources of revenue by exercising their corporate powers in partnership with the private sector. Examples of local taxes imposed through municipal and city ordinance are soil depletion tax (Dinagat Islands Provincial Ordinance No. 08-58) and storage fees for combustible and flammable materials (Loreto Municipality Ordinance No. 11-204). Annex E provides a more comprehensive list of taxes and fees collected by LGUs that host extractive operations.<sup>4</sup>

#### 3. Overview of relevant laws and regulations

#### **Mining**

The Philippine Mining Act of 1995 (RA No. 7942) lays down the requirements for the exploration, development, and utilization of mineral resources. The Act promotes mining as a means to spur national growth in a way that safeguards the environment and protects the rights of communities. Together with its Implementing Rules and Regulations (IRR), the Mining Act defines the agreements for mineral resources development, provides the requirements for acquiring mining rights, and outlines the responsibilities of each party.<sup>5</sup> The DENR-MGB is the primary government agency responsible for the conservation, management, development, and proper use of the country's mineral resources. These include reservations, watersheds, and lands of public domain.

In 2012, former President Benigno Aquino III issued EO No. 79 to improve environmental standards and regulation in mining as a means to promote sustainable economic development and social growth. Among other reforms, EO No. 79 cited additional areas that are closed to mining applications and imposed a moratorium on new mining agreements until a new legislation that rationalizes existing revenue sharing schemes and mechanisms is approved. The incumbent DENR Secretary is taking this a step further by looking into ways of revising the Philippine Mining Act in order to increase the government's and communities' share from the mining industry. A more detailed discussion of ongoing reforms can be found in the next section.

PH-EITI Report

5

<sup>&</sup>lt;sup>4</sup> Information in Annex E are obtained from the reporting templates submitted by LGUs.

Sections 213-214, DAO No. 2010-21, Consolidated DAO for the IRR of RA No. 7942, The Philippine Mining Act of 1995

#### Oil and gas

The oil and gas sector is governed by PD No. 87.6 This law aims to hasten the discovery and production of indigenous petroleum through the use of government and/or private resources, local, and foreign. Subject to existing private rights, PD No. 87 authorizes the national government to directly or indirectly explore and produce indigenous petroleum under service contracts. It also outlines the rules on reimbursement of operating expenses, the revenue sharing scheme, and the list of incentives a contractor is entitled to receive. The incentives granted include the following:

- Exemption from all taxes except income tax;
- Exemption from payment of tariff duties and compensating tax on the importation of machinery and equipment, spare parts, and all materials required from petroleum operations, provided that requisites are considered;
- Construction, installation, and operation of its own power plant, unless no local supplier of electricity can provide its needs;
- Exportation of imported machinery and equipment when no longer needed;
- Exemption from the publication requirements of RA 5455 and the provisions of RA 6173 with respect to the exploration or sale or disposition of crude oil discovered and produced in the country;
- Exportation of petroleum provided that domestic requirements are supplied on a pro-rate basis; and
- Employment of foreign technical and specialized personnel, subject to approval and some considerations.

PD No. 87 was later amended by PD No. 1857 to allow the grant of new incentives to petroleum service contractors. The amendments include improved fiscal and contractual terms to service contractors (e.g., reimbursement of amortization and depreciation of intangible and tangible exploration costs and financing interests). Other relevant provisions of PD No. 87 and PD No. 1857 are discussed in the second PH-EITI report.

Policies, programs, and regulation relating to the exploration, development and production of indigenous petroleum and other energy resources are formulated and implemented by the Energy Resource Development Bureau (ERDB). Essentially, the ERDB is one of the bureaus in DOE with direct responsibility in managing companies in the extractive industry. Divisions in the ERDB include the Petroleum Resources Development Division and the Coal and Nuclear Minerals Division. In the over-all, the DOE is the executive department responsible for the preparation, integration, coordination, supervision, and control of energy plans, programs, and projects.

#### Coal

PD No. 972 or the Coal Development Act of 1976 governs the coal sector, as amended by PD No. 1174. It introduced the coal operating contract system and issued guidelines for coal operations in the country. Under the system, the national government retains ownership of the resource, while the operator is assigned the right to explore, develop, and market coal. In addition, as part of the incentives granted by PD No. 972, the provision of any law to the contrary notwithstanding, a coal operating contract is eligible for the following incentives:

• Exemption from all taxes except income tax;

PwC

6

<sup>&</sup>lt;sup>6</sup> Oil Exploration and Development Act of 1972. Its predecessor law, RA No. 387 (1949), continues to be the basis for determining auxiliary rights in petroleum projects.

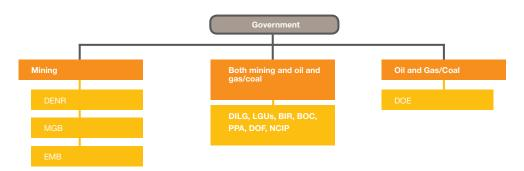
<sup>&</sup>lt;sup>7</sup> Presidential Decree No. 1857

- Exemption from payment of tariff duties and compensating tax on importation of machinery and equipment, spare parts, and materials required for the coal operations, subject to certain conditions;
- Accelerated depreciation for purposes of computing for the amount of depreciation to be considered in the computation of taxable income;
- Right to remit at the prevailing exchange rate at the time of remittance of such sum as may be necessary to cover principal and interest of foreign loans and foreign obligations arising from technological assistance contracts relating to the performance of the coal operating contract, subject to the regulations of the Bangko Sentral ng Pilipinas (BSP); and
- Preference in grant of government loans from government financial institutions;
- Alien technical personnel are allowed entry; and
- Right of ingress to and egress from the COC areas.

#### Information on the roles and responsibilities of the relevant government agencies

Figure 5 presents the key national government agencies regulating the extractive industry. The first PH-EITI report discussed the specific mandates of these government agencies and to date, there are no significant changes in their roles.

Figure 5. Key government agencies regulating the extractive industry sector



Other salient provisions of PD No. 972 are discussed in detail in the second PH-EITI report.

#### Reforms

The governance of the mining industry in the Philippines took an abrupt turn when the appointment of Regina Lopez as DENR Secretary was not confirmed by Commission on Appointments on 3 May 2017. The non-confirmation was followed by the appointment of Gen. Roy A. Cimatu as the new Secretary on 10 May 2017. Secretary Cimatu then became the 16th DENR Secretary. His appointment was later confirmed by the Commission on Appointments on 4 October 2017.

A new MGB Director was also appointed in Atty. Wilfredo Moncano who took over the position from former Director Mario Luis Jacinto.

On 19 December 2017, President Rodrigo Duterte signed into law Republic Act 10963 or the Tax Reform for Acceleration and Inclusion (TRAIN). This will result in a reduction in personal income taxes, but it imposes higher levies on select goods and commodities including mining excise taxes and coal.

PH-EITI Report 7

The following are the changes affecting the extractive industry:

- excise tax on non-metallic and quarry resources, copper, gold and chromite, and other metallic minerals increased from two percent to four percent;
- excise tax on indigenous petroleum products increased from three percent to six percent; and
- excise tax on coal, including those that are domestically produced, increased from PH₱10 per metric ton (MT) to PH₱50 per MT in 2018. This rate will be further increased to PH₱100 and PH₱150 per MT in 2019 and 2020, respectively.

These tax reforms are effective starting 1 January 2018 that will be mainly used to finance the government's infrastructure plans under the Build, Build, Build program and other socio-economic programs.

The section on Ongoing Reforms discusses regulations that have been enacted since the third PH-EITI report. Proposed Reforms include bills that have been filed in Congress related to proposed amendments on the rules and regulations on the extractive industry.

#### Ongoing reforms

#### **Mining**

#### Mandate to mining contractors to participate in PH-EITI

In an effort to institutionalize transparency and accountability in the management of natural resources in the country, strengthen monitoring of the mining sector, and pursue responsible mining in the country, the DENR released Department Administrative Order (DAO) No. 2017-07 on 10 March 2017 requiring all mining contractors to participate in the PH-EITI in accordance with the requirements set by the Philippine MSG. The DAO also directs the MGB and the Environmental Management Bureau (EMB) to disclose all information requested by PH-EITI in a timely manner.

Failure to comply may result in suspension of the pertinent Environmental Compliance Certificate (ECC) and non-issuance of ore transport and/or mineral export permit until such time that the contractor has complied with PH-EITI requirements.

Presently, MGB has yet to issue the corresponding implementing rules and regulations (IRR) of the DAO, but it is continuously coordinating with PH-EITI to gather relevant information that will assist in its drafting. These information include, among others, historical trend participation, reasons cited by non-participating companies, and challenges encountered in the implementation of EITI.

#### Ban on open pit mining for copper, gold, silver and complex ores in the country

On 27 April 2017, former DENR Secretary Lopez issued DAO No. 10-2017, which prohibits the use of the open pit method of mining for the extraction of copper, gold, silver, and/or complex ores. Mining contractors who have not yet commenced commercial operation but have approved Declarations of Mining Project Feasibility for open pit mining are given a period of six months to review their planned mining methods accordingly.

The DAO cites that open pit mines have resulted in perpetual liabilities, causing adverse impacts to the environment, particularly due to the generation of acidic and/or heavy metal-laden water, erosion of mine waste dumps and/or vulnerability of tailings dams to geological hazards, notwithstanding the provisions of the Mining Act on final mine rehabilitation and decommissioning.

PwC

8

<sup>\*</sup> processing plants of mining companies

On 24 October 2017, majority of the members of the MICC voted to overturn DAO 10-2017. While the decision has yet to be discussed in a Cabinet meeting, the ban is proposed to be lifted before 2017 ends. In the same MICC meeting, the MICC also discussed the matter of MPSA expansions and extensions. The MICC recommended that the MGB investigates the 24 MPSAs whose expansions are far from their original sites. There were also mining companies whose MPSAs were extended, even if their mining operations have yet to begin. DENR Secretary Cimatu concurred with the MICC's decision.

#### Mineral Processing Permits (MPP) for cement manufacturers no longer required

In compliance with the directive of the President to simplify procedures, streamline requirements, and cut red tape in government operations, MGB Memorandum Circular No. 2017-02 was issued on 2 February 2017.

As further discussed in the clarification issued by MGB on 17 May 2017, the circular states that MPP is no longer needed in cement manufacturing operations since the process starts from crushing and/or grinding to producing bagged cement as final product. MPP is only required in stand-alone mineral processing operations resulting in semi-finished mineral products such as gold processing, chromite beneficiation, nickel high pressure acid leach, magnetite separation, and crushing/screening of aggregate materials not covered by Industrial Sand and Gravel or Quarry Permits, and other mineral of similar process. A work program including mineral processing operations is required instead of a separate MPP, for integrated mining operations.

#### Audit of all operating mines and moratorium on new mining projects

In July 2016, former DENR Secretary Regina Paz Lopez issued DENR Memorandum Order 2016-01, which sets out the audit of all operating mines and mines under suspended and/or care and maintenance status, and a moratorium on the approval of new mining projects, including the acceptance, processing and/or approval of mining applications and/or new mining projects for all metallic and non-metallic minerals.

The Memorandum Order mandated that an audit shall be undertaken in order to:

- determine the adequacy and efficiency of the environmental protection measures of each mining operation;
- identify gaps in environmental protection measures; and
- determine the appropriate penalties in case of violations of the mining and environmental laws, in accordance with certain provisions of the Philippine Mining Act of 1995 (RA No. 7942).

The results of the technical audit released in February 2017 resulted in the recommendation for the closure of 23 mining contractors (as shown in Table 1) and the suspension of five companies. To date, none of the companies that were suspended have been fined by the DENR for damage to the environment, as the DENR is finalizing its findings and its decisions regarding the penalties.

Of the 28 companies whose operations have been ordered for suspension or closure, 14 are still operating as of October 2017. These 14 mining companies filed a motion for reconsideration to DENR.

On 12 October 2017, the suspension of Lepanto Consolidated Mining Corp. (Lepanto) due to unregistered treatment, storage, and disposal facility for the detoxification process for the mill tailings was lifted by the President. Lepanto said it had been given six months to implement mitigating measures and to pay penalties.

PH-EITI Report 9

Table 1. List of mining companies ordered for closure

| Location        | Companies  | Status        |
|-----------------|--|---------------|
| Zambales        | BenguetCorp Nickel Mines Inc.                      | Not operating |
|                 | Eramen Minerals Inc.                               | Not operating |
|                 | Zambales Diversified Metals Corp.                  | Not operating |
|                 | LNL Archipelago Minerals Inc.                      | Not operating |
| Homonhon        | Mt. Sinai Mining Exploration and Development Corp. | Not operating |
|                 | Emir Minerals Corp.                                | Not operating |
|                 | Techiron Mineral Resources Inc.                    | Not operating |
| Dinagat Islands | AAMPHIL Natural Resources Exploration              | Operating     |
|                 | Kromico Inc.                                       | Operating     |
|                 | Sinosteel Philippines H.Y. Mining Corp.            | Operating     |
|                 | Oriental Synergy Mining Corp.                      | Operating     |
|                 | Wellex Mining Corp.                                | Operating     |
|                 | Libjo Mining Corp.                                 | Operating     |
|                 | Oriental Vision Mining Phils. Corp                 | Operating     |
| Surigao         | Adnama Mining Resources Corp.                      | Operating     |
|                 | Claver Mineral Development Corp.                   | Operating     |
|                 | Platinum Group Metals Corp.                        | Operating     |
|                 | CTP Construction and Mining Corp.                  | Operating     |
|                 | Carrascal Nickel Corp.                             | Operating     |
|                 | Marcventures Mining and Development Corp.          | Operating     |
|                 | Hinatuan Mining Corp.                              | Operating     |
| Benguet         | Benguet Corporation                                | Not operating |
| Bulacan         | Ore Asia Mining and Development Corp.              | Not operating |

After release of the results of the technical audit, the MICC issued Resolution No. 6 to create a "multi-stakeholder team" to "review existing mining operations in consultation with LGUs. The review shall be based on the guidelines and parameters set forth in the specific mining contract and in other pertinent laws, taking into account the valid exercise of the State's police power to serve the common good of the poor."

The objective of the multi-stakeholder team, or the Technical Working Group (TWG), is to review the existing mining operations of companies that were ordered closure or suspension by the DENR. The TWG, in turn, has formed five technical review teams (TRT) to look at the environmental, economic, social, legal, and technical aspects of the mining operations and is composed of independent experts from different fields, including the private sector.

The TRTs are grouped as follows: TRT 1 for gold, copper, and nickel mines in the Cordillera Administrative Region (CAR), Cagayan Valley (Region II) and Mindoro, Marinduque, Romblon and Palawan (MIMAROPA); TRT 2 for iron and nickel mines in Central Luzon (Region III); TRT 3 for chromite, nickel, and iron mines in Eastern Visayas (Region VIII) and CARAGA; TRTs 4 and 5 for nickel and chromite mines in CARAGA.

PwC

The review is expected to be completed in the first quarter of 2018, with preliminary results to be available by then and the final reports to be issued by March 2018. The results of the review will assist in the identification of the needed interventions that would effectively address existing mining issues and concerns and policy measures that will further improve the mining management and regulation to ensure the development of a more responsible mining sector that will contribute to sustainable development.

#### Decentralization of the approval of Environmental Compliance Certificates

On 15 February 2017, the DENR, under former Secretary Lopez, issued DAO 2017-04 which amends DAO No. 2016-07 dated 19 May 2016 on Manual of Authorities on Technical Matters, such that, in the interest of efficient service, transparency, and accountability, the power to approve issuance of ECCs was limited to the DENR Secretary, upon recommendation of the EMB Director as concurred by the Undersecretary for Legal Affairs.

This was subsequently reversed by the current Secretary Cimatu through DAO No. 2017-18, which was issued on 3 July 2017, that explicitly states that the processing of all pending ECC online and/or manual applications shall proceed pursuant to DAO No. 2002-42 and DAO No. 2016-07. In addition, the EMB is directed to undertake further review of the Environmental Impact Assessment (EIA) procedures and policies, and to recommend to the Secretary the possible amendment or revisions thereto.

#### Possible cancellation of MPSAs located near watersheds

Following the orders of former DENR Secretary Gina Lopez to cancel the MPSAs whose locations are near the said areas, on 14 February 2017, the DENR issued show cause orders to mining companies operating near watersheds to allow them to explain why their MPSAs should not be cancelled. Watersheds are considered a major source of drinking water.

Of the 75 MPSAs issued with show cause orders, 37 are located in Mindanao, 27 in Luzon, and the remaining 11 in Visayas. All of these are either under exploratory stages or for possible development. The mining firms have since responded to the order and are awaiting a decision from the DENR. A technical working group was already created to evaluate the MPSAs and initial results are expected in January 2018. As of date, no MPSA has been cancelled.

#### MGB central database portal

Pursuant to Sec. 15 of EO 79 series of 2012 and Memorandum Order (MO) No. 2013-01, MGB established a centralized database for all mining related information, to be publicly accessible, transparent, complete and comprehensive.

On 12 May 2017, MGB launched a new web-based portal, the Central Database System<sup>8</sup>, which will allow data transparency, search and filtering function, and a one-page access to the MGB database. It will also allow access to information regarding the status of mining applications, requests for mineral analysis, mining tenements/permits issued, mineral resources data, mining technology related data, mineral industry reports, status of mining-related cases, research and technology data, mine environmental and safety data, and other mining-related data. To ensure that the data on the portal are timely and relevant, updates are scheduled as frequent as every three days, weekly and quarterly, or semi-annually and annually, depending upon the approval or need for new updates. The investment for this project stood at PHP3.2m.

PH-EITI Report 11

 $<sup>^{8}\,\,</sup>$  MGB Central Database System can be accessed through http://databaseportal.mgb.gov.ph/#/public

#### Full enforcement of environmental standards in mining

As mentioned in the second PH-EITI report, the DENR has been promulgating several initiatives in its effort to lead the implementation of environmental standards. One of these initiatives is the issuance of DAO No. 2015-07 dated 30 April 2015, mandating mining contractors to secure ISO 14001 Certification, particularly on Environmental Management Systems. Based on the latest data provided by MGB, only six are still in the process of securing the ISO 14001 Certification. Details of which are as follows:

- Ore Asia Mining & Development Corp.
- Zambales Diversified Metals Corp.
- Mt. Sinai Mining Exploration & Development Corp.
- Adnama Mining Resources Corp.
- Oriental Vision Mining Philippines Corp.
- Wellex Mining Corporation

The list of the companies that are considered compliant can be found in Annex F.

In addition, a memorandum order from the MGB for the standardization of the Integrated Safety and Health, Environment and Social Development (ISHES) Report is expected to be released in 2018. For detailed discussion, please refer to, Section V, *Others*, of this chapter.

Review of the performance of existing mining operations and cleansing of non-moving rights olders (Section 3 of EO No. 79)

As discussed in the first PH-EITI report, the MGB adopted a "use it or lose it policy", wherein the performance of the mining rights holders is reviewed with the objective of cancelling the mining rights of those that have failed to implement their exploration work programs for two consecutive years or whose exploration permits have already expired. The objective of the policy is to limit mining operations to legitimate exploration companies and true miners. The MGB, through the Regional Multi-Stakeholder Team, is undertaking its second review of existing mining operations. From the 2017 Mid-year report of MGB, it has endorsed 20 MPSAs under the "Use it, or Lose it" Policy for review of the DENR Secretary. Pursuant to EO No. 79, the review of the Multi-Sectoral Team in every region shall be undertaken every two years.

#### No-Go Zone Map

As stated in the first and second PH-EITI reports, the Mining Industry Coordinating Council (MICC) prepared the Go and No-Go Zone Map to ensure that mining is not allowed in areas prohibited by law such as protected areas and critical watersheds. The Technical Working Group on Environmental Protection and Legislation prepared a map that showed the delineation of areas closed to mining operations based on existing laws, rules and regulations. It identified a total of 15.32 million hectares or 52% of the country's total area closed to mining applications, which was based on the overlay maps on: (i) protected areas; (ii) critical watershed forest reserves; (iii) Strategic Agriculture and Fisheries Zones; (iv) Tourism Development Areas; (v) existing mining tenements; (vii) Certificates of Ancestral Domain Title (CADTs); and (viii) multi-hazard maps. Further enhancements on the map will consider other areas with indigenous peoples (IPs) and indigenous cultural communities (ICCs) not covered by titles, areas vulnerable to climate change, and lands covered by Agrarian Reform Communities and Agrarian Reform Beneficiaries.

The Go and No-Go Zone Map was submitted to the Office of the President through the Office of the Executive Secretary on 27 October 2013 and is pending approval. In the meantime, the MICC has approved its adoption by the MGB during its 15th Council meeting on 8 January 2014. As of July 2017, MGB has already accepted 309 Exploration Permit (EP) Applications based on the said map.

#### Roadmap for value-adding activities and the downstream industries (Section 8 of EO No. 79)

Pursuant to Section 8 of EO No. 79, a multistakeholder committee composed of the DENR, DTI, Department of Science and Technology (DOST), and NEDA was created for the development of value-adding activities and downstream industries for strategic metallic ores.

A consultant was hired by DTI-Bureau of Investments (BOI) to formulate the roadmap for value-adding activities and the downstream industries for metallic minerals covering gold and other metallic commodities (i.e., nickel, chromite, manganese, and iron).

The copper and iron and steel roadmaps have been completed and are currently being implemented by the respective working groups. Among the significant updates in the implementation are:

- 1. The outputs that have been completed for the copper roadmap include: (i) pre-feasibility study for copper wire rod; (ii) market study on enameled wire rod; and (iii) value chain analysis from copper concentrate.
- 2. Preparatory activities are also being undertaken for the establishment of the Leyte Ecological Industrial Zone (LEIZ), which is expected to support the expansion of the copper industry through the promotion of clustering to reduce logistics costs and ensuring the reliable supply of electricity.
- 3. Policy recommendations to address the proliferation of the smuggled and substandard copper products and high cost of domestic shipping cost have also been developed and discussed in various government agencies (e.g. Economic Development Cluster).
- 4. Several policy recommendation were developed to address the identified issues in the iron and steel industry (i.e. control the importation of iron and steel, creation of the Philippine Metal Industry Corp., ban on unprocessed ores, and investment partnerships).
- 5. A Geographic Information System for priority industries, which includes iron and steel, is being established by the DTI-BOI, which is expected to provide relevant inputs for policy formulation and investment promotion.

In addition to the completed copper and iron and steel roadmaps, a gold and nickel roadmap is currently being developed by DTI-BOI. On the other hand, the DENR-MGB is developing the roadmap for the minerals and metals industry-led industrialization and value-added downstream processing of metallic mineral resources. The raodmap focuses on the revitalization of the upstream sector of the iron and steel industry, which utilizes local iron and other mineral such as nickel, chromite, and manganese as inputs to the iron and steel making industry.

#### Oil and gas

#### Moratorium on oil exploration activities in SC 72 and SC 75

As part of its short-term goals, the DOE plans to lift the moratorium issued on SC 72 and SC 75 amid economic challenges in the oil and gas sector. The moratorium on the service contracts was previously issued because of disputes between China and the Philippines concerning the West Philippine Sea. SC 72 and 75 fall within the disputed area of the West Philippine Sea, which was the subject of a United Nations (UN) arbitration process where the international tribunal ruled in favor of the Philippines. Without final notice for resumption, oil exploration activities within the areas are still suspended.

PH-EITI Report 13

#### Proposed reforms

#### **Mining**

#### Streamlining of requirements for mining applications

Following the order of the President to all government agencies to reduce the number of requirements in applying for permits, MGB has proposed to rationalize the requirements for the different types of mining applications. This was decided during the MGB Management Conference on 30 August 2017. The streamlining proposal has undergone the review of the different MGB Regional Offices and their comments were considered and incorporated in the proposal. On 9 October 2017, a memorandum was released to all Regional Directors to provide the checklist of requirements of various mining applications for guidance of all Regional Offices.

The streamlining applies to applications for Exploration Permit (EP), Mineral Production Sharing Agreement (MPSA), Declaration of Mining Project Feasibility (DMPF), Mineral Processing Permit (MPP), Industrial Sand and Gravel Permit (ISGP), Operating Agreement (OA), and Deed of Assignment for MPSA (DOA). Table 2 shows the summary of proposed streamlining.

Table 2. Summary of proposed streamlining of applications

| Type of mining application | Current no. of required documents | Proposed no.<br>of required<br>documents |
|----------------------------|-----------------------------------|--|
| New EP                     | 19                                | 15                                       |
| Renewal of EP              | 10                                | 8  |
| Renewal of MPSA            | 16                                | 6  |
| DMPF for integrated MPSA   | 16                                | 15                                       |
| DMPF for integrated EP     | 9                                 | 8  |
| Renewal of MPP             | 13                                | 10                                       |
| New ISGP                   | 20                                | 16                                       |
| Renewal of ISGP            | 13                                | 4  |
| OA                         | 7                                 | 5  |
| DOA for MPSA               | 13                                | 10                                       |

As of date, the proposal to reduce the required documents has been presented to the MGB Director and awaits approval prior to implementation.

#### House bills in the Congress and Senate

There are 48 mining-related bills pending in the House of Representatives, 21 of which cover matters such as a proposal for a new fiscal regime, proposals to repeal the current Mining Act, the proposed ban on the exportation of mineral ores, and a proposal to require a legislative franchise as prerequisite for the issuance of an MPSA. There are also 9 bills proposing the expansion of the coverage of no-go zones to include the Municipality of Kibungan, Benguet, Third District of Palawan, cities of Cagayan de Oro and Davao, provinces of North Cotabato, Southern Leyte, and Davao Oriental.

#### Amendment to the Small-scale Mining Act of 1991 (House Bill No. 5921)

On 7 July 2017, Rep. Michelle Antonio of Agbiag filed a bill to amend the definition of small-scale mining to mining activities carried out by individuals, groups or communities who rely primarily on manual labor in the conduct of their daily operations, and are aided by simple implement, methods,

14

mining machinery, and technology. The definition will also include mining activities that are not eligible to and not qualified to obtain EPs, MPSAs, co-production agreements, JVAs, FTAAs, quarry permits, mineral trading agreements, and ECCs.

The bill has been pending with the Committee on Natural Resources since 25 July 2017.

#### Amendments to RA 7942, Philippine Mining Act of 1995 (House Bill Nos. 391 and 4959)

On 28 May 2017, the Committee on Indigenous Cultural Communities and Indigenous Peoples of the House of Representatives chaired by Rep. Nancy A. Catamco of 2nd District, North Cotabato has approved the creation of a TWG that will finalize the bills that seek to protect and promote the rights of IPs affected by mining operations in ancestral domains. The TWG headed by Rep. Jose T. Panganiban Jr. of ANAC-IP Partylist will consolidate House Bill No. (HBN) 391 and House Bill No. 4959 by Rep. Maximo B. Rodriguez Jr. of 2nd District, Cagayan de Oro.

Both bills seek to make appropriate amendments to the Philippine Mining Act of 1995 in order to protect the rights of the members of ICCs and IPs and ease the confusion regarding said provisions by amending sections 16 and 17.

Section 16 of the Philippine Mining Act states that, "No ancestral land shall be opened for mining-operations without prior consent of the indigenous cultural community concerned." Both bills provide clarification to the statement, such that free and prior informed consent is required, including a certification precondition issued for the purpose by the NCIP, as specified under Section 59 of RA No. 8371 (The Indigenous Peoples' Rights Act of 1997). Such certification will only be issued after a field-based investigation is conducted by the Ancestral Domains Office of the area concerned. The ICCs and IPs have the right to stop or suspend, in accordance with RA No. 8371, any project that has not satisfied the requirement of the consultation process.

Section 17 of the Philippine Mining Act states that, "In the event of an agreement with an indigenous cultural community pursuant to the preceding section, the royalty payment, upon utilization of the minerals shall be agreed upon by the parties. The said royalty shall form part of a trust fund for the socioeconomic well-being of the indigenous cultural community." The amendment changes the provisions such that it specifically states that the royalty payment shall be given to the ICC by the contractor, permit holder or mining operator. The amendment also specifies the amount of royalties that the ICCs/IPs should receive, which should be equal to 20% of the gross output under House Bill No. 391 and 5% under House Bill No. 4959 instead of the current 1%. The royalty shall benefit the members of the ICC, as opposed to a general statement that it would benefit the ICC.

#### Amendments to RA 7942, Philippine Mining Act of 1995 (House Bill Nos. 5674, 6013, and 6259)

All proposals seeking to amend RA 7942, otherwise known as the Philippine Mining Act are pending with the House of Representatives as of date.

House Bill No. 5674, proposed and filed by Nueva Vizcaya District Rep. Luisa Lloren Cuaresma on 18 May 2017, is an amendment to sections 27 and 33 of RA 7942. The amendment provides that a legislative franchise must be acquired, prior to the issuance of MAs or FTAAs for any mining projects in the country. Moreover, the bill provides that any agreements entered into by any government office without such franchise shall be deemed null and void. The bill has been pending with the Committee on Natural Resources since 23 May 2017.

The bill also provides for a royalty payment upon the utilization of the minerals as agreed upon by the parties to be given to the indigenous cultural community by the contractor, permit holder or mining operator. The said royalty was not fixed in the existing law. The amendment provides that such royalty payments shall be 5% of the gross output and shall form part of a trust fund for the socio-economic well-being of the indigenous cultural community. The bill was filed on 6 February

PH-EITI Report 15

2017 and has been pending with the Committee on Indigenous Cultural Committees and Indigenous Peoples since 3 February 2017.

House Bill No. 6013 provides for amendments to RA 7942, specifically section 19, which provides for areas which are closed to mining. Authored by Bayan Muna Party-list Rep. Carlos Isagani Zarate and LPG Marketers' Association Rep. Arnel Ty, the bill proposes that in addition to the original areas closed to mining per RA 7942, the following areas are to be closed to mining as well:

- 1. In areas declared by local government units as no mining zones.
- 2. In prime agricultural lands, irrigable and irrigated lands as defined by RA 9700, otherwise known as "The Comprehensive Agrarian Reform of 1988".
- 3. In areas wherein there are cultural property as enumerated under RA10066, otherwise known as "The National Cultural Heritage Culture Act of 2009".

Proposed by House Speaker Pantaleon Alvarez, House Bill No. 6259, is by far the most comprehensive house bill which seeks to amend RA 7942. The House bill provides for amendments to the sections covered by House Bill No. 5674 and House Bill No. 6013. In a similar amendment, House Bill No. 6259 provides for the requirement of a legislative franchise as the abovementioned House Bill No. 5674, and in the same manner declares that any such agreement entered into without a legislative franchise be deemed null and void. However, House Bill No. 6259 also provides that for existing MPSAs and FTAAs, holders of such permits shall obtain legislative franchise within a year from the effectivity of the law, or else their permits will expire.

An amendment to section 19 of the original RA 7942 is also found in House Bill No. 6259, however instead of the amendments proposed by HBN 6013, HBN 6259 seeks to prohibit mining in watersheds and critical watersheds, as defined by law and expressly prohibited under the National Integrated Protected Areas System (NIPAS), on top of those existing in RA 7942.

But the more important amendment in this section, for House Bill No. 6259, is the stipulation for penalty for the violation of the said prohibition. The bill penalizes public officials who will facilitate mining permits in areas closed to mining operations, as well as any private person in conspiracy with them, with imprisonment of not less than six years but not more than 12 years and a fine of two million pesos per violation. Moreover, a public official caught for such violation shall be disqualified from holding public office.

Other significant amendments in House Bill No. 6259 include the following:

- 1. Preferential right for small-scale mining cooperatives in applying for a small-scale mining agreement for a maximum aggregate area of twenty-five hectares of such mineral reservation.
- 2. Ten percent (10%) share of all royalties and revenues to be remitted to the government from the development and utilization of the mineral resources within mineral reservations shall accrue to the MGB, to be allotted for special projects and other administrative expenses related to the exploration and development of other mineral reservations.
- 3. Assignment/Transfer Any assignment or transfer of rights and obligations under any mineral agreement, except a financial or technical assistance agreement, shall be subject to the prior approval of the Congress and the Secretary of DENR.
- 4. Section 31 of RA 7942 is amended to include the following clause penalizing the non-rehabilitation of the areas utilized by the mining contractors:

"Private contractors must fully rehabilitate the areas they utilized and/or operated in by restoring environmental and ecological balance of said area within ten years reckoned from the expiration date of the exploration permits, mineral agreements or the financial and technical assistance agreement whichever is applicable."

Violations of the immediately preceding paragraph shall be punishable with the penalty of one hundred million pesos per hectare that has not been rehabilitated. The members of the board of directors, partners, or sole proprietor of the private contractor/s shall be directly liable for said penalty."

- 5. The terms of MAs and MPPs have been amended to have a term not exceeding 10 years, from the original 25 years from the start of the date of execution thereof. The renewal period has been reduced from 25 to 10 years as well, under the same terms and conditions of the Agreement. After the renewal period, the operation of the mine may be undertaken by the government or through a contractor with a legislative franchise.
  - Section 55, which covers the term of MPPs also provides that mineral ores extracted under the provisions of RA 7942 shall be processed within the Philippines, in the province where the extraction occurred. The section also prohibits the exportation of unprocessed mineral ores.
- 6. Section 70 has been amended to include a periodic assessment of waste disposal to be contained in an annual waste disposal report, to be submitted to the Environmental Management Bureau and MGB. The section also requires private contractors to comply with RA 6969, also known as "An Act to Control Toxic Substances and Hazardous and Nuclear Wastes, Providing Penalties for Violations Thereof, and For Other Purposes", whenever applicable.
- 7. Section 103 has been amended to include penalties for illegal export of unprocessed mineral ores. The penalty for any person who extracts minerals and disposes of the same without a mining agreement, lease, permit, license, or steals minerals or ores or the products thereof from mines or mills or processing plants shall, upon conviction, be imprisoned from six months to six years and pay a fine ranging from PH₱500,000 and an additional PH₱1m per ton of ore illegally exported. The corporation, as well as its directors, partners in a partnership, or the registered owner of the sole proprietorship shall be solidarily liable for penalties applied against their personnel who engaged in the punishable act.

On 27 September 2017, the House Committees on Natural Resources and Legal Franchises chaired by Rep. Ty and Rep. Franz Alvarez of 1st District, Palawan, respectively, welcomed the legal opinion of the Office of the Solicitor General that Congress can issue a legislative franchise to mining firms. The two committees jointly deliberated on House Bill Nos. 5674 and 6259 which seek to require mining companies to secure legislative franchise from Congress for their operations in the country. The Committees created a TWG to be chaired by Rep. Francisco Jose Matugas II of 1st District, Surigao del Norte to consolidate and further study the bills. The two bills have now been consolidated and referred to the TWG for public hearings.

#### PH-EITI Act (Senate Bill No. 1125 and House Bill No. 4116)

On 5 September 2016, Sen. Joel Villanueva filed the bill to institutionalize the creation of PH-EITI to ensure the continuation of the globally recognized governance reforms introduced and established by the said initiative. A similar bill was also filed by Rep. Ramon Vicente Rocamora on 18 October 2016. As of report date, the Senate Bill remains with the Committees on Environment and Natural Resources, Ways and Means and Finance, while the House Bill has been with the Committee on Natural Resources since 7 November 2016. Moroever, a TWG was formed by the Committee on Natural Resources of the House of Representatives. As of report date, several TWG meetings have been held to enhance the proposed bill.

PH-EITI Report 17

## Philippine Fiscal Regime and Revenue Sharing Arrangement for Large-scale Metallic Mining Act of 2016 (House Bill No. 422 and Senate Bill Nos. 225 and 927)

The bill provides for taxes of either 10% of a miner's gross revenue or 55% of adjusted net mining revenue, whichever is higher and 60% of any windfall profit. This is in lieu of all national and local taxes, including corporate income tax, royalty for ICCs, duties on imported specialized capital mining equipment, and other fees imposed by the host LGUs pursuant to the Local Government Code. The bill was filed on 30 June 2016 and since been approved by the 17th Congress. The bill remains pending with the Committee on Ways and Means.

The two Senate bills covering the fiscal regime and revenue sharing arrangement for large-scale metallic mining companies, Senate Bill No. 225 by Sen. Franklin Drilon and Senate Bill No. 927 by

Sen. Ralph Recto has also been pending with the Committee on Ways and Means and the Committee on Environment and Natural Resources since 2 August 2016 and 16 August 2016, respectively.

#### Mining Responsibility Act of 2016 (House Bill No. 488)

This bill is based on the draft standard for responsible mining released by the Initiative for Responsible Mining Assurance based in Canada. It prescribes the standards of responsible mining, including business integrity, social responsibility, environmental responsibility, reclamation and closure, and management systems. It was introduced on 30 June 2016 by Rep. Gloria Macapagal Arroyo and Rep. Prospero Pitchay Jr. As of report date, the bill has been referred to the Committee on Natural Resources since 26 July 2016.

#### Act providing for the mandatory processing of all mineral ores (House Bill No. 2165)

This bill was first filed in September 2014 by Representative Erlpe Amante, 2nd District, Agusan del Norte as House Bill No. 4728 and was filed again in August 2016 by Rep. Amante as House Bill No. 2165. House Bill No. 4728 was filed together with Senate Bill No. 2374, authored by Sen. Paolo Benigno Aquino IV, to ban the export of unprocessed mineral ores and encourage growth and develop the capability of mineral processing industry in the country. This ban will lead to the establishment of mineral processing plants and is expected to be one of the major drivers of economic growth. The processed minerals will eventually result in stabilization and increase in prices of the output. As of date, the bill is pending with the Committee on Natural Resources.

#### People's Mining Act of 2016 (House Bill No. 2715)

The renewed mining act or the People's Mining Act of 2016 is meant to replace the Philippine Mining Act of 1995. The bill was filed by Bayan Muna Partylist Rep. Carlos Zarate, the new chairperson of the House Committee on Natural Resources, and Act Teachers Party Rep. France Castro on 9 August 2016. As of date, the bill is currently pending with the Committee on Natural Resources.

The significant changes proposed by the bill are as follows:

- As a rule, all areas are closed to mining. The decision to open an area to mining shall be left to a
  Multi-Sectoral Minerals Council, composed largely of non-governmental organizations (NGOs)
  and CSOs.
- Minerals within ancestral domains will be the collective private property of ICCs, to the exclusion of the national government.
- Only the MGB may conduct mineral exploration.
- Mining and mineral processing shall be limited to Filipino citizens or corporations 60% of whose equity is owned or controlled by Filipino citizens (60:40). FTAAs will no longer be allowed.

- Enlarging the areas closed to mining applications.
- Maximum area allowed for mining shall not exceed 500 hectares.
- Mining rights shall be non-transferrable.
- Maximum term of MPSAs shall be mine life plus five years, but in no case to exceed 15 years.
- Each and every stage of mining operation shall require mines to undergo the FPIC process.
- Open pit mining method shall be prohibited.
- Government share shall be equivalent to 10% of gross revenue.
- IP royalty shall be an additional 10% of gross revenue.

Act promoting small-scale mining by exempting from the payment of income and excise taxes the sale of gold pursuant to RA No. 7076 (Small-scale Mining Act) (House Bill No. 3297 and Senate Bill No. 958)

The bill provides that income derived from the sale of gold pursuant to the People's Small-scale Mining Act of 1991 to the BSP by registered small-scale miners and to accredited traders for eventual sale to the BSP shall not be included in gross income and shall be exempt from taxation. In addition, gold sold to the BSP shall be exempted from the payment of excise tax. In summary, the sale of gold by registered small-scale miners to accredited traders for eventual sale to the BSP shall enjoy the same tax treatment and privileges given to the direct sale of gold to the BSP under the NIRC. The bill was filed on 24 August 2016 in the House of Representatives by Rep. Evelina Escudero, and on 1 August 2016 in the Senate by Sen. Juan Edgardo Angara. As of date, the bills remains pending with the Committee on Ways and Means of the House of Representatives and of the Senate, respectively.

#### Oil and gas

#### Petroleum Exploration and Development Act of 2017 (Senate Bill No. 1372)

The bill, authored by Senator Nancy Binay, aims to eventually repeal PD No. 87, or "The Oil Exploration and Development Act of 1972". Senate Bill No. (SBN) 1372, which was filed on 7 March 2017, provides that Service Contracts entered into under PD No. 87 is enforceable until such time as all the Service Contracts entered into expire according to the terms of the agreement.

Set out below are the salient provisions outlining differences between PD 87 and Senate Bill No. 1372.

- Section 4 of SBN 1372 sets out the following clause: "In the context of Section 2, Article XII of the 1987 Constitution regarding the large-scale exploration, development and utilization of petroleum resources, non-Philippine contractors are qualified to enter into service contracts provided that the work commitment for all of the phases comprising the exploration period, including but not limited to the acquisition of seismic data and the drilling of exploratory and/ or appraisal well(s), shall not be less than One Billion Pesos (PH₱1bn)". PD 87 has no such clause.
- Section 5 of PD 87 provides that every contract authorized shall be subject to the approval of the President, be executed by the Petroleum Board, after due public notice, pre-qualification and public bidding or concluded through negotiations. Meanwhile, SBN 1372 provides various methods for the execution of contracts authorized such as:

i. If the contract is with a non-Philippine contractor, then the contract shall be entered into on behalf of the government by the President, upon the recommendation of the department;

PH-EITI Report 19

ii. If the contract is with a Philippine contractor, the contract shall be entered into on behalf of the government by (i) the President, or (ii) by the Department Secretary, subject to the approval of the President, provided, that if there are assignments of the participating interest that result in the contractor being deemed a non-Philippine contractor then such contract shall be re-executed by the President upon the recommendation of the department;

iii. In opening contract areas and in selecting the best offers and proposals for petroleum operations, the department may use any of the following methods: (i) conduct a public bidding for a specific area(s) on the basis of defined criteria; or (ii) conduct a negotiation for a specific area(s) previously offered by the department but for which there has been insufficient interest to warrant a public bidding.

• Section 6 presents a difference in the nature of the service contract, as in PD 87, the contractor shall furnish the service and technology for which it will be paid according to the stipulated fee, while financing is provided by the government to which all petroleum produced shall belong. Section 7 provides for instances where the government cannot finance the service contract, in which case the contractor will finance the extraction and development of petroleum and the proceeds from the sale thereof will be used as payment for the service fees and operating expenses due the contractor.

In Senate Bill No. 1372, the government grants the contractor the exclusive right to explore and develop any petroleum within the contract area. However, the contractor provides the necessary financing, technology, and service to conduct petroleum operations and assumes all exploration risk for which it shall be entitled to recover operating expenses and to be paid a service fee from the petroleum produced under the contract. Finally, the government receives a stipulated share of the net Proceeds from the petroleum produced under the contract.

The bill has been referred to the Committees on Energy, Ways and Means, and Finance since 8 March 2017.

House bills still pending approval include the amendment of the Downstream Oil Industry Deregulation Act of 1998 and the restoration of the VAT exempt status of petroleum and petroleum products.

#### Coal

### Act amending the Coal Mining Development Act of 1976 (Senate Bill No. 1223)

On 25 October 2016, Sen. Joel Villanueva filed Senate Bill No. 1223 seeking to increase the public share from coal proceeds, minimize the environmental impact of coal mining operations, and strengthen the role of coal operators to the development of communities. Details of the bill are discussed in the third PH-EITI report. The bill has been pending with the Committee on Environment and Natural Resources and with the Committee on Ways and Means since 7 November 2016.9

## **B.** License allocations

#### **Mining**

#### License transferring or awarding procedures

The procedures for the acquisition/allocation of mining rights/licenses depend on the type of license/agreement applied for. The detailed narrative and flowchart of the license approval process

Opies of House Bills and Senate bills can be found in http://www.congress.gov.ph/legisdocs/?v=bills and https://www.senate.gov.ph/lis/leg\_sys.aspx?congress=17&type=bill, respectively.

is included in the second PH-EITI report.

Application for EP, mineral agreement or FTAA are allowed to be transferred or assigned subject to the approval of the Regional MGB Director concerned, taking into account the national welfare and interest. On the other hand, a holder of a granted EP, mineral agreement, or FTAA may transfer or assign its rights to another entity, subject to the approval of the MGB Director, DENR Secretary, or the President depending on the license being transferred or assigned. In all instances, the transferee or assignee must likewise be qualified to hold the application or permit, with the same eligibility as its predecessor. For both granted mineral agreement and FTAA, the transfer is not allowed in speculative cases. In granted agreements, the DENR requires that the transferee or assignee assume the obligations of its predecessor under the existing agreement. It may also impose new conditions upon its approval.

A quarry, sand and gravel, guano, or gemstone gathering permit is applied with the Regional MGB Office or PMRB. It may be transferred or assigned to another qualified person subject to the approval of the Regional MGB Director or PMRB. Within 60 days before the expiration of the permit, the holder may submit to the Regional MGB Office or PMRB an application to renew the permit.

#### Technical and financial criteria used

Applications for mineral agreements are open to the following:

- 1. Philippine citizens
- 2. Corporations, partnerships, associations or cooperatives organized or authorized to engage in mining, provided the entity's capital is not more than 40% foreign-owned.

Corporations that do not have more than 40% equity foreign ownership are qualified to apply for EPs, MPPs, and MPSAs. Applicants for EPs, Mineral Agreements and FTAAs must possess the technical and financial capability to undertake mineral resources development and must be duly registered in accordance with law.

Per DENR Memorandum Order No. 2013-1 pursuant to EO No. 79, the minimum authorized and paid-up capital requirements for mining applicants is PH₱100m and PH₱6.25m, respectively. With respect to an FTAA applicant, the applicant must have a minimum paid up capital of PH₱500m at the time the FTAA is granted by the President and prior to the registration of the FTAA with the MGB. Under the Memorandum Order, all mining applicants with pending applications for EP, Mineral Agreements, and FTAA are required to comply with the Memorandum Order within 60 days from its effectivity. Failure of the mining applicants to comply with the Memorandum Order shall cause the denial of their mining applications as deemed appropriate by the MGB.

There were no significant changes noted on the license awarding and transferring procedures from the first and second PH-EITI report. Details on the technical and financial criteria used are also discussed in the report. A comprehensive list of licenses (EPs, MPSAs, FTAAs, and ISAGs) is found in Annexes G to J.

Comparable to metallic mining, non-metallic mining will need to obtain an EP. All terms and conditions are similar except for the total term. For metallic mineral production, the maximum term of an EP is six years whereas the total term for non-metallic mineral production is four years. Once exploration is completed and successful, a permit or MPSA would be obtained and will depend in the area covered and the volume of production. The permit to be obtained would depend on the type of non-metallic mineral to be extracted, removed, disposed and/or utilized. Listed on the Table 3 are the specific permits granted to non-metallic mining.

PH-EITI Report

Table 3. Permits granted for non-metallic mineral production

| Туре  | Description   | Term   | Area  | Production   |
|---|---|--|---|--|
| Quarry Permit                                 | For the extraction of quarry resources on privately-owned land and/or public land for building and construction materials   | 5 years from the<br>date of issuance and<br>renewable for like<br>period, but not to<br>exceed a total term of<br>25 years | Covering an area of not more than 5 hectares                                      | Production rate of<br>not more than 50,000<br>tons annually and/or<br>whose project cost is<br>not more than PHP 10<br>million |
| Commercial Sand<br>and Gravel (SAG)<br>permit | For the extraction and removal of sand and gravel and other loose or unconsolidated materials which are used in their natural state, without undergoing processing  | 1 year from the date<br>of issuance and<br>renewable for like<br>period  | Covering an area of not more than 5 hectares                                      | As specified in the permit   |
| Industrial SAG permit                         | For the extraction and removal of sand and gravel and other loose   | 5 years from the date of issuance and  | Covering an area of not more than 5 hectares                                      | Not applicable   |
|   | or unconsolidated materials that<br>necessitate the use of mechanical<br>processing   | renewable for like<br>period, but not to<br>exceed a total term of<br>25 years.  | More than 5 hectares,<br>but not to exceed 20<br>hectares                         | -  |
| Exclusive SAG permit                          | For the extraction and removal of sand and gravel and other loose or unconsolidated materials exclusive for personal use  | Non-renewable<br>period not exceeding<br>60 calendar days  | Covering an area of not more than 1 hectare                                       | Maximum volume of<br>50 cubic meter and<br>provided that there<br>will be no commercial<br>disposition                         |
| Government<br>gratuitous permit               | For any government entity or instrumentality to extract quarry, SAG and other loose or unconsolidated materials needed in construction of building and/ or infrastructure for public use or other purposes over an area of not more than 2 hectares for a period coterminous with said construction   | Coterminous with the construction state of the project, but not to exceed 1 year   | Covering an area of not more than 2 hectares                                      | No limitation, but an<br>estimated volume<br>needed should be<br>indicated in the project<br>proposal                          |
| Private gratuitous permit                     | For any landowner to extract, remove and utilize quart, SAG and other loose or unconsolidated materials from his/her land for personal use  | Non-renewable<br>period of 60 calendar<br>days   | Limited to the area<br>privately owned<br>provided there is proof<br>of ownership | Not applicable   |
| Gratuitous guano permit                       | For the extraction and utilization of loose unconsolidated guano and  | As specified in the permit   | Covering an area of not more than 5 hectares                                      | Not more than 2,000 kg   |
| Commercial guano permit                       | other organic fertilizer materials in any portion of a municipality where he has established domicile. The permit shall be for specific caves and/or for confined sites with locations verified by the DENR. Gratuitous guano permit is granted to an individual for personal use or to any government agency while a commercial guano permit is granted to a qualified person for sale or commercial disposition |  |   | As specified in the permit   |
| Gemstone gathering permit                     | A non-exclusive mining permit<br>for the extraction, removal and<br>utilization of loose stones useful as<br>gemstones  | 1 year from the date<br>of issuance and<br>renewable for like<br>period  | Not applicable  | Not applicable   |

Except for ISAG permit covering an area of more than 5 hectares, all applications for permits specific to non-metallic mining are accepted, processed and evaluated by the Provincial/City Mining Regulatory Board (PMRB). Determination of administrative charges and fees will also be its responsibility. Processing of ISAG permit covering an area of more than 5 hectares will be the responsibility of the MGB Regional Office.

The PMRB will be chaired by the Regional Director concerned or his/her duly authorized representative with the following members:

- a. Provincial Governor/City Mayor or his/her representative as Vice Chair;
- b. Small-scale mining representative;
- c. Large-scale mining representative; and
- d. Department accredited environmental non-governmental organization representative.

If the mining operation is over the term and/or volume as presented above, a mineral agreement must be obtained. This agreement may be entered into by the government and a qualified person for large-scale quarry operations involving cement raw materials, marble, granite, sand and gravel and construction aggregates. The law explains that large-scale quarry operation, including sand and gravel operation, during the development, construction or operating period, involves a mechanized operation and a final mining area not exceeding the following for specific commodities:

| For sand and gravel including lahar | Individual                                      | 40 hectares    |
|-------------------------------------|---|----------------|
|                                     | Corporation/Partnership/Association/Cooperative | 100 hectares   |
| For marble, granite and/or          | Individual                                      | 200 hectares   |
| construction aggregates             | Corporation/Partnership/Association/Cooperative | 500 hectares   |
| For cement raw materials such as    | Individual                                      | 1,000 hectares |
| limestone, shale and silica         | Corporation/Partnership/Association/Cooperative | 2,000 hectares |

For this purpose, final mining area means the contract area or portion(s) of the property delineated and surveyed by the mining applicant for development and actual mining operations, including sites for ancillary facilities.

Information on the recipients of the license awarded and transferred

#### **Exploration permit (EP)**

#### Permits awarded

Following the completion of the "No-Go Mining Zone Map", the MGB lifted its moratorium on the issuance of EPs and FTAAs in March 2014 through DAO No. 2013-11 Procedural Guidelines in the Filing and Processing of Applications for Exploration Permit Pursuant to EO No. 79. The moratorium was imposed in January 2011 as the DENR ordered the MGB to review pending and inactive mining projects in the country. Tables 4 and 5 lists the EPs that were awarded in 2015 and 2016 subsequent to the lifting of the moratorium.

Table 4. List of EPs awarded in 2015

| No. | Holder                                      | Tenement No.                   | Location  | Region      | Area<br>(ha) | Commodity         | Date of approval   | Date of expiration |
|-----|---|--------------------------------|---|-------------|--------------|-------------------|--------------------|--------------------|
| 1   | Don Angelo C.<br>Cobarrubias                | EP-2015-000016-<br>VIII        | Gandara,<br>Western Samar   | Region VIII | 501.83       | Gold, Copper      | 20 January<br>2015 | 20 January<br>2017 |
| 2   | R & D<br>Properties<br>Development,<br>Inc. | EP-I-OMR-23-2015<br>(EXPA-058) | Tagudin, Sta.<br>Cruz; Sta. Lucia,<br>Candon City;<br>Caoayan,Sta.<br>Catalina, Vigan<br>City | Region 1    | 1,390.00     | Magnetite<br>Sand | 24 April<br>2015   | 23 April 2017      |

PH-EITI Report

| No. | Holder   | Tenement No.    | Location  | Region      | Area<br>(ha) | Commodity   | Date of approval        | Date of expiration      |
|-----|--|-----------------|---|-------------|--------------|---|-------------------------|-------------------------|
| 3   | Tambuli Mining<br>Company, Inc.                                      | EP-000003-VI    | Sagay and<br>Escalante<br>Cities, and<br>Toboso, Negros<br>Occidental | Region VI   | 4,594.24     | Gold  | 15 July<br>2015         | 16 July 2017            |
| 4   | Newminco<br>Pacific Mining<br>Corporation                            | EP-001-2015-III | San Marcelino,<br>San Felipe and<br>Cabangan,<br>Zambales             | Region III  | 4,790.41     | Gold, Copper  | 22 July<br>2015         | 22 July 2017            |
| 5   | Affluere<br>Minerals<br>Corporation                                  | EP-000408 IVB   | Santa Cruz,<br>Marinduque   | Region IV-B | 1,663.85     | Copper, Gold<br>and other<br>associated<br>minerals                       | 27 July<br>2015         | 27 July 2017            |
| 6   | Northern<br>Horizon<br>Exploration<br>and Mining<br>Corp.            | EP 2010-001-I   | Quirino, Ilocos<br>Sur  | Region I    | 2,349.00     | Gold, Copper  | 30 July<br>2015         | 30 July 2017            |
| 7   | Agusan Metals<br>Corporation<br>(Formerly<br>Philco Mining<br>Corp.) | EP-000002-09-XI | New Bataan,<br>Compostela<br>Valley                                   | Region XI   | 2,139.44     | Copper,<br>Silver, Gold<br>and other<br>associated<br>mineral<br>deposits | 7 August<br>2015        | 7 August<br>2017        |
| 8   | Filminera<br>Resources<br>Corp.                                      | EP-010-2010-V   | Aroroy, Masbate   | Region V    | 5,231.39     | Gold and other associated mineral deposits                                | 14<br>September<br>2015 | 14<br>September<br>2017 |
| 9   | Orange<br>Mountain<br>Mining &<br>Development<br>Inc.                | EP-000034-XIII  | Carrascal,<br>Surigao del Sur   | Region XIII | 2,700.07     | Nickel,<br>Chromite   | 23<br>September<br>2015 | 20<br>September<br>2017 |

Table 5. List of EPs awarded in 2016

| No. | Holder                                    | Tenement No.     | Location   | Region     | Area<br>(Has) | Commodity               | Date of approval | Date of expiration |
|-----|---|------------------|--|------------|---------------|-------------------------|------------------|--------------------|
| 1   | Golden<br>Era Mining<br>Corporation       | EP-007-2016-CAR  | Atok Trail,<br>Itogon, &<br>Baguio City          | CAR        | 448.5848      | Copper, Gold            | 30 March<br>2016 | 29 March<br>2018   |
| 2   | Baoxin<br>Resources<br>Corporation        | EP-000022-II     | Lal-lo, Cagayan                                  | Region II  | 1,138.41      | Manganese               | 20 May<br>2016   | 19 May 2018        |
| 3   | Midan<br>Corporation                      | EP-000001-NIR    | Sta. Catalina,<br>Negros Oriental                | Region VII | 844.012       | Gold, Silver,<br>Copper | 26 April<br>2016 | 25 April 2018      |
| 4   | Inner-Arc<br>Alicia, Inc.                 | EP-009-2016-IX   | Alicia,<br>Zamboanga<br>Sibugay                  | Region IX  | 932.2         | Gold, Copper            | 6 June 2016      | 5 June 2018        |
| 5   | Mindanao<br>Astoria Mining<br>Corporation | EP-000012-X      | Opol and<br>Manticao,<br>Misamis<br>Oriental     | Region X   | 253.76        | Manganese               | 27 June<br>2016  | 26 June 2018       |
| 6   | Mindanao<br>Astoria Mining<br>Corporation | EP-000013-X      | Alubijid and<br>Libertad,<br>Misamis<br>Oriental | Region X   | 2,959         | Manganese               | 27 June<br>2016  | 26 June 2018       |
| 7   | Royalco<br>Philippines,<br>Incorporated   | EP-005B-2009-CAR | (Gambang)<br>Bakun, Benguet                      | CAR        | 1,532.35      | Gold, Copper            | 20 June<br>2016  | 19 June 2018       |

| No. | Holder  | Tenement No.    | Location   | Region      | Area<br>(Has) | Commodity  | Date of approval | Date of expiration |
|-----|---|-----------------|--|-------------|---------------|--|------------------|--------------------|
| 8   | Coolabah<br>Mining Corp.  | EP II-0003      | Diadi and<br>Kasibu, Nueva<br>Vizcaya and<br>Diffun and<br>Cabarroguis,<br>Quirino | Region II   | 492.83        | Gold   | 31 May<br>2016   | 30 May 2018        |
| 9   | Red Earth<br>Mining Corp.   | EP II-0006      | Kasibu, Nueva<br>Vizcaya   | Region II   | 749.25        | Gold   | 31 May<br>2016   | 30 May 2018        |
| 10  | Lasseter<br>Mining Corp.  | EP II-0007      | Kasibu, Nueva<br>Vizcaya   | Region II   | 810           | Gold   | 31 May<br>2016   | 30 May 2018        |
| 11  | Shangfil Mining<br>and Trading<br>Corporation                                       | EP-002-2010-III | Sta. Cruz,<br>Zambales   | Region III  | 1,660.52      | Nickel,<br>Chromite,<br>Cobalt<br>and other<br>associated<br>mineral<br>deposits   | 31 May<br>2016   | 30 May 2018        |
| 12  | Shangfil Mining<br>and Trading<br>Corporation                                       | EP-003-2010-III | Cabangahan<br>and Botolan,<br>Zambales   | Region III  | 1,274.58      | Chromite,<br>copper<br>and other<br>associated<br>mineral<br>deposits              | 13 June<br>2016  | 12 June 2018       |
| 13  | Fil-Asian<br>Strategic<br>Resources<br>and Properties<br>Corporation                | EP-006-2010-III | Sta. Cruz and<br>Candelaria,<br>Zambales   | Region III  | 856.42        | Nickel,<br>Chromite,<br>Platinum<br>and other<br>associated<br>mineral<br>deposits | 13 May<br>2016   | 12 May 2018        |
| 14  | Fil-Asian<br>Strategic<br>Resources<br>and Properties<br>Corporation                | EP-007-2010-III | Sta. Cruz and<br>Candelaria,<br>Zambales   | Region III  | 2,244.69      | Nickel,<br>Chromite,<br>Platinum<br>and other<br>associated<br>mineral<br>deposits | 13 May<br>2016   | 12 May 2018        |
| 15  | Fil-Asian<br>Strategic<br>Resources<br>and Properties<br>Corporation                | EP-008-2010-III | Candelaria,<br>Zambales  | Region III  | 4,493.82      | Nickel,<br>Chromite,<br>Platinum<br>and other<br>associated<br>mineral<br>deposits | 13 May<br>2016   | 12 May 2018        |
| 16  | Mt. Labo<br>Exploration<br>And Devt.<br>Corp. (Formerly<br>El Dore Mining<br>Corp.) | EP-014-2013-V   | Mabilo and<br>Napaod, Labo,<br>Camarines<br>Norte                                  | Region V    | 497.7212      | Gold,<br>Copper, Iron  | 17 June<br>2016  | 16 June 2018       |
| 17  | SEMCO<br>Exploration &<br>Mining Corp.  | EP-000030-XIII  | Santiago<br>& Tubay &<br>Cabadbaran,<br>Agusan del<br>Norte                        | Region XIII | 2,111.77      | Gold and<br>other<br>associated<br>mineral<br>deposits                             | 4 May 2016       | 3 May 2018         |

### Transfers/Assignments

An EP holder can only transfer or assign his rights over the EP to another Qualified Person upon approval of the Director of MGB. For the years ended 31 December 2015 and 2016, there were no EPs that were transferred or assigned.

PH-EITI Report

#### Mineral Production Sharing Agreement (MPSA)

#### Approvals / Renewals

There were no renewals and new MPSAs approved in 2015. However, renewals of 2 MPSA were approved in 2016. The following table lists the details of these.

Table 6. List of approved renewal of MPSAs in 2016

| Item | MPSA<br>No.       | Holder  | Location  | Region   | Area<br>(ha) | Commodity | Date<br>approved | Date of expiration |
|------|-------------------|---|---|----------|--------------|-----------|------------------|--------------------|
| 1    | 002-90-X<br>(SMR) | Sinosteel Phils.,<br>H.Y. Mining<br>Corporation   | Loreto, Dinagat<br>Islands (Within<br>Parcel III of<br>Surigao Mineral<br>Reservation)    | Region X | 972          | Chromite  | 30 June<br>2016  | 20 June<br>2041    |
| 2    | 007-92-X          | Surigao<br>Integrated<br>Resources Corp.<br>(Assignment<br>from Case<br>Construction and<br>Development<br>Corp.) | Claver, Surigao<br>del Norte<br>(Within Parcel<br>I of Surigao<br>Mineral<br>Reservation) | Region X | 4,376        | Nickel    | 21 June<br>2016  | 21 June<br>2041    |

#### Transfers/Assignments

Any assignment or transfer of rights and obligations under any mineral agreement shall be subject to the approval of the DENR Secretary upon the recommendation of the MGB Director. Such assignment or transfer shall be deemed automatically approved if not acted upon by the DENR Secretary within 30 calendar days from the official receipt unless patently unconstitutional or illegal. Details of MPSAs transferred/assigned in 2015 and 2016 can be found in the Tables 7 and 8.

Table 7. List of MPSAs transferred/assigned in 2015

| MPSA No.               | Date of transfer  | Assignee                  | Assignor                 |
|------------------------|-------------------|---------------------------|--------------------------|
| Metallic               |                   |                           |                          |
| 022-94-X-Amended I     | 14 September 2015 | Stagno Mining Corporation | E.L. Enterprises, Inc.   |
| Non-metallic           |                   |                           |                          |
| 042-95-I               | 28 December 2015  | Holcim Mining and         | Holcim Philippines, Inc. |
| 043-95-I               | 28 December 2015  | Development Corporation   |                          |
| 080-97-XI              | 17 December 2015  | _                         |                          |
| MPSA-082-97-XI         | 17 December 2015  |                           |                          |
| 187-2002-XI            | 17 December 2015  |                           |                          |
| 238-2007-I             | 28 December 2015  | _                         |                          |
| 274-2008-XI-Amended II | 17 December 2015  | _                         |                          |
| 295-2009-III-Amended I | 28 December 2015  |                           |                          |

Source: MGB

Table 8. List of MPSAs transferred/assigned in 2016

| MPSA No.                | Date of transfer | Assignee   | Assignor   |
|-------------------------|------------------|--|--|
| Metallic                |                  |  |  |
| 316-2010-III-Amended I  | 2 February 2016  | Westchinamin Corporation   | Heirs of Ramon G.<br>Perlas                                |
| 054-96-IX-Amended I     | 30 March 2016    | TVI Resource Devt.Phils., Inc.   | Ramon B. Bosque/<br>Benguet Corp.                          |
| 292-2009-VIII-Amended A | 20 May 2016      | Nickelace, Inc.  | Cambayas Mining<br>Corporation                             |
| 224-2005-I              | 26 May 2016      | Shuley Mine, Inc.  | Heirs of Fernando P.<br>Dancel                             |
| 237-2007-IX             | 1 June 2016      | Atro Mining-Vitali, Inc.   | Hard Rock Mineral<br>Trading, Inc.                         |
| 134-99-XIII             | 21June 2016      | Agata Processing, Inc.   | Minimax Mineral Exploration Corporation                    |
| 009-92-XI-Amended II    | 27 June 2016     | Kingking Mining Corporation  | Nationwide Development Corporation and Benguet Corporation |
| Non-metallic            |                  |  |  |
| 039-96-X                | 18 January 2016  | Holcim Mining and  | Holcim Philippines, Inc.                                   |
| 236-2007-I              | 15 March 2016    | Development Corporation  |  |
| 294-2009-III-Amended A  | 7 April 2016     | _  |  |
| 298-2009-III-Amended B  | 7 April 2016     | _  |  |
| 027-94-III              | 7 April 2016     |  |  |
| 281-2009-X-Amended I    | 18 January 2016  | Holcim Resources and Development Corporation                                 | Holcim Philippine<br>Manufacturing<br>Corporation          |
| 047-96-XII              | 18 January 2016  | Holcim Resources and Development Corporation                                 | Holcim Philippine<br>Manufacturing<br>Corporation          |
| 294-2009-III-Amended B  | 7 April 2016     | Teresa Marble Corporation  | Holcim Philippines, Inc.                                   |
| 140-99-III              | 7 April 2016     | Holcim Mining and Development<br>Corporation and Doric Marble<br>Corporation | Holcim Philippines, Inc.                                   |
| 115-98-VIII-Amended     | 30 May 2016      | Global Min-Met Resources, Inc.   | Daprosa C. Perez   |
|                         |                  |  |  |

Source: MGB

### Expansions

Applications for expansion of contract areas for MPSAs should be approved by the DENR through the issuance of a DENR Order, pursuant to the pertinent provisions of DAO No. 2014-06, which further amends DAO No. 2012-07, the implementing rules and regulations of EO No. 79.

As discussed in the third PH-EITI report, Section 7 of DAO No. 2012-07 provides that "no expansion of existing contract areas shall be allowed by the DENR Secretary unless there is an imminent and/or threatened economic disruption... as determined by the Economic Development Cabinet Cluster." The MICC subsequently agreed to amend Section 7 of DAO No. 2012-07 through DAO No. 2014-06 in order to allow the expansion of contract areas of operating mines with available mineral resources/reserves, subject to the validation by the MICC and its Technical Working Group on Environmental Protection.

Details on the process for MPSA expansion are included in the third PH-EITI report as well. As of date, the following is the list of MPSAs with approved area expansion.

PH-EITI Report

Table 9. List of MPSA with approved area expansion as of 31 October 2017

| MPSA No.                          | Company  | Original area<br>(ha) | Amended area (ha)  | Approval date  |
|-----------------------------------|--|-----------------------|--|--|
| 295-2009-I (Amended)              | Holcim Mining<br>and Development<br>Corporation (Assignment<br>from Holcim Philippines,<br>Inc.)                           | 328.9000              | 657.8361   | 14 July 2015   |
| 281-2009-X (Amended)              | Holcim Resources<br>and Development<br>Corporation (Assignment<br>from Holcim Philippines<br>Manufacturing<br>Corporation) | 433.4240              | 518.0196   | 14 July 2015   |
| 054-96-1X- Amended                | TVI Resource<br>Development Philippines<br>Inc.  | 508.3396              | 1,016.6579   | 30 March 2016  |
| 259-2007-XIII- SMR-<br>Amended-II | Adnama Mining<br>Resources, Inc.   | 1,012.02              | 1,086.5043<br>(1st Amendment)<br>7,017.7143<br>(2nd Amendment) | 24 July 2015<br>and<br>19 May 2016,<br>respectively  |
| 250-2007-111-<br>Amended I        | Shangfil Mining and<br>Trading Corporation   | 448.9048              | 2,508.6155   | 25 May 2016  |
| 009-92-XI- Amended II             | Kingking Mining Corporation (Assignment from Nationwide Development Corporation)   | 1,656.00              | 3,423.1641   | 02 June 2016   |
| 289-2009-XI- Amended I            | Core Mining Corporation  | 1,697.16              | 3,884.6978   | 06 June 2016   |
| 274-2008-XI- Amended II           | Holcim Mining and<br>Development<br>Corporation  | 642.1537              | 1,406.5704<br>(1st Amendment)<br>3,865.9416<br>(2nd Amendment) | 14 July 2015<br>and<br>15 June 2016,<br>respectively |
| 022-94-X- Amended I               | Stagno Mining<br>Corporation   | 729.00                | 1,149.8301   | 20 June 2016   |
| 263-2008-XI- Amended I            | Sinophil Mining and<br>Trading Corporation   | 2,364.9535            | 8,728.2918   | 24 June 2016   |
| 111-98-VII- Amended 1             | Quarry Ventures Phils., Inc.   | 607.5                 | 2,080.0558   | 27 June 2016   |
| 345-2010-IVA- Amended I           | Rapid City Realty<br>and Development<br>Corporation  | 1,015.169             | 2,146.7319   | 27 June 2016   |
| 115-98-VIII- Amended I            | Global Min-Met<br>Resources, Inc.  | 270.6800              | 2,744.5305   | 27 June 2016   |
| 129-98-VI- Amended B-I            | Parvisgold, Inc.   | 4,914.46              | 7,996 7143   | 27 June 2016   |
| 315-2010-111-<br>Amended I        | Mina Tierra Gracia, Inc.   | 5,081.6408            | 7,881.627  | 27 June 2016   |
| 252-2007-V- Amended I             | Investwell Resources, Inc.   | 333.1983              | 1,144 8878   | 27 June 2016   |

Source: MGB

#### Financial or Technical Assistance Agreement (FTAA)

Upon endorsement of the MGB Director, the DENR Secretary may recommend to the President the transfer or assignment of any FTAA. Similar to MPSA, any transfer or assignment shall be deemed automatically approved if not acted upon within 30 calendar days from official receipt unless patently unconstitutional or illegal. As of 31 December 2015 and 2016, there were no FTAAs assigned or transferred. Also, similar to MPSA, there were no new FTAA during 2015 and 2016.

#### Industrial Sand and Gravel (ISAG)

Upon evaluation that all terms and conditions are in order and that subject area has been cleared of any conflict, the PMRB or MGB Regional Director, depending on the covered area, shall approve and issue the permit within 30 calendar days from such evaluation and shall notify the permit holder for registration of the same within 15 working days from receipt of notice. Failure to cause the registration within prescribed period shall be sufficient ground for cancellation of the same.

There were seven and two ISAG permits awarded in 2015 and 2016 and no transfer/assignment in either years. Details of the awarded permits are presented in Table 10.

Table 10. List of ISAGs awarded in 2015 and 2016

| No.  | Holder                                 | Tenement<br>No.         | Location   | Region      | Area<br>(ha) | Date of approval    | Date of expiration  |
|------|--|-------------------------|--|-------------|--------------|---------------------|---------------------|
| 2015 |  |                         |  |             |              |                     |                     |
| 1    | Huang Construction Corp.               | ISGP-<br>III-01-97      | Sta.<br>Barbara, Iba,<br>Zambales                              | Region III  | 20           | 18 March 2015       | 18 March 2020       |
| 2    | Krushrock<br>Corporation               | IP -15-015-VI           | Abuanan,<br>Bago City  | Region VI   | 6.9515       | 15 May 2015         | 14 May 2020         |
| 3    | Anna B. Suba                           | IP 000015VII            | Arpili,<br>Balamban,<br>Cebu                                   | Region VII  | 17.1965      | 20 February<br>2015 | 19 February<br>2020 |
| 4    | Humprey R. Benitez                     | IP 000027VII            | Gen.<br>Climaco,<br>Toledo City,<br>Cebu                       | Region VII  | 8.3619       | 25 March 2015       | 24 March 2020       |
| 5    | Cleto Tragura/Daryl<br>Dexter L. Julio | IP-2009-<br>000085-VIII | Daguitan<br>River, Brgy.<br>Dita, Julita,<br>Leyte             | Region VIII | 8.4954       | 6 July 2015         | 5 July 2020         |
| 6    | Concrete Solutions, Inc.               | IP-2008-<br>000076-VIII | Salog River,<br>Katipunan,<br>Capudlosan,<br>Hindang,<br>Leyte | Region VIII | 18.9042      | 7 July 2015         | 6 July 2020         |
| 7    | RAS Construction                       | IP-2015-003-<br>VIII    | Daguitan<br>River, San<br>Pablo,<br>Burauen                    | Region VIII | 12.725       | 26 November<br>2015 | 25 November<br>2020 |
| 2016 |  |                         |  |             |              |                     |                     |
| 1    | Nelson C. Chan                         | IP-16-001-I             | Cauplasan,<br>Sta. Maria,<br>Pangasinan                        | Region I    | 16.07        | 25 July 2016        | 24 July 2021        |
| 2    | Kinjap Rock<br>Industry<br>Corporation | IP-2016-001-<br>VIII    | Binahaan<br>River, Brgy.<br>Lourdes.<br>Pastrana,<br>Leyte     | Region VIII | 8.3          | 27 January<br>2016  | 26 January<br>2021  |

PH-EITI Report

## Identified deviations from the applicable legal and regulatory framework governing license transfers and awards

There are no identified deviations with respect to the regulatory requirements that applicants need to comply with terms of license applications or granting of awards. The permit applicants undergo the necessary procedures and must submit the required documents for the applications to be approved.

### Legal and practical barriers on comprehensive disclosure

The first PH-EITI report included a comprehensive discussion on constitutional provisions that deal with concepts of public disclosure, information and participation.

As presented in the second PH-EITI report, the more relevant laws governing public disclosure in the extractive industry are as follows:

Figure 6. Laws governing public disclosure in the extractive industry

Public disclosure under the Mining Law

#### Not confidential

- Production and sales of minerals;
- Employment;
- Royalty and tax payments (subject to Section 270 of the Tax Code);
- Metallic and non-metallic reserves; operational parameters (e.g., mining and milling capacities)
- Other data as may be agreed upon by the parties

Coal resources law Like oil and gas contracts, coal operators are obliged to allow DOE representatives full access to their financial records for tax and other fiscal purposes. They are also obliged to furnish the DOE with all information, data, and reports that may be required.



In petroleum service contracts, the contractor is also obliged to give the examiners of the BIR and the DOE full access to their financial records for tax and other fiscal purposes.



The Investments Code declares the confidential nature of all applications and supporting documents filed under the Code. Disclosure of such information to any person is not allowed, except with the applicant's consent or on court orders.



Section 270 of the Tax Code provides the rule on transparency and divulgence of tax-related information. Generally, it is unlawful for a BIR officer or employee to divulge information about the business or income of any taxpayer, as well as the work and operations of any producer. The knowledge of such data must have been acquired by the officer or employee in the discharge of official duties. Disclosure of taxes paid to the BIR require the companies to accomplish required waiver forms.



TIMTA requires companies to submit an Annual Tax Incentive Report containing the income-based tax incentives, value-added tax and duty exemptions, deductions, credits, and exclusions from tax base being enjoyed by the companies.

Specific to the mining industry, it was noted in the second PH-EITI report that MGB maintains a list of all approved mining permits/contracts in its website and includes the following information:

- 1. Permittee/Contractor
- 2. Contact information
- 3. License reference number
- 4. Location
- 5. Area
- 6. Commodity
- 7. Date of approval

#### 8. Date of expiry

However, the MGB's list does not include information about the date of application and the coordinates of the license area. It was recommended that MGB also include these information in the register and for it to be accessible by the public via the agency's website. As a response, the MGB has designed and implemented the Central Database System, as discussed in the Ongoing Reforms section.

The date of application are, for the meantime, obtained from the MGB Regional Offices and are listed in Annex K. However, there are five mining licenses without dates that could be retrieved or provided based on existing or available records. Also, coordinates of the licensed areas were lifted from the signed contracts and are presented in Annex L. The contracts are accessible as well at contracts.ph-eiti.org.

#### List of applicants and the bid criteria for the bidding rounds

The grantees of permits or mineral agreements have the rights over the approved exploration area and are given the right of first refusal to develop and use the minerals in their respective areas upon approval of a mining project's feasibility and the effectivity of new legislation on mining. However, the holders of licenses must make their respective areas operational within the prescribed period, otherwise, they will automatically lose their license.

The granting of mining rights and mining tenements over areas with known and verified mineral resources and reserves, including those owned by the national government and all expired mining tenements, shall be undertaken through competitive public bidding. In the case of an expired mining tenement, the previous holder, if qualified, may also participate in the bidding process. For expiring 25-year mining tenements, the qualified mining tenement holders which aims to renew the contract for another 25-year term, shall file the pertinent mining application with the MGB not later than six months prior to its expiration. The renewed mining contract/agreement shall be subject to new terms and conditions pursuant to the laws, and rules and regulations that are existing at the time of renewal.

The MGB shall prepare the necessary competitive bid packages and formulate the proper guidelines and procedures to conduct the bidding procedure and ensure the local community's approval of the renewal. The competitive bid packages shall contain such vital technical information as technical description, geology, mineral commodities, volume/tonnage and grade of resource/reserve, assay results, feasibility study, and details of resource estimation, among others.

There are no identified list of bidders with respect to any expired mining tenements based on the latest records of MGB.

The application dates for certain MPSAs are included in Annex K. However, there are five mining licenses without dates that could be retrieved or provided based on existing or available records.

#### Efficiency and effectiveness of these systems

The Mining Tenements Management Division of MGB receives numerous applications for mining permits/licenses which need to be processed within the required timeline, including those applications that are still under appeal. However, due to the limited manpower resources available, the processing of these requests could be delayed, which may result in a backlog of pending applications from various stakeholders. Thus, we recommend that there should be an increase in manpower to ensure that applications for mining permit/licenses are processed on time. As of date, there have been no significant changes in the streamlining of the process.

PH-EITI Report

#### Summary of information on mining permits

Refer to the comprehensive list of licenses (i.e. EPs, ISAGs, MPSAs, FTAAs) in Annexes G to J. As confirmed by the MGB, the date of approval indicated on the list of existing licenses is the effective date of the respective contracts.

#### **Exploration permits (EP)**

As of October 2017, there are 20 existing EPs covering a total land area of 33,999 hectares which are composed of the 17 EPs granted in 2016 and three (3) EPS granted in 2015 with pending renewal. In addition, 30 EPs have already expired in this period with total land area of 86,154 hectares.

Almost half of the country's regions have existing EPs. Region II (Cagayan Valley) and III (Central Luzon) have the most number of EPs each, with four and six, respectively. Majority of EPs (12 out of 20) have gold and copper as their potential commodities, covering as well the biggest land area (refer to graph below). Other commodities covered by EPs include chromite, silver, magnetite sand, manganese, nickel, cobalt and platinum. In 2017, there were no new EPs granted and renewed. 860 applications are currently pending with MGB.

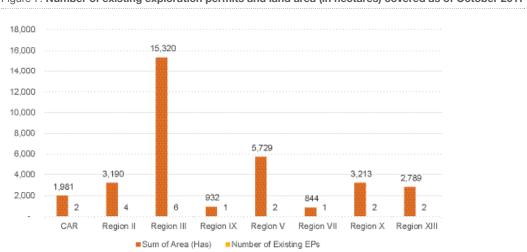


Figure 7. Number of existing exploration permits and land area (in hectares) covered as of October 2017

Source: MGB

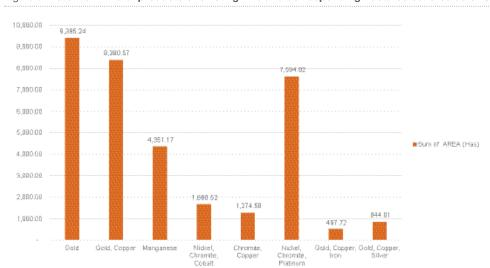


Figure 8. Potential mineral products of existing EPs and corresponding hectares covered as of October 2017

Source: MGB

#### Mineral Production Sharing Agreement (MPSA)

There are 340 awarded MPSAs covering an area of 618,845 hectares as of October 2017; 236,424 hectares in Luzon; 112,830 in Visayas, and 269,591 in Mindanao. MPSAs with metallic production account for 81% of the covered area or 501,131 hectares while non-metallic production covers 19% or 117,714 hectares. There were no new MPSA in 2015, but there were two renewals in 2016. Details are presented in Table 11. The status of each MPSA is in the table below. The complete list may be found in Annex H.

Table 11. Status of MPSAs as of October 2017

|  | No. of MPSAs | Area (in ha) |
|--|--------------|--------------|
| Existing   | 305          | 583,319.25   |
| Expired  | 8            | 8,409.97     |
| Mining ease Contracts through conversion into a MPSA | 2            | 2,486.58     |
| Suspended  | 6            | 13,207.38    |
| Cancelled MPSA with motion for reconsideration       | 10           | 13,101.99    |
| Cancelled  | 9            | 6,474.75     |
| Consolidated with other mining tenements             | 6            | -            |
| Relinquished   | 2            | 254.96       |
| Total  | 348          | 627,254.88   |

#### Financial or Technical Assistance Agreement (FTAA)

As at October 2017, there are six existing FTAAs, covering a total land area of 112,518 hectares. From the period covered in the third PH-EITI report (as at August 2016) to October 2017, there were no changes in the FTAAs.

One of these was cancelled on 6 July 2011; thus, only five are effective as of date covering 100,136 hectares. Among the five, only OceanaGold (Philippines), Inc. and FCF Minerals Corporation are under commercial operation. The rest are either under development or exploration. Refer to Annex I for the complete list of existing FTAAs as of date.

60 31 10 Region | Region | Region | II Region Region V Region Region VII Region Region X Region ■MPSA ■FTAA

Figure 9. Number of MPSAs and FTAAs existing as of October 2017

Source: MGB

#### **Industrial Sand and Gravel (ISAG)**

There are 57 existing ISAG permits as of October 2017 with a total land area of 717 hectares. Expired and cancelled ISAG permits totaled to 99 and seven which cover a total land area of 1,231 and 125 hectares, respectively. The complete list of ISAG permits may be found in Annex J.

There are nine million hectares of geographically prospective areas in the Philippines. Of this, 92% remain untapped. As of date, it has not been determined whether all of the 92% are within the go mining zones.

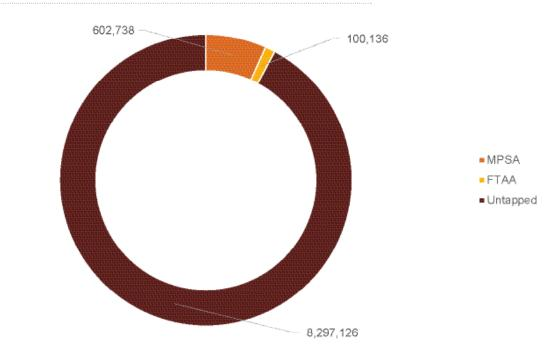


Figure 10. Geographically prospective areas in the Philippines (in hectares)

Source: MGB

The Philippines had 39 and 40 operating metallic mines as of December 2015 and 2016, respectively. In 2015, 35 mines were covered by MPSAs, one was covered by Special Mines Permit (SMP) (Ore Asia), one was covered by FTAA (OceanaGold), one was covered by MOA (AAM-PHIL), and one was covered by Patented Claim (Benguet Corporation). In 2016, 34 mines were covered by MPSAs, two were are covered by FTAA (OceanaGold and FCF), two were covered by SMP (Emir and Ore Asia), one was covered by MOA (AAM-Phil), and one was covered by a Patented Claim (Benguet Corporation). Out of these mines, more than half are located in Mindanao, which are mostly nickel producers. There were 15 metallic mines in Region XIII (Caraga) in both 2015 and 2016 of which 12 produce nickel. Table 12 and 13 provides additional details on the operating metallic mines in the country as of December 2015 and 2016, respectively. In addition, Table 14 provides details on the number of metallic mines per region and corresponding mineral produce.

Table 12. List of operating metallic mines in the Philippines as of December 2015

| Mineral                         | Company   | Mining tenement                    | Mine location |
|---------------------------------|---|------------------------------------|---------------|
| Gold with Silver (6)            | Lepanto Consolidated Mining Company   | MPSA No. 001-90-CAR                | CAR           |
|                                 | Benguet Corporation - Acupan  | PC-ACMP-002-CAR                    | CAR           |
|                                 | Greenstone Resources Corporation  | MPSA No. 184-2002-XII              | Region XIII   |
|                                 | Filminera Resources Corporation   | MPSA Nos. 095-97-V and 255-2007-V  | Region V      |
|                                 | Apex Mining Company Inc.  | MPSA No. 225-2005-XI               | Region XI     |
|                                 | Philsaga Mining Corporation   | MPSA No. 262-2008-XIII             | Region XIII   |
| Copper with Gold and Silver (3) | Atlas Consolidated Mining and<br>Development Corporation, Heirs of<br>Jose Velez, Heirs of Manuel Cuenco<br>and Jon Ramon Aboitiz | MPSA No. 210-2005-VII              | Region VII    |
|                                 | Operator: Carmen Copper Corporation   |                                    |               |
|                                 | Philex Mining Corporation   | MPSA No. 276-2009-CAR              | CAR           |
|                                 | Oceanagold (Philippines), Inc.  | FTAA No. 001                       | Region II     |
| Chromite (2)                    | Krominco Inc.   | MPSA No. 291-2009-XIII (SMR)       | Region XIII   |
|                                 | Chromiteking, Inc.  | MPSA No. 292-2009-VIII (Amended B) | Region VIII   |
|                                 | Operator: Cambayas Mining Corp./<br>Techiron Resources, Inc.  |                                    |               |
| Nickel (26)                     | Sinosteel Phils. H. Y. Mining<br>Corporation  | MPSA No. 002-90-X (SMR)            | Region XIII   |
|                                 | Surigao Integrated Resources<br>Corporation   | MPSA No. 007-92-X                  | Region XIII   |
|                                 | Operator: Platinum Group Metals, Inc.   |                                    |               |
|                                 | Century Peak Corporation  | MPSA No. 010-92-X (SMR)            | Region XIII   |
|                                 | Minahang Bayan Ng Mamamayan Ng<br>Dinagat Island Cooperative  | MPSA No. 011-92-X (SMR)            | Region XIII   |
|                                 | Operator: Oriental Synergy Mining Corporation   |                                    |               |
|                                 | Marcventures Mining and Development   | MPSA No. 016-93-X (SMR)            | Region X      |
|                                 | CTP Construction and Mining Corporation   | MPSA No. 018-93-X (SMR)            | Region XIII   |
|                                 | Vista Buena Mining Corporation  | MPSA No. 031-94-X SMR              | Region XIII   |
|                                 | Operator: Wellex Mining Corporation   |                                    |               |
|                                 | East Coast Mineral Resources Co. Inc.   | MPSA No. 078-97-XIII (SMR)         | Region XIII   |
|                                 | Operator: Cagdianao Mining<br>Corporation   |                                    |               |
|                                 | Rio Tuba Nickel Mining Corporation  | MPSA No. 114-98-IV                 | Region IVB    |
|                                 | Agata Processing, Inc. (Assignment From Minimax Mineral Exploration Corporation)  | MPSA No. 134-99-XIII               | Region XIII   |
|                                 | Operator: Agata Mining Ventures, Inc.   |                                    |               |
|                                 | CTP Construction and Mining Corporation   | MPSA No. 158-00-XIII (SMR)         | Region XIII   |
|                                 | Zambales Diversified Metals<br>Corporation  | MPSA No. 191-2004-III              | Region III    |
|                                 | Eramen Minerals, Inc  | MPSA No. 209-2005-III              | Region III    |
|                                 | Benguetcorp Nickel Mines Inc.   | MPSA No. 226-2005-III              | Region III    |
|                                 | Citinickel Mines And Development<br>Corporation   | MPSA No. 229-2007-IVB              | Region IVB    |

| Mineral  | Company  | Mining tenement                              | Mine location |
|----------|--|--|---------------|
|          | East Coast Mineral Resources Co., Inc.                               | MPSA No. 233-2007-XIII (SMR)                 | Region XIII   |
|          | Operator: Libjo Mining Corporation / Westernshore Nickel Corporation |  |               |
|          | Berong Nickel Corporation  | MPSA No. 235-2007-IVB                        | Region IVB    |
|          | Norweah Metals And Minerals Company, Inc.                            | MPSA No. 242-2007-XIII SMR                   | Region XIII   |
|          | Operator: Oriental Vision Mining Philippines, Inc.                   |  |               |
|          | CTP Construction And Mining Corporation                              | MPSA No. 243-2007-XIII (SMR)                 | Region XIII   |
|          | Operator: Carrascal Nickel Corporation                               |  |               |
|          | Hinatuan Mining Corporation  | MPSA No. 246-2007-XIII (SMR)                 | Region XIII   |
|          | Adnama Mining Resources Incorporated                                 | MPSA No. 259-2007-XIII (SMR)<br>(Amended II) | Region XIII   |
|          | SR Metals, Incorporated  | MPSA No. 261-2008-XIII (Amended)             | Region XIII   |
|          | Taganito Mining Corporation  | MPSA No. 266-2008-XIII                       | Region XIII   |
|          | Filipinas Mining Corporation   | MPSA No. 268-2008-III                        | Region III    |
|          | Operator: LNL Archipelago Minerals, Inc.                             |  |               |
|          | Century Peak Corporation   | MPSA No. 283-2009-XIII (SMR)                 | Region XIII   |
|          | AAM-Phil Natural Resources Exploration and Development Corporation   | MOA by and between DENR and PMDC             | Region XIII   |
| Iron (2) | Ore Asia Mining & Development<br>Corporation                         | SMP No. 2013-01                              | Region III    |
|          | Strongbuilt (Mining) Development Corp.                               | MPSA No. 254-2007-VIII                       | Region VIII   |
|          | Operator: Leyte Ironsand Corporation                                 |  |               |

Source: MGB

Table 13. List of operating metallic mines in the Philippines as of December 2016

| Mineral                         | Company   | Project name                      | Mine location |
|---------------------------------|---|-----------------------------------|---------------|
| I. Producing mines (28)         |   |                                   |               |
| Gold with Silver (6)            | Lepanto Consolidated Mining Company   | MPSA No. 001-90-CAR               | CAR           |
|                                 | Benguet Corporation - Acupan Contract<br>Mining Project   | PC-ACMP-002-CAR                   | CAR           |
|                                 | FCF Minerals Corporation  | FTAA-04-2009-II                   | Region II     |
|                                 | Filminera Resources Corporation   | MPSA Nos. 095-97-V and 255-2007-V | Region V      |
|                                 | Apex Mining Company Inc.  | MPSA No. 225-2005-XI              | Region XI     |
|                                 | Philsaga Mining Corporation   | MPSA No. 262-2008-XIII            | Region XIII   |
| Copper with Gold and Silver (3) | Atlas Consolidated Mining and<br>Development Corporation, Heirs of<br>Jose Velez, Heirs of Manuel Cuenco<br>and Jon Ramon Aboitiz | MPSA No. 210-2005-VII             | Region II     |
|                                 | Operator: Carmen Copper Corporation   |                                   |               |
|                                 | Philex Mining Corporation   | MPSA No. 276-2009-CAR             | CAR           |
|                                 | OceanaGold (Philippines), Inc.  | FTAA No. 001                      | Region II     |
| Chromite (2)                    | Chromiteking, Inc.  | MPSA No. 292-2009-VIII (Amended   | Region VIII   |
|                                 | Operator: Techiron Resources, Inc.  | В)                                |               |

| Mineral                 | Company   | Project name                                 | Mine location |
|-------------------------|---|--|---------------|
|                         | Emir Iron Mineral Resources Corp.   | SMP No. 01-2015                              | Region VIII   |
| Nickel (17)             | Rio Tuba Nickel Mining Corporation  | MPSA No. 114-98-IV                           | Region IVB    |
|                         | Agata Processing, Inc.  | MPSA No. 134-99-XIII                         | Region XIII   |
|                         | Operator: Agata Mining Ventures, Inc.   |  |               |
|                         | SR Metals, Inc.   | MPSA No. 261-2008-XIII (Amended)             | Region XIII   |
|                         | Surigao Integrated Resources<br>Corporation   | MPSA No. 007-92-X                            | Region XIII   |
|                         | Operator: Platinum Group Metals, Inc.   |  |               |
|                         | Hinatuan Mining Corporation   | MPSA No. 246-2007-XIII (SMR)                 | Region XIII   |
|                         | Adnama Mining Resources Incorporated  | MPSA No. 259-2007-XIII (SMR)<br>(Amended II) | Region XIII   |
|                         | Taganito Mining Corporation   | MPSA No. 266-2008-XIII                       | Region XIII   |
|                         | Marcventures Mining And Development   | MPSA No. 016-93-X (SMR)                      | Region X      |
|                         | CTP Construction and Mining Corporation   | MPSA No. 018-93-X (SMR)                      | Region XIII   |
|                         | CTP Construction and Mining Corporation   | MPSA No. 158-00-XIII (SMR)                   | Region XIII   |
|                         | CTP Construction and Mining Corporation   | MPSA No. 243-2007-XIII (SMR)                 | Region XIII   |
|                         | Operator: Carrascal Nickel Corporation  |  |               |
|                         | Century Peak Corporation  | MPSA No. 010-92-X (SMR)                      | Region XIII   |
|                         | East Coast Mineral Resources Co. Inc.   | MPSA No. 078-97-XIII (SMR)                   | Region XIII   |
|                         | Operator: Cagdianao Mining<br>Corporation   |  |               |
|                         | East Coast Mineral Resources Co., Inc.  | MPSA No. 233-2007-XIII (SMR)                 | Region XIII   |
|                         | Operator: Libjo Mining Corporation / Westernshore Nickel Corporation                                  |  |               |
|                         | Norweah Metals and Minerals<br>Company, Inc.<br>Operator: Oriental Vision Mining<br>Philippines, Inc. | MPSA No. 242-2007-XIII SMR                   | Region XIII   |
|                         | Century Peak Corporation  | MPSA No. 283-2009-XIII (SMR)                 | Region XIII   |
|                         | AAM-Phil Natural Resources Exploration and Development Corporation                                    | MOA by and between DENR and PMDC             | Region XIII   |
| I. Under suspension by  | MGB-DENR (7)  |  |               |
| Nickel (6)              | BenguetCorp Nickel Mines Inc.   | MPSA No. 226-2005-III                        | Region III    |
| . ,                     | Eramen Minerals, Inc  | MPSA No. 209-2005-III                        | Region III    |
|                         | Zambales Diversified Metals Corporation   | MPSA No. 191-2004-III                        | Region III    |
|                         | Filipinas Mining Corporation Operator: LNL Archipelago Minerals, Inc.                                 |  |               |
|                         | Citinickel Mines And Development Corporation  | MPSA No. 229-2007-IVB                        | Region IVB    |
|                         | Berong Nickel Corporation   | MPSA No. 235-2007-IVB                        | Region IVB    |
| ron (1)                 | Ore Asia Mining & Development<br>Corporation  | SMP No. 2013-01                              | Region III    |
| II. Under Voluntary Sus | pension (5)   |  |               |
| Gold with Silver (1)    | Greenstone Resources Corporation  | MPSA No. 184-2002-XIII                       | Region XIII   |
| Chromite (1)            | Krominco Inc.   | MPSA No. 291-2009-XIII (SMR)                 | Region XIII   |

| Mineral    | Company   | Project name            | Mine location |
|------------|---|-------------------------|---------------|
| Nickel (3) | Minahang Bayan Ng Mamamayan Ng<br>Dinagat Island Cooperative          | MPSA No. 011-92-X (SMR) | Region XIII   |
|            | Operator: Oriental Synergy Mining Corporation                         |                         |               |
|            | Sinosteel Phils. H. Y. Mining<br>Corporation                          | MPSA No. 002-90-X (SMR) | Region XIII   |
|            | Vista Buena Mining Corporation<br>Operator: Wellex Mining Corporation | MPSA No. 031-94-X SMR   | Region XIII   |

Source: MGB

Table 14. Number metallic mines per region as at December 2015 and 2016

| Region                   | 2015                  |                   | 2016                  |                   |
|--------------------------|-----------------------|-------------------|-----------------------|-------------------|
|                          | No. of metallic mines | Mineral product   | No. of metallic mines | Mineral product   |
| CAR - Cordillera         | 3                     | Gold Mine (2)     | 3                     | Gold Mine (2)     |
| Administrative Region    |                       | Copper Mine (1)   |                       | Copper Mine (1)   |
| I - Ilocos Region        | -                     | -                 | -                     | -                 |
| II - Cagayan Valley      | 1                     | Copper Mine (1)   | 2                     | Gold Mine (1)     |
|                          |                       |                   |                       | Copper Mine (1)   |
| III - Central Luzon      | 5                     | Nickel Mine (4)   | 5                     | Nickel Mine (4)   |
|                          |                       | Iron Mine (1)     |                       | Iron Mine (1)     |
| IVA - CALABARZON         | -                     | -                 | -                     | _                 |
| IVB - MIMAROPA           | 3                     | Nickel Mine (3)   | 3                     | Nickel Mine (3)   |
| V - Bicol Region         | 1                     | Gold Mine (1)     | 1                     | Gold Mine (1)     |
| VI - Western Visayas     | -                     | -                 | 1                     | Copper Mine (1)   |
| VII - Central Visayas    | 1                     | Copper Mine (1)   | 1                     | Copper Mine (1)   |
| VIII - Eastern Visayas   | 2                     | Chromite Mine (1) | 2                     | Chromite Mine (2) |
|                          |                       | Iron Mine (1)     |                       |                   |
| IX - Zamboanga Peninsula | -                     | -                 | -                     | _                 |
| X - Northern Mindanao    | 7                     | Nickel Mine (7)   | 7                     | Nickel Mine (7)   |
| XI - Davao Region        | 1                     | Gold Mine (1)     | 1                     | Gold Mine (1)     |
| XII - Central Mindanao   | -                     | -                 | -                     | _                 |
| XIII - Caraga            | 15                    | Nickel Mine (12)  | 15                    | Nickel Mine (12)  |
|                          |                       | Gold Mine (2)     |                       | Gold Mine (2)     |
|                          |                       | Chromite Mine (1) |                       | Chromite Mine (1) |

In addition to the operating metallic mines, the Philippines had 54 and 62 non-metallic operating mines as of December 2015 and 2016, respectively, all of which were covered by MPSAs. Out of these mines, half were limestone and shale producers - 29 and 35 in 2015 and 2016, respectively. Unlike operating metallic mines, most of the non-metallic mines are located in Luzon, particularly Region IVA which had 19 and 23 non-metallic mines in 2015 and 2016, respectively, most of which were aggregate producers. Tables 15 and 16 provide details on the operating non-metallic mines in the country as of December 2015 and 2016, respectively. In addition, Table 17 provides details on the number of non-metallic mines per region and corresponding mineral product.

Table 15. List of operating non-metallic mines in the Philippines as of December 2015

| Mineral                  | Company   | Mining tenement       | Mine location |
|--------------------------|---|-----------------------|---------------|
| Limestone and Shale (29) | Apo Land and Quarry Corporation                       | MPSA No. 013-93-VII   | Region VII    |
|                          | Republic Cement Corp.                                 | MPSA No. 026-94-III   | Region III    |
|                          | Holcim Philippines, Inc.                              | MPSA No. 027-94-III   | Region III    |
|                          | Republic Cement Corp.                                 | MPSA No. 029-95-IV    | Region IVA    |
|                          | Lazi Bay Resources Devt. Inc.                         | MPSA No. 030-95-VII   | Region VII    |
|                          | Mindanao Portland Cement Corp.                        | MPSA No. 031-95-XII   | Region XII    |
|                          | Holcim Philippines Manufacturing Corp.                | MPSA No. 039-96-X     | Region X      |
|                          | Holcim Philippines, Inc.                              | MPSA No. 043-95-I     | Region I      |
|                          | Holcim Philippines Manufacturing Corp.                | MPSA No.047-96-XII    | Region XII    |
|                          | Continental Cement Corporation                        | MPSA No. 056-96-III   | Region III    |
|                          | Solid Earth Development Corp.                         | MPSA No. 067A-97-VII  | Region VII    |
|                          | Marble Mining Exploration Corporation                 | MPSA No. 068-97-I     | Region I      |
|                          | Holcim Philippines, Inc.                              | MPSA No. 080-97-XI    | Region XI     |
|                          | Holcim Philippines, Inc.                              | MPSA No. 082-97-XI    | Region XI     |
|                          | Pacific Cement Co., Inc.                              | MPSA No. 084A-97-XIII | Region XIII   |
|                          | Teresa Marble Corporation                             | MPSA No. 102-97-IV    | Region IV     |
|                          | Iligan Cement Corporation                             | MPSA No.104-98-XII    | Region XII    |
|                          | Maria Cristina Chemical Industries (MCCI) Corporation | MPSA No. 105-98-XII   | Region XII    |
|                          | Northern Cement Corporation                           | MPSA No. 106-98-I     | Region I      |
|                          | Quarry Ventures Phils., Inc.                          | MPSA No. 111-98-VII   | Region VII    |
|                          | Teresa Marble Corporation                             | MPSA No. 124-98-IV    | Region IVA    |
|                          | Quimson Limestone, Inc.                               | MPSA No. 137-99-IV    | Region IVA    |
|                          | Republic Cement Corporation                           | MPSA No. 138-99-IV    | Region IVA    |
|                          | Ibalong Resources and Development. Corporation        | MPSA No. 146-99-V     | Region V      |
|                          | Bohol Limestone Corporation                           | MPSA No. 150-00-VII   | Region VII    |
|                          | Eagle Cement Corporation                              | MPSA No. 181-2002-III | Region III    |
|                          | Spar Development Co., Inc.                            | MPSA No. 201-2004-III | Region III    |
|                          | Solid Earth Development Corporation                   | MPSA No. 205-2004-VII | Region VII    |
|                          | Rio Tuba Nickel Mining Corporation                    | MPSA No. 213-2005-IVB | Region IVB    |
| Silica (6)               | Holcim Philippines, Inc.                              | MPSA No. 042-95-I     | Region I      |
|                          | Rapid City Realty and Development Corp.               | MPSA No. 074-97-IV    | Region IVA    |
|                          | Holcim Philippines, Inc.                              | MPSA No. 079-97-XI    | Region XI     |
|                          | Pacific Cement Co., Inc.                              | MPSA No.084B-97-XIII  | Region XIII   |
|                          | Rapid City Realty and Development Corporation         | MPSA No. 087-97-IV    | Region IVA    |
|                          | Apo Land and Quarry Corp.                             | MPSA No. 093-97-VII   | Region VII    |
| Aggregates (13)          | Concrete Aggregates Corporation                       | MPSA No. 032-95-IV    | Region IVA    |
|                          | Concrete Aggregates Corp.                             | MPSA No. 055-96-IV    | Region IVA    |
|                          | Rapid City Realty and Development Corporation         | MPSA No. 064-96-IV    | Region IVA    |
|                          | Asensio Pinzon Aggregate Corp.                        | MPSA No. 070-97-IV    | Region IVA    |

| Mineral             | Company  | Mining tenement              | Mine location |
|---------------------|--|------------------------------|---------------|
|                     | Rapid City Realty and Development Corporation                                    | MPSA No. 075-97-IV           | Region IVA    |
|                     | Rapid City Realty and Development Corporation                                    | MPSA No. 088-97-IV           | Region IVA    |
|                     | Rapid City Realty and Development Corporation                                    | MPSA No. 118-98-IV           | Region IVA    |
|                     | San Rafael Development Corporation   | MPSA No. 136-99-IV           | Region IVA    |
|                     | Rapid City Realty and Development Corporation                                    | MPSA No. 142-99-IV (Amended) | Region IVA    |
|                     | JLR Construction and Aggregates, Inc.  | MPSA No. 194-2004-VII        | Region VII    |
|                     | Hardrock Aggregates, Inc.  | MPSA No. 202-2004-IV         | Region IVA    |
|                     | Rolando B. Gimeno / La Concepcion<br>Construction and Development<br>Corporation | MPSA No. 257-2007-IVA        | Region IVA    |
|                     | Gozon Development Corporation  | MPSA No. 296-2009-IVA        | Region IVA    |
| Dolomite (1)        | Dolomite Mining Corporation  | MPSA No. 208-2005-VII        | Region VII    |
| Clay (3)            | UBS Marketing Corporation  | MPSA No. 186-2002-V          | Region V      |
|                     | Heirs of Elias E. Olegario   | MPSA No. 200-2004-I          | Region I      |
|                     | Orophil Stonecraft, Inc.   | MPSA No. 273-2008-V          | Region V      |
| Sand And Gravel (2) | Anamel Builder Corp.   | MPSA No. 058-96-III          | Region III    |
|                     | Rockmix, Inc.  | MPSA No. 089-97-III          | Region III    |

Table 16. List of operating non-metallic mines in the Philippines as of December 2016

| /lineral                | Company   | Mining tenement      | Mine location |
|-------------------------|---|----------------------|---------------|
| imestone and Shale (35) | Apo Land and Quarry Corporation                       | MPSA No. 013-93-VII  | Region VII    |
|                         | Republic Cement & Building Materials, Inc.            | MPSA No. 026-94-III  | Region III    |
|                         | Holcim Mining and Development Corporation             | MPSA No. 027-94-III  | Region III    |
|                         | Republic Cement & Building Materials, Inc.            | MPSA No. 029-95-IVA  | Region IVA    |
|                         | Lazi Bay Resources Development, Inc.                  | MPSA No. 030-95-VII  | Region VII    |
|                         | Republic Cement Mindanao, Inc.                        | MPSA No. 031-95-XII  | Region XII    |
|                         | Holcim Resources and Development Corporation          | MPSA No. 039-96-X    | Region XII    |
|                         | Holcim Mining and Development<br>Corporation – HMDC   | MPSA No. 043-95-I    | Region I      |
|                         | Holcim Resource and Development Corporation           | MPSA No. 047-96-XII  | Region XII    |
|                         | Luzon Continental Land Corporation                    | MPSA No.056-96-III   | Region III    |
|                         | Solid Earth Development Corp.                         | MPSA No. 067A-97-VII | Region VII    |
|                         | Marble Mining Exploration Corporation                 | MPSA No. 068-97-I    | Region I      |
|                         | Holcim Mining and Development<br>Corporation – HMDC   | MPSA No. 080-97-XI   | Region XI     |
|                         | Holcim Mining and Development<br>Corporation – HMDC   | MPSA No. 082-97-XI   | Region XI     |
|                         | Teresa Marble Corporation                             | MPSA No.102-97-IVA   | Region IVA    |
|                         | Republic Cement Iligan, Inc.                          | MPSA No. 104-98-XII  | Region XII    |
|                         | Maria Cristina Chemical Industries (MCCI) Corporation | MPSA No. 105-98-XII  | Region XII    |
|                         | Northern Cement Corporation                           | MPSA No. 106-98-I    | Region I      |
|                         | Quarry Ventures Phils., Inc.                          | MPSA No. 111-98-VII  | Region VII    |

| Mineral         | Company  | Mining tenement                 | Mine location |
|-----------------|--|---------------------------------|---------------|
|                 | Teresa Marble Corporation  | MPSA No. 124-98-IVA             | Region IVA    |
|                 | Teresa Marble Corporation  | MPSA No. 125-98-IVA (Amended A) | Region IVA    |
|                 | Island Quarry and Aggregates Corp.   | MPSA No. 125-98-IVA (Amended B) | Region IVA    |
|                 | Quimson Limestone, Inc.  | MPSA No. 137-99-IVA             | Region IVA    |
|                 | Republic Cement & Building Materials, Inc.                                   | MPSA No. 138-99-IVA             | Region IVA    |
|                 | Holcim Mining and Development<br>Corporation and Doric Marble<br>Corporation | MPSA No. 140-99-III             | Region III    |
|                 | Abra Mining and Industrial Corporation                                       | MPSA No. 143-99-CAR             | CAR           |
|                 | Ibalong Resources and Development. Corporation                               | MPSA No. 146-99-V               | Region V      |
|                 | Bohol Limestone Corporation  | MPSA No. 150-00-VII             | Region VII    |
|                 | Solid North Mineral Corporation  | MPSA No. 161-00-III             | Region III    |
|                 | Eagle Cement Corporation   | MPSA No. 181-2002-III           | Region III    |
|                 | Spar Development Co., Inc.   | MPSA No. 201-2004-III           | Region III    |
|                 | Solid Earth Development Corporation  | MPSA No. 205-2004-VII           | Region VII    |
|                 | Rio Tuba Nickel Mining Corporation   | MPSA-213-2005-IVB               | Region IVB    |
|                 | Holcim Mining and Development Corporation                                    | MPSA No. 274-2008-XI (Amended)  | Region XI     |
|                 | Holcim Resources and Development Corporation                                 | MPSA No. 81-2009-X (Amended I)  | Region X      |
| Silica (6)      | Holcim Mining and Development<br>Corporation                                 | MPSA No. 042-95-I               | Region I      |
|                 | Rapid City Realty and Development Corp.                                      | MPSA No. 074-97-IV              | Region IVA    |
|                 | Holcim Philippines, Inc.   | MPSA No. 079-97-XI              | Region XI     |
|                 | Rapid City Realty and Development Corporation                                | MPSA No. 087-97-IVA             | Region IVA    |
|                 | Apo Land and Quarry Corp.  | MPSA No. 093-97-VII             | Region VII    |
|                 | Holcim Mining and Development Corporation                                    | MPSA No. 295-2009-I (Amended I) | Region I      |
| Aggregates (15) | Concrete Aggregates Corporation  | MPSA No. 032-95-IV              | Region IVA    |
|                 | Concrete Aggregates Corporation  | MPSA No. 055-96-IV              | Region IVA    |
|                 | Rapid City Realty and Development Corporation                                | MPSA No.064-96-IVA              | Region IVA    |
|                 | Asensio Pinzon Aggregate Corp.   | MPSA No.070-97-IVA              | Region IVA    |
|                 | Rapid City Realty and Development Corporation                                | MPSA No. 075-97-IVA             | Region IVA    |
|                 | Rapid City Realty and Development Corporation                                | MPSA No. 088-97-IVA             | Region IVA    |
|                 | Quarry Rock Group, Inc.  | MPSA No. 112-98-IVA             | Region IVA    |
|                 | Island Quarry and Aggregates<br>Corporation                                  | MPSA No. 116-98-IVA             | Region IVA    |
|                 | Rapid City Realty and Development Corporation                                | MPSA No. 118-98-IVA             | Region IVA    |
|                 | San Rafael Development Corporation   | MPSA No. 136-99-IVA             | Region IVA    |
|                 | Rapid City Realty and Development Corporation                                | MPSA No. 142-99-IVA (Amended)   | Region IVA    |
|                 | JLR Construction and Aggregates, Inc.  | MPSA No. 194-2004-VII           | Region VII    |
|                 | Hardrock Aggregates, Inc.  | MPSA No. 202-2004-IVA           | Region IVA    |

| Mineral             | Company  | Mining tenement              | Mine location |
|---------------------|--|------------------------------|---------------|
|                     | Rolando B. Gimeno and La Concepcion<br>Construction and Development<br>Corporation | Construction and Development |               |
|                     | Gozon Development Corporation  | MPSA No. 296-2009-IVA        | Region IVA    |
| Dolomite (1)        | Dolomite Mining Corporation  | MPSA No. 208-2005-VII        | Region VII    |
| Clay (3)            | UBS Marketing Corporation  | MPSA No. 186-2002-V          | Region V      |
|                     | Heirs of Elias E. Olegario   | MPSA No. 200-2004-I          | Region I      |
|                     | Orophil Stonecraft, Inc.   | MPSA No. 273-2008-V          | Region V      |
| Sand And Gravel (2) | Anamel Builder Corp.   | MPSA No. 058-96-III          | Region III    |
|                     | Rockmix, Inc.  | MPSA No. 089-97-III          | Region III    |

Table 17. Number of non-metallic mines per region as of December 2015 and 2016

| Region                                    | 2015                      |                         | 2016                      |                         |
|---|---------------------------|-------------------------|---------------------------|-------------------------|
|   | No. of non-metallic mines | Mineral product         | No. of non-metallic mines | Mineral product         |
| CAR - Cordillera<br>Administrative Region | -                         | -                       | 1                         | Limestone and shale (1) |
| I - Ilocos Region                         | 5                         | Limestone and shale (3) | 6                         | Limestone and shale (3) |
|   |                           | Silica (1)              |                           | Silica (2)              |
|   |                           | Clay (1)                | _                         | Clay (1)                |
| II - Cagayan Valley                       | -                         | -                       | -                         | -                       |
| III - Central Luzon                       | 7                         | Limestone and shale (5) | 9                         | Limestone and shale (7) |
|   |                           | Sand and gravel (2)     | _                         | Sand and gravel (2)     |
| IVA - CALABARZON                          | 19                        | Aggregates (12)         | 23                        | Aggregates (14)         |
|   |                           | Limestone and shale (5) | _                         | Limestone and shale (7) |
|   |                           | Silica (2)              | _                         | Silica (2)              |
| IVB - MIMAROPA                            | 1                         | Limestone and shale (1) | 1                         | Limestone and shale (1) |
| V - Bicol Region                          | 3                         | Clay (2)                | 3                         | Clay (2)                |
|   |                           | Limestone and shale (1) | _                         | Limestone and shale (1) |
| VI - Western Visayas                      | -                         | _                       | -                         | -                       |
| VII - Central Visayas                     | 9                         | Limestone and shale (6) | 9                         | Limestone and shale (6) |
|   |                           | Aggregates (1)          | _                         | Aggregates (1)          |
|   |                           | Dolomite (1)            | _                         | Dolomite (1)            |
|   |                           | Silica (1)              | _                         | Silica (1)              |
| VIII - Eastern Visayas                    | -                         | -                       | -                         | -                       |
| IX - Zamboanga Peninsula                  | -                         | -                       | -                         | -                       |
| X - Northern Mindanao                     | 1                         | Limestone and shale (1) | 1                         | Limestone and shale (1) |
| XI - Davao Region                         | 3                         | Limestone and shale (2) | 4                         | Limestone and shale (3) |
|   |                           | Silica (1)              | _                         | Silica (1)              |
| XII - Central Mindanao                    | 4                         | Limestone and shale (4) | 5                         | Limestone and shale (5) |
| XIII - Caraga                             | 2                         | Limestone and shale (2) | -                         | -                       |

#### Oil and Gas

# Launch of new contracting round and the Philippine Conventional Energy Contracting Program (PCECP)

The DOE plans to launch PCECP, as replacement of the PECR, by December of the current year. Areas covered by the PCECP have not been finalized. Blocks that are being considered include West Philippine Sea, Sulu Sea, and an area around the Province of Palawan. Nonetheless, settlement of

the territorial dispute with the Chinese government and stabilization of the entire oil and gas industry are likewise considered if a new contracting round will open.

The PCECP allows diversity of areas that will be covered by exploration activities such that investors, in addition to the areas designated by the DOE, can nominate their own selected area. Unlike the PECR, the PCECP is effective whole year-round. However, guidelines for the PCECP are still being finalized by the DOE.

#### License transferring or awarding procedures

The procedures for awarding service contracts are discussed in detail in the succeeding section, Registration of Licenses. The licensing procedures described refer to the guidelines established under PECR.

#### Technical and financial criteria used

Pending release of the guidelines of the Philippine Conventional Energy Contracting Program (PCECP), qualifications, work program and technical documentation required for service contract application detailed in the first and second PH-EITI report still apply. There were no significant changes noted for the third and fourth PH-EITI reports. Refer to the aforementioned for details on the technical and financial criteria used in awarding and transferring licenses.

#### Information on the recipients of service contracts awarded or transferred

The requirements for the transfer of the rights and obligations in petroleum service contracts under PD No. 87, as amended, are governed by DOE Circular No. 2007-04-003. These rights and obligations cannot be transferred without the prior approval of the DOE, unless the transferee or assignee is as qualified as the transferor or assignor to enter into such a contract with the government. All requests for the transfer or assignment shall be in writing, signed by an authorized officer or representative of the service contractor and addressed to and filed with the Office of the DOE Undersecretary in charge of the Energy Resource Development Board, together with the required documents and information. This will be evaluated by the Office of the Undersecretary before submission to the Office of the DOE Secretary.

There were no service contracts awarded or transferred for the years ended 31 December 2015 and 2016.

## Identified deviations from the applicable legal and regulatory framework governing license transfers and awards

There are no identified deviations with respect to the regulatory requirements that applicants need to comply with terms of license applications or granting of service contract awards. The permit applicants undergo the necessary procedures and must submit the required documents for the applications to be approved.

### Legal and practical barriers on comprehensive disclosure

As noted in the second PH-EITI report, the DOE maintains a list of SCs that includes the following information:

- 1. Service Contract No.
- 2. Name of contractor/operator
- 3. Effective date
- 4. Expiration date, including stage/sub-phase of exploration
- 5. Location
- 6. Area (in hectares)

However, we have noted that the list that can be found on the DOE website is not updated and had to be obtained directly from the DOE. Thus, the list of SCs still lacks information on the coordinates of the license area, date of application, and the commodity being produced. As noted in the second PH-EITI report, we recommend DOE to maintain a summary of information, including the data currently lacking in the system, and update the same on a regular basis (at least annually). The same updated summary should be published in DOE's website. As a response, the DOE is currently developing the Energy Data Center of the Philippines online inquiry site. More details are in the section below on publicly available registers and cadaster systems.

In the meantime, the coordinates of the license areas of the service contracts are lifted from the signed service contracts and are presented in Annex M.

#### List of awarded applicants under PECR 5

The DOE REC assessed the applications made on the areas detailed in the third PH-EITI report and determined the winning applicants based on the criteria listed in the next section on Registration of Licenses.

The following are the awarded areas under PECR5:

Table 18. Awarded areas in PECR5 (Petroleum)

| Area                        | Location     | Acreage           | Applicant                |  |  |
|-----------------------------|--------------|-------------------|--------------------------|--|--|
| Within Philippine territory |              |                   |                          |  |  |
| Area 4                      | East Palawan | 416,000 hectares  | Ratio Petroleum Ltd.     |  |  |
| Area 5                      | East Palawan | 576, 000 hectares | Colossal Petroleum Corp. |  |  |
| Within the "Nine-Dash Line" |              |                   |                          |  |  |
| Area 7                      | Recto Bank   | 468,000 hectares  | Colossal Petroleum Corp. |  |  |

Source: DOE

Winning applicants under PECR 5 have yet to be awarded with SC following roadblocks such as the COA findings on alleged uncollected taxes on the Malampaya Project, declaration of SC 46 by the Supreme Court of the Philippines as unconstitutional, and the dispute in the West Philippine Sea.

Winning areas within Philippine Territory have been forwarded to the DOF before endorsing such contracts for final approval by the Office of the President. Meanwhile, the winning area within the "Nine-Dash Line" will be deferred following the conflict in the West Philippine Sea. The Nine-Dash Line sets a dividing line of the Chinese government's territorial claims over the West Philippine Sea. Processing of the service contract for Area 7 will only commence once the diplomatic strife is settled.

#### Efficiency and effectiveness of these systems

The PECR currently serves as a competitive auction of prospective on shore and offshore oil and gas blocks and provides a more transparent system of awarding petroleum contracts, and continues to draw interest from oil and gas operators which manifests the continued drive and commitment to discover new areas that can yield higher oil and gas production. On the other hand, the PCECP aims to fast-track the development of the country's indigenous sources through better transparency of the bidding process. Furthermore, to complement the implementation of the PCECP, DOE is developing an online application and monitoring for selected processes. Target completion of the project has yet to be finalized.

#### Summary of information on petroleum service contracts

As of 2015 and 2016, there were 22 active petroleum service contracts wherein a total of 2.41 million and 2.01 million barrels of oil were produced, in the respective years.

Table 19 enumerates the different service contracts in effect as of 2015 and 2016, and likewise specifies the projects that are either under exploration or production. As indicated, projects under PXP Energy Corporation, Nido Petroleum and Otto Energy Investments are all under exploration; hence these activities were not included as part of the report scope. Related service contracts were already effective before 2014; hence corresponding revenue streams on exploration are no longer applicable. Accordingly, the MSG did not expect these entities to report any material payments in 2015 and 2016. As in previous years, Philodrill declined to participate.

Table 19. List of petroleum service contracts in 2015 and 2016

|    | Service<br>contract no. | Name of operator                                       | Effective date      | Expiration<br>date/<br>(Exploration<br>stage sub<br>phase (SP)) | Location              | Acreage (ha) |
|----|-------------------------|--|---------------------|---|-----------------------|--------------|
| 1  | SC6A (Octon)            | The Philodrill<br>Corp.                                | 1 September<br>1973 | 28 February<br>2024<br>(Production<br>stage)                    | NW Palawan            | 108,146.59   |
| 2  | SC 6B (Bonita)          | The Philodrill<br>Corp.                                | 1 September<br>1973 | 28 February<br>2024<br>(Production<br>stage)                    | NW Palawan            | 53,293.95    |
| 3  | SC 14 (4<br>Blocks)     | The Philodrill<br>Corp.                                | 17 December<br>1975 | 17 December<br>2025<br>(Production<br>stage)                    | NW Palawan            | 19,178.88    |
|    | SC14A (Nido)            |  |                     |   |                       | 2,383.85     |
|    | SC14B Matinloc<br>PL    |  |                     |   |                       | 15,374.30    |
|    | SC14C (Galoc)           | Galoc<br>Production Co.<br>WLL                         |                     |   |                       | 16,300.95    |
| 4  | SC 37                   | PNOC EC  | 18 July 1990        | 18 July 2022<br>(Production<br>stage)                           | Cagayan               | 36,000       |
| 5  | SC 38                   | Shell Philippines<br>Exploration B.V.                  | 23 February<br>1989 | 23 February<br>2024<br>(Production<br>Stage)                    | NW Palawan            | 83,000       |
| 6  | SC 40                   | Forum<br>Exploration, Inc.                             | 19 February<br>1994 | 19 February<br>2029<br>(Production<br>stage)                    | North Cebu            | 458,000      |
| 7  | SC 44                   | Gas2Grid Ltd.  | 28 January<br>2004  | 28 July 2015<br>(Exploration<br>stage SP2)                      | Central Cebu          | 75,000       |
| 8  | SC 49                   | China<br>International<br>Mining and<br>Petroleum Inc. | 1 March 2005        | 30 Jun 2014   | South Cebu            | 197,000      |
| 9  | SC 51                   | Otto Energy<br>Investments<br>Ltd.                     | 8 July 2005         | 31 July 2014<br>(Exploration<br>stage SP5)                      | East Visayan<br>Basin | 332,000      |
| 10 | SC 53                   | PXP Energy<br>Corporation                              | 8 July 2005         | 8 July 2014<br>(Exploration<br>stage- SP2)                      | Onshore<br>Mindoro    | 724,000      |
| 11 | SC54-A                  | Nido Petroleum   | 5 August 2005       | 5 August 2014<br>(Exploration<br>stage- SP6)                    | NW Palawan            | 87,616       |

PH-EITI Report 45

|    | Service<br>contract no. | Name of operator                                  | Effective date       | Expiration date/ (Exploration stage sub phase (SP)) | Location                              | Acreage (ha) |
|----|-------------------------|---|----------------------|---|---------------------------------------|--------------|
|    | SC54-B                  | Nido Petroleum                                    | 5 August 2005        | 5 August 2014<br>(Exploration<br>stage- SP6)        | NW Palawan                            | 314,000      |
|    |                         | Nido Petroleum                                    | 5 August 2005        | 5 August 2014<br>(Exploration<br>stage- SP6)        | NW Palawan                            |              |
|    |                         | Nido Petroleum                                    | 5 August 2005        | 5 August 2014<br>(Exploration<br>stage- SP6)        | NW Palawan                            |              |
| 12 | SC 55                   | Otto Energy<br>Investments<br>Ltd.                | 5 August 2005        | 5 August 2013<br>(Exploration<br>stage- SP4)        | West Palawan                          | 988,000      |
| 13 | SC 56                   | Mitra Energy<br>Ltd.                              | 1 September<br>2005  | 1 September<br>2015<br>(Exploration<br>stage- SP7)  | Sulu Sea                              | 430,000      |
| 14 | SC 57                   | PNOC EC   | 15 September<br>2005 | 15 September<br>2010<br>(Exploration<br>stage- SP2) | Calamian Block/<br>NW Palawan         | 712,000      |
|    |                         |   |                      | (SC on hold)  |                                       |              |
| 15 | SC 58                   | Nido Petroleum                                    | 12 January<br>2006   | 19 July 2015<br>(Exploration<br>stage- SP3)         | West Calamian<br>Block, NW<br>Palawan | 1,344,000    |
| 16 | SC 59                   | BHP Billiton                                      | 13 January<br>2006   | 13 July 2014<br>(Exploration<br>stage- SP3)         | West Balabac,<br>SW Palawan           | 1,476,000    |
| 17 | SC 63                   | PNOC EC   | 24 November<br>2006  | 24 November<br>2014<br>(Exploration<br>stage- SP2)  | SW Palawan                            | 1,056,000    |
| 18 | SC 69                   | Trans Asia<br>Petroleum<br>Corporation            | 7 May 2008           | 7 November<br>2013<br>(Exploration<br>stage- SP3)   | Visayan Basin                         | 528,000      |
|    |                         |   |                      | (under request for extension)                       |                                       |              |
| 19 | SC 70                   | Polyard<br>Petroleum<br>International Co.<br>Ltd. | 28 August 2008       | 28 February<br>2014<br>(Exploration<br>stage- SP1)  | Central Luzon<br>Basin                | 684,000      |
|    |                         |   |                      | (requesting for extension)                          |                                       |              |
| 20 | SC 72                   | Forum Ltd.  | 15 February<br>2010  | 15 August 2015<br>(Exploration<br>stage- SP2)       | Reed Bank                             | 880,000      |
| 21 | SC 74                   | PXP Energy<br>Corporation                         | 13 August 2013       | 13 February<br>2015<br>(Exploration<br>stage- SP1)  | NW Palawan                            | 426,800      |
| 22 | SC 75                   | PXP Energy<br>Corporation                         | 27 December<br>2013  | 27 December<br>2015<br>(Exploration<br>stage- SP1)  | NW Palawan                            | 616,000      |

Source: DOE

#### Coal

#### The Philippine Conventional Energy Contracting Program (PCECP)

With the DOE opening areas available for application, the PCECP, which is a modified version of the PECR, has been introduced on 8 October 2017. The new guidelines took effect on 23 October 2017, 15 days after publication. In contrast with the PECR for Coal, the PCECP improved some aspects of the previous guidelines such as providing flexibility in time for submission of nominated areas, promoting transparency of negotiation, accelerating process time, and enabling proponents for familiarity over nominated areas.

Furthermore, part of the PCECP is to create a Review and Evaluation Committee (REC) that screens and endorses qualified applicants. The REC is responsible for reviewing the legal, technical, and financial capabilities of the applicants and subsequently, its recommendation for the award and COC issuance.

#### License transferring or awarding procedures

The procedures for awarding service contracts for PCECP for coal are discussed in detail in the succeeding section, Registration of Licenses.

#### Technical and financial criteria used

Under the PCECP, the following qualifications apply:

#### General requirements

- 1. Applicant may be any corporation or partnership with at least sixty percent (60%) of their capitalization owned by Filipinos duly registered with the Securities and Exchange Commission (SEC), or cooperative, organized or authorized for the purpose of engaging in coal exploration and development.
- 2. Applicant shall submit three complete sets of legal, technical, and financial documents for evaluation by the Review and Evaluation Committee (REC).
- 3. The work equivalent shall be applied equivalent to 9,000 feet or 2,743 meters drillhole-equivalent per coal block annually.

#### Documentation requirements

The department requires the following work program, technical, and financial documentation:

- 1. A narrative presentation of data such as geology, coal quality, resource estimate, if available, indicating presence of coal resources at depth in a geological report;
- 2. Proposed exploration work program that discusses different exploration strategies and methodologies to be employed in delineating coal resources at depth with subsequent manpower complement and projected expenditures on annual basis for each activity with respect to the area or areas specified in the proposal and the accompanying exploration expenditures;
- 3. Schedule of works and manpower requirements;
- 4. Particulars of the technical and industrial qualifications, eligibilities and work-related experiences of the applicant and its employees;
- 5. Particulars on the experiences, achievements, and track records of the applicant and its employees related to technical and industrial undertakings;

PH-EITI Report

- 6. Operational organization, including resources, expertise and experience;
- 7. Minimum working capital (Liquid Assets less Current Liabilities) is 150% of the financial commitment for the first contract year of the proposed work program and budget; and
- 8. For companies with insufficient working capital, financial guarantees of foreign companies to their subsidiaries that are shareholders of the applicant shall be limited to their equity participation in the allowable maximum forty percent (40%) foreign capitalization.

#### Information on the recipients of coal operating contracts awarded or transferred

PD No. 972 requires that the transfer or assignment to a qualified person of any right or obligation under the Coal Operating Contract needs prior approval of the DOE and that the transferor has fulfilled all his obligations under the contract. This is reiterated in the Model Contract for PECR-5 which further requires that the DOE's prior approval must be in writing and that the transferee must be a qualified person with resources and capability to continue the coal operations. Transfers or assignments during the exploration, however, can only be done if the transferee or assignee is an affiliate of the operator, or is created for the special purpose of handling the project.

There were four COCs awarded for the year ended 31 December 2015. However, no COC was awarded for the year ended 31 December 2016.

## Identified deviations from the applicable legal and regulatory framework governing license transfers and awards

There are no identified deviations with respect to the regulatory requirements that applicants need to comply with terms of license applications or granting of service contract awards. The permit applicants undergo the necessary procedures and must submit the required documents in order for the applications to be approved.

#### Legal and practical barriers on comprehensive disclosure

The DOE maintains a list of COCs that includes the following information:

- 1. Coal Operating Contract No.
- 2. Name of company
- 3. Award date
- 4. Expiration date, including stage/sub-phase of exploration
- 5. Location of contract area
- 6. Stage/sub-phase of exploration
- 7. Contact person and address of the contractor

However, we have noted that the list that can be found on the DOE website is not updated and had to be obtained directly from the DOE. Thus, the list of COCs still lacks information on the coordinates of the license area and date of application. Similar to the observation on DOE's information on oil and gas service contracts, we recommend DOE to maintain a summary of information, including the data currently lacking in the system, and update the same on a regular basis (at least annually). The same updated summary should be published in DOE's website. As a response, the DOE is currently developing the Energy Data Center of the Philippines online inquiry site. More details are in the section below on publicly available registers and cadaster systems

In the meantime, the coordinates of the license areas of the coal operating contracts are lifted from the signed coal operating contracts and are presented in Annex Q.

#### List of applicants and the bid criteria for the bidding rounds

In evaluating the documentation submitted by each applicant, the DOE REC will assess the application based on the criteria listed in the next section on Registration of Licenses.

In relation to the PECRs discussed in the previous PH-EITI reports, additional COCs have been issued for exploration activities. The COCs were awarded on 15 June 2015 to companies who had satisfactorily complied with the technical, legal and financial requirements of the DOE.

Details of the COCs awarded are as follows:

Table 20. COCs awarded in 2015

| Area     | Location                           | Acreage                      | Awardee                   |
|----------|------------------------------------|------------------------------|---------------------------|
| Area 4   | Albay                              | 3 coal blocks/3,000 hectares | Altura Mining Philippines |
| Area 13  | Agusan del Norte                   | 4 coal blocks/4,000 hectares | Empire Asia Mining Corp.  |
| Area 17  | Surigao del Sur                    | 7 coal blocks/7,000 hectares | Altura Mining Philippines |
| Area 18A | Surigao del Sur and Agusan del Sur | 3 coal blocks/3,000 hectares | Empire Asia Mining Corp.  |

Source: DOE

#### Efficiency and effectiveness of these systems

The PCECP serves as a competitive auction of prospective onshore and offshore oil and gas blocks and provides a more transparent system of awarding petroleum contracts. To further enhance the process, DOE is developing an online application and monitoring for selected processes. Target completion of the project has yet to be finalized.

#### Summary of information on coal operating contracts

As of 2015 and 2016, there were 82 active coal operating contracts that produced 8.17 MT and 12.09 MT in 2015 and 2016, respectively.

Table 21. List of coal operating contracts in 2015 and 2016

| Name of company   | COC no. | Date of COC awarded -<br>date of expiration | Location                              | Type of COC |
|---|---------|---|---------------------------------------|-------------|
| SKI Energy<br>Resources, Inc.   | 136     | 26 February 2005                            | Alpaco, Naga, Cebu                    | Exploration |
| Guidance<br>Management Corp.  | 151     | 28 August 2008                              | Calatrava, Negros<br>Occidental       | Exploration |
| Lima Coal<br>Development Corp.<br>(Pending application<br>for DP)         | 153     | 1 April 2009                                | Bacon and Gubat,<br>Sorsogon          | Exploration |
| DMC-Construction<br>Equipment<br>Resources, Inc.                          | 154     | 1 April 2009                                | Bagumbayan, Sultan<br>Kudarat         | Exploration |
| Titan Exploration & Dev. Corp. (Pending application for DP)               | 159     | 16 September 2009                           | Manay, Davao Oriental                 | Exploration |
| ASK Mining & Exploration Corp.  | 162     | 16 September 2009                           | Cagwait-Marihatag,<br>Surigao del Sur | Exploration |
| "3Kings Sunrise<br>Mining Corp.<br>(Pending application<br>for DP)"       | 165     | 16 September 2009                           | Carmen, Cebu                          | Exploration |
| Titan Exploration & Dev. Corp. (Pending application for DP)               | 166     | 19 November 2009                            | Diplahan-Buug,<br>Zamboanga Sibugay   | Exploration |
| Blackgem Resources & Energy Inc.  | 169     | 18 November 2009                            | Tarragona, Davao Oriental             | Exploration |
| Dell Equipment &<br>Construction Corp.<br>(Pending application<br>for DP) | 170     | 18 November 2009                            | Saranggani & South<br>Cotabato        | Exploration |
| Construction Corp. (Pending application                                   | 170     | 10 November 2009                            |                                       | Exploration |

PH-EITI Report

| Name of company  | COC no. | Date of COC awarded - date of expiration | Location  | Type of COC |
|--|---------|--|---|-------------|
| Cedaphil Mining<br>Corp. (Pending<br>application for DP)                                 | 171     | 24 March 2010                            | Toledo, Cebu  | Exploration |
| Core 8 Mining Corp.<br>(Pending application<br>for DP)                                   | 172     | 24 March 2010                            | Toledo, Cebu  | Exploration |
| BlackGem<br>Resources and<br>Energy, Inc.  | 174     | 14 December 2011                         | Batan Island, Rapu-rapu,<br>Albay   | Exploration |
| BlackGem<br>Resources and<br>Energy, Inc.  | 175     | 14 December 2011                         | Cateel and Baganga,<br>Davao Oriental   | Exploration |
| Yolo Mining<br>Resources, Inc.<br>(Formerly Goodyield<br>Resources<br>Development, Inc.) | 176     | 14 December 2011                         | Trento, Agusan del Sur and<br>Boston, Davao Oriental                                | Exploration |
| SKI Energy<br>Resources, Inc.  | 179     | 14 December 2011                         | Carmen, Asturias and<br>Catmon, Cebu  | Exploration |
| SKI Energy<br>Resources, Inc.  | 180     | 14 December 2011                         | Pinamungahan and Naga,<br>Cebu  | Exploration |
| Timberwolves<br>Resources, Inc.  | 181     | 14 December 2011                         | Guigaquit, Surigao del<br>Norte   | Exploration |
| Altura Mining<br>Philippine, Inc.  | 182     | 6 February 2013                          | Bagamanoc, Caramoran<br>and Panganiban,<br>Catanduanes                              | Exploration |
| Blackstone Mineral<br>Resources, Inc.  | 183     | 6 February 2013                          | Naga, Zamboanga<br>Sibugay  | Exploration |
| PNOC-Exploration<br>Corporation  | 184     | 15February 2013                          | Trento, Agusan del Sur and<br>Linging, Surigao del Sur                              | Exploration |
| PNOC-Exploration Corporation   | 185     | 15 February 2013                         | Buug and Malangas,<br>Zamboanga Sibugay   | Exploration |
| PNOC-Exploration<br>Corporation  | 186     | 15 February 2013                         | Imelda, Payao & Malangas,<br>Zamboanga Sibugay                                      | Exploration |
| SKI Mining Corp.   | 187     | no data                                  | Trento, Agusan del Sur  | Exploration |
| MEGA Philippines<br>Inc.   | 188     | 26 February 2013                         | Lake Sebu, South<br>Cotabato, Palimbang,<br>Sultan Kudarat and<br>Maitum, Sarangani | Exploration |
| Semirara Mining<br>Corp.   | 189     | 29 April 2013                            | Bulalacao, Oriental<br>Mindoro  | Exploration |
| Semirara Mining<br>Corp.   | 190     | 7 June 2013                              | Maitum and Kiamba,<br>Sarangani   | Exploration |
| South Davao<br>Development Corp.,<br>Inc.  | 191     | 7 June 2013                              | San Jose and Magsaysay,<br>Oriental Mindoro   | Exploration |
| Empire Asia Mining<br>Corp   | 192     | 14 June 2013                             | Lingig and Bislig, Surigao<br>del Sur   | Exploration |
| CoalBlack Mining<br>Corp.  | 193     | 29 December 2014                         | Tandag and Tago, Surigao<br>del Sur   | Exploration |
| Sahi Mining Corp.  | 194     | 29 December 2014                         | Butuan City, Agusan del<br>Norte & Sibagat, Agusan<br>del Sur                       | Exploration |
| Sahi Mining Corp.  | 195     | 29 December 2014                         | Butuan City, Agusan del<br>Norte & Sibagat, Agusan<br>del Sur                       | Exploration |
| Philsaga Mining<br>Corp.   | 196     | 29 December 2014                         | Bunawan, Agusan del Sur   | Exploration |
| Philsaga Mining<br>Corp.   | 197     | 29 December 2014                         | Bunawan and Trento<br>Agusan del Sur  | Exploration |

| Name of company  | COC no. | Date of COC awarded - date of expiration | Location  | Type of COC                |
|--|---------|--|---|----------------------------|
| Sahi Mining Corp.  | 198     | 29 December 2014                         | Godod, Zamboanga<br>Del Norte & Kabasalan,<br>Zamboanga Sibugay                                 | Exploration                |
| Sahi Mining Corp.  | 199     | 29 December 2014                         | Godod, Zamboanga<br>Del Norte & Kabasalan,<br>Zamboanga Sibugay                                 | Exploration                |
| Altura Mining<br>Philippines, Inc.   | 200     | 15 June 2015                             | Rapu-Rapu, Albay  | Exploration                |
| Empire Asia Mining Corp.   | 201     | 15 June 2015                             | Kitcharao, Agusan del<br>Norte  | Exploration                |
| Altura Mining<br>Philippines, Inc.   | 202     | 15 June 2015                             | Bislig, Surigao del Sur   | Exploration                |
| Empire Asia Mining<br>Corp.  | 203     | 15 June 2015                             | Bislig, Surigao del Sur &<br>Trento, Agusan del Sur   | Exploration                |
| Semirara Mining<br>Corporation   | 5       | 11 July 1977                             | Semirara Island, Caluya,<br>Antique   | Development/<br>Production |
| Adlaon Energy<br>Development<br>Corporation  | 9       | 14 March 1978                            | Brgy. Santicon, Bala-as,<br>Maloray & Manlapay,<br>Municipalities of Dalaguete<br>& Argao, Cebu | Development/<br>Production |
| Ibalong Resources<br>& Development<br>Corporation  | 13      | 27 June1978                              | Mantalongon, Dalaguete,<br>Cebu   | Development/<br>Production |
| PNOC-Exploration Corporation   | 41      | 14 August 1980                           | Malangas, Zamboanga<br>Sibugay  | Development/<br>Production |
| Filipinas (Prefab)<br>Systems, Inc.  | 68      | 11 July 1984                             | Bulalacao, Mindoro<br>Oriental  | Development/<br>Production |
| Filipinas (Prefab)<br>Systems, Inc.  | 77      | 6 March 1987                             | Payao, Zamboanga<br>Sibugay   | Development/<br>Production |
| Filipinas (Prefab)<br>Systems, Inc.  | 78      | 6 March 1987                             | Payao and Siay,<br>Zamboanga Sibugay  | Development/<br>Production |
| Benguet Corporation  | 83      | 10 June 1988                             | Lianga, Marihatag & San<br>Miguel, Surigao del Sur  | Development/<br>Production |
| A Blackstone Energy<br>Corp.   | 93      | 2 February 1989                          | Lalat, Zamboanga Sibugay  | Development/<br>Production |
| Batan Coal<br>Resources Corp.  | 104     | 14 May 1991                              | Bgy. Liguan, Batan Island,<br>Rapu-rapu, Albay  | Development/<br>Production |
| D. M. Wenceslao and<br>Associates, Inc.  | 116     | 24 April 1996                            | Baculud, Amulong,<br>Gattaran & Iguig, Cagayan  | Development/<br>Production |
| PNOC-Exploration<br>Corporation  | 122     | 22 September 2003                        | Cauayan, Isabela  | Development/<br>Production |
| D. M. Wenceslao and<br>Associates, Inc.  | 123     | 8 May 1998                               | Baculud & Iguig, Cagayan  | Development/<br>Production |
| Lima Coal<br>Development<br>Corporation  | 125     | 29 May 2001                              | Batan Island, Rapu-rapu,<br>Albay   | Development/<br>Production |
| Daguma Agro<br>Minerals Inc.   | 126     | 19 November 2002                         | South Cotabato & Sultan<br>Kudarat  | Development/<br>Production |
| Smart Mining and Resources Development Corp. (Formerly Bislig Ventures Construction and Development Corp.) | 127     | 5 May 2003                               | Bislig, Surigao del Sur   | Development/<br>Production |
| Samaju Corporation   | 128     | 2 September 2003                         | Bilbao, Batan Island,<br>Rapu-Rapu, Albay   | Development/<br>Production |
| Samaju Corporation   | 129     | 4 February 2005                          | Bagaobawan, Batan<br>Island, Rapu-Rapu, Albay   | Development/<br>Production |

PH-EITI Report

| Name of company  | COC no. | Date of COC awarded - date of expiration | Location  | Type of COC                |
|--|---------|--|---|----------------------------|
| Grace Coal Mining<br>and Development,<br>Inc. (Formerly<br>Brixton Mining) | 130     | 23 February 2005                         | Diplahan and Buug,<br>Zamboanga Sibugay                             | Development/<br>Production |
| Forum Cebu Coal<br>Corp.   | 131     | 23 February 2005                         | Dalaguete, Naga, Cebu   | Development/<br>Production |
| First Asian<br>Resources Mining<br>Corp.                                   | 132     | 23 February 2005                         | Balamban, Cebu  | Development/<br>Production |
| Sultan Energy Phil.<br>Corp.   | 134     | 23 February 2005                         | Sultan Kudarat & South<br>Cotabato                                  | Development/<br>Production |
| SKI Construction<br>Group, Inc.  | 135     | 26 May 2005                              | Cahumayan, Portland &<br>Dungga, Danao City, Cebu                   | Development/<br>Production |
| Batan Coal<br>Resources Corp.  | 137     | 26 May 2005                              | Bgy. Dapdap, Batan<br>Island, Rapu-Rapu, Albay                      | Development/<br>Production |
| Bonanza Energy<br>Resources, Inc.  | 138     | 26 May 2005                              | Maitum, Sarangani<br>Province and Ned, Lake<br>Sebu, South Cotabato | Development/<br>Production |
| Visayas Multi-<br>Minerals Mining and<br>Trading Corporation               | 142     | 5 July 2005                              | Toledo, Cebu  | Development/<br>Production |
| Great Wall Mining<br>and Power<br>Corporation                              | 145     | 17 November 2006                         | San Miguel, Surigao del<br>Sur and                                  | Development/<br>Production |
| Abacus Coal<br>Exploration and<br>Development Corp.                        | 148     | 10 January 2007                          | Tandag, Surigao del Sur   | Development/<br>Production |
| IL Rey'c Coal Mining Exploration Corp.                                     | 149     | 28 August 2008                           | Danao, Cebu City  | Development/<br>Production |
| BBB Mining and Energy Corp.  | 173     | 14 December 2011                         | Asturias, Carmen and<br>Danao City, Cebu                            | Development/<br>Production |

Source: DOE

## C. Registration of licenses

The term 'license' refers to any license, lease, title, permit, or concession by which the government confers on a company(ies) or individual(s) the right(s) to explore or exploit oil, gas and/or mineral resources<sup>10</sup>. The first PH-EITI report contains an extensive discussion of the licensing processes in the country. A condensed version with updated information is provided below.<sup>11</sup>

The websites of DOE and MGB include additional information on licensing at www.doe.gov.ph and www.mgb.gov.ph, respectively.

#### Licensing system for the extractive industry

Licensing systems, including types of agreements, permits, and specific requirements, for oil and gas, mining and coal are comprehensively discussed in the first and second PH-EITI reports. There were no significant changes in the requirements in 2014. An outline of the significant points in the licensing process for each of the industry is presented in Table 22.

<sup>&</sup>lt;sup>10</sup> EITI Standard 2016, Section 2.3

<sup>11</sup> The websites of DOE (www.doe.gov.ph) and MGB (www.mgb.gov.ph) include additional information on the licensing process.

Table 22. Summary of licensing processes

|  | Oil and gas/Coal  |   | Mining   |  |
|--|---|---|--|--|
| System of<br>awarding<br>contracts                     | PECR, the most recent of which  | is PECR5  | Integrated Mining Tenements Statistics<br>Report (MTSR)  |  |
| Department/<br>agency<br>responsible for<br>the system | DOE through REC   |   | DENR through the Mining Tenements<br>Division of MGB   |  |
| Documentation requirements                             | Legal documentation     Work program documentation  | ion   | <ul><li>Technical documentation</li><li>Financial documentation</li></ul>  |  |
| Criteria   | Legal qualification - Pass<br>or Fail*     Work Program - 40%                                 | <ul> <li>Technical<br/>qualification -<br/>20%</li> <li>Financial<br/>qualification -<br/>40%</li> </ul>  | Legal qualification - per requirements of RA No. 7942 and its IRR     Work program - mandatory requirements     Technical qualification - capacity/track records in mining operations and environmental management     Financial qualification - financial |  |
|  | Pass  | Fail  | capability and stability to undertake the program  |  |
|  | Business existence     Business type     Business jurisdiction     Payment of application fee | <ul> <li>Incomplete<br/>documentation</li> <li>Invalid<br/>documents</li> <li>Submission<br/>beyond deadline</li> <li>Non-payment of<br/>application fee</li> </ul> | Payment of required fees   |  |
| Timeline   | Oil and gas   |   | Varies based on the type of permit applied.  Normally, it takes six months to approve/   |  |
|  | Status/stage  | Average<br>timeline   | disapprove an application based on Section 7 of DAO 2012-7.  |  |
|  | Launching of PECR   | 1 day   |  |  |
|  | Pre-submission conference   | 1 week from launching   |  |  |
|  | PECR application submission   | 1 month   |  |  |
|  | Review of PECR applications   | 2 months from<br>last day of<br>submission of<br>application  |  |  |
|  | Endorsement of winning applicants   | The winning applicant has 7 days from receipt of the Notice of Award to pay the processing fee.   |  |  |
|  | Coal  |   |  |  |
|  | Status/stage  | Average timeline  |  |  |
|  | Publication date  | 1 day   |  |  |
|  | Deadline for submission of application  | 2 months<br>from date of<br>publication   |  |  |
|  | Evaluation of documents and endorsements to the Secretary                                     | 25 days after deadline of submission  |  |  |
|  | Approval of the secretary   | 5 days after<br>endorsement by<br>REC   |  |  |

PH-EITI Report

|   | Oil and gas/Coal  | Mining   |
|---|---|--|
| Approval of service and operating contracts | DOE Secretary based on winning applicants endorsed by the REC | President, DENR Secretary or Regional Directors depending on the type permit acquired. |

#### A. Mining

#### 1. Areas open and closed to mining

The Philippine Mining Act of 1995 and its IRRs enumerate the areas that are open and not open to mining applications. A more comprehensive list of areas closed to mining, also called No-Go Zones, is provided under EO No. 79 (2012).

2. Types of agreements, permits, and their specific requirements

The requirements and procedures for obtaining the mine permits and agreements slightly vary depending on the type of permit or agreement applied for, whether EP, mineral agreement (MPSA, JVA or CA), or FTAA. Detailed information on the specific requirements may be found in the first PH-EITI report.

#### 3. Procedure for approval

The procedure of approval for the different mining permits is summarized by the figures below.

Figure 11. Approval procedure for EPs

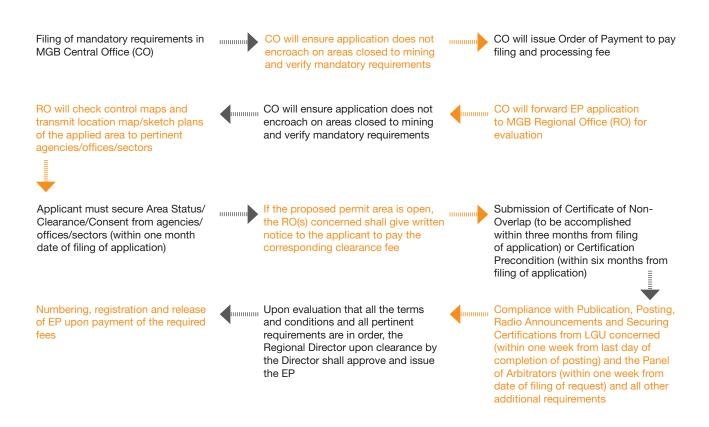


Figure 12. Approval procedure for mineral agreements

RO will check control maps and Applicant must secure Area Status/ Filing of mandatory requirements in ..... transmit location map/sketch plans of Clearance/Consent from agencies/ MGB CO the applied area to pertinent agencies/ offices/sectors offices/sectors Compliance with Publication, Posting, Submission of Certificate of If the proposed permit area is open, Radio Announcements and Securing Non-Overlap or Certificate of the RO(s) concerned shall give them written notice to the applicant to pay Certifications from LGU concerned Precondition (withinone week from last day of the corresponding clearance fee completion of posting) and the Panel of Arbitrators (within one week from date of filing of request) and all other additional requirements Upon evaluation that all the terms The Director shall endorse the The Secretary approves the mineral .... and conditions and all pertinent agreements application to the Secretary for requirements are in order, the consideration or approval Regional Director shall forward the same to the Director Numbering, registration and release of mineral agreements upon payment of the required fees Figure 13. Approval procedure for FTAAs CO will ensure application does not CO will issue Order of Payment to Filing of mandatory requirements in encorach on areas closed to mining pay filing and processing fee MGB CO and verify mandatory requirements Applicant must secure Area Status/ RO will check control maps and CO will forward the FTAA application transmit location map/sketch plans to MGB RO for evaluation Clearance/Consent from agencies/ offices/sectors (within one month of the applied area to pertinent from date of filing of application) agencies/offices/sectors If the proposed areas is open, the Compliance with Publication, Submission of Certificate or ..... RO(s) concerned shall give written Posting, Radio Announcements and Non-Overlap (to be accomplished notice to the applicant to pay the within three months from filing Securing Certifications from LGU concerned (within one week from corresponding clearance fee of application) or Certification last day of completion of posting) Precondition (within six months from and the Panel of Arbitrators (within filing of application) one week from date of filing of request) and all other additional requirements ..... Endorsement of Director to the Evaluation by the negotiating Evaluation by RO and endorsement panel and recommendation to the negotiating panel to Director Secretary Secretary recommends the FTAA for Approval by the President Numbering, registration and release the President's approval of FTAA upon payment of the required fees

Figure 14. Approval procedure for non-metallic mining permits

PMRB or RO will transmit location Applicant must secure Area Status/ Filing of mandatroy requirements to .... map/sketch plans of applied area to Clearance/Consent from agencies/ MGB RO or PMRB pertinent agencies/offices/sector offices/sector If the proposed permit is open for Within 15 working days from receipt Within 15 working days from receipt of necessary clearances, RO or PMRB mining applications, the RO or of the permit applicaiton, the RO or shall cause the compliance to posting PMRB concerned shall give written PMRB concerned shall check in the notice to the applicant to pay the requirements (two consecutive weeks) control maps if the area is free/open corresponding clearance fee for mining application and advise the applicant Upon evaluation that all terms Any adverse claim, protest or Panel of Arbitrators shall issue a oppositions shall be filed directly with and conditions and all pertinent certification within five working days the RO or PMRB concerned within 30 requiremetns are in order, the from date of finality of resolution Regional MGB Director or PMRB shall days from the last day of posting approve and issue the permit

Numbering, registration and release of permit upon payment of the required fees

#### B. Oil and gas

1. Types of agreements, permits, and their specific requirements

License requirements include the following:

- · A joint venture agreement
- · Legal, technical, and financial documents
- A non-refundable application fee of PH₱200,000 (approx. US\$4,735) per area
- An information sheet showing a summary of the application, work program documentation, geological and geophysical evaluation of the contract area applied for, and the economics and development concepts for possible petroleum discoveries.

Detailed information on the specific requirements can be found in the first PH-EITI report.

#### 2. Procedure for approval

The procedure of approval for DOE licenses and for petroleum service contracts is summarized by the figures below:

Submission of bid proposal

Payment of application fee

Deposit of bid proposal

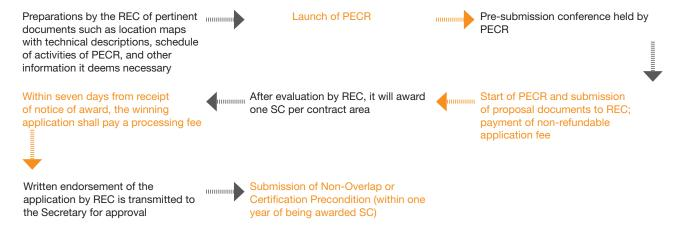
Stamped received by the DOE Records Division

REC Secretariat to Issue order of payment

Treasury to issue official receipt to the proponent PHP200,000 per area

Note: To be facilitated by Energy Resource Development Bureau – Office of the Directory/Petroleum Resources Development Division

Figure 16. Petroleum service contract approval process



#### C. Coal

1. Types of agreements, permits, and their specific requirements

PECR requirements include PECR documents which contain a description of available data and the prospect of coal resources in each area including, among others:

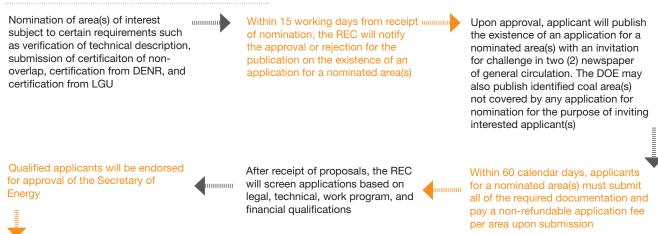
- a. Location map and technical description of the areas being offered during the PECR
- b. Schedule of activities for the PECR
- c. Such other information as the REC may deem appropriate

Detailed information on the specific requirements can be found in the first PH-EITI report.

### 2. Procedure for approval

The same procedures for review and evaluation are observed by the REC and DOE for petroleum and coal resources. The procedure for the approval of coal operating service contracts is summarized by the figure below.

Figure 17. Coal operating contract approval process



Review and approval of the Secretary

57

#### Reference to publicly available register and cadaster systems

Information on licenses and license holders are found on the websites of MGB and DOE.

Mining licenses and license holders can be found in www.mgb.gov.ph/2015-05-13-01-44-56/2015-05-13-01-46-18/2015-06-03-03-42-49. In this link, the following information are provided by the MGB:

- List of approved mining permits and contracts (including MPSAs, FTAAs, MPPs, Industrial Sand and Gravel Permits (ISAG/IPs), EPs, and lease contracts). The lists are updated monthly.
- List of applications for MPSAs, ISAG/IPs, EPs, and FTAAs
- List of mining applications in regional offices
- Mining tenement maps per region

Coordinates of the licensed areas were lifted from the signed contracts and are presented in Annex L. The contracts are also accessible at contracts.ph-eiti.org.

DOE is currently developing the Energy Data Center of the Philippines (EDCP) online inquiry site, a virtual storage facility for energy data and information involving energy exploration and development in the Philippines. The EDCP includes information on DOE licenses and license holders.<sup>12</sup>

In the meantime, the DOE's EDCP is a storage facility for data and information generated and used by both the government and private sectors involved in energy exploration and development in the Philippines. The center has more than 120,000 analog and about 15,000 digital data holdings.

The DOE website includes information on the list of petroleum service contracts and list of existing coal operating contract holders. The list of petroleum service contracts<sup>13</sup> includes the service contract no., name of the contractor, effective date, expiration date and location, while the list of existing coal operating contract holders<sup>14</sup> includes the name of the contract holder, date of COC award and expiration, location of COC area and type of COC.

As with the MGB, coordinates of the service contracts were lifted from the signed contracts and are presented in Annex M. The contracts are accessible at contract, ph-eiti.org.

#### **D.** Contracts

Extractive contracts in the Philippines contain standard provisions that specify the obligations of the parties, terms and conditions, and any additional privileges. The first PH-EITI report provided a detailed discussion on the national government's policy on the disclosure of contracts and licenses that governs the exploitation of oil, gas, and minerals.

In 2015, PH-EITI launched an open database of mining, oil and gas contracts in the Philippines, where contracts of all companies participating in the Philippine EITI process are disclosed. These contracts and their supporting documents may be accessed at contracts.ph-eiti.org.

Refer to https://www.doe.gov.ph/energy-data-center-philippines-edcp for further details.

<sup>&</sup>lt;sup>13</sup> Refer to https://www.doe.gov.ph/energy-resources/2017-list-petroleum-service-contract-operators for the list.

 $<sup>^{\</sup>rm 14}$  Refer to https://www.doe.gov.ph/coal-operating-contract-holders?q=energy-resources/coc for the list.

The contracts and production sharing agreements granted by/entered into by the government for the exploration of mineral, petroleum and coal resources have been discussed thoroughly in the previous sections. Full text of these contracts are provided in Annexes N to P.

#### Contracts with Indigenous Peoples

Companies operating in ancestral domains have additional obligations to IP communities within their area of operations. Among the additional obligations are the payment of IP royalties and observance of procedures to obtain the IPs' free and prior informed consent to ensure that the IPs in the area have been sufficiently consulted and have consented to the conduct of extractive activities within their ancestral domain. These obligations are documented in the memorandum of agreement signed and agreed with the different ICCs/IPs.

Of the 28 large-scale metallic mining companies covered by this report, 15 are operating within the ancestral lands of IPs. Refer to the table below for the list of the companies operating in ancestral domains as of December 2015 and 2016.

Table 23. List of mining companies operating within ancestral domains covered in Chapter 2 of this Report as of December 2015 and 2016

| Region | IP                 | Company  |
|--------|--------------------|--|
| CAR    | Ibaloi/Kankana-ey  | Philex Mining Corporation  |
| IV-B   | Palaw'an           | Rio Tuba Nickel Mining Corp.   |
| IV-B   | Tagbanua/Palawano  | Citinickel Mines & Development Corporation   |
| IV-B   | Tagbanua           | Berong Nickel Corporation  |
| IX     | Subanon            | TVI Resource Development Philippines, Inc.   |
| IX     | Mansaka            | Apex Mining Company  |
| XIII   | Mamanwa            | Taganito Mining Corporation  |
| XIII   | Manobo             | Philsaga Mining Corp.  |
| XIII   | Mamanwa and Manobo | SR Metals, Inc.  |
| XIII   | Mamanwa and Manobo | TVI Resource Development Philippines, Inc. (Contractor: Minimax Mineral Exploration Corporation) |
| XIII   | Mamanwa and Manobo | Marcventures Mining and Development Corp.  |
| XIII   | Manobo             | Carrascal Nickel Corporation   |
| XIII   | Mamanwa            | Adnama Mining Resources, Incorporated (Assignor: Oriental Synergy Mining Corp.)                  |
| XIII   | Mamanwa            | Platinum Group Metals Corporation (Contractor: Surigao Integrated Resources Corporation)         |
| XIII   | Mamanwa            | Greenstone Resources Corporation   |

Source: NCIP

The relevant IP processes, including the Free Prior and Consent (FPIC) concept, have been described in the first PH-EITI report, while updates are included in detail in Section V, *Others*, of this chapter under 'Procedures as to and treatment of extractive operations in ancestral domains'.

# E. Beneficial ownership

The third PH-EITI report discusses the challenges faced by the Philippines in terms of implementing a beneficial ownership register because of the requirements of the EITI standards and the constraints resulting from the Data Privacy Act of 2012.

As a response, the MSG developed a roadmap that would address the definition of beneficial ownership, the threshold or percentage of ownership to be considered material, and the disclosure of information on beneficial ownership in future PH-EITI reports.

Pursuant to the roadmap, the MSG commissioned a study by Dr. Joseph Emmanuel Angeles of the University of the Philippines College of Law and Angeles University Foundation School of Law, entitled "PH-EITI Study Re: Beneficial Ownership/Politically Exposed Persons," to identify potential legal and institutional barriers for disclosing beneficial owners and politically exposed persons (PEP) and to review existing definitions and policies related to beneficial ownership and PEP disclosures, including current government procedures for reporting beneficial owners.

The study began with review of the domestic laws and international treaties that are relevant to beneficial ownership, including the 1987 Constitution of the Philippines, the Data Privacy Act of 2012 and the standards set by the Financial Action Task Force (FATF), among others. The study then proceeded with an analysis of beneficial ownership and PEPs in the Philippine context, itemizing the limitations arising from the Data Privacy Act, mandates of the Philippine Corporation Code, reportorial requirements of the Securities Regulation Code, definition of beneficial ownership and PEP in the context of the Anti-Money Laundering Act of 2001, and the requirements of the Civil Service Law for public officials or employees to disclose assets, liabilities and personal data.

The proposed definition of beneficial ownership and the proposed materiality threshold resulting from the study were presented to the MSG during the 46th MSG meeting held on 12 October 2017. The MSG has then decided, for the purpose of the EITI Report, to follow the definition of beneficial ownership as prescribed in the Implementing Rules and Regulations of the Securities Regulation Code (SRC):

Beneficial owner or beneficial ownership means any person who, directly or indirectly, through any contract, arrangement, understanding, relationship or otherwise, has or shares voting power (which includes the power to vote or direct the voting of such security) and/or investment returns or power (which includes the power to dispose of, or direct the disposition of such security); provided, that a person shall be deemed to have an indirect beneficial ownership interest in any security which is:

- 1. held by members of his immediate family sharing the same household;
- 2. held by a partnership in which he is a general partner;
- 3. held by a corporation in which he is a controlling shareholder; or
- 4. subject to any contract, arrangement or understanding which gives him voting power or investment power with respect to such securities; provided, that the following persons or institutions shall not be deemed to be beneficial owners of securities held by them for the benefit of third parties or in customer or fiduciary accounts in the ordinary course of business, as long as such shares were acquired by such persons or institutions without the definite and/or clear intention of effecting a change or influencing the control of the Issuer:
  - a. A broker dealer;
  - b. An investment house registered under the Investment Houses Law;
  - c. A bank authorized to operate by the Bangko Sentral ng Pilipinas ("BSP");

- d. A duly-registered insurance company;
- e. An investment company registered under the Investment Company Act;
- f. A pension plan registered with and regulated by the Bureau of Internal Revenue, Insurance Commission or any other regulatory authority; and
- g. An entity whose members are the persons specified above.

All securities of the same class that are beneficially owned by a person, regardless of the form of the beneficial ownership, shall be aggregated in calculating the number of shares that shall be considered as beneficially owned by such person.

A person shall be deemed to be the beneficial owner of a security if that person has the right to acquire beneficial ownership within thirty (30) days from the exercise of any option, warrant or right, or conversion of any security; or pursuant to the power to revoke a trust, discretionary account or similar arrangement; or pursuant to the automatic termination of a trust, discretionary account or similar arrangement.

However, given the obligations and penalties imposed by the Data Privacy Act, the consultant also proposed amendments to the beneficial ownership roadmap to include obtaining advisory opinion from the National Privacy Commission (NPC) regarding beneficial ownership data and the PEP list and encouraging pertinent government agencies to amend reportorial requirements for beneficial ownership and PEP requirements and to digitize databases and enter into data sharing agreements also for beneficial ownership and PEP reporting.

The full text of the study can be found in Annex R. The revised beneficial ownership roadmap is also in Annex S.

# F. State participation in the extractive industries

#### Legal framework

State-owned enterprises in the Philippines come in the form of government-owned and controlled corporations (GOCCs). As defined by Section 2 of Executive Order No. 292, GOCC refers to any agency organized as a stock or non-stock corporation vested with functions relating to public needs whether governmental or proprietary in nature, and owned by the government of the Philippines directly or through its instrumentalities either wholly, or where applicable in the case of stock corporations, to the extent of at least 51% of its outstanding capital stock.

A more detailed discussion on GOCCs can be found in the second PH-EITI report, including information on the prevailing rules and practices covering the financial relationship between the government and these GOCCs.

GOCCs in the extractive sector are the PNOC Exploration Corp. (PNOC EC) and the Philippine Mining Development Corp. (PMDC).

Table 24. Contractual and fiscal information on GOCCs in the extractive industries in 2015 and 2016

|   | PNOC EC                            | PMDC                              |
|---|------------------------------------|-----------------------------------|
| Payments made to the government                                 | 2015 - PH <del>P</del> 714,939,914 | 2015 - PH <del>P</del> 28,712,254 |
|   | 2016 - PH <del>P</del> 673,180,904 | 2016 - PH <del>P</del> 23,241,420 |
| Contract or arrangement involving exchange of goods or services | None                               | None                              |

|  | PNOC EC   | PMDC  |  |  |
|--|---|---|--|--|
| Transfer of funds, earnings, reinvestment, and third party financing   | Other than the transfer of funds through are no other fund arrangements with the  |   |  |  |
| Terms attached to equity stake, including level of responsibility to cover expenses at various phases of the project cycle | PNOC EC covers expenses up to the extent of its equity share/ interest in the service contracts or depending on the agreement with partners where the latter may cover all expenses up to a certain phase of operations. Refer to Table 15 for the details of equity share of PNOC EC in petroleum service contracts. | All expenses for the projects are covered by the partner firms (i.e., mining companies) of PMDC.  |  |  |
| Source of revenue  | Malampaya Project and other operating service contracts   | Commitment fees and royalty fees  |  |  |
| Required dividends to be remitted  | • At least 50% of its annual net earning  | S   |  |  |
| to the government  | Other earnings are utilized for the day- to-day operations  |   |  |  |
| Actual dividend declaration in 2015 and 2016   | In 2015, PNOC EC declared dividends of PHP1.5bn arising from its 2014 operations, of which PHP750m was remitted directly to the BTr.  | PMDC declared dividends amounting PHP3.2m and PHP20.1m in 2015 and 2016, respectively. These were paid out to the BTr and to stockholders in the respective years of declaration. |  |  |
|  | In 2016, PNOC EC declared dividends amounting to P720m, PHP360m of which was remitted directly to the BTr.  |   |  |  |
|  | The company also declared dividends amounting to PHP520m on 30 January 2017. 50% of the amount was directly remitted to the BTr on 17 February 2017.  |   |  |  |
| Payments made to finance/<br>fund social services, public<br>infrastructure, fuel subsidies and<br>national debt           | Social performance programs provided infrastructure or fuel subsidies.  | to host communities. No public  |  |  |
| Change in ownership  | None  | None  |  |  |
| Loans/borrowings extended from the national government or department agencies  | None  | Loans from National Development<br>Corporation (NDC) amounting to<br>PHP83m and PHP75.7m as of 2015<br>and 2016, respectively.  |  |  |
| Loans or loan guarantees to mining, oil and gas companies operating within the country                                     | None  | None  |  |  |
| Quasi-fiscal expenditures  | There were no quasi-fiscal expenditures   | s or activities in 2015 and 2016.   |  |  |
|  |   |   |  |  |

#### **PNOC EC**

The Philippine Government, through PNOC EC, owns a 10% stake in the upstream component of SC 38, the Malampaya Gas Project.

PNOC EC, under PD No. 334 dated 9 November 1973, was incorporated on 20 April 1976 and is mandated by the government through the DOE to take the lead in the exploration, development and production of the country's oil, gas and coal resources.

PNOC EC has a contributed capital of PH₱2.02bn as of 31 December 2014. 99.79% of the total share capital is owned by the PNOC and the remaining 0.21% is owned by public stockholders.

The funds of PNOC EC are derived from its share in the Malampaya Project and other operating service contracts. The company did not secure any loans from the government in 2015 and 2016. It

is also financially independent from the government, receiving neither guarantees nor concessions since its inception. Its financial statements are audited by the COA.

On 17 February 2014, PNOC EC declared cash dividends amounting to PH₱3.007bn arising from its 2013 accumulated earnings. These were subsequently paid out on 5 March 2014.

PNOC EC has operations in natural gas production and in petroleum and coal exploration and development, through its eight SCs and four COCs with the DOE in areas throughout the Philippines.

PNOC EC's natural gas operations are centered on its participating interest in SC 38, or the Malampaya Deepwater Gas-to-Power Project. The Malampaya Gas Project is jointly owned by PNOC EC (10%), SPEX (45%) and Chevron Malampaya LLC (45%) (also referred to as the Consortium). SPEX, being the operator of the Consortium, performs monthly calculation of cost recovery and revenue allocation, after which it disburses the share of PNOC EC and Chevron Malampaya to DOE. The Malampaya Project is the Philippines' largest upstream energy infrastructure project. Commercial gas and condensate production at SC 38 started in January 2002.

Total natural gas offtake in 2016 was 135.45 billion cubic feet (BCF), while in 2015, total offtake was 117.93 BCF. Total condensate sales in 2016 were also higher compared with 2015, at 4.05 million barrels against 3.76 million barrels. Gas sales are expected to further increase in the coming years with the commissioning of the new San Gabriel and Avion gas-fired plants in Batangas.

PNOC EC records its 10% participating interest in the Malampaya Gas Project as part of its net income.

PNOC EC has operating ownership in four of the SCs, namely SC 37 Cagayan Basin, SC 47 Offshore Mindoro, SC 59 West Balacbac, and SC 63 East Sabina. On 10 March 2016, the DOE approved the relinquishment of SC 47 Offshore Mindoro.

PNOC EC is also a non-operating partner in four additional SCs, namely SC 38 Malampaya Gas Project, SC 57 Calamian, SC 58 West Calamian, SC 75 Northwest Palawan, and SC 74 Linacapan (interest acquired in 2015).

#### Interests acquired in 2015

SC 74 is located off Northwest Palawan and was awarded by the DOE to joint bidders Pitkin Petroleum Limited (70%) and Philodrill Corporation (30%) on 13 August 2013. PNOC EC acquired its 5% participating interest from Philodrill on 5 November 2015, upon approval by the DOE, reducing Philodrill's interest in the block to 25%. On 5 April 2016, the DOE approved the transfer of Pitkin Petroleum Limited's interest and operatorship to PXP Energy Corp. (formerly Philex Petroleum).

Details of all existing SCs and the corresponding percentage of PNOC EC ownership are shown in the succeeding table.

Table 25. Equity share of PNOC EC in petroleum service contracts

| Contract area                | PNOC EC ownership/<br>partnership interest | Operator | Acreage (in sq. km.) |
|------------------------------|--|----------|----------------------|
| SC 37, Cagayan Basin         | 100%                                       | PNOC EC  | 360                  |
| SC 38, Malampaya Gas Project | 10%  | SPEX     | 830                  |
| SC 47, Offshore Mindoro*     | 97%  | PNOC EC  | 10,480               |

| Contract area                  | PNOC EC ownership/<br>partnership interest | Operator  | Acreage (in sq. km.) |
|--------------------------------|--|---|----------------------|
| SC 57, Calamian                | 28%  | China National Offshore<br>Oil Company International<br>Limited | 7,200                |
| SC 58, West Calamian           | 50%  | Nido Petroleum Philippines<br>Pty. Ltd.                         | 13,440               |
| SC 59, West Balabac            | 100%                                       | PNOC EC   | 14,760               |
| SC 63, East Sabina             | 50%  | PNOC EC   | 10,560               |
| SC 75, Northwest Palawan Basin | 35%  | PXP Energy Corp.<br>(formerly Philex Petroleum)                 | 6,160                |
| SC 74, Linacapan               | 5%   | PXP Energy Corp.<br>(formerly Philex Petroleum)                 | 4,292                |

Source: PNOC EC

In addition, PNOC EC currently holds five COCs, namely: COC 41 (Malangas), COC 122 (Isabela), COC 184 (Agusan del Sur), COC 185 (Buug-Malangas) and COC 186 (Diplahan-Imelda). PNOC EC hold 100% stake in all of its COCs.

PNOC EC interests in coal production previously included COC 141 within the municipality of Benito Soliven, Isabela. On 5 November 2015, PNOC EC received a letter from the DOE cancelling the COC with a corresponding penalty. PNOC EC responded to the letter requesting for reconsideration since the non-fulfillment of work obligations was due to resistance from the host LGU and community.

Total coal production from COC 41 amounted to 56.37 thousand metric tons and 56.15 thousand metric tons for 2015 and 2016, respectively. These come directly from the production of small-scale coal miners. Further, the related direct sales volume was registered at 135.55 thousand metric tons in 2015 and 62.69 thousand metric tons in 2016. The significant decline in sales from 2015 to 2016 was mainly attributed by the company to the continued price drop of imported coal and new traders in the market.

As part of its coal business, the company also trades coal from other sources through its coal terminal located in Malangas (in Zamboanga Sibugay). PNOC EC closed its coal terminals in Manila, Batangas and Cebu in 2015 as part of the company's efficiency improvement program and as approved by the Governance Commission on GOCCs.

Aside from the coal business, PNOC EC is also mandated by the DOE to develop Compressed Natural Gas (CNG) stations. The project aims to develop and operate CNG stations and distribution infrastructures to cater to public utility vehicles.

PNOC EC is also engaged in international oil trading, supplying petroleum products to other countries. In 2015, PNOC EC delivered a total of 356.85 thousand metric tons of petroleum products to Bangladesh Petroleum Corporation. Sales in 2016 dipped to 163.4 thousand metric tons due to lower demand.

PNOC EC likewise owns and operates a private commercial port, the Energy Supply Base, in Mabini, Batangas which provides berthing, cargo handling, storage and warehousing facilities to its customers. Revenue from this port amounted to PH₱265.17m and PH₱232.38m in 2015 and 2016, respectively.

PNOC EC neither requests nor requires the exchange of goods or services with its joint venture partners.

While not mandated by law to provide social services, whether on a national level or to the host communities, PNOC EC conducts social performance programs to the host communities of its existing contracts. It did not participate in any public infrastructure works or fuel subsidies in 2015 and 2016. Instead, the projects initiated by PNOC EC were intended to provide sustainable benefits to the host communities and promote a partnership between the company and the stakeholders in addressing possible issues ensuing from its operations.

A summary of the company's CSR activities for 2015 and 2016 are as follows:

Table 26. PNOC EC CSR activities in 2015 and 2016

| Area/location     | Social program   |
|-------------------|--|
| 2015              |  |
| Zamboanga Sibugay | Livelihood programs on swine fattening, goat husbandry, food processing and dressmaking  |
| Cebu              | Livelihood program on general merchandising  |
|                   | Medical mission in the third quarter of 2015   |
| Isabela           | Information, Education, and Communications (IEC) campaign for the area affected by its SC 37 Project   |
| 2016              |  |
| Zamboanga Sibugay | Dressmaking and food processing projects   |
| Isabela           | Skills development project for members of Isabela Green Ladies Association   |
|                   | "Kaagapay Para sa Karunungan," a scholarship program for high-school and college students  |
|                   | Participation in the Department of Education's Brigada Eskwela initiative, through assistance in classroom renovations and donation of electric fans                   |
|                   | Planting of 1,150 seedlings of narra, kamagong (velvet apple), guyabano and jackfruit within the area of the host communities of COC 122 and 1,000 seedlings in SC 37. |
| Batangas          | Participation in the Department of Education's Brigada Eskwela initiative, through assistance in classroom renovations and donation of school supplies                 |
|                   | Medical mission  |

Source: Annual reports of PNOC EC for 2015 and 2016

#### **PMDC**

PMDC was registered with the SEC in 2003 pursuant to a Memorandum of the President of the Philippines and is a wholly-owned GOCC. PMDC was organized primarily to undertake the development, promotion and management of various mining projects classified into Mineral Reservations, Privatization Management Office Assets, and Cancelled Tenements. The nature of these mining projects was discussed in detail in the first PH-EITI report.

Pursuant to DENR Administrative Order No. 2003-38 and by virtue of a Memorandum of Agreement between and among the DENR, PMDC and NRDC, PMDC was designated as the implementing arm of the DENR in undertaking the mining and mineral processing operations in the 8,100-hectare Diwalwal Mineral Reservation located in the municipality of Monkayo, Compostela Valley Province. The company was created for the purpose of, among others, addressing the environmental, health, social and economic well-being of the occupants of the area, and to rationalize the mining and mineral processing operations in the reservation for greater efficiency, and to provide for adequate environmental protection and mine rehabilitation measures.

PMDC monitors and supervises the conduct of the evaluation and later development and operations of the partner operators by way of required submissions of technical and financial reports, augmented from time to time by periodic visits by PMDC project officers and staff. The monitoring activity is a continuing effort by the PMDC technical staff on the activities of the partner operators, as required per contract as well as International Standards Organization (ISO) quality procedures. From 2010 onwards, PMDC's corporate efforts were on the continuation of the offering and awards of the mineral tenements transferred by the DENR-MGB, the enhancement of its business model, and refinement of the EO 79, guiding the nation's exploitation of its mineral resources.

As of 31 December 2015 and 2016, PMDC had authorized and paid up capital of PH₱125m, 44% of which is held by the DENR-Natural Resources Development Corporation (NRDC), 36% from the PNOC EC, and 20% from the National Development Corporation (NDC). PMDC has neither divested nor changed its equity standing since its setup in 2003.

PMDC primarily derives its revenues from commitment and royalty fees. Commitment fees from the awarded mining tenements represent payment for the privilege to explore/study the potential of the mineral area and account for less than 1% of its total revenue in 2015. For 2016, the company earned zero commitment fees from mining tenements.

For 2015, commitment fees earned were received from Filipinas System, Inc., a project operator. The rest of the company's revenue is earned from royalties from the Dinagat Nickel-Chromite Project. There were no royalty fees earned from PMDC's other projects as these are still in the exploration stage.

Table 27. PMDC revenues in 2015 and 2016

| Source of revenues                                 | 2016 |               | 2015                        |
|--|------|---------------|-----------------------------|
| Royalty Fees - Dinagat Nickel and Chromite Project |      | PH₱50,472,089 | PH <del>P</del> 109,914,800 |
| Commitment Fees - Mining Tenements                 |      | -             | 1,288,000                   |

Source: PMDC

A detailed discussion on the processes on projects, permits and fees of PMDC are included in the second PH-EITI report.

Similar to PNOC EC, PMDC is financially independent from the government and its financial statements are audited by the COA. PMDC, though, has an outstanding loan from NDC, another GOCC.

The loans were used to fund the PMDC's exploration drilling program. PMDC had intended to settle the loans on the presumption of the successful bidding out and receipt of expectedly significant commitment fees from the planned awards of the North Davao Mining project and royalty shares from the attainment of large tonnage chromite and lateritic nickel ore shipments of the Dinagat Nickel Chromite Project. As these revenue generating efforts were not realized as expected, PMDC was not able to realize the amount needed for settlement of the loans. Subsequently, both PMDC and NDC, on a presentation to NDC Board on 28 May 2013, collectively agreed to revise the said loan agreements.

The amount payable to NDC is composed of two PH₱25m loans granted in August 2005 and November 2006, respectively. On 28 May 2013, PMDC and NDC management agreed on the revision of the two loan agreements, such that the principal of PHP50 million and the interest (PH₱47.77m composed of interest as of 31 December 2013) are consolidated in a total of PH₱97.77m as basis of the total settlement. This amount will be paid over a period of ten years with revised fixed monthly payments of PH₱1.4m with 12% annual interest rate. The payments commenced on July 2013 and will continue until June 2023. Subsequent to the settlement of the revised loan of PH₱97.77m, PMDC will settle the accrued penalties on the original loans amounting to PH₱54.61m, with fixed monthly payments of PH₱1.4m from July 2023 to June 2026.

Payments made by PMDC in 2015 and 2016 were in accordance with the agreed loan repayment schedule, paying PH₱16.83m per year in 2015 and 2016.

PMDC had no additional projects in 2015 and 2016. Of its 28 awarded projects, two are under operational stage: the Dinagat Nickel Chromite Parcel 1 (Loreto) and Parcel 2B (Basilisa area), while the remaining 24 projects are in active exploration status and two projects are having technical issues and are under litigation.

Table 28. Summary of PMDC projects for 2015 and 2016

| No | Project   | Commodity   | Location                                    | Operator  | Stage of mining   | Project status as of September 2015  |
|----|-----------|---|---|---|---|--|
| 1  | Hernani   | Chromite  | Gen.<br>MacArthur,<br>Eastern<br>Samar      | Masada<br>Resources &<br>Mining Corp.<br>(MRMC)                   | Exploration   | Operator is still in the process of completing the requirements for filing the Declaration of Mining Project Feasibility (DMPF) of the project. PMDC has recently reviewed the submitted Feasibility Study, and revisions have been recommended.     |
|    |           |   |   |   |   | Operator is still in negotiations with the LGU in order to secure endorsement of the project. The said endorsement is one of the requirements in the filing of the DMPF.   |
| 2  | Homonhon  | Chromite  | Homonhon,<br>Guiuan,<br>Eastern<br>Samar    | Mt. Sinai<br>Mining<br>Exploration<br>& Devt Corp.<br>(Mt. Sinai) | Exploration   | A Technical Conference/meeting<br>between PMDC, MGB and the Operator<br>regarding the Joint Operating Agreement<br>(JOA) terms will be scheduled as<br>requested by MGB RO No. VIII.   |
| 3  | Magdiwang | Gold  | Magdiwang,<br>Sibuyan<br>Island,<br>Romblon | MRMC  | Exploration   | There are no exploration activities conducted in the area. Exploration activities were hampered by the opposition of the LGU and community to mining activities in the area. Small-scale mining by the local communities persist, on the other hand. |
| 4  | Maydulong | Chromite  | Maydulong,<br>Eastern<br>Samar              | MRMC  | Exploration   | A Technical Conference/meeting<br>between PMDC, MGB and the Operator<br>regarding the JOA terms will be<br>scheduled as requested by MGB RO<br>No. VIII.   |
| 5  | Palawan   | Silica  | Bo. Tagbita,<br>Rizal,<br>Palawan           | Vic-Soc<br>Mining Corp  | Exploration   | Proposed cancellation of the JOA with the Operator is approved by the PMDC Board of Directors. Extra judicial steps are to be taken to finalize the cancellation.  |
| 6  | Pantukan  | Gold  | Pantukan,<br>Compostella<br>Valley          | Mt. Sinai<br>Mining<br>Exploration &<br>Devt Corp.                | Exploration   | On 22 July 2015, a site visit was conducted in the area. No exploration activities in the area were observed.  |
| 7  | Malitbog  | Chromite  | Malitbog,<br>Bukidnon                       | SBG 3A Corp   | Exploration   | No exploration activities in the project area, as an anti-mining resolution is still in effect.  |
| 8  | Rogongon  | Rogongon Copper, Gold Rogongon,<br>Iligan City,<br>Lanao Del<br>Norte | Iligan City,<br>Lanao Del                   | MRMC  | Exploration   | MRMC is continuing with the FPIC process through a series of dialogues and consultations with the IPs.   |
|    |           |   |   |   | MOA signing between MRMC and the IP Community of Rogongon scheduled on 29 November 2014 was postponed due to non-submission of requirements by the Tribal Council of Rogongon. The MOA is currently under review by the NCIP Regional Office No. X. |  |

| No          | Project            | Commodity      | Location  | Operator   | Stage of mining | Project status as of September 2015  |
|-------------|--------------------|----------------|---|--|-----------------|--|
| 9           | San Fernando       | Limestone      | San<br>Fernando,  | Mabuhay Fil<br>Cement                              | Exploration     | Endorsements by the Brgy. Councils of Basak and Tonggo were secured.   |
|             |                    |                | Cebu  |  |                 | Lobbying for the project endorsement by the Municipal LGU of San Fernando is ongoing.  |
| 10          | ltogon             | Gold           | Itogon,<br>Benguet  | CNMC Mining and Development Corp.                  | Exploration     | Proposed cancellation of the JOA with the Operator is approved by the PMDC Board of Directors. Extra judicial steps are to be taken to finalize the cancellation.  |
| 11          | Pina-<br>mungahan  | Limestone      | Toledo and<br>Pinamumga-                                  | Century Peak<br>Corp (CPC)                         | Exploration     | Environmental Compliance Certificate was issued on 31 July 2015.   |
|             |                    |                | han, Cebu   |  |                 | CPC is completing the necessary requirements for the filing of the Declaration of Mining Project Feasibility.  |
| 12          | Toledo             | Copper         | Toledo,<br>Cebu   | T & D Kim<br>Philippines                           | Exploration     | Proposed cancellation of the JOA with the Operator is approved by the PMDC Board of Directors. Extra judicial steps are to be taken to finalize the cancellation.  |
| 13          | Opol Gold          | pol Gold Gold  | Gold Opol,<br>Misamis<br>Oriental                         | imis Mineral                                       | Exploration     | MOA signing between BMRI and the Tribal Council of Nangcaon was signed on 16 October 2014 in order for BMRI to proceed with its exploration activities.  |
|             |                    |                |   |  |                 | Waiting for the endorsement of the NCII Misamis Oriental for the issuance of Certification.  |
|             |                    |                |   |  |                 | Partner/Operator is preparing for the commencement of exploration activities   |
| 14 Paracale | Paracale           | La<br>Pa<br>Ca | Brgy.<br>Labnig,<br>Paracale,<br>Camarines<br>Norte       | BMRI   | Exploration     | An Information, Education, and Communication Campaign (IEC) was held in Brgys. Labnig and Mangkasay in Paracale, Camarines Norte on 1 December 2014.   |
|             |                    |                |   |  |                 | The shares of the three barangays with respect to the CDP fund were clarified, and the barangay councils submitted resolutions stating their proposed projects. BMRI is in the process of negotiating with the landowners with respect to right of way and surface rights. |
| 15          | Lagonoy            | Chromite       | Brgy. Himagtokon & Pina- miga-han, Lagonoy, Camarines Sur | Hua Fu<br>Corporation                              | Exploration     | Proposed cancellation of the JOA with<br>the Operator was approved by the<br>PMDC Board of Directors. Extra judicial<br>steps are to be taken to finalize the<br>cancellation.   |
| 16          | Liloy              | Limestone      | Liloy,<br>Zamboanga<br>del Norte                          | Mt. Sinai<br>Mining<br>Exploration &<br>Devt Corp. | Exploration     | No reported activities by the Partner/<br>Operator.  |
| 17          | Matalom-<br>Maasin | Limestone      | Matalom<br>& Maasin,<br>Leyte                             | Mt. Sinai<br>Mining<br>Exploration &<br>Devt Corp. | Exploration     | No reported activities by the Partner/<br>Operator.  |

| No           | Project                         | Commodity        | Location   | Operator   | Stage of mining                                  | Project status as of September 2015  |
|--------------|---------------------------------|------------------|--|--|--|--|
| 20           | North Davao                     | Copper, Gold     | Maco,<br>Compostella<br>Valley                   | Asia Alliance<br>Mining                              | With technical<br>issues and under<br>litigation | Under litigation, with a preliminary injunction order by the RTC of Pasig Branch 167.  |
| 21           | Batong Buhay                    | Copper, Gold     | Brgy.<br>Balatoc,<br>Pasil,<br>Kalinga           | Carascal<br>Nickel Corp.<br>- Faratuk<br>Mining Inc. | Exploration                                      | Exploration was suspended due to Injunction Order effective 19 September 2013. There are no exploration activities in the area except for Community Development Programs (supervised by Gerry Padua of CNC-Faratuk). A turnover of CNC-Faratuk Ambulance was held on 28 June 2014. |
| Division     | l Minaval Dagam                 |                  |  |  |  | The said Injunction Order is still in effect.  |
| Diwais<br>22 | wal Mineral Reser<br>Upper-Ulip | Copper, Gold     | Brgy.  | Paraiso  | Exploration                                      | Mapping and sampling of small scale  |
|              | Oppor Onp                       | 33ppoi, aoid     | Upper Ulip,<br>Monkayo,<br>Compostella<br>Valley | Consolidated<br>Mining Corp                          | Exploration                                      | mining tunnels are ongoing. PMDC conducted field verification/ assessment in the area in May 2015.   |
| 23           | Higanteng<br>Bato               | Copper, Gold     | Monkayo,<br>Compostella<br>Valley                | Carrascal<br>Nickel Corp.                            | Exploration                                      | Detailed mapping and geochemical sampling was finished at the end of the 1st quarter of 2014. IP magnetic survey was expected to commence within last quarter of 2015.   |
| 24           | Letter V                        | Gold             | Diwalwal<br>Mineral<br>Reservation<br>Area       | Black Stone<br>Mineral<br>Resources<br>Inc.          | Exploration                                      | Exploration activities were hampered by the presence of NPA in the area; Coordination with the LGU and the AFP is ongoing.   |
| 25           | Trima                           | Gold/ Copper     | Monkayo,<br>Compostella<br>Valley                | ICC of<br>Monkayo                                    | With technical issues and under litigation       | PMDC to await the decision of NCIP regarding the agreement between the 4 tribes and FF Cruz & Co.  |
| Dinag        | at Nickel-Chromite              | e Projects       |  |  |  |  |
| 26           | Dinagat Parcel                  | Nickel, Chromite | Brgy.  | AAM-Phil   | Production                                       | Ongoing mining production.   |
|              | 1                               |                  | Panamaon,<br>Loreto,<br>Dinagat<br>Island        | Natural<br>Resources &<br>Devt Corp                  |  | The application for ECC amendment is under the evaluation of the DENR - EMB.   |
| 27           | Dinagat Parcel<br>2A            | Nickel, Chromite | Basilica and<br>Cagdianao,<br>Dinagat<br>Island  | Pacific Nickel<br>Phils. Inc                         | Exploration                                      | Communication with the Chief Geologist of PNP indicates that there is a plan for infill drilling in the area.  |
| 28           | Dinagat Parcel                  | Nickel, Chromite | Basilica and                                     | AAM-Phil   | Production                                       | Ongoing mining production.   |
|              | 2B                              |                  | Cagdianao,<br>Dinagat<br>Island                  | Natural<br>Resources &<br>Devt Corp                  |  | Operator filed its application for the Declaration of Mining Project Feasibility covering the whole project area.  |

Source: PMDC

PMDC has continued to implement its CSR agenda in 2015 and 2016, focusing on supporting the communities affected by its mining operations. Refer to the summary below for the activities and services that the company had provided its neighboring communities in 2015 and 2016.

Table 29. PMDC CSR activities in 2015 and 2016

| Area/location     | Social program   |
|-------------------|--|
| 2015              |  |
| Compostela Valley | Construction of two-classroom one-storey school building at Mt. Diwata   |
|                   | Food assistance support to the local community health center, LGUs, and the soldiers and police officers securing the area   |
|                   | Midwifery services in Mt. Diwata Health Center   |
|                   | Medical and dental services, including provision of medical supplies   |
|                   | Agro-Reforestation Program in relation to the National Greening Program within the Lake Leonard Watershed and Maco   |
| Dinagat Islands   | Construction of school building  |
|                   | Potable water system project   |
|                   | Provision of medical supplies  |
|                   | Agro-Reforestation Program in relation to the National Greening Program within the Diwalwal Project  |
| Kalinga           | Provision of medical supplies  |
|                   |  |
| 2016              |  |
| Compostela Valley | Medical Mission Activity, providing medicines and food assistance to the communities   |
|                   | Distribution of school supplies to pupils and teachers   |
|                   | Support of 'Brigada Eskwela' and of the Nutrition Month celebration in Mt. Diwata High School  |
|                   | Seminar on "Plantation Establishment and on Care, Maintenance, and Protection," facilitated by the Municipal Agriculture of Monkayo and the Community Environment and Natural Resources Office (CENRO) |
|                   | Basic Jewelry-Making Seminar, a livelihood skills-enhancement activity for the out-of-school youth and unemployed women of the Municipality of Monkayo.  |
| Dinagat Islands   | Rehabilitation and Expansion of Potable Water System (Level III) (started in November 2015 and completed in 2016)  |

Source: PMDC 2015 and 2016 Annual Reports

# II. Exploration and production

## The impacts of extractive activities on the Philippine economy<sup>1</sup>

This section continues and updates the discussion from the analysis included in the third PH-EITI report, which was based on the 2015 data. The scope of the analysis was expanded to cover the multiplier effects (expenditure and employment multipliers) of the major mining operations. The information used in the succeeding discussions are sourced mainly from the PSA and annual reports submitted by the major mining, oil and gas, and coal companies, comprising approximately 80% - 85% of the total extractive activities in the country. The mining multiplier used to calculate the expanded effect of mining operations (on top of the direct contribution to GDP and taxes and royalties paid) was based on government estimates. It must be thoroughly noted that discussions on mining multiplier focuses solely on mining operations; hence, excluding oil and gas, and coal.

In this report, the activities in the extractive industry are evaluated against the aggregate economic activities in the country, measured in terms of GDP, employment, government taxes, and royalties paid. This is very similar to the 2016 report, but this time, the multiplier impacts of mining activities are included in the estimates and evaluation. It must be emphasized, that the limits of the analysis are defined primarily by the data constraints, which remains an issue in the country.

The analysis is divided into two main sections: i) direct impacts and indirect (and induced) impacts of extractive activities; and ii) a summary and conclusion which distills the information collected and discussed. The first section reports about the direct impacts of the extractive activities on the Philippine economy, in terms of contribution to the country's aggregate income (as measured by the GDP), to the country's exports, and employment level. The extractive industry's contribution to government revenues and the regional economies are also discussed in the first section. Additionally, this portion covers the indirect and induced impacts of the mining industry on the Philippine economy, as measured by the expenditure multiplier effect of the mining firms' expenditures, and the employment multiplier effect of the industry's use of the labor force. Further, a summary of the aggregated efforts of large mining firms to social development in the form of their corporate social responsibility projects and transfer contributions is included in this segment.

The second section provides for the summary and conclusion that will furnish the reader a rundown of the total impact of the extractive industry to the Philippine economy and society, and recommendations for ways forward. This last section should provide the user of this report insights regarding the place of the extractive sector among the industries in the country.

The content of this section is authored by Agustin Arcenas, PhD, Associate Professor, University of the Philippines Diliman, School of Economics. The views or opinions expressed in this section do not necessarily represent those of Isla Lipana & Co., the MSG, and the PH-EITI.

#### Direct impacts on the economy

This section examines the level of activities in the extractive industry, grouped as metallic mining, non-metallic mining, and mining and quarrying. It must be noted that the data presented in the following sections were generated primarily from the PSA and the MGB. The relative economic impacts of these activities are discussed in the succeeding sub-sections.

#### Metals and metallic products

This sub-section examines the data on the performance of metals and metallic products, which is the main driver of the country's mining industry. The discussion is limited to the extracted metals and ores in the country, primarily gold, silver, copper, nickel, zinc, chromite, and iron.

#### **Production**

Production of metals and metallic products was primarily driven by gold, copper, and nickel as indicated in Table 30. From the data, the mining of metallic goods was led by (in terms of volume) nickel, followed by iron ore and copper concentrate. Production volume for nickel steadily increased from 2012 to 2014 and showed a decrease in 2015 from 2014, which further slowed down in 2016. Copper followed a similar path, although the decrease in output started in 2014. Similarly, volume of copper steadily declined from 376 thousand DMT in 2013 to 336 thousand DMT in 2016. These decreases in production outputs could be attributed to the slowdown of China's economy, which is the main driver of nickel and copper demand. In the same period, output of gold increased (albeit slowly) from 15 thousand kg in 2012 to 23 thousand kg in 2016. Production of silver also decreased from 49 thousand kg in 2012 to 23 thousand kg in 2014, although the total output of this metal still manage to register a total increase to 30 thousand kg and 34 thousand kg in 2015 and 2016, respectively.

Table 30. Production volume (in thousand unit) and value (in million PHP) of metallic products

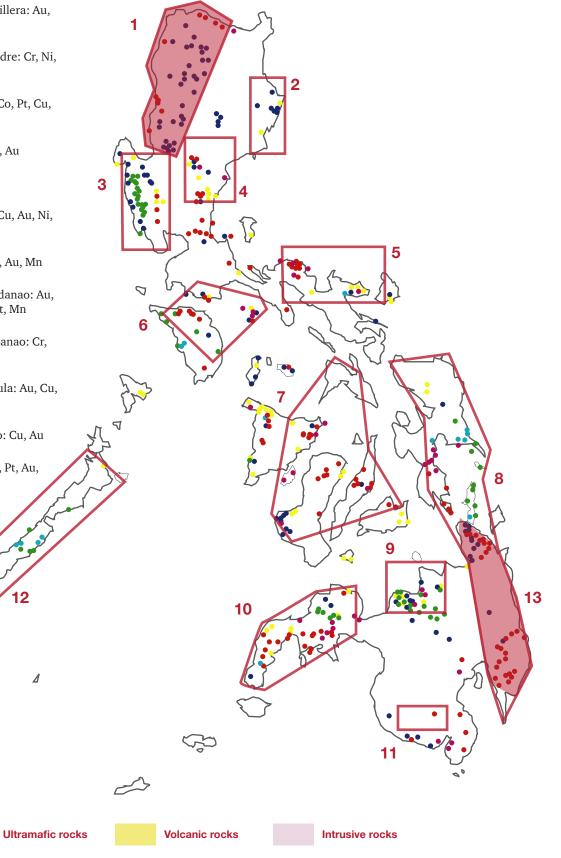
| Dundunt                                  | Unit | 20     | 12     | 20     | 13     | 20     | 14      | 20     | 15      | 20     | 16      |
|--|------|--------|--------|--------|--------|--------|---------|--------|---------|--------|---------|
| Product                                  | used | Volume | Value  | Volume | Value  | Volume | Value   | Volume | Value   | Volume | Value   |
| Gold                                     | KG   | 15     | 32,721 | 17     | 32,441 | 18     | 32,977  | 21     | 34,240  | 23     | 45,522  |
| Silver                                   | KG   | 49     | 1,887  | 40     | 1,332  | 23     | 616     | 30     | 647     | 34     | 941     |
| Copper<br>Concentrate                    | DMT  | 268    | 15,546 | 376    | 22,358 | 349    | 22,758  | 337    | 18,921  | 336    | 17,760  |
| Nickel (Direct<br>Shipping Ore)          | DMT  | 25,134 | 34,875 | 25,489 | 29,552 | 33,574 | 64,793  | 32,567 | 36,733  | 24,653 | 22,463  |
| Nickel Metal<br>Equivalent               | MT   | -      | -      | 287    | -      | 405    | -       | 418    | -       | 296    | -       |
| Mixed Nickel-<br>Cobalt Sulfide          | DMT  | 41     | 11,158 | 46     | 11,469 | 87     | 20,311  | 89     | 17,471  | 79     | 15,852  |
| Nickel Sulfide<br>Metal Equivalent       | MT   | -      | -      | 26     | -      | 51     | -       | 52     | -       | 46     | -       |
| Zinc<br>Concentrate                      | DMT  | 40     | 792    | 37     | 697    |        |         |        |         |        |         |
| Metallurgical<br>Chromite<br>Concentrate | DMT  | 37     | 221    | 26     | 175    | 47     | 337     | 16     | 114     | 26     | 183     |
| Iron Ore                                 | DMT  | 1,148  | 1,837  | 793    | 1,295  | 154    | 455     | 42     | 86      | 7      | 12      |
| Total, Metallic                          |      |        | 99,037 |        | 99,319 |        | 142,247 |        | 108,212 |        | 102,733 |

Source: 2017 Philippine Statistics Yearbook, Philippine Statistics Authority.

Accessed from www.psa.gov.ph on 12 November 2017

#### Potential areas and deposits

- Luzon Central Cordillera: Au, Cu, Fe, Mn
- Northern Sierra Madre: Cr, Ni,
- 3. Zambales - CR, Ni, Co, Pt, Cu,
- Vizcaya-Aurora: Cu, Au 4.
- Bicol: Au, Fe, Cu 5.
- Southern Tagalog: Cu, Au, Ni, 6.
- Central Visayas: Cu, Au, Mn 7.
- Samar-Eastern Mindanao: Au, 8. Cu, Fe, Cr, Ni, Co, Pt, Mn
- North Central Mindanao: Cr, Cu, Au
- 10. Zamboanga Peninsula: Au, Cu, Cr, Fe
- 11. Southern Mindanao: Cu, Au
- 12. Palawan: Cr, Ni, Co, Pt, Au, rare minerals
- 13. Caraga Region: Ni, Au, Cr, Fe



Mn (85)

Fe (62)

Source: Mining Philippines, 2005.

Au (155)

1

Cr (98)

Ni (34)

Figure 18 below, shows that nickel and gold led the other metals in terms of value of production in the country's metal output. For gold, this is both due to the increase in output and a relatively stable price, even as gold prices rose in 2016. For nickel, the total output value dropped by 43 percent in 2015 from 2014 prices. This instance is notable because nickel production only dropped by 3 percent in 2015 (from 2014), and could be attributed to the decrease in nickel prices in 2015. Moreover, the spike in 2014 can be explained by the closure of Indonesian mines which leveled in 2015 and 2016.

160,000 Gold 140,000 Silver 120,000 Copper Concentrate 100,000 Nickel(Direct Shipping Ore) 80,000 Mixed Nickel-Cobalt Sulfide Zinc Concentrate 60,000 Metallurgical Chromite 40,000 Concentrate Iron Ore 20,000 Total, Metallic 2012 2013 2014 2015 2016

Figure 18. Production value of metallic products (in million PHP)

Source: 2017 Philippine Statistics Yearbook, Philippine Statistics Authority. Accessed from www.psa.gov.ph on 12 November 2017

#### Exports of metals and metallic products

In terms of trade, the exports of metals and metallic products overall increased between the years 2012 and 2014 (Refer to Table 31 and Figure 19). However, this trend could not be sustained and resulted in a decrease in the overall exports of metals and metallic products in the succeeding years, 2015 and 2016.

Table 31. Exports of metals and metallic products (in million US\$)

|                       | 2011  | 2012  | 2013  | 2014  | 2015  | 2016  |
|-----------------------|-------|-------|-------|-------|-------|-------|
| Total, Metals         | 2,840 | 2,337 | 3,412 | 4,038 | 2,853 | 2,350 |
| Copper concentrates   | 337   | 244   | 443   | 569   | 599   | 527   |
| Copper metal          | 1,212 | 505   | 642   | 462   | 381   | 125   |
| Gold                  | 214   | 108   | 67    | 34    | 110   | 3     |
| Iron ore agglomerates | 63    | 86    | 113   | 119   | 117   | 107   |
| Chromium ore          | 8     | 8     | 15    | 6     | 4     | 6     |
| Nickel                | -     | 0     | 0     | -     | -     | -     |
| Other metals          | 1,005 | 1,386 | 2,131 | 2,850 | 1,643 | 1,582 |

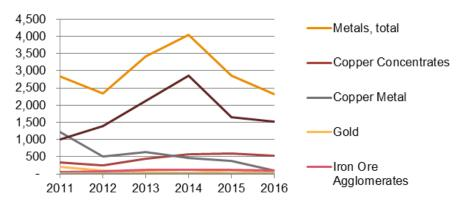
Sources: Foreign Trade Statistics, Philippine Statistics Authority (PSA).

Accessed from www.bsp.gov.ph on 28 October 2017.

2017 Philippine Statistics Yearbook, Philippine Statistics Authority.

Accessed from www.psa.gov.ph on 12 November 2017.

Figure 19. Exports of metallic products (in million US\$)



Source: Foreign Trade Statistics, Philippine Statistics Authority (PSA). Accessed from www.bsp.gov.ph on 28 October 2017

The share of exports of primary metals and metal products to total exports was as high as 6% in 2013 and in 2014 (Table 32), however this declined to 4.8 percent and 4.2 in 2015 and 2016, respectively, as shown below. Other metals and copper concentrates registered slightly lower contribution to the exports but the decline (in terms of drop in percentages) was sharper than the figures for the primary metals.

Table 32. Percentage share of exports of metallic products to total Philippine exports

|                          | 2011 | 2012 | 2013 | 2014 | 2015 | 2016 |
|--------------------------|------|------|------|------|------|------|
| Total, Metals            | 5.88 | 4.49 | 6.02 | 6.50 | 4.85 | 4.17 |
| Copper<br>Concentrates   | 0.70 | 0.47 | 0.78 | 0.92 | 1.02 | 0.94 |
| Copper Metal             | 2.51 | 0.97 | 1.13 | 0.74 | 0.65 | 0.22 |
| Gold                     | 0.44 | 0.21 | 0.12 | 0.05 | 0.19 | 0.01 |
| Iron Ore<br>Agglomerates | 0.13 | 0.17 | 0.20 | 0.19 | 0.20 | 0.19 |
| Chromium Ore             | 0.02 | 0.02 | 0.03 | 0.01 | 0.01 | 0.01 |
| Nickel                   | 0.00 | 0.00 | 0.00 | 0.00 | 0.00 | 0.00 |
| Other metals             | 2.08 | 2.66 | 3.76 | 4.59 | 2.79 | 2.81 |

Amounts computed by Agustin Arcenas, PhD

#### Contribution of metallic mining to the national economy

The contribution of metallic mining to aggregate income in terms of revenues generated, had been fluctuating between a five-year high of PH₱58m in 2014, to a low of PH₱46m in 2016. Much of this trend could be attributed to the performance of nickel with gold serving as the push upward as the revenues from gold production steadily increased from PH₱20bn in 2017 to PH₱24bn in 2016. Copper production, on the other hand, provided a stable contribution registering shallow changes in revenues in the last five years. Tables 33 and Figure 20 illustrate these trends.

Table 33. Gross value added from metallic mining (current prices, in million PHP)

|                 | 2012   | 2013   | 2014   | 2015   | 2016   |
|-----------------|--------|--------|--------|--------|--------|
| Copper mining   | 7,457  | 10,867 | 10,401 | 8,866  | 8,590  |
| Gold mining     | 20,412 | 18,788 | 18,971 | 20,035 | 24,277 |
| Chromium mining | 165    | 130    | 249    | 86     | 141    |

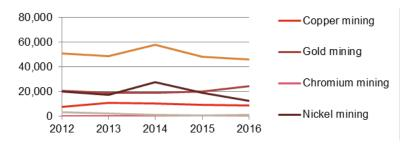
PH-EITI Report

*75* 

|                           | 2012   | 2013   | 2014   | 2015   | 2016   |
|---------------------------|--------|--------|--------|--------|--------|
| Nickel mining             | 19,913 | 17,109 | 27,242 | 18,614 | 12,326 |
| Other metallic mining     | 2,961  | 1,843  | 843    | 665    | 732    |
| Total, Metallic<br>mining | 50,908 | 48,736 | 57,708 | 48,266 | 46,067 |

Source: Philippine Statistics Authority. Accessed from www.psa.gov.ph on 22 October 2017

Figure 20. Gross value added from metallic mining (current prices, in million PHP)



Source: Philippine Statistics Authority. Accessed from www.psa.gov.ph on 22 October 2017

The overall contribution of metallic mining to the gross domestic product (GDP) had only been less than half a percent on average in the last five years (Table 34). The contribution in 2016 was lower than the five-year average, registering a 0.32 percent overall direct contribution to the national economy, 0.04 percent lower than in 2015. In terms of total contribution, most of which comes from nickel and gold revenues.

Table 34. Direct share of metallic mining in the gross domestic product (in %)

|                        | 2012 | 2013 | 2014 | 2015 | 2016 |
|------------------------|------|------|------|------|------|
| Copper mining          | 0.07 | 0.09 | 0.08 | 0.07 | 0.06 |
| Gold mining            | 0.19 | 0.16 | 0.15 | 0.15 | 0.17 |
| Chromium mining        | 0.00 | 0.00 | 0.00 | 0.00 | 0.00 |
| Nickel mining          | 0.19 | 0.15 | 0.22 | 0.14 | 0.09 |
| Other metallic mining  | 0.03 | 0.02 | 0.01 | 0.01 | 0.01 |
|                        |      |      |      |      |      |
| Total, Metallic mining | 0.48 | 0.42 | 0.46 | 0.36 | 0.32 |

Amounts computed by Agustin Arcenas, PhD

#### Non-metallic minerals, oil and gas, and coal

The non-metals and non-metallic products examined in this sub-section pertain to mined and quarried goods such as sand, gravel, clay, coal (not for power generation), salt, limestone, to name a few, and power-sources namely, natural gas, coal (for power generation), and petroleum. Aggregation of performance in this sub-sector could only be done in terms of value and not in units because of the differences in the units of measure.

#### Production of non-metallic minerals

In terms of production volume, sand and gravel and limestone for cement manufacture had high outputs relative to other non-metals (Table 35). Production volume of sand and gravel steadily increased from 67 million Cu. M in 2012 to 122 million Cu. M in 2016. Limestone followed a similar trend, where volume increased from 52 million MT in 2012 to 81 million MT in 2015, but with a significant decrease in 2016, where volume was only 40,000 million MT.

PwC

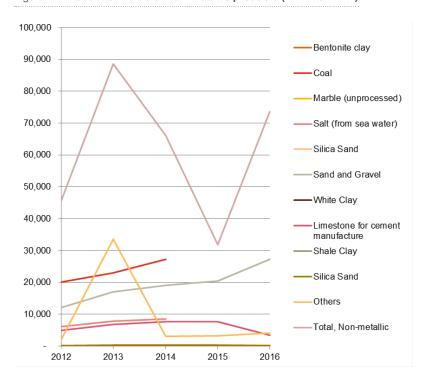
Table 35. Production volume (in thousand unit) and value (in million PHP) of non-metallic products

| Product                                | Unit<br>used | 20     | 12     | 20     | 13     | 20      | 14     | 20      | 15     | 2016    |        |
|--|--------------|--------|--------|--------|--------|---------|--------|---------|--------|---------|--------|
|  |              | Volume | Value  | Volume | Value  | Volume  | Value  | Volume  | Value  | Volume  | Value  |
| Bentonite clay                         | MT           |        |        | 3      | 1      | 3       | 1      | 3       | 1      | 3       | 1      |
| Coal                                   | MT           | 9,600  | 20,067 | 10,732 | 22,947 | 12,406  | 27,293 |         |        | 12,087  | 27,437 |
| Marble<br>(unprocessed)                | Cu. M        |        |        | 20     | 54     | 24      | 68     | 26      | 75     | 36      | 81     |
| Salt (from sea water)                  | MT           | 775    | 6,187  | 993    | 7,915  | 1,016   | 8,460  |         |        | 1,239   | 10,973 |
| Silica Sand                            | MT           | 260    | 26     | 429    | 45     | 467     | 51     | 525     | 58     | 693     | 75     |
| Sand and<br>Gravel                     | Cu. M        | 66,664 | 12,043 | 90,300 | 16,981 | 100,908 | 19,065 | 106,425 | 20,358 | 121,654 | 27,276 |
| White Clay                             | MT           |        |        | 18     | 5      | 19      | 6      | 21      | 7      | 26      | 8      |
| Limestone<br>for cement<br>manufacture | MT           | 51,739 | 4,953  | 71,105 | 6,806  | 75,259  | 7,660  | 81,183  | 7,613  | 39,916  | 3,430  |
| Shale Clay                             | MT           | 2,981  | 208    | 4,173  | 272    | 4,688   | 314    | 5,165   | 354    | 3,691   | 232    |
| Silica Sand                            | MT           | 361    | 62     | 545    | 96     | 588     | 111    | 657     | 127    | 513     | 93     |
| Others                                 |              |        | 2,039  |        | 33,507 |         | 3,047  |         | 3,307  |         | 4,013  |
| Total, Non-meta                        | Illic mining |        | 45,585 |        | 88,629 |         | 66,076 |         | 31,900 |         | 73,619 |

Source: 2017 Philippine Statistics Yearbook, Philippine Statistics Authority. Accessed from www.psa.gov.ph on 12 November 2017

The value of production from non-metallic mining had fluctuated between 2012 to 2016 (Figure 21) despite steady production output. Total production value for non-metallic mining registered a high of PH₱88bn in 2013 and a low of PH₱31bn in 2015. Most notably, sand and gravel exhibited increasing production value in the same period. Limestone showed a rather flat profile but displayed a very significant decrease in 2016, registering a value of only PH₱3bn.

Figure 21. Production value of non-metallic products (in million PHP)



Source: 2017 Philippine Statistics Yearbook, Philippine Statistics Authority. Accessed from www.psa.gov.ph on 12 November 2017

#### Production of oil, gas, and coal

From 2012 to 2014, domestic production of oil increased, reaching a peak of 3 million barrels of oil. However, output decreased to 2,400,000 bbl in 2015 and further in 2016 with only 2,000,000 bbl (Table 36). Production from Galoc was the main contributor to the total output (Figure 22) and is very similar to the trend of the total domestic output for oil.

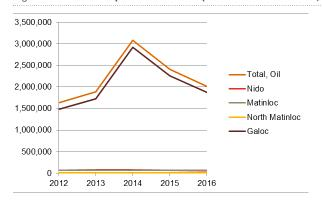
Table 36. Domestic production of oil (in million barrels of oil, bbl)

| Source            | 2012      | 2013      | 2014      | 2015      | 2016      |
|-------------------|-----------|-----------|-----------|-----------|-----------|
| Total, Oil        | 1,637,548 | 1,883,834 | 3,078,684 | 2,409,746 | 2,013,556 |
| Nido              | 73,720    | 84,463    | 79,114    | 71,147    | 53,646    |
| Matinloc          | 70,631    | 66,279    | 69,827    | 70,716    | 72,745    |
| North<br>Matinloc | 10,533    | 10,029    | 8,865     | 8,362     | 9,122     |
| Galoc             | 1,482,664 | 1,723,063 | 2,920,878 | 2,259,521 | 1,878,043 |

Source: 2017 Philippine Statistics Yearbook, Philippine Statistics Authority.

Accessed from www.psa.gov.ph on 12 November 2017

Figure 22. Domestic production of oil (in million barrels of oil, bbl)



Source: 2017 Philippine Statistics Yearbook, Philippine Statistics Authority. Accessed from www.psa.gov.ph on 12 November 2017

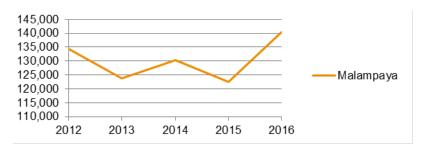
As reported in the past, the Malampaya gas operations was the only source of gas in the country from 2012 to 2016. Output was observed to have fluctuated between 2012 and 2016 (Table 37 and Figure 23), with the lowest output of 122,000 million ft<sup>3</sup> being recorded in 2015, and sharply recovering in 2016 with a production of 140,000 million ft<sup>3</sup> of gas, or an almost 15 percent increase.

Table 37. Domestic production of gas (million cubic feet of gas)

| Source     | 2012    | 2013    | 2014    | 2015    | 2016    |
|------------|---------|---------|---------|---------|---------|
| Total, Gas | 134,491 | 123,866 | 130,316 | 122,527 | 140,398 |
| Malampaya  | 134,491 | 123,866 | 130,316 | 122,527 | 140,398 |

Source: 2017 Philippine Statistics Yearbook, Philippine Statistics Authority. Accessed from www.psa.gov.ph on 12 November 2017

Figure 23. Domestic production of gas (million cubic feet of gas)

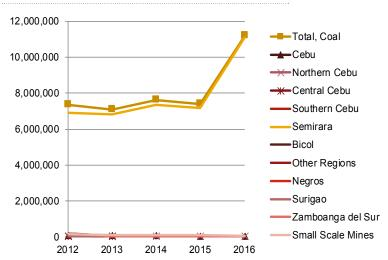


Domestic production of coal had been relatively stable from 2012 to 2015 but had significantly increased in 2016 (Table 38). As can be seen from the data, close to 99 percent of the total production of coal in the country is sourced from Semirara and will likely remain to be the case in the future (Figure 24). With proposed additional excise tax for coal in the Philippines most likely to be passed, investments in coal mining in the near future might be dampened, creating a sliver of uncertainty that could face the coal mining industry in the country. This, however, would depend on how strong the demand would be from the country's usual buyers.

Table 38. Domestic production of coal (at 10,000 Btu/lb, Btu = British thermal unit)

| Areas                | 2012      | 2013      | 2014      | 2015      | 2016       |
|----------------------|-----------|-----------|-----------|-----------|------------|
| Total, Coal          | 7,339,961 | 7,093,483 | 7,601,260 | 7,377,639 | 11,211,254 |
| Cebu                 | 59,684    | 66,244    | 43,605    | 29,180    | 35,269     |
| Northern Cebu        | 23,816    | 38,926    | 20,301    | 8,160     | 10,472     |
| Central Cebu         | 347       | 270       |           |           |            |
| Southern Cebu        | 35,521    | 27,048    | 23,304    | 21,020    | 24,797     |
| Semirara             | 6,910,516 | 6,813,003 | 7,344,869 | 7,168,446 | 11,084,260 |
| Bicol                | 17,942    | 22,849    | 20,874    | 28,095    | 16,203     |
| Other regions        | 213,923   | 81,226    | 65,028    | 33,119    | 21,596     |
| Negros               | 58        |           |           |           |            |
| Surigao              | 20,873    | 52,118    | 49,676    | 28,169    | 21,167     |
| Zamboanga del<br>Sur | 192,992   | 29,108    | 15,352    | 4,951     | 429        |
| Small-scale<br>mines | 137,896   | 110,162   | 126,884   | 118,799   | 53,926     |

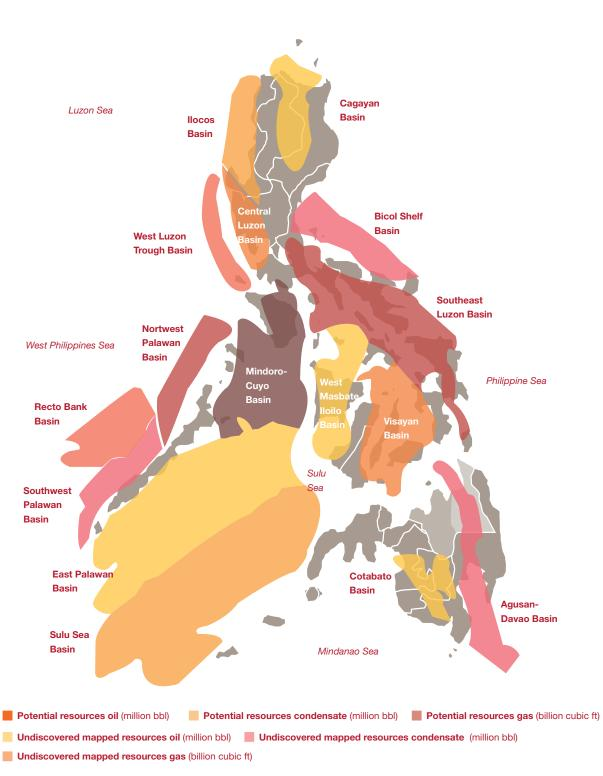
Figure 24. Domestic production of coal (at 10,000 Btu/lb)



PH-EITI Report

**79** 

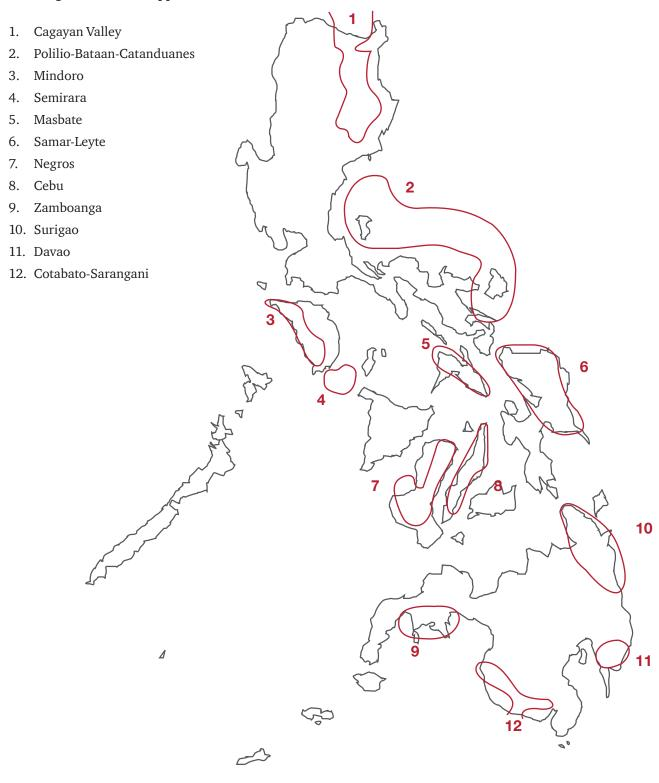




Source: Accessed from the DOE website at www.doe.gov.ph

Illustration 4. Map of areas with potential mineral deposits

### **Coal Regions of the Philippines**



Source: Mining Philippines, 2005.

#### Exports of non-metallic minerals, oil and gas, and coal

The export performance of non-metallic minerals, oil and gas, and coal from 2012 to 2016 was generally characterized by a declining trend, with a sharp upward spike in 2013, before settling back to a downward movement. This direction is mostly due to the export performance of petroleum products which has been experiencing tight competition against non-fossil-based energy sources especially in North America and Europe. The significant increase in demand for the country's exported petroleum products in 2013 could be attributable to the increase in demand from expanding economies in Asia, especially China.

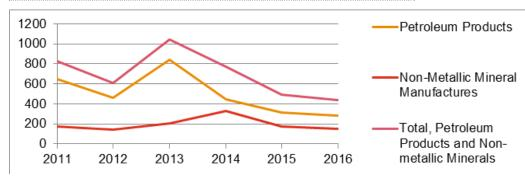
On the other hand, exports for non-metallic minerals is relatively stable, even if there was decline in performance from an unusually high demand in 2014 to a more familiar level in 2015. The export performance of the non-metallic minerals further declined in 2016, but at a more gradual rate (Table 39).

Table 39. Exports of non-metallic minerals, oil and gas, and coal (FOB in million US\$)

|   | 2011   | 2012   | 2013     | 2014   | 2015   | 2016   |
|---|--------|--------|----------|--------|--------|--------|
| Petroleum products  | 647.75 | 465.05 | 843.16   | 445.72 | 313.84 | 282.00 |
| Non-metallic mineral manufactures                               | 177.02 | 144.94 | 203.68   | 326.81 | 176.93 | 154.43 |
| Total, Petroleum products and Non-metallic mineral manufactures | 824.77 | 609.99 | 1,046.84 | 772.53 | 490.76 | 436.43 |

Source: Foreign Trade Statistics, Philippine Statistics Authority (PSA). Accessed from www.bsp.gov.ph on 28 October 2017

Figure 25. Exports of non-metallic minerals, oil and gas, and coal (in million US\$)



In terms of total exports, non-metallic minerals' contribution had remained low in the last few years, peaking at only 0.5 percent contribution to exports in 2014, and tapering down to 0.3 percent in 2016. The share of petroleum products was slightly larger, contributing its highest at 1.5 percent in 2013 which gradually declined to 0.5 percent in 2016.

Table 40. Share of exports of non-metallic minerals, oil and gas, and coal to total Philippine exports (in %)

|   | 2011 | 2012 | 2013 | 2014 | 2015 | 2016 |
|---|------|------|------|------|------|------|
| Petroleum Products                                  | 1.34 | 0.89 | 1.49 | 0.72 | 0.53 | 0.50 |
| Non-Metallic Mineral<br>Manufactures                | 0.37 | 0.28 | 0.36 | 0.53 | 0.30 | 0.27 |
| Total, Petroleum Products and Non-Metallic Minerals | 1.71 | 1.17 | 1.85 | 1.24 | 0.83 | 0.78 |

#### Contribution of non-metallic minerals, oil and gas, and coal to the national economy

From 2012-2016, the contribution of the non-metallic mining operations to the national economy in terms of share in the GDP had been modest, averaging at half a percent. This trend, it seemed, was on the downtrend since 2012, with 2015 posting the lowest contribution to GDP, with a very slight rebound in 2016, as can be gleaned from Tables 41 and 42, and Figure 26.

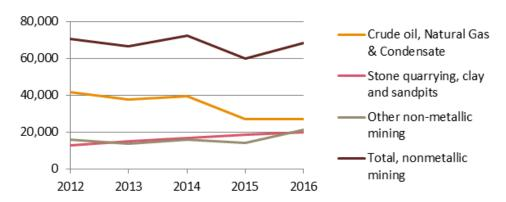
Table 41. Gross value added from non-metallic minerals, oil and gas, and coal (current prices, in million PHP)

|  | 2012   | 2013   | 2014   | 2015   | 2016   |
|--|--------|--------|--------|--------|--------|
| Crude oil, natural gas, and condensate | 41,896 | 37,701 | 39,474 | 27,248 | 27,160 |
| Stone quarrying, clay, and sandpits    | 12,899 | 15,131 | 16,974 | 18,569 | 19,895 |
| Other non-metallic mining              | 15,732 | 13,857 | 16,036 | 14,026 | 21,195 |
| Total, Non-metallic mining             | 70,527 | 66,689 | 72,484 | 59,843 | 68,250 |

Table 42. Share of non-metallic minerals, oil and gas, and coal in gross domestic product (in %)

|  | 2012 | 2013 | 2014 | 2015 | 2016 |
|--|------|------|------|------|------|
| Crude oil, natural gas, and condensate | 0.40 | 0.33 | 0.31 | 0.20 | 0.19 |
| Stone quarrying, clay, and sandpits    | 0.12 | 0.13 | 0.13 | 0.14 | 0.14 |
| Other non-metallic mining              | 0.15 | 0.12 | 0.13 | 0.11 | 0.15 |
| Total, Non-metallic mining             | 0.67 | 0.58 | 0.57 | 0.45 | 0.47 |

Figure 26. Gross value added from non-metallic minerals, oil and gas, and coal



# Aggregated direct contribution of the mining sector to the country's economy and government revenues

#### **Production** value

In total, production value of metallic and non-metallic mining has been increasing from 2012, eventually reaching a peak of PH₱208bn in 2014 before dipping to PH₱140bn in 2015 (Table 43). Production value had recovered to PH₱176bn in 2016, even if metallic mining had been hit by incidences of mine closure. The tempered resurgence in non-metallic mining buoyed the overall performance of mining in 2016.

Table 43. Value of production of metallic and non-metallic mining (in million PHP)

|                        | 2012    | 2013    | 2014    | 2015    | 2016    |
|------------------------|---------|---------|---------|---------|---------|
| Metallic mining        | 99,037  | 99,319  | 142,247 | 108,212 | 102,733 |
| Non-metallic mining    | 45,585  | 88,629  | 66,076  | 31,900  | 73,619  |
| Total production value | 144,622 | 187,948 | 208,323 | 140,112 | 176,352 |

#### Direct contribution to employment

Overall, the mining sector contributed less than 1 percent (averaging 0.6 percent) of the total employment in the country from 2012 to 2016 (Table 44), with the share in employment dropping sharply to 0.5 percent share in 2016, from the 0.61 in 2015. Examining the situation in 2016, it seems likely that the decline in employment level indicated the slowing-down of mining operations in response to the turmoil caused by the closure of several large mining operations as ordered by the DENR.

Table 44. Employment in mining and quarrying (in thousands) and share to total national employment

|                               | 2012 | 2013 | 2014 | 2015 | 2016 |
|-------------------------------|------|------|------|------|------|
| Total mining activities       | 250  | 250  | 239  | 235  | 219  |
| Share in total employment (%) | 0.66 | 0.66 | 0.62 | 0.61 | 0.50 |

Sources:

Philippine Statistics Yearbook 2016, Philippine Statistics Authority (Accessed from www.psa.gov.ph on 28 October 2017)
Mining Industry Statistics, Mines and Geosciences Bureau (accessed from www.mgb.gov.ph on 22 October 2017)

#### Direct contribution to the national economy

From the PSA aggregated data for the mining and quarrying sectors (Table 45), it appears that the general performance of these sectors was registering a downward push. The information indicates that, in general, the direct contribution of mining industry to the national economy through the mining firms' revenues from 2012 to 2016. The 1.15 percent direct contribution to the national income in 2012 by the mining and quarrying sectors, was not sustained, and this share fell to 0.79 percent—the lowest in the last 5 years.

Further, it would appear that the combination of a global supply glut, (which led to a depression of prices of mined products) and the closure of mines, and the decreased level mining operations, caused a decline in relative (and direct) impact of mining on the national economy. In terms of monetary value, the mining industry's contribution was characterized by shallow fluctuations, recording a high of PH₱130bn in 2014 and a low of PH₱108bn in 2016. In relative terms, Table 44 represents the contribution of the mining sector to GDP in the last five years.

Table 45. Gross value added in extractive industries (current prices, in million PHP)

|   | 2012    | 2013    | 2014    | 2015    | 2016    |
|---|---------|---------|---------|---------|---------|
| Copper mining   | 7,457   | 10,867  | 10,401  | 8,866   | 8,590   |
| Gold mining   | 20,412  | 18,788  | 18,971  | 20,035  | 24,277  |
| Chromium mining   | 165     | 130     | 249     | 86      | 141     |
| Nickel mining   | 19,913  | 17,109  | 27,242  | 18,614  | 12,326  |
| Other metallic mining   | 2,961   | 1,843   | 843     | 665     | 732     |
| Crude oil, natural gas, and condensate  | 41,896  | 37,701  | 39,474  | 27,248  | 27,160  |
| Stone quarrying, clay and sandpits  | 12,899  | 15,131  | 16,974  | 18,569  | 19,895  |
| Other non-metallic mining   | 15,732  | 13,857  | 16,036  | 14,026  | 21,195  |
| Gross value added in total extractive industries (mining, quarrying, oil and gas) | 121,435 | 115,425 | 130,192 | 108,109 | 114,317 |
| Share in GDP (%)  | 1.15    | 1.00    | 1.03    | 0.81    | 0.79    |

Source: 2017 Philippine Statistics Yearbook, Philippine Statistics Authority. Accessed from www.psa.gov.ph on 12 November 2017

#### Taxes, fees, and royalties from mining

Total taxes, fees, and royalties amounted to PH₱33bn in 2016, the highest recorded value from 2013 to 2016 (Table 46). A significant portion of the amount was credited to taxes that national

government agencies had collected, which increased from PH₱18bn in 2013 to PH₱27bn in 2016. Taxes, fees, and charges that LGUs collected also increased from almost PH₱2bn to, at least, PH₱3bn in the same period.

Table 46. Taxes, fees, and royalties from Mining (in million PHP)

|  | 2013     | 2014     | 2015     | 2016     |
|--|----------|----------|----------|----------|
| Fees, charges, and royalties collected by DENR-MGB | 1,869.3  | 3,139.8  | 1,692.8  | 1,399.4  |
| Excise Tax collected by BIR                        | 2,493.5  | 3,203.0  | 2,079.0  | 1,758.5  |
| Taxes collected by National Government Agencies    | 18,501.0 | 24,476.5 | 23,586.6 | 26,698.7 |
| Taxes, fees, and charges collected by LGUs         | 1,581.9  | 1,936.0  | 2,765.0  | 3,546.7  |
| Total  | 24,445.7 | 32,755.3 | 30,123.4 | 33,403.3 |

Source: Mining Industry Statistics, Mines and Geosciences Bureau (accessed from www.mgb.gov.ph on 22 October 2017)

## Impact of mining operations on the regional economy

In total, mining contributed PH₱130bn, PH₱108bn, and PH₱114bn in 2014, 2015, and 2016, respectively, to the national economy (Tables 49 and 50)—this was relatively small if compared with the other sectors' contribution to GDP. The regional impacts of mining, however, could be better appreciated than this sector's impact on the national level. It would appear that the mining sector's operations represent a relatively significant contribution to the regional (local) economic performance and activities, rather than its impact on the national economy. The data show that mining activities had a significant contribution to the economy of Region IVB and CARAGA Region (Table 47), contributing 15 percent and 14 percent to the economy of Region IVB in 2015 and 2016, respectively. For the economy of CARAGA Region, mining chipped in a modest 12 percent in 2015 and almost 10 percent in 2016. Mining also contributed 4 percent to the economy of Cagayan Valley, and 3 percent to CAR and Bicol Region in 2016. In the same year, it contributed 2 percent to Region VI and more than 1 percent to Region I. For the rest of the regions, the impact of mining to the region's economy comprised less than 1 percent, very close to this sector's contribution to the national economy.

Table 47. Share in the gross value added in mining and quarrying of each region to gross regional domestic product (current prices, and in %)

|             |                                      | 2014  | 2015  | 2016  |
|-------------|--------------------------------------|-------|-------|-------|
| PHILIPPINES |                                      | 1.03  | 0.81  | 0.79  |
| NCR         | National Capital Region              | 0.00  | 0.00  | 0.00  |
| CAR         | Cordillera Administrative Region     | 3.48  | 2.90  | 2.88  |
| 1           | llocos                               | 1.34  | 1.39  | 1.43  |
| II          | Cagayan Valley                       | 4.26  | 3.41  | 3.73  |
| III         | Central Luzon                        | 0.37  | 0.19  | 0.19  |
| IVA         | CALABARZON                           | 0.13  | 0.16  | 0.16  |
| IVB         | MIMAROPA                             | 21.42 | 15.35 | 13.86 |
| V           | Bicol                                | 2.71  | 2.31  | 2.78  |
| VI          | Western Visayas                      | 2.04  | 1.58  | 2.38  |
| VII         | Central Visayas                      | 0.97  | 0.85  | 0.78  |
| VIII        | Eastern Visayas                      | 0.16  | 0.14  | 0.15  |
| IX          | Zamboanga Peninsula                  | 0.32  | 0.20  | 0.23  |
| Χ           | Northern Mindanao                    | 0.25  | 0.27  | 0.29  |
| XI          | Davao Region                         | 0.81  | 0.88  | 0.94  |
| XII         | SOCCSKSARGEN                         | 0.17  | 0.18  | 0.18  |
| XIII        | CARAGA                               | 13.60 | 12.41 | 9.65  |
| ARMM        | Autonomous Region in Muslim Mindanao | 0.20  | 0.35  | 0.35  |

PH-EITI Report

85

The contribution of mining to employment levels in each region varied was modest (Table 48), but more felt regionally than at the national level. In 2015, the industry accounted for 5 percent of the total employment in CARAGA Region and almost 3 percent in the Cordillera Administrative Region (CAR). In the same year, the mining industry contributed 1 percent to total regional employment, specifically in Regions V, VIII, and XI. For the rest of the regions, the industry accounted for less than 1 percent of the total employment.

In 2016, the industry's share in employment in the regions generally decreased, with only CARAGA Region, CAR, and Region XI exhibiting shares in the GDP that were higher than 1 percent. This decrease in share in total regional employment, could be attributed to the closure of a number of mines in the country. This was evident in CARAGA, where share to total employment in the region decreased from 5 to 3.5 percent, and in Regions V and VIII, where the share in the total regional employment dropped to less than 1 percent.

Table 48. Employment in mining and quarrying (in thousands) per region and share to total regional employment

| Davies      | Employment |      |      | Share to total regional employment |      |      |
|-------------|------------|------|------|------------------------------------|------|------|
| Region      | 2014       | 2015 | 2016 | 2014                               | 2015 | 2016 |
| NCR         | 2          | 1    | 2    | 0.04                               | 0.02 | 0.04 |
| CAR         | 21         | 20   | 27   | 2.79                               | 2.64 | 3.53 |
| Region I    | 9          | 10   | 7    | 0.45                               | 0.50 | 0.35 |
| Region II   | 3          | 2    | 6    | 0.20                               | 0.13 | 0.40 |
| Region III  | 17         | 15   | 18   | 0.41                               | 0.36 | 0.41 |
| Region IV-A | 6          | 5    | 6    | 0.12                               | 0.10 | 0.11 |
| Region IV-B | 13         | 9    | 7    | 1.01                               | 0.69 | 0.56 |
| Region V    | 26         | 31   | 21   | 1.13                               | 1.31 | 0.90 |
| Region VI   | 11         | 7    | 9    | 0.35                               | 0.22 | 0.28 |
| Region VII  | 11         | 15   | 14   | 0.35                               | 0.47 | 0.43 |
| Region VIII | 8          | 11   | 9    | 0.77                               | 1.09 | 0.50 |
| Region IX   | 11         | 15   | 14   | 0.35                               | 0.47 | 0.43 |
| Region X    | 6          | 6    | 9    | 0.30                               | 0.30 | 0.45 |
| Region XI   | 11         | 15   | 14   | 0.35                               | 0.47 | 0.43 |
| Region XII  | 4          | 3    | 4    | 0.23                               | 0.17 | 0.22 |
| Region XIII | 11         | 15   | 14   | 0.35                               | 0.47 | 0.43 |
| ARMM        | 3          | 3    | 2    | 0.23                               | 0.24 | 0.18 |

# Summary of the mining sector's performance and direct contribution to the country's economy

In summarizing the trend in the information collected, this last section focuses on the performance of the mining sector in the last two years, 2015 and 2016, for a quick comparison, based on the information previously presented in this report. Overall, the mining sector's direct contribution to the national economy in terms of contribution to GDP had a nominal increase from 2015 to 2016, but the percentage share had remained almost the same at 0.6 percent. During these two years, the industry also experienced a decrease in export value and a corresponding decline in share in total exports. The mining industry's share in total national employment also decreased.

Table 49. Extractives in 2015

| 2015                 | Production<br>Volume            | Production<br>Value<br>(PH <del>P</del> , bn) | Export<br>value<br>(US\$, m) | Share<br>to total<br>exports | GVA<br>(PH <b>P</b> , m) | Share to GDP | Employment |
|----------------------|---------------------------------|---|------------------------------|------------------------------|--------------------------|--------------|------------|
| Mining and Quarrying | **                              | 140.11  | 3,030                        | 5.15%                        | 80,861                   | 0.61%        | 235,000    |
| Oil and Gas          | Oil - 2,409,746<br>bbl          | no data                                       | 313.84***                    | 0.53***                      | 27,248                   | 0.20%        | 398****    |
|                      | Gas - 122,527<br>M cu. ft.      |   |                              |                              |                          |              |            |
| Coal                 | 7,377,639 (at<br>10,000 Btu/lb) | no data                                       | no data                      | no data                      | no data                  | no data      | no data    |

Source: Philippine Statistics Authority, Mines and Geosciences Bureau

Table 50. Extractives in 2016

| 2016                 | Production<br>Volume             | Production<br>Value<br>(PHP, bn) | Export<br>value<br>(US\$, m) | Share<br>to total<br>exports | GVA<br>(PHP, m) | Share to<br>GDP | Employment |
|----------------------|----------------------------------|----------------------------------|------------------------------|------------------------------|-----------------|-----------------|------------|
| Mining and Quarrying | **                               | 176.3                            | 2,504                        | 4.45%                        | 87,157          | 0.60%           | 219,000    |
| Oil and Gas          | Oil: 2,013,556<br>bbl            | no data                          | 282***                       | 0.50%***                     | 27,160          | 0.19%           | 416****    |
|                      | Gas - 140,398<br>M cu. Ft.       |                                  |                              |                              |                 |                 |            |
| Coal                 | 11,211,254 (at<br>10,000 Btu/lb) | 27.4                             | no data                      | no data                      | no data         | no data         | no data    |

Source: Philippine Statistics Authority, Mines and Geosciences Bureau

# The indirect and induced impacts of the mining industry on the national economy: the mining multiplier

This section discusses the non-direct impacts of mining operations in the country using the concept called the multiplier effect. This is an innovation from the 2016 report that only discussed the direct impacts of the extractive industry on the national economy by way of direct contribution to GDP, employment, exports, and government revenues. The multiplier effect is not new, and is a recognized phenomenon in Economics and national income accounting.

### Understanding the mining multiplier

Simply said, the mining multiplier is a computed factor that reflects the indirect and induced impacts of mining activities in a country. One may imagine it as the numerical representation of the "ripple-effect" in an economy brought about by an increase in expenditures—the expansion of the national income beyond the direct impact of the rise in expenditures. The concept of the multiplier suggests that an increase in expenditure results in a greater rise in aggregate income. As an example, when households, firms or the government spend, the growth in output level will not be limited to the amount of the initial outlay. This also stimulates the demand for goods and services of an industry (direct effects). Other businesses, in turn, begin purchasing more raw materials and expanding their own production plans (indirect effects). Likewise, the impact spills over to other sectors, creating new businesses, generating employment opportunities and boosting the level of disposable income of an economy (induced effects). These direct, indirect and induced effects fuel

<sup>\*\*</sup>Units for measuring production volume (e.g. kg, MT, DMT, m³) vary for each product category. See Tables 30 and 35 for a breakdown of each product category.

<sup>\*\*\*</sup>Figures from the product category of Petroleum Products were used.

<sup>\*\*\*\*</sup>Data extracted from the reporting templates of participating oil and gas companies. See tables 78 and 79.

economic activities further through a mechanism of spending and re-spending. The mining multiplier represents all of these, although strictly confined to those effect.

Although the multiplier is conventionally used to justify government intervention, it also represents the interconnectedness of the various industries of an economy. Conventionally, the size of the multiplier is closely related to the relationship between spending and household consumption; but it can also be expanded to consider its effect on accelerating the level of investments. Since an output of one industry may be a necessary input of another, the impact of an external change results in a systemic adjustment and expansion within that economy. The magnitude of the multiplier effect depends on the extent of the industry's integration is in the economy: the more it is integrated, the larger is the multiplier effect. In the case of the mining sector, its multiplier effect is relatively smaller compared with, for instance, the manufacturing sector, because most of the mining operations the extraction and export raw ore and materials, and hardly any processing is done.

The multiplier can be categorized according to its effect on final output, household income, and employment, essentially creating three types of multipliers representing each of these three. The output multiplier is expressed as the proportion of the total output change to direct output change from a unit increase in final demand. Using the I-O matrices (refer to Annex T), deriving the output multiplier requires multiplying the column elements from the Leontief inverse matrix (corresponding to the coefficients of each industry—please refer to Annex T for the technical description of the Leontief model) by the vector containing changes in final demand of each industry.

The household multiplier, on the other hand, measures the change in compensation of employees occurring throughout the economy resulting from a change in final demand. This can be calculated by first obtaining the household income coefficients by dividing the labor costs with the total input of industries. Then premultiply the Leontief inverse matrix by the household income coefficients vector to get the household income multipliers.

Finally, the employment multiplier is the ratio between the changes in direct plus indirect employment to the direct employment change of an industry. It is expressed as the number of total jobs per one billion pesos change in final demand. This effect is derived by dividing the total income by direct labor costs.

In this sub-section, the multiplier effect caused by the expenditures of mining firms will be discussed across these three discussed above. In addition to the computation of the expansion in the economy from the operations expenditure of 45 mining firms that submitted their annual reports, the firms' contributions to social development in the form of their corporate social responsibility projects and direct transfers to the community are discussed as well.

#### Data sources

The most recent version of the multipliers as provided by the Department of Trade and Industry (DTI) is based on the 2000 and 2010 Census of Philippine Business and Industry (Terosa 2013). In this study, the multipliers corresponding to mining accounts are averaged to obtain the mining multipliers of output, household income and employment.

Table 51. The mining multipliers

|                       | Output<br>multiplier | Household<br>income<br>multiplier | Employment<br>multiplier |
|-----------------------|----------------------|-----------------------------------|--------------------------|
| Copper mining         | 2.16                 | 0.26                              | 1,229                    |
| Gold mining           | 2.07                 | 0.24                              | 1,134                    |
| Chromite mining       | 2.12                 | 0.29                              | 1,370                    |
| Nickel mining         | 2.03                 | 0.26                              | 1,229                    |
| Other metallic mining | 1.89                 | 0.23                              | 1,087                    |
| Average               | 2.054                | 0.256                             | 1,209.8                  |

Both the output multiplier and household income multiplier are denominated by per peso change in final demand. The employment multiplier corresponds to the additional domestic jobs in a period per peso change in final demand. It must be noted that an alternative calculation is also provided by the Philippine Statistical Authority based on the 2000 Census (Dumaua 2010; Cabauatan 2013).

To get the overall impact on output, income, and employment, direct revenues were obtained from the financial statements of mining companies (representing approximately 80-85 percent of the total mining activities in the Philippines) for the years 2015 and 2016. Total labor costs, taxes, and community development costs of the industry were also gathered and presented in this section to describe an inclusive overview of its contribution to the economy.

Based on the data provided, 45 companies for 2015 and 12 companies for 2016 were analyzed. It must be pointed out that the difference in the number of companies between the two periods might overstate or understate the magnitude of the contributions, but that is a limitation that this report had to contend with. To smoothen this prickly situation, the simple per-firm average figures are presented for the reader's information and discernment. Nonetheless deriving implications from a year-on-year comparison would strictly require prudence and consistency.

Due to the distinct forms of the financial statements, the accounts were categorized and grouped to specify a conservative yet precise measure of the industry's contribution to other sectors of interest and to its impact on economic activities. The technical definitions of these categories are introduced in the succeeding sub-sections.

# The indirect and induced impacts of the mining sector on the country's economy

The following provides a summary of the impact of the Philippine mining sector on the national economy by way of indirect and induced impacts on the expansion of aggregate income. In addition, the mining firms' contribution to social development through their CSR projects, as well as their notable contributions to different charities and are also discussed.

#### The mining multiplier effects

To examine the multiplier effect of the mining sector, this report uses direct revenues as the final demand vector, and does not include the mining firms' spending on corporate social responsibility and transfers. In this report, direct revenues are defined as revenues recognized for the year from its primary purpose or primary activity of business (Table 52). This particularly disregards income arising from interest, rent and sale of assets, currency conversion, and other sources of corporate income that are not related to the sale of the firms' outputs, which in this case, are extracted goods from mining and quarrying operations.

Table 52. Revenues of the 45 largest mining firms in the Philippines

|                         | 2015           | 2016           |
|-------------------------|----------------|----------------|
| Total direct revenues   | 94,118,007,202 | 56 547 535 092 |
| Average direct revenues | 2,091,511,271  | 4,712,294,591  |

Taking the product of direct revenues and the multipliers results in the total impact to the economy. The multiplier considers the mining sectors contribution to output, household income and employment. Using the government multiplier figures, and the data from the 45 mining firms that submitted their annual reports for this project, the following table was generated, containing the industry-wide and per-firm effects.

Table 53. Induced impacts of the 45 largest mining firms' operations

|                  | Multiplier impact  |         |   |  |  |  |
|------------------|--|---------|---|--|--|--|
|                  | Revenues   | Output  | Household Income                                  | Employment   |  |  |
| Year             | In million PHP Million pesos<br>generated per peso<br>of revenue |         | Million pesos<br>generated per peso<br>of revenue | No. of jobs<br>generated per billion<br>pesos of revenue |  |  |
| Multipliers      |  | 2.054   | 0.256   | 1,209.8  |  |  |
| Industry         |  |         |   |  |  |  |
| 2015             | 94,118   | 193,318 | 24,094  | 113,864  |  |  |
| 2016             | 56,548   | 116,149 | 14,476  | 68,411   |  |  |
| Per-firm Average |  |         |   |  |  |  |
| 2015             | 2,092  | 4,296   | 535   | 2,530  |  |  |
| 2016             | 4,350  | 9,679   | 1,206   | 5,701  |  |  |

## Development spending and transfers in the form of donations to charity

The mining sector's initiatives in managing an operations' effects, directly and indirectly, on environmental and community well-being are represented by these amounts. These include accounts such as "Community Development", "Environmental Development", Charitable Contributions and Donations" and other similar accounts.

Table 54. Mining firms' expenditures on Corporate Social Responsibility

|                                     | 2015        | 2016        |
|-------------------------------------|-------------|-------------|
| Total social development spending   | 439,255,811 | 176,565,246 |
| Average social development spending | 9,761,240   | 14,713,770  |

As an aside information, the data reflect that the mining firms' spending on corporate social responsibility projects rose by an average of 51 percent for the period 2015 to 2016.

## Summary and conclusion

The main objective of this report is to determine the magnitude of the impacts of the mining sector on the country's economy. As was done in the past, data collected from the PSA and MGB were used to calculate the direct contribution to the GDP, total exports, and total employment. Information on the mining sector's tax and royalty payments to the Philippine government were also sourced from these two agencies. This year, however, data from the annual reports submitted by 45 mining firms were utilized to determine the indirect and induced impacts to the economy of the mining sector, or simply described as the multiplier effect of mining operations. Both the direct contributions and the multiplier impacts of mining operations were included in the analysis, and aggregated to form a more complete picture of the mining sector's contribution to the country's economy. The economic impacts of the mining sector in terms of contribution to the expansion in the national income are summarized in the table below:

Table 55. Direct, indirect, and induced impacts of metallic and nonmetallic mining on the national economy, and government revenues generated

|   | 2015    | 2016    |
|---|---------|---------|
| Direct Contribution to GDP (%)  | 0.81    | 0.79    |
| Gross Value Added (million PHP, current prices)                       | 108,109 | 114,317 |
| Taxes, fees, and royalties (million PHP)                              | 30,123  | 33,403  |
| Multiplier impacts on GDP (million PHP generated per peso of revenue) | 193,318 | 116,149 |

As can be seen from Table 55, the mining sector's contribution to national income remains small at less than 1 percent. Adding the multiplier effect (the indirect and induced impacts) adjusts this contribution upward, pushing it to somewhere between 1 and 2 percent, but is not enough to make the total contribution to be remarkable compared to the other sectors in the economy.

In terms of the sector's contribution to the country's terms of trade by way of exports, the mining industry fared better at an average of 5.3 percent between 2015 and 2016, as can be seen in the summary table below. Notice, however, that the share in exports dropped by 0.6 percentage points in 2016, partly reflecting the difficult times the mining industry faced during that year.

Table 56. Exports of metals and non-metals (in million US\$)

|  | 2015  | 2016  |
|--|-------|-------|
| Exports of Metals                      | 2,853 | 2,350 |
| Exports of Non-metals                  | 491   | 436   |
| Total Exports of Metals and Non-metals | 3,344 | 2,786 |
| Share in total Philippine exports (%)  | 5.68  | 4.95  |

From the perspective of contribution to employment, one will find that the mining sector's contribution remains to be small at an average of 227,000 between 2015 and 2016. Even with the inclusion of the employment multiplier, the average contribution to employment is still relatively low, as Table 57 reflects. One may notice that the there was a 7 percent decline in the total number of manpower directly employed by the mining sector in 2016 (a similar figure for the employment generated through the multiplier effect, at 6.6 percent). This is consistent with the contraction of the sector's performance during that year as a result of the hardline stance of the DENR against extractive operations.

Table 57. Contribution to employment and multiplier impact on employment

|   | 2015    | 2016    |
|---|---------|---------|
| Employment  | 235,000 | 219,000 |
| Multiplier impact on employment (number of jobs generated per billion pesos of revenue) | 113,864 | 68,411  |

Overall, it appears that the extractive sector continues to have a low impact on the country's economy; and there has been no significant positive change in the nature of the mining sector's performance. The sector's low economic impact would likely persist as long as the mining sector in the country remains to be purely extractive, with little to no processing done. The multiplier factors, the magnitude of which is affected by the degree of integration the industry has with the other sectors and industries in the economy, reflect this situation.

With the changes that the present government introduces in the country, it remains to be seen whether the near future would be favorable for the mining sector or not. The current talks regarding the switch to the federal form of government could affect the jurisdiction, current policies and regulations regarding extraction operations in the country, and may add to the uncertainties faced by the mining industry. Similarly, the passage of the tax reform law may impact the mining firms' bottomline and general profitability, and could further add to the challenges that the mining sector faces.

Ultimately, the potential of the mining sector to be a bigger contribution to the country's economic growth and development would probably remain unrealized, at least in the near future. In the meantime, the issues regarding mining operations in the country especially its environmental impacts, need to be addressed appropriately and objectively, if the country favors having a sustainable extractive industry that has significant impact on the national economy.

## Impact on the government's revenues

The magnitude of the extractive industry's contribution to tax revenues and royalties is probably one of the most contentious issues regarding the sector from the beginning. The mining industry members contend that the current tax burden on extraction activities is nearing the point of prohibition, while many from civil society and government insist that the royalties and taxes the industry pays is too low. The debate has not been put to rest as of yet, and may not be settled anytime soon. This report does not have sufficient information to contribute to the discussion appropriately, and as such, will not. The only objective of this section is to report the taxes and royalties that were paid by the extractive industry for the reader's perusal and reference. Having said that, it is worth mentioning that the taxes and royalties that the extractive industry pay have the potential to expand the industry's impact on economic growth and, ultimately, on poverty. This is particularly true if the government has a sound plan to effectively convert tax revenues into development projects geared for the reduction of income inequality and poverty as a whole.

## Tax and royalty payments

The information collected for this report indicates that total tax revenues and royalty payments from the extractive industry sector have been growing, with the bulk of the tax revenues originating from payments to national government such as income tax. A reproduction of the graph (Figure 27 in the report) from a previous report illustrates this:

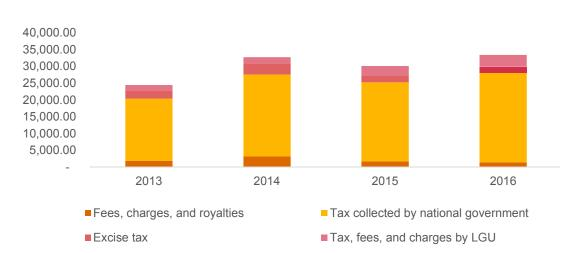


Figure 27. Mining tax revenues from 2013 to 2016 (in million PHP)

In terms of the distribution of taxes, royalties, and other government fees paid by the extractive industry in 2015 and 2016, the information indicates that majority of tax payments was paid out to the Department of Energy, from the oil and gas sector. The tables below show that DOE received 48.56% (PH₱13.3bn) in 2015 and 49.19% (PH₱13.3bn) in 2016 of the total tax payments of the extractive sector. Meanwhile, the BIR received 43.38% (PH₱11.9bn) and 43.65% (PH₱12.0bn) in 2015 and 2016, respectively, of the total tax payments. In 2015, the MGB received an amount of PH₱1.04bn (3.83%), while the BOC received an amount of PH₱0.57bn (2.11%). In 2016, the MGB received PH₱0.84bn and the BOC collected PH₱0.55bn. On the other hand, the LGUs and the NCIP have PH₱429m and PH₱149m of taxes, royalties and other fees, respectively, in 2015, and PH₱717m and PH₱155m in 2016, respectively.

Table 58. Summary of taxes and fees per government agency, per industry sector, 2015

|       | Reconciled mining | Reconciled non-metallic | Reconciled oil and gas | Total reconciled amounts |
|-------|-------------------|-------------------------|------------------------|--------------------------|
| BIR   | 4,208,638,516     | 589,088                 | 7,628,875,869          | 11,838,103,473           |
| вос   | 518,273,396       | 57,514,531              | -                      | 575,787,927              |
| DOE   |                   |                         | 13,252,679,561         | 13,252,679,561           |
| LGU   | 413,898,870       | 15,930,212              | -                      | 429,829,082              |
| MGB   | 1,044,196,862     | -                       | -                      | 1,044,196,862            |
| NCIP  | 148,739,518       | -                       | -                      | 148,739,518              |
| Total | 6,333,747,162     | 74,033,831              | 20,881,555,430         | 27,289,336,423           |

Table 59. Summary of taxes and fees per government agency, per industry sector, 2016

|       | Reconciled mining | Reconciled non-metallic | Reconciled oil and gas | Total reconciled amounts |
|-------|-------------------|-------------------------|------------------------|--------------------------|
| BIR   | 4,265,707,891     | 3,524,501               | 7,757,069,809          | 12,026,302,201           |
| BOC   | 549,033,367       | -                       | -                      | 549,033,367              |
| DOE   |                   |                         | 13,265,524,122         | 13,265,524,122           |
| LGU   | 716,529,972       | 219,934                 | -                      | 716,749,906              |
| MGB   | 839,990,854       | -                       | -                      | 839,990,854              |
| NCIP  | 155,278,099       | -                       | -                      | 155,278,099              |
| Total | 6,526,540,183     | 3,744,435               | 21,022,593,931         | 27,552,878,549           |

Table 60. Percentage of government agency per industry sector to total, 2015

|       | Reconciled mining | Reconciled non-metallic | Reconciled oil and gas | Total reconciled amounts |
|-------|-------------------|-------------------------|------------------------|--------------------------|
| BIR   | 66.45%            | 0.80%                   | 36.53%                 | 43.38%                   |
| BOC   | 8.18%             | 77.69%                  | -                      | 2.11%                    |
| DOE   | -                 | -                       | 63.47%                 | 48.56%                   |
| LGU   | 6.53%             | 21.52%                  | -                      | 1.58%                    |
| MGB   | 16.49%            | -                       | -                      | 3.83%                    |
| NCIP  | 2.35%             | -                       | -                      | 0.55%                    |
| Total | 100.00%           | 100.00%                 | 100.00%                | 100.00%                  |

Table 61. Percentage of government agency per industry sector to total, 2016

|       | Reconciled mining | Reconciled non-metallic | Reconciled oil and gas | Total reconciled amounts |
|-------|-------------------|-------------------------|------------------------|--------------------------|
| BIR   | 65.36%            | 94.13%                  | 36.90%                 | 43.65%                   |
| вос   | 8.41%             | -                       | -                      | 1.99%                    |
| DOE   | -                 | -                       | 63.10%                 | 48.15%                   |
| LGU   | 10.98%            | 5.87%                   | -                      | 2.60%                    |
| MGB   | 12.87%            | -                       | -                      | 3.05%                    |
| NCIP  | 2.38%             | -                       | -                      | 0.56%                    |
| Total | 100.00%           | 100.00%                 | 100.00%                | 100.00%                  |

Breaking down the tax payments per agency and per subsector yields the following information:

Table 62. Metal and non-metal extraction sector's payment of taxes, royalties, and other government fees, 2015

|       | Reconciled chromite | Reconciled copper/gold/ silver/zinc | Reconciled nickel | Reconciled mining (other entities) | Reconciled oil and gas | Reconciled<br>non-metallic<br>mining |
|-------|---------------------|-------------------------------------|-------------------|------------------------------------|------------------------|--------------------------------------|
| BIR   | 811,268             | 1,112,845,670                       | 3,094,976,911     | 4,667                              | 7,628,875,869          | 589,088                              |
| BOC   | 147,498             | 435,936,273                         | 82,189,625        | -                                  | -                      | 57,514,531                           |
| DOE   | -                   | -                                   | -                 | -                                  | 13,252,679,561         | -                                    |
| LGU   | 658,091             | 190,365,661                         | 221,991,084       | 884,034                            | -                      | 15,930,212                           |
| MGB   | 2,190,821           | _                                   | 1,042,006,041     | -                                  | -                      | -                                    |
| NCIP  | -                   | 26,158,897                          | 122,580,621       |                                    | -                      |                                      |
| Total | 3,807,678           | 1,765,306,501                       | 4,563,744,282     | 888,701                            | 20,881,555,430         | 74,033,831                           |

Table 63. Metal and non-metal extraction sector's payment of taxes, royalties, and other government fees, 2016

|       | Reconciled chromite | Reconciled copper/gold/ silver/zinc | Reconciled nickel | Reconciled mining (other entities) | Reconciled oil and gas | Reconciled<br>non-metallic<br>mining |
|-------|---------------------|-------------------------------------|-------------------|------------------------------------|------------------------|--------------------------------------|
| BIR   | 9,760,262           | 1,891,360,270                       | 2,364,587,359     | -                                  | 7,757,069,809          | 3,524,501                            |
| BOC   | -                   | 538,511,128                         | 10,522,239        | -                                  |                        | -                                    |
| DOE   |                     |                                     |                   |                                    | 13,265,524,122         |                                      |
| LGU   | 183,055             | 508,691,406                         | 207,655,511       | -                                  |                        | 219,934                              |
| MGB   | 4,203,330           | -                                   | 835,787,524       | -                                  |                        | -                                    |
| NCIP  | -                   | 38,504,858                          | 116,773,241       | -                                  |                        | -                                    |
| Total | 14,146,647          | 2,977,067,662                       | 3,535,325,874     | -                                  | 21,022,593,931         | 3,744,435                            |

To complete the information on government tax and royalty payments, the specific payments to government by the extractive industry, in turn, are disaggregated and summarized in the succeeding tables.

Table 64. Disaggregation of taxes, royalties, and other government fees paid by the metal extraction sector, 2015

|   | Reconciled chromite | Reconciled copper/gold/ silver/zinc | Reconciled nickel | Reconciled mining (other entities) | Total reconciled amounts |
|---|---------------------|-------------------------------------|-------------------|------------------------------------|--------------------------|
| BIR   |                     |                                     |                   |                                    |                          |
| Corporate income tax                                  | -                   | 449,505,873                         | 2,216,918,040     | -                                  | 8,530,281,627            |
| Excise tax on minerals                                | 811,268             | 606,578,252                         | 692,723,538       | -                                  | 1,300,113,058            |
| Withholding tax -<br>foreign shareholder<br>dividends | -                   | 2,206,546                           | 77,127,495        | -                                  | 79,334,041               |
| Withholding tax -<br>royalties to claim<br>owners     | -                   | 54,554,999                          | 108,207,838       | 4,667                              | 162,767,504              |
| вос   |                     |                                     |                   |                                    |                          |
| Custom duties   | -                   | 69,799,711                          | 6,823,580         | -                                  | 84,877,032               |
| VAT on imported materials and equipment               | 147,498             | 366,136,562                         | 75,366,045        | -                                  | 490,910,895              |
| LGU   |                     |                                     |                   |                                    |                          |
| Local business tax                                    | 430,095             | 136,537,421                         | 210,950,857       | 883,280                            | 357,398,785              |

PwC

|  | Reconciled chromite | Reconciled copper/gold/ silver/zinc | Reconciled nickel | Reconciled mining (other entities) | Total reconciled amounts |
|--|---------------------|-------------------------------------|-------------------|------------------------------------|--------------------------|
| Real property tax - basic                        | 113,998             | 29,812,691                          | 5,570,746         | 377                                | 39,164,352               |
| Real property tax -<br>special education<br>fund | 113,998             | 24,015,549                          | 5,469,481         | 377                                | 33,265,945               |
| MGB  |                     |                                     |                   |                                    |                          |
| Royalty on mineral reservation                   | 2,190,821           | -                                   | 1,042,006,041     | -                                  | 1,044,196,862            |
| NCIP   |                     |                                     |                   |                                    |                          |
| Royalty for IPs                                  | -                   | 26,158,897                          | 122,580,621       | -                                  | 148,739,518              |
| Total  | 3,807,678           | 1,765,306,501                       | 4,563,744,282     | 888,701                            | 12,271,049,619           |

Table 65. Disaggregation of taxes, royalties, and other government fees paid by the non-metal extraction sector for 2015

|  | Reconciled oil and gas | Reconciled non-<br>metallic mining | Total reconciled amounts |
|--|------------------------|------------------------------------|--------------------------|
| BIR  |                        |                                    |                          |
| Corporate income tax                             | 5,863,268,626          | 589,088                            | 5,863,857,714            |
| Withholding tax - profit remittance to principal | 1,765,607,243          |                                    | 1,765,607,243            |
| BOC  |                        |                                    |                          |
| Custom duties                                    | -                      | 8,253,741                          | 8,253,741                |
| VAT on imported materials and equipment          | -                      | 49,260,790                         | 49,260,790               |
| DOE  |                        |                                    |                          |
| Government share from oil and gas production     | 13,252,679,561         | -                                  | 13,252,679,561           |
| LGU  |                        |                                    |                          |
| Local business tax                               | -                      | 8,597,132                          | 8,597,132                |
| Real property tax - basic                        | -                      | 3,666,540                          | 3,666,540                |
| Real property tax - special education fund       | -                      | 3,666,540                          | 3,666,540                |
| Total  | 20,881,555,430         | 74,033,831                         | 20,955,589,261           |

Table 66. Disaggregation of taxes, royalties, and other government fees paid by the metal extraction sector, 2016

|   | Reconciled chromite | Reconciled copper/gold/ silver/zinc | Reconciled nickel | Reconciled mining (other entities) | Total reconciled amounts |
|---|---------------------|-------------------------------------|-------------------|------------------------------------|--------------------------|
| BIR   |                     |                                     |                   |                                    |                          |
| Corporate income tax                                  | 1,350,024           | 876,430,190                         | 1,604,621,495     |                                    | - 2,482,401,709          |
| Excise tax on minerals                                | 8,410,238           | 938,874,698                         | 613,584,701       |                                    | - 1,560,869,637          |
| Withholding tax -<br>foreign shareholder<br>dividends | -                   | 35,206,544                          | 59,453,204        |                                    | - 94,659,748             |
| Withholding tax -<br>royalties to claim<br>owners     | -                   | 40,848,838                          | 86,927,959        |                                    | - 127,776,797            |
| вос   |                     |                                     |                   |                                    | -                        |
| Custom duties   | -                   | 101,069,104                         | 1,935,109         |                                    | - 103,004,213            |
| VAT on imported materials and equipment               | -                   | 437,442,024                         | 8,587,130         |                                    | - 446,029,154            |

|  | Reconciled chromite |               |               | Reconciled mining (other entities) | Total reconciled amounts |
|--|---------------------|---------------|---------------|------------------------------------|--------------------------|
| LGU  |                     |               |               |                                    | -                        |
| Local business tax                               | 183,055             | 271,079,558   | 187,170,999   |                                    | - 458,433,612            |
| Real property tax - basic                        | -                   | 125,508,252   | 10,399,939    |                                    | - 135,908,191            |
| Real property tax -<br>special education<br>fund | -                   | 112,103,596   | 10,084,573    |                                    | - 122,188,169            |
| MGB  |                     |               |               |                                    | -                        |
| Royalty on mineral reservation                   | 4,203,330           | -             | 835,787,524   |                                    | - 839,990,854            |
| NCIP   |                     |               |               |                                    | -                        |
| Royalty for IPs                                  | -                   | 38,504,858    | 116,773,241   |                                    | - 155,278,099            |
| Total  | 14,146,647          | 2,977,067,662 | 3,535,325,874 |                                    | - 6,526,540,183          |

Table 67. Disaggregation of taxes, royalties, and other government fees paid by the non-metal extraction sector for 2016

|  | Reconciled oil and gas | Reconciled non-<br>metallic mining | Total reconciled amounts |
|--|------------------------|------------------------------------|--------------------------|
| BIR  |                        |                                    |                          |
| Corporate income tax                             | 5,978,583,364          | 3,524,501                          | 5,982,107,865            |
| Withholding tax - profit remittance to principal | 1,778,486,445          | -                                  | 1,778,486,445            |
| BOC  |                        |                                    |                          |
| Custom duties                                    | -                      | -                                  | -                        |
| VAT on imported materials and equipment          | -                      | -                                  | -                        |
| DOE  |                        |                                    |                          |
| Government share from oil and gas prodcution     | 13,265,524,122         | -                                  | 13,265,524,122           |
| LGU  |                        |                                    |                          |
| Local business tax                               | -                      | 219,934                            | 219,934                  |
| Real property tax - basic                        | -                      | -                                  | -                        |
| Real property tax - special education fund       | -                      | -                                  | -                        |
| Total  | 21,022,593,931         | 3,744,435                          | 21,026,338,366           |

# Analysis of data on large-scale metallic mining companies (as obtained from reporting templates)

The information summarized and analyzed in the succeeding section are obtained from the reporting templates submitted by the participating entities and by the MGB.

In analyzing the export and production data, it is important to note that extracted minerals undergo different production and refining processes before being sold/exported. It is important to note as well that the succeeding tables do not include sales data of large scale non-metallic companies as sales for non-metallic products are only made locally. Summarized below are the relevant information for each mineral product extracted in the country:

Table 68. Metallic mineral products in the Philippines

| Mineral | Product | Measure of Volume |
|---------|---------|-------------------|
| Gold    | Dore    | kilograms (kgs)   |
| Gold    | Bullion | ounces (oz)       |
|         |         |                   |

| Mineral  | Product             | Measure of Volume    |
|----------|---------------------|----------------------|
| Conner   | Concentrate         | dry metric ton (dmt) |
| Copper   | Ore                 | dry metric ton (dmt) |
| Nickel   | Direct shipping ore | wet metric ton (wmt) |
| Chromite | Ore                 | dry metric ton (dmt) |
| Chromite | Concentrate         | dry metric ton (dmt) |
| Zinc     | Concentrate         | dry metric ton (dmt) |
| lua in   | Ore                 | dry metric ton (dmt) |
| Iron     | Concentrate         | dry metric ton (dmt) |

Table 69. Summary of export data of large-scale metallic companies for 2015

|                                  |                                |                        |        | Sales  |            |                    |                |                                    |  |
|----------------------------------|--------------------------------|------------------------|--------|--------|------------|--------------------|----------------|------------------------------------|--|
|                                  |                                |                        | Lo     | ocal   | Export     |                    |                | Country of                         |  |
| Company                          | U0                             | mmodity                |        | Value  |            | Val                | Value          |                                    |  |
|                                  |                                |                        | Volume | In PHP | Volume     | In PH <del>P</del> | In US\$        |                                    |  |
| Gold with Silver                 |                                |                        |        |        |            |                    |                |                                    |  |
| Apex Mining<br>Company,          | Gold Dore                      |                        |        |        |            |                    |                |                                    |  |
| Inc. [A]                         |                                | Contained gold (kgs)   | -      | -      | 1,102.43   | 1,840,344,870.71   | 40,255,870.44  | Hong Kong                          |  |
|                                  |                                | Contained silver (kgs) | -      | -      | 5,893.13   | 133,922,468.65     | 2,936,034.33   | Hong Kong                          |  |
| Benguet                          | Gold Dore                      |                        |        |        |            |                    |                |                                    |  |
| Corporation -<br>Acupan [A]      |                                | Contained gold (kgs)   | -      | -      | -          | -                  | -              |                                    |  |
|                                  |                                | Contained silver (kgs) | -      | -      | -          | -                  | -              |                                    |  |
| FCF Minerals                     | Gold Dore                      |                        |        |        |            |                    |                |                                    |  |
| Corporation [A]                  |                                | Contained gold (kgs)   | -      | -      | -          | -                  | -              |                                    |  |
|                                  |                                | Contained silver (kgs) | -      | -      | -          | -                  | -              |                                    |  |
| Filminera                        | Gold Dore                      |                        |        |        |            |                    |                |                                    |  |
| Resources<br>Corporation [A]     |                                | Contained gold (kgs)   | -      | -      | 5,622.87   | 5,622.87           | 210,327,946.40 | Switzerland                        |  |
|                                  |                                | Contained silver (kgs) | -      | -      | 3,332.55   | 3,332.55           | 1,703,072.81   | Switzerland                        |  |
| Greenstone                       | Gold Dore                      |                        |        |        |            |                    |                |                                    |  |
| Resources<br>Corporation [A]     |                                | Contained gold (kgs)   | -      | -      | 354.07     | 354.07             | 6,781,384.15   | China                              |  |
|                                  |                                | Contained silver (kgs) | -      | -      | -          | -                  | -              | China                              |  |
| Lepanto                          | Gold Dore                      |                        |        |        |            |                    |                |                                    |  |
| Consolidated<br>Mining Company   |                                | Contained gold (kgs)   | -      | -      | 663.12     | 663.12             | 22,938,218.24  | China                              |  |
| [A]                              |                                | Contained silver (kgs) | -      | -      | 1,517.36   | 1,517.36           | 753,287.42     | China                              |  |
| Philsaga Mining                  | Gold Dore                      |                        |        |        |            |                    |                |                                    |  |
| Corporation [A]                  |                                | Contained gold (kgs)   | -      | -      | 2,830.57   | 2,830.57           | 105,081,696.25 | Hong Kong                          |  |
|                                  |                                | Contained silver (kgs) | -      | -      | 1,286.37   | 1,286.37           | 380,398.56     | Hong Kong                          |  |
| Copper with Gold                 | and Silver                     | <b>'</b>               |        |        |            |                    |                |                                    |  |
| Carmen Copper<br>Corporation [A] | Copper<br>Concentrate<br>(DMT) |                        | -      | -      | 187,929.96 | 11,891,594,112.67  | 261,779,376.58 | South Korea, India<br>China, Japan |  |
|                                  |                                | Contained gold (kgs)   | -      | -      | 832.97     | 1,420,610,355.82   | 31,114,750.62  | South Korea, India<br>China, Japan |  |
|                                  |                                | Contained silver (kgs) | -      | -      | 115.64     | 2,686,080.78       | 59,189.73      | South Korea, India<br>China, Japan |  |

|   |  |                        |        |        | Sales        |                  |                |                                  |
|---|--|------------------------|--------|--------|--------------|------------------|----------------|----------------------------------|
|   |  |                        |        | ocal   |              | Export           |                | Country of                       |
| Company   | Co                                     | mmodity                |        | Value  |              | Value            |                | destination                      |
|   |  |                        | Volume | In PHP | - Volume -   | In PH <b>P</b>   | In US\$        |                                  |
| OceanaGold<br>(Phils.), Inc. [A]                                | Copper<br>Concentrate<br>(DMT)         |                        | -      | -      | 111,628.68   | 9,793,742,277.03 | 267,851,308.00 | Australia, Japan,<br>South Korea |
|   | ,                                      | Contained gold (kgs)   | -      | -      | 4,432.66     | 6,726,040,164.00 | 148,923,883.00 | Australia, Japan,<br>South Korea |
|   |  | Contained silver (kgs) | -      | -      | 8,955.45     | 196,113,893.00   | 4,150,557.94   | Australia, Japan,<br>South Korea |
| Philex Mining<br>Corporation [A]                                | Copper<br>Concentrate<br>(DMT)         |                        | -      | -      | 60,049.00    | 3,440,139,263.00 | 76,164,539.00  | Japan, Hong Kong                 |
|   |  | Contained gold (kgs)   | -      | -      | 2,895.91     | 4,966,414,084.00 | 109,888,251.00 | Japan, Hong Kong                 |
|   |  | Contained silver (kgs) | -      | -      | 2,727.19     | 64,094,257.00    | 1,418,930.00   | Japan, Hong Kong                 |
| Chromite  |  |                        |        |        |              |                  |                |                                  |
| Krominco,<br>Inc. <b>[A]</b>                                    | Chromite Ore/<br>Concentrate<br>(DMT)  |                        | -      | -      | 6,110.18     | 41,259,295.96    | 916,527.00     | Japan                            |
| Techiron<br>Resources,<br>Inc. [A]                              | Chromite Ore/<br>Concentrate<br>(DMT)  |                        | -      | -      | 4,152.95     | 43,806,326.68    | 977,165.44     | China                            |
| Nickel  |  |                        |        |        |              | <u>'</u>         |                |                                  |
| AAM-PHIL<br>Natural<br>Resources [A]                            | Nickel Direct<br>Shipping Ore<br>(DMT) |                        | -      | -      | 303,399.17   | 286,848,688.50   | 6,434,215.30   | China                            |
| Adnama Mining<br>Resources<br>Incorporated [A]                  | Nickel Direct<br>Shipping Ore<br>(DMT) |                        | -      | -      | 757,746.72   | 668,597,509.38   | 14,736,742.20  | China                            |
| Agata Mining<br>Ventures Inc. [A]                               | Nickel Direct<br>Shipping Ore<br>(DMT) |                        | -      | -      | 807,965.40   | 792,203,027.62   | 19,021,424.95  | China                            |
| BenguetCorp<br>Nickel Mines,<br>Inc. [C]                        | Nickel Direct<br>Shipping Ore<br>(DMT) |                        | -      | -      | 994,888.04   | 3,287,097,452.65 | 53,345,840.90  | China                            |
| Berong Nickel<br>Corp. [A]                                      | Nickel Direct<br>Shipping Ore<br>(DMT) |                        | -      | -      | 63,274.50    | 96,287,629.01    | 2,179,514.56   | Australia                        |
|   | Nickel Direct<br>Shipping Ore<br>(DMT) |                        | -      | -      | 851,591.06   | 2,497,228,555.42 | 55,288,252.09  | China                            |
|   | Nickel Direct<br>Shipping Ore<br>(DMT) |                        | -      | -      | 65,295.75    | 285,339,568.50   | 6,404,512.50   | Japan                            |
|   | Nickel Direct<br>Shipping Ore<br>(DMT) |                        | -      | -      | 70,928.00    | 138,823,562.80   | 3,028,355.00   | South Korea                      |
| Cagdianao<br>Mining<br>Corporation [A]                          | Nickel Direct<br>Shipping Ore<br>(DMT) |                        | -      | -      | 107,941.00   | 187,820,006.00   | 4,129,348.00   | China                            |
|   | Nickel Direct<br>Shipping Ore<br>(DMT) |                        | -      | -      | 67,024.00    | 255,938,256.00   | 5,523,053.00   | Japan                            |
| Carrascal Nickel<br>Corporation [A]                             | Nickel Direct<br>Shipping Ore<br>(DMT) |                        | -      | -      | 2,723,505.38 | 2,070,247,821.20 | 45,348,228.92  | Australia, China                 |
| Century Peak<br>Corporation -<br>Casiguran [A]                  | Nickel Direct<br>Shipping Ore<br>(DMT) |                        | -      | -      | -            | -                | -              |                                  |
| Century Peak<br>Corporation -<br>Esperanza [A]                  | Nickel Direct<br>Shipping Ore<br>(DMT) |                        | -      | -      | -            | -                | -              |                                  |
| Citinickel<br>Mines and<br>Development                          | Nickel Direct<br>Shipping Ore<br>(DMT) |                        | -      | -      | 597,886.90   | 915,999,684.40   | 20,519,570.00  | China                            |
| Corp. [A]   | Nickel Direct<br>Shipping Ore<br>(DMT) |                        | -      | -      | 509,507.70   | 740,704,522.50   | 16,179,410.00  | Japan                            |
| CTP<br>Construction<br>and Mining<br>Corporation –<br>Adlay [A] | Nickel Direct<br>Shipping Ore<br>(DMT) |                        | -      | -      | 1,965,422.68 | 2,657,914,248.01 | 58,866,955.57  | China                            |

|   |  |         | Sales        |                  |              |                  |                |             |
|---|--|---------|--------------|------------------|--------------|------------------|----------------|-------------|
|   | 0                                      |         | Lo           | cal              |              | Export           |                | Country of  |
| Company   | Cor                                    | nmodity |              | Value            |              | Valu             | ıe             | destination |
|   |  |         | Volume       | In PHP           | Volume       | In PHP           | In US\$        |             |
| CTP<br>Construction<br>and Mining<br>Corporation –<br>Dahican [A] | Nickel Direct<br>Shipping Ore<br>(DMT) |         | -            | -                | 26,419.00    | 33,732,129.00    | 743,292.00     | China       |
| Eramen<br>Minerals, Inc. [A]                                      | Nickel Direct<br>Shipping Ore<br>(DMT) |         | -            | -                | 428,175.20   | 1,393,991,902.00 | 29,459,090.00  | China       |
|   | Nickel Direct<br>Shipping Ore<br>(DMT) |         | -            | -                | 36,856.00    | 158,447,150.00   | 3,550,000.00   | South Korea |
| Hinatuan Mining<br>Corporation [A]                                | Nickel Direct<br>Shipping Ore<br>(DMT) |         | -            | -                | 2,673,437.00 | 2,751,144,312.75 | 59,632,054.40  | China       |
| Libjo Mining<br>Corporation [A]                                   | Nickel Direct<br>Shipping Ore<br>(DMT) |         | -            | -                | 164,970.13   | 192,824,669.59   | 4,270,252.08   | Australia   |
|   | Nickel Direct<br>Shipping Ore<br>(DMT) |         | -            | -                | 375,970.11   | 404,072,519.02   | 8,723,856.00   | China       |
| LNL Archipelago<br>Minerals, Inc. [A]                             | Nickel Direct<br>Shipping Ore<br>(DMT) |         | -            | -                | 179,103.16   | 438,943,492.98   | 9,901,445.00   | China       |
| Marcventures<br>Mining and<br>Development<br>Corporation [A]      | Nickel Direct<br>Shipping Ore<br>(DMT) |         | -            | -                | 2,179,959.76 | 2,131,335,893.75 | 47,038,508.00  | China       |
| Oriental<br>Vision Mining<br>Philippines<br>Corporation [A]       | Nickel Direct<br>Shipping Ore<br>(DMT) |         | -            | -                | 63,326.35    | 46,486,000.00    | 42,000.00      | China       |
| Pacific Nickel<br>Philippines,<br>Inc. [E]                        | Nickel Direct<br>Shipping Ore<br>(DMT) |         | -            | -                | -            | -                | -              |             |
| Platinum<br>Group Metals<br>Corporation [A]                       | Nickel Direct<br>Shipping Ore<br>(DMT) |         | -            | -                | 98,497.61    | -                | 3,302,000.00   | Australia   |
|   | Nickel Direct<br>Shipping Ore<br>(DMT) |         | -            | -                | 3,580,474.81 | 6,532,670,516.41 | 142,866,420.11 | China       |
| Rio Tuba Nickel<br>Mining Corp. [A]                               | Nickel Direct<br>Shipping Ore<br>(DMT) |         | 2,309,540.93 | 1,009,023,519.55 | 81,837.14    | 108,319,194.72   | 2,429,828.00   | Australia   |
|   | Nickel Direct<br>Shipping Ore<br>(DMT) |         | -            | -                | 1,535,432.28 | 1,808,406,817.14 | 48,419,598.20  | China       |
|   | Nickel Direct<br>Shipping Ore<br>(DMT) |         | -            | -                | 494,907.47   | 1,264,477,482.82 | 27,795,156.20  | Japan       |
| Sinosteel Phils.<br>H. Y. Mining<br>Corporation [C]               | Nickel Direct<br>Shipping Ore<br>(DMT) |         | -            | -                | 87,760.00    | 41,314,910.92    | 921,480.00     | China       |
| SR Metals,<br>Inc. [A]  | Nickel Direct<br>Shipping Ore<br>(DMT) |         | -            | -                | 830,183.12   | 923,626,982.08   | 19,797,549.30  | China       |
| Taganito Mining<br>Corporation [A]                                | Nickel Direct<br>Shipping Ore<br>(DMT) |         | 2,993,048.00 | 1,114,844,362.00 | 1,861,290.00 | 2,537,618,594.00 | 55,930,585.00  | China       |
|   | Nickel Direct<br>Shipping Ore<br>(DMT) |         | -            | -                | 454,289.00   | 1,417,337,635.00 | 31,289,030.00  | Japan       |
| Wellex Mining<br>Corporation [A]                                  | Nickel Direct<br>Shipping Ore<br>(DMT) |         | -            | -                | 447,107.05   | 221,842,315.51   | 4,887,344.00   | China       |

|  |  |        | Sales            |           |                    |                  |       |  |
|--|--|--------|------------------|-----------|--------------------|------------------|-------|--|
| Company Commodity                                    | Commodity                              |        | Local            |           | Export             |                  |       |  |
|  | Volume                                 | Value  | Valuma           | Value     |                    | destination      |       |  |
|  |  | Volume | In PHP           | Volume    | In PH <del>P</del> | In US\$          |       |  |
| Zambales<br>Diversified<br>Metals<br>Corporation [C] | Nickel Direct<br>Shipping Ore<br>(DMT) | -      | -                | 34,674.50 | 61,056,600.00      | 1,387,650.00     | China |  |
| Total  |  |        | 2,123,867,881.55 |           | 77,909,482,705.88  | 2,107,794,948.19 |       |  |

<sup>\*</sup>FCF Minerals Corporation has commenced its operations in 2016.

- [A] Production and export data obtained from MGB
  [B] Production data obtained from MGB
  [C] Export data obtained from MGB

- [D] No production and/or sales report submitted to the MGB

Table 70. Summary of export data of large-scale metallic companies for 2016

|                                  |                                |                        |        |                    | Sales      |                   |                |                                  |
|----------------------------------|--------------------------------|------------------------|--------|--------------------|------------|-------------------|----------------|----------------------------------|
|                                  |                                |                        | Loc    | cal                |            | Export            |                | Country of                       |
| Company                          | Commodity                      |                        |        | Value              |            | Value             |                | destination                      |
|                                  |                                |                        | Volume | In PH <del>P</del> | Volume     | In PHP            | In US\$        |                                  |
| Gold with Silver                 |                                |                        |        |                    |            |                   |                |                                  |
| Apex Mining                      | Gold Dore                      |                        |        |                    |            |                   |                |                                  |
| Company,<br>Inc. [A]             |                                | Contained gold (kgs)   | -      | -                  | 1,501.86   | 2,869,721,891.73  | 60,722,655.36  | Hong Kong                        |
|                                  |                                | Contained silver (kgs) | -      | -                  | 7,895.00   | 227,046,352.40    | 4,798,286.80   | Hong Kong                        |
| Benguet                          | Gold Dore                      |                        |        |                    |            |                   |                |                                  |
| Corporation -<br>Acupan [B]      |                                | Contained gold (kgs)   | -      | -                  |            |                   |                |                                  |
|                                  |                                | Contained silver (kgs) | -      | -                  |            |                   |                |                                  |
| FCF Minerals                     | Gold Dore                      |                        |        |                    |            |                   |                |                                  |
| Corporation [A]                  |                                | Contained gold (kgs)   | -      | -                  | 305.07     | 407,959,614.04    | 8,183,556.53   | Switzerland                      |
|                                  |                                | Contained silver (kgs) | -      | -                  | 688.16     | 1,481,206.86      | 29,719.24      | Switzerland                      |
| Filminera                        | Gold Dore                      |                        |        |                    |            |                   |                |                                  |
| Resources<br>Corporation [A]     |                                | Contained gold (kgs)   | -      | -                  | 6,363.54   | 12,137,496,557.26 | 246,124,201.96 | Switzerland                      |
|                                  |                                | Contained silver (kgs) | -      | -                  | 6,636.15   | 173,585,598.90    | 3,677,544.34   | Switzerland                      |
| Greenstone                       | Gold Dore                      |                        |        |                    |            |                   |                |                                  |
| Resources<br>Corporation [A]     |                                | Contained gold (kgs)   | -      | -                  | 1,602.35   | 3,061,424,923.25  | 65,207,582.66  | Switzerland                      |
|                                  |                                | Contained silver (kgs) | -      | -                  | 1,715.50   | 45,875,629.08     | 976,563.39     | Switzerland                      |
| Lepanto                          | Gold Dore                      |                        |        |                    |            |                   |                |                                  |
| Consolidated<br>Mining Company   |                                | Contained gold (kgs)   | -      | -                  | 737.10     | 1,403,986,380.19  | 29,426,076.32  | China                            |
| [A]                              |                                | Contained silver (kgs) | -      | -                  | 1,202.00   | 31,824,419.52     | 670,515.82     | China                            |
| Philsaga Mining                  | Gold Dore                      |                        |        |                    |            |                   |                |                                  |
| Corporation [A]                  |                                | Contained gold (kgs)   | -      | -                  | 2,352.96   | 4,380,532,872.91  | 87,324,706.41  | Hong Kong                        |
|                                  |                                | Contained silver (kgs) | -      | -                  | 576.47     | 14,845,285.80     | 298,174.69     | Hong Kong                        |
| Copper with Gold                 | and Silver                     |                        |        |                    |            |                   |                |                                  |
| Carmen Copper<br>Corporation [A] | Copper<br>Concentrate<br>(DMT) |                        | -      | -                  | 116,442.53 | 6,959,020,973.06  | 145,276,410.17 | China, Japan, and<br>South Korea |
|                                  |                                | Contained gold (kgs)   | -      | -                  | 699.38     | 1,316,722,303.65  | 27,647,964.46  | China, Japan, and<br>South Korea |
|                                  |                                | Contained silver (kgs) | -      | -                  | 75.07      | 1,898,524.47      | 40,528.34      | China, Japan, and<br>South Korea |
| OceanaGold<br>(Phils.), Inc. [A] | Copper<br>Concentrate<br>(DMT) |                        | -      | -                  | 84,322.76  | 10,418,212,070.00 | 219,441,971.00 | Japan and South<br>Korea         |
|                                  |                                | Contained gold (kgs)   | -      | -                  | 4,251.94   | 8,137,984,389.00  | 171,425,347.00 | Australia and Japa               |
|                                  |                                | Contained silver (kgs) | -      | -                  | 147.71     | 3,867,129.00      | 81,385.00      | Australia                        |

|   |  |                        |        |        | Sales        |                    |                |             |
|---|--|------------------------|--------|--------|--------------|--------------------|----------------|-------------|
|   |  |                        | Lo     | cal    |              | Export             |                | Country of  |
| Company   | Co                                     | mmodity                |        | Value  |              | Value              | <del></del>    | destination |
|   |  |                        | Volume | In PHP | - Volume -   | In PH <del>P</del> | In US\$        |             |
| Philex Mining<br>Corporation [A]                                  | Copper<br>Concentrate<br>(DMT)         |                        | -      | -      | 70,149.00    | 3,478,145,271.00   | 73,203,397.00  | Japan       |
|   |  | Contained gold (kgs)   | -      | -      | 3,089.54     | 5,890,915,412.00   | 124,122,338.00 | Japan       |
|   |  | Contained silver (kgs) | -      | -      | 3,037.30     | 80,014,614.00      | 1,684,801.00   | Japan       |
| Chromite  | I                                      | 1                      |        |        |              |                    |                | I           |
| Krominco,<br>Inc. [C]   | Chromite Ore/<br>Concentrate<br>(DMT)  |                        | -      | -      | 2,620.67     | 23,855,376.49      | 511,029.68     | Japan       |
| Techiron<br>Resources,<br>Inc. [A]                                | Chromite Ore/<br>Concentrate<br>(DMT)  |                        | -      | -      | 29,154.09    | 181,350,000.00     | 2,366,000.00   | China       |
| Nickel  |  |                        |        |        |              |                    |                |             |
| AAM-PHIL<br>Natural<br>Resources [A]                              | Nickel Direct<br>Shipping Ore<br>(DMT) |                        | -      | -      | 323,613.31   | 211,927,146.98     | 4,848,866.38   | China       |
| Adnama Mining<br>Resources<br>Incorporated [A]                    | Nickel Direct<br>Shipping Ore<br>(DMT) |                        |        |        | 478,407.77   | 449,432,593.50     | 9,720,700.00   | China       |
| Agata Mining<br>Ventures Inc. [A]                                 | Nickel Direct<br>Shipping Ore<br>(DMT) |                        |        |        | 2,239,923.51 | 2,464,884,212.87   | 55,828,510.48  | China       |
| BenguetCorp<br>Nickel Mines,<br>Inc. [A]                          | Nickel Direct<br>Shipping Ore<br>(DMT) |                        |        |        | 492,342.41   | 812,097,314.58     | 17,261,775.47  | China       |
| Berong Nickel<br>Corp. [A]  | Nickel Direct<br>Shipping Ore<br>(DMT) |                        |        |        | 36,920.00    | 34,424,208.00      | 738,400.00     | Australia   |
|   | Nickel Direct<br>Shipping Ore<br>(DMT) |                        |        |        | 465,481.25   | 887,651,135.85     | 19,045,049.81  | China       |
|   | Nickel Direct<br>Shipping Ore<br>(DMT) |                        |        |        | 163,848.75   | 518,986,864.10     | 11,041,070.00  | Japan       |
| Cagdianao<br>Mining<br>Corporation [A]                            | Nickel Direct<br>Shipping Ore<br>(DMT) |                        |        |        | 1,312,150.00 | 1,879,724,260.69   | 39,844,780.49  | China       |
|   | Nickel Direct<br>Shipping Ore<br>(DMT) |                        |        |        | 137,522.00   | 409,753,615.80     | 8,672,551.43   | Japan       |
| Carrascal Nickel<br>Corporation [A]                               | Nickel Direct<br>Shipping Ore<br>(DMT) |                        |        |        | 1,647,238.00 | 1,385,824,603.07   | 29,391,605.00  | China       |
| Century Peak<br>Corporation -<br>Casiguran [A]                    | Nickel Direct<br>Shipping Ore<br>(DMT) |                        |        |        | 624,967.33   | 412,490,609.00     | 8,864,999.00   | China       |
| Century Peak<br>Corporation -<br>Esperanza [B]                    | Nickel Direct<br>Shipping Ore<br>(DMT) |                        |        |        | -            | -                  | -              |             |
| Citinickel<br>Mines and<br>Development                            | Nickel Direct<br>Shipping Ore<br>(DMT) |                        |        |        | 245,699.50   | 314,974,813.16     | 6,412,455.00   | China       |
| Corp. [A]   | Nickel Direct<br>Shipping Ore<br>(DMT) |                        |        |        | 96,694.00    | 116,189,535.00     | 2,454,540.00   | Japan       |
| CTP<br>Construction<br>and Mining<br>Corporation –<br>Adlay [A]   | Nickel Direct<br>Shipping Ore<br>(DMT) |                        |        |        | 2,305,272.00 | 2,348,527,414.00   | 50,192,391.00  | China       |
| CTP<br>Construction<br>and Mining<br>Corporation –<br>Dahican [A] | Nickel Direct<br>Shipping Ore<br>(DMT) |                        |        |        | 146,035.00   | 104,760,849.00     | 2,302,977.00   | China       |
| Eramen<br>Minerals, Inc. [C]                                      | Nickel Direct<br>Shipping Ore<br>(DMT) |                        |        |        | 140,100.00   | 207,385,612.00     | 4,508,000.00   | China       |
| Hinatuan Mining<br>Corporation [A]                                | Nickel Direct<br>Shipping Ore<br>(DMT) |                        |        |        | 1,959,970.17 | 1,987,566,306.60   | 42,319,000.00  | China       |

|   |  |           |        |                    | Sales        |                    |               |             |  |
|---|--|-----------|--------|--------------------|--------------|--------------------|---------------|-------------|--|
| Company   | Con                                    | nmodity   |        | Local              |              | Export             |               | Country of  |  |
| Company   | CON                                    | illiouity | Volume | Value              | Volume       | Val                | ue            | destination |  |
|   |  |           | Volume | In PH <del>P</del> | Volume       | In PH <del>P</del> | In US\$       |             |  |
| Libjo Mining<br>Corporation [A]                               | Nickel Direct<br>Shipping Ore<br>(DMT) |           |        |                    | 460,710.78   | 515,890,885.45     | 11,062,039.13 | China       |  |
| LNL Archipelago<br>Minerals, Inc. [D]                         | Nickel Direct<br>Shipping Ore<br>(DMT) |           |        |                    | -            | -                  | -             |             |  |
| Marcventures<br>Mining and<br>Development<br>Corporation [A]  | Nickel Direct<br>Shipping Ore<br>(DMT) |           |        |                    | 1,562,444.16 | 1,675,989,311.25   | 36,628,100.00 | China       |  |
| Oriental<br>Vision Mining<br>Philippines<br>Corporation [C,E] | Nickel Direct<br>Shipping Ore<br>(DMT) |           |        |                    | 108,142.61   | -                  | -             | China       |  |
| Pacific Nickel<br>Philippines,<br>Inc. [D]                    | Nickel Direct<br>Shipping Ore<br>(DMT) |           |        |                    | -            | -                  | -             |             |  |
| Platinum<br>Group Metals<br>Corporation [A]                   | Nickel Direct<br>Shipping Ore<br>(DMT) |           |        |                    | 2,764,301.24 | 3,329,504,746.00   | 71,443,000.00 | China       |  |
| Rio Tuba Nickel<br>Mining Corp. [A]                           | Nickel Direct<br>Shipping Ore<br>(DMT) |           |        |                    | 86,148.93    | 54,424,198.40      | 1,144,000.00  | Australia   |  |
|   | Nickel Direct<br>Shipping Ore<br>(DMT) |           |        |                    | 1,142,836.31 | 1,498,383,602.99   | 31,771,498.75 | China       |  |
|   | Nickel Direct<br>Shipping Ore<br>(DMT) |           |        |                    | 264,842.49   | 513,424,470.52     | 10,956,182.00 | Japan       |  |
| Sinosteel Phils.<br>H. Y. Mining<br>Corporation [D]           | Nickel Direct<br>Shipping Ore<br>(DMT) |           |        |                    | -            | -                  |               |             |  |
| SR Metals,<br>Inc. [A]  | Nickel Direct<br>Shipping Ore<br>(DMT) |           |        |                    | 1,986,533.03 | 2,109,554,949.78   | 44,419,818.55 | China       |  |
| Taganito Mining<br>Corporation [A]                            | Nickel Direct<br>Shipping Ore<br>(DMT) |           |        |                    | 2,316,700.00 | 2,866,594,509.00   | 61,014,946.00 | China       |  |
|   | Nickel Direct<br>Shipping Ore<br>(DMT) |           |        |                    | 417,786.00   | 1,032,604,135.00   | 21,913,591.00 | Japan       |  |
| Wellex Mining<br>Corporation [D]                              | Nickel Direct<br>Shipping Ore<br>(DMT) |           |        |                    | -            | -                  | -             |             |  |
| Zambales<br>Diversified<br>Metals<br>Corporation [A]          | Nickel Direct<br>Shipping Ore<br>(DMT) |           |        |                    | 22,957.05    | 21,386,356.00      | 457,218.00    | China       |  |
| Total   |  |           |        | -                  |              | 89,142,125,053     | 1,877,498,820 |             |  |

- Legend:
  [A] Production and export data obtained from MGB
  [B] Production data obtained from MGB
  [C] Export data obtained from MGB
  [D] No production and/or sales report submitted to the MGB
  [E] Export value not available from reporting templates.

Table 71. Summary of export data 2015, per country

| Country of Destination | Commodity                              | Volume  | In PH <del>P</del> | In US\$    | Percentage |
|------------------------|--|---------|--------------------|------------|------------|
| Australia              | Nickel Direct<br>Shipping Ore<br>(DMT) | 408,579 | 397,431,493        | 12,181,595 | 1%         |

| Country of Destination                 | Commodity                              |                        | Volume     | In PH <del>P</del> | In US\$     | Percentage |
|--|--|------------------------|------------|--------------------|-------------|------------|
| Australia,<br>China                    | Nickel Direct<br>Shipping Ore<br>(DMT) |                        | 2,723,505  | 2,070,247,821      | 45,348,229  | 2%         |
| China                                  | Gold Dore (kgs):                       |                        |            |                    |             |            |
|  |  | Contained gold (kgs)   | 1,017      | 1,435,379,481      | 29,719,602  |            |
|  |  | Contained silver (kgs) | 1,517      | 34,414,715         | 753,287     |            |
|  | Chromite Ore/<br>Concentrate<br>(DMT)  |                        | 4,153      | 43,806,327         | 977,165     |            |
|  | Nickel Direct<br>Shipping Ore<br>(DMT) |                        | 20,690,153 | 30,619,952,158     | 662,093,221 |            |
|  |  |                        |            | 32,133,552,680     | 693,543,276 | 33%        |
| Hong Kong                              | Gold Dore (kgs):                       |                        |            |                    |             |            |
|  |  | Contained gold (kgs)   | 3,933      | 6,617,924,370      | 145,337,567 |            |
|  |  | Contained silver (kgs) | 7,179      | 157,592,543        | 3,316,433   |            |
|  |  |                        |            | 6,775,516,913      | 148,654,000 | 7%         |
| Japan                                  | Chromite Ore/<br>Concentrate<br>(DMT)  |                        | 6,110      | 41,259,296         | 916,527     |            |
|  | Nickel Direct<br>Shipping Ore<br>(DMT) |                        | 1,591,024  | 3,963,797,465      | 87,191,162  |            |
|  |  |                        |            | 4,005,056,761      | 88,107,689  | 4%         |
| Switzerland                            | Gold Dore (kgs):                       |                        |            |                    |             |            |
|  |  | Contained gold (kgs)   | 5,623      | 9,556,897,458      | 210,327,946 |            |
|  |  | Contained silver (kgs) | 3,333      | 76,972,839         | 1,703,073   |            |
|  |  |                        |            | 9,633,870,297      | 212,031,019 | 10%        |
| South Korea                            | Nickel Direct<br>Shipping Ore<br>(DMT) |                        | 107,784    | 297,270,713        | 6,578,355   | 0%         |
| South Korea,<br>India, China,<br>Japan | Copper<br>Concentrate<br>(DMT)         |                        | 187,930    | 11,891,594,113     | 261,779,377 |            |
|  |  | Contained gold (kgs)   | 833        | 1,420,610,356      | 31,114,751  |            |
|  |  | Contained silver (kgs) | 116        | 2,686,081          | 59,190      |            |
|  |  |                        |            | 13,314,890,549     | 292,953,317 | 14%        |
| Australia,<br>Japan, South<br>Korea    | Copper<br>Concentrate<br>(DMT)         |                        | 111,629    | 9,793,742,277      | 267,851,308 |            |
|  |  | Contained gold (kgs)   | 4,433      | 6,726,040,164      | 148,923,883 |            |
|  |  | Contained silver (kgs) | 8,955      | 196,113,893        | 4,150,558   |            |

| Country of<br>Destination | Commodity                      |                        | Volume | In PH <del>P</del> | In US\$       | Percentage |
|---------------------------|--------------------------------|------------------------|--------|--------------------|---------------|------------|
|                           |                                |                        |        | 16,715,896,334     | 420,925,749   | 20%        |
| Japan, Hong<br>Kong       | Copper<br>Concentrate<br>(DMT) |                        | 60,049 | 3,440,139,263      | 76,164,539    |            |
|                           |                                | Contained gold (kgs)   | 2,896  | 4,966,414,084      | 109,888,251   |            |
|                           |                                | Contained silver (kgs) | 2,727  | 64,094,257         | 1,418,930     |            |
|                           |                                |                        |        | 8,470,647,604      | 187,471,720   | 9%         |
| Total                     | ·                              |                        |        | 93,814,381,165     | 2,107,794,948 | 100%       |

Table 71. Summary of export data 2015, per country

| Australia                           |  | Nickel Direct<br>Shipping Ore<br>(DMT) | 123,069    | 88,848,406     | 1,882,400   | 0%  |
|-------------------------------------|--|--|------------|----------------|-------------|-----|
| Australia<br>and Japan              | Copper<br>Concentrate<br>(DMT)         |  | -          | -              | -           |     |
|                                     |  | Contained gold (kgs)                   | 4,252      | 8,137,984,389  | 171,425,347 |     |
|                                     |  | Contained silver (kgs)                 | 148        | 3,867,129      | 81,385      |     |
|                                     |  |  |            | 8,141,851,518  | 171,506,732 | 9%  |
| China                               | Gold Dore<br>(kgs):                    |  |            |                |             |     |
|                                     |  | Contained gold (kgs)                   | 737        | 1,403,986,380  | 29,426,076  |     |
|                                     |  | Contained silver (kgs)                 | 1,202      | 31,824,420     | 670,516     |     |
|                                     | Chromite Ore/<br>Concentrate<br>(DMT)  |  | 29,154     | 181,350,000    | 2,366,000   |     |
|                                     | Nickel Direct<br>Shipping Ore<br>(DMT) |  | 22,745,825 | 25,484,551,232 | 547,337,730 |     |
|                                     |  |  |            | 27,101,712,031 | 579,800,322 | 31% |
| China,<br>Japan, and<br>South Korea | Copper<br>Concentrate<br>(DMT)         |  | 116,443    | 6,959,020,973  | 145,276,410 |     |
|                                     |  | Contained gold (kgs)                   | 699        | 1,316,722,304  | 27,647,964  |     |
|                                     |  | Contained silver (kgs)                 | 75         | 1,898,524      | 40,528      |     |
|                                     |  |  |            | 8,277,641,801  | 172,964,903 | 9%  |
| Hong Kong                           | Gold Dore<br>(kgs):                    |  |            |                |             |     |
|                                     |  | Contained gold (kgs)                   | 3,855      | 7,250,254,765  | 148,047,362 |     |
|                                     |  | Contained silver (kgs)                 | 8,471      | 241,891,638    | 5,096,461   |     |
|                                     |  |  |            |                |             |     |

| Japan                    | Copper<br>Concentrate<br>(DMT)         |                        | 70,149     | 3,478,145,271  | 73,203,397    |      |
|--------------------------|--|------------------------|------------|----------------|---------------|------|
|                          |  | Contained gold (kgs)   | 3,090      | 5,890,915,412  | 124,122,338   |      |
|                          |  | Contained silver (kgs) | 3,037      | 80,014,614     | 1,684,801     |      |
|                          | Chromite Ore/<br>Concentrate<br>(DMT)  |                        | 2,621      | 23,855,376     | 511,030       |      |
|                          | Nickel Direct<br>Shipping Ore<br>(DMT) |                        | 1,080,693  | 2,590,958,620  | 55,037,934    |      |
|                          |  |                        |            | 12,063,889,294 | 254,559,500   | 14%  |
| Japan and<br>South Korea | Copper<br>Concentrate<br>(DMT)         |                        | 84,323     | 10,418,212,070 | 219,441,971   |      |
|                          |  | Contained gold (kgs)   | -          | -              | -             |      |
|                          |  | Contained silver (kgs) | -          | -              | -             |      |
|                          |  |                        |            | 10,418,212,070 | 219,441,971   | 12%  |
| Switzerland              | Gold Dore<br>(kgs):                    |                        |            |                |               |      |
|                          |  | Contained gold (kgs)   | 8,271      | 15,606,881,095 | 319,515,341   |      |
|                          |  | Contained silver (kgs) | 9,040      | 220,942,435    | 4,683,827     |      |
|                          |  |                        |            | 15,827,823,529 | 324,199,168   | 17%  |
| Total                    |  |                        | 24,295,154 | 89,412,125,053 | 1,877,498,820 | 100% |

Table 73. 2016 summary of export data, per ore and destination

| Ore      | Destination                      | In PH <del>P</del> | In US\$        | Percentage |
|----------|----------------------------------|--------------------|----------------|------------|
| Chromite | China                            | 181,350,000.00     | 2,366,000.00   |            |
|          | Japan                            | 23,855,376.49      | 511,029.68     |            |
|          |                                  | 205,205,376.49     | 2,877,029.68   | 0%         |
|          | China, Japan, and<br>South Korea | 6,959,020,973.06   | 145,276,410.17 |            |
| Cannar   | Japan                            | 3,478,145,271.00   | 73,203,397.00  |            |
| Copper   | Japan and South<br>Korea         | 10,418,212,070.00  | 219,441,971.00 |            |
|          |                                  | 20,855,378,314.06  | 437,921,778.17 | 23%        |
|          | Australia and Japan              | 8,137,984,389.00   | 171,425,347.00 |            |
|          | China                            | 1,403,986,380.19   | 29,426,076.32  |            |
|          | China, Japan, South<br>Korea     | 1,316,722,303.65   | 27,647,964.46  |            |
| Gold     | Hong Kong                        | 7,250,254,764.64   | 148,047,361.77 |            |
|          | Japan                            | 5,890,915,412.00   | 124,122,338.00 |            |
|          | Switzerland                      | 15,606,881,094.55  | 319,515,341.15 |            |
|          |                                  | 39,606,744,344.03  | 820,184,428.70 | 44%        |

| Ore         | Destination                  | In PH <del>P</del> | In US\$          | Percentage |
|-------------|------------------------------|--------------------|------------------|------------|
|             | Australia and Japan          | 3,867,129.00       | 81,385.00        |            |
|             | China                        | 31,824,419.52      | 670,515.82       |            |
|             | China, Japan, South<br>Korea | 1,898,524.47       | 40,528.34        |            |
| Silver      | Hong Kong                    | 241,891,638.20     | 5,096,461.49     |            |
|             | Japan                        | 80,014,614.00      | 1,684,801.00     |            |
|             | Switzerland                  | 220,942,434.84     | 4,683,826.97     |            |
|             |                              | 580,438,760.03     | 12,257,518.62    | 1%         |
|             | Australia                    | 88,848,406.40      | 1,882,400.00     |            |
| Nickel      | China                        | 25,484,551,231.77  | 547,337,730.06   |            |
| Nickei      | Japan                        | 2,590,958,620.42   | 55,037,934.43    |            |
|             |                              | 28,164,358,258.59  | 604,258,064.49   | 32%        |
| Grand Total |                              | 89,412,125,053.20  | 1,877,498,819.66 | 100%       |

We can surmise from the tables above that less than 3% of the total sales by participating entities are made to local companies in 2015 and none at all in 2016. Most local sales are made to processing plants. In particular, the sales of Rio Tuba Nickel Mining Corporation and Taganito Mining Corporation are made to two of the processing plants in the country, Coral Bay Nickel Corporation, and Taganito HPAL Nickel Corporation, respectively.

Coral Bay Nickel Corporation operates a Hydrometallurgical Processing Plant in Rio Tuba, Bataraza, Palawan to produce nickel and cobalt sulfide from existing stockpiles of low grade nickel ores from the nickel mine of Rio Tuba Nickel Mining Corporation. The main product is mixed sulfide of nickel and cobalt analyzing 57.2% Ni and 4.2% Co. The mixed sulfide will be in powder form and will be contained in flexible plastic bags for shipment to foreign buyers.

Taganito HPAL Nickel Corporation, on the other hand, is located in Surigao del Norte and is the single largest investment in the mining industry in the Philippines to date. The processing plant is a joint venture of Sumitomo Metal Mining Co., Ltd (62.5%), Nickel Asia Corp. (22.5%) and Mitsui & Co. Ltd. (15%). (Nickel Asia Corp. has since divested 12.5% of its share in Taganito HPAL Nickel Corporation in 2016, reducing its ownership to 10%.) It produces mixed nickel-cobalt sulfides using HPAL technology and exports the raw materials to the Sumitomo Metal Mining Group's nickel refining facilities at Niihama Nickel Refinery and Harima Refinery in Japan.

### **Exports**

Ninety-seven percent and 100% of the total sales in 2015 and 2016, respectively, of participating entities are exported and are concentrated on a handful of countries, such as China, Japan, Australia and Korea, accounting for more than 90% of the total. Nickel, gold, and copper are the top exports in terms of ore value, comprising 99% each in 2015 and 2016 of the total exports of the entities covered. Most nickel exports go to China, while a significant portion of copper exports go to Japan, and most of gold exports are either in Australia, Switzerland, Japan, and Hong Kong. Refer to Tables 73 and 74 for further details.

Table 73. 2015 summary of export data, per ore and destination

| Ore      | Destination | In PH <del>P</del> | In US\$     | Percentage |
|----------|-------------|--------------------|-------------|------------|
|          | China       | 43,806,326.68      | 977,165.4   | 4          |
| Chromite | Japan       | 41,259,295.96      | 916,527.0   | 0          |
|          |             | 85,065,622.64      | 1,893,692.4 | 4 0%       |

| Copper         Australia, Japan, South Korea         9,793,742,277.03         267,851,308.00           Copper         Japan, Hong Kong Ja,440,139,263.00         76,164,539.00         76,164,539.00           South Korea, India, Japan, South Korea         11,891,594,112.67         261,779,376.58         29%           Australia, Japan, South Korea         6,726,040,164.00         148,923,883.00         29%           China         1,435,379,481.13         29,719,602.39         29%           Hong Kong G,617,924,370.00         145,337,566.69         34,966,414,084.00         109,888,251.00           South Korea, India, China, Japan         1,420,610,355.82         31,114,750.62           South Korea, India, China         9,556,897,457.99         210,327,946.40           Australia Ghina         30,723,265,912.94         675,312,000.10         32%           Australia, China         2,070,247,821.20         45,348,228.92         2           China         30,619,952,157.54         662,093,221.02         36,248,289.92         36,248,289.92         36,248,289.92         36,248,289.92         36,248,289.92         36,248,289.92         37,348,699,649.68         813,392,561.28         38%           Australia, Japan, South Korea         297,270,712.80<  | Ore    | Destination      | In PH <del>P</del> | In US\$          | Percentage |
|--|--------|------------------|--------------------|------------------|------------|
| Copper         South Korea, India, China, Japan         11,891,594,112.67         261,779,376.58           Copper         25,125,475,652.70         605,795,223.58         29%           Australia, Japan, South Korea         6,726,040,164.00         148,923,883.00           China         1,435,379,481.13         29,719,602.39           Hong Kong         6,617,924,370.00         145,337,566.69           Gold         Japan, Hong Kong         4,966,414,084.00         109,888,251.00           South Korea, India, China, Japan         1,420,610,355.82         31,114,750.62           Nickel         Australia         39,556,897,457.99         210,327,946.40           30,723,265,912.94         675,312,000.10         32%           Australia, China         2,070,247,821.20         45,348,228.92           China         30,619,952,157.54         662,093,221.02           Japan         3,963,797,464.82         87,191,161.70           South Korea         297,270,712.80         6,578,355.00           37,348,699,649.68         813,392,561.28         38%           Australia, Japan, South Korea         196,113,893.00         4,150,557.94           China         34,414,714.74         753,287.42           Hong Kong         157,592   |        | *                | 9,793,742,277.03   | 267,851,308.00   |            |
| South Korea, India, China, Japan   25,125,475,652.70   605,795,223.58   29%  | Conner | Japan, Hong Kong | 3,440,139,263.00   | 76,164,539.00    |            |
| Australia, Japan, South Korea  China  1,435,379,481.13  29,719,602.39  Hong Kong 6,617,924,370.00 145,337,566.69  Gold  Japan, Hong Kong 4,966,414,084.00 109,888,251.00  South Korea, India, China, Japan Switzerland 9,556,897,457.99 210,327,946.40  30,723,265,912.94 675,312,000.10 32%  Australia Australia, China 2,070,247,821.20 45,348,228.92  China 30,619,952,157.54 662,093,221.02  Japan 3,963,797,464.82 87,191,161.70  South Korea 297,270,712.80 6,578,355.00  Australia, Japan, South Korea China 34,414,714.74 753,287.42  Hong Kong 157,592,542.81 3,316,432.89  Silver Japan, Hong Kong 64,094,257.00 1,418,930.00 South Korea, India, China, Japan Switzerland 76,972,839.00 1,703,072.81  Switzerland 76,972,839.00 1,703,072.81  | Copper |                  | 11,891,594,112.67  | 261,779,376.58   |            |
| South Korea  |        |                  | 25,125,475,652.70  | 605,795,223.58   | 29%        |
| Hong Kong  |        |                  | 6,726,040,164.00   | 148,923,883.00   |            |
| Gold  Japan, Hong Kong 4,966,414,084.00 109,888,251.00 South Korea, India, China, Japan Switzerland 9,556,897,457.99 210,327,946.40  30,723,265,912.94 675,312,000.10 32%  Australia Australia, China 2,070,247,821.20 45,348,228.92 China 30,619,952,157.54 662,093,221.02 Japan 3,963,797,464.82 87,191,161.70 South Korea 297,270,712.80 6,578,355.00  37,348,699,649.68 813,392,561.28 38%  Australia, Japan, South Korea China 34,414,714.74 753,287.42 Hong Kong 157,592,542.81 3,316,432.89 Silver Japan, Hong Kong 64,094,257.00 1,418,930.00 South Korea, India, China, Japan Switzerland 76,972,839.00 1,703,072.81 531,874,327.33 11,401,470.79 1%  |        | China            | 1,435,379,481.13   | 29,719,602.39    |            |
| South Korea, India, China, Japan  Switzerland  9,556,897,457.99  210,327,946.40  30,723,265,912.94  675,312,000.10  32%  Australia  397,431,493.32  12,181,594.64  Australia, China  2,070,247,821.20  45,348,228.92  China  30,619,952,157.54  662,093,221.02  Japan  3,963,797,464.82  87,191,161.70  South Korea  297,270,712.80  6,578,355.00  37,348,699,649.68  813,392,561.28  38%  Australia, Japan, 196,113,893.00  4,150,557.94  South Korea  China  34,414,714.74  753,287.42  Hong Kong  157,592,542.81  3,316,432.89  Silver  Japan, Hong Kong  64,094,257.00  1,418,930.00  South Korea, India, China, Japan  Switzerland  76,972,839.00  1,703,072.81  531,874,327.33  11,401,470.79  1%  |        | Hong Kong        | 6,617,924,370.00   | 145,337,566.69   |            |
| China, Japan           Switzerland         9,556,897,457.99         210,327,946.40           Nickel         Australia         397,431,493.32         12,181,594.64           Australia, China         2,070,247,821.20         45,348,228.92           China         30,619,952,157.54         662,093,221.02           Japan         3,963,797,464.82         87,191,161.70           South Korea         297,270,712.80         6,578,355.00           4         37,348,699,649.68         813,392,561.28         38%           Australia, Japan, South Korea         196,113,893.00         4,150,557.94           South Korea         297,270,712.80         6,578,355.00           Hong Kong         157,592,542.81         3,316,432.89           Silver         Japan, Hong Kong         64,094,257.00         1,418,930.00           South Korea, India, China, Japan         2,686,080.78         59,189.73           China, Japan         76,972,839.00         1,703,072.81           Switzerland         76,972,839.00         1,703,072.81  | Gold   | Japan, Hong Kong | 4,966,414,084.00   | 109,888,251.00   |            |
| Australia   39,723,265,912.94   675,312,000.10   32%     Australia   397,431,493.32   12,181,594.64     Australia, China   2,070,247,821.20   45,348,228.92     China   30,619,952,157.54   662,093,221.02     Japan   3,963,797,464.82   87,191,161.70     South Korea   297,270,712.80   6,578,355.00     To all the straight of the strai |        | , ,              | 1,420,610,355.82   | 31,114,750.62    |            |
| Australia 397,431,493.32 12,181,594.64  Australia, China 2,070,247,821.20 45,348,228.92  China 30,619,952,157.54 662,093,221.02  Japan 3,963,797,464.82 87,191,161.70  South Korea 297,270,712.80 6,578,355.00  37,348,699,649.68 813,392,561.28 38%  Australia, Japan, 196,113,893.00 4,150,557.94  South Korea  China 34,414,714.74 753,287.42  Hong Kong 157,592,542.81 3,316,432.89  Silver Japan, Hong Kong 64,094,257.00 1,418,930.00  South Korea, India, 2,686,080.78 59,189.73  China, Japan  Switzerland 76,972,839.00 1,703,072.81  531,874,327.33 11,401,470.79 1%   |        | Switzerland      | 9,556,897,457.99   | 210,327,946.40   |            |
| Australia, China 2,070,247,821.20 45,348,228.92  China 30,619,952,157.54 662,093,221.02  Japan 3,963,797,464.82 87,191,161.70  South Korea 297,270,712.80 6,578,355.00  Australia, Japan, 196,113,893.00 4,150,557.94  China 34,414,714.74 753,287.42  Hong Kong 157,592,542.81 3,316,432.89  Silver Japan, Hong Kong 64,094,257.00 1,418,930.00  South Korea, India, China, Japan  Switzerland 76,972,839.00 1,703,072.81  531,874,327.33 11,401,470.79 1%  |        |                  | 30,723,265,912.94  | 675,312,000.10   | 32%        |
| Nickel  China 30,619,952,157.54 662,093,221.02  Japan 3,963,797,464.82 87,191,161.70  South Korea 297,270,712.80 6,578,355.00  37,348,699,649.68 813,392,561.28 38%  Australia, Japan, 196,113,893.00 4,150,557.94 South Korea  China 34,414,714.74 753,287.42  Hong Kong 157,592,542.81 3,316,432.89  Silver  Japan, Hong Kong 64,094,257.00 1,418,930.00  South Korea, India, China, Japan  Switzerland 76,972,839.00 1,703,072.81  531,874,327.33 11,401,470.79 1%  |        | Australia        | 397,431,493.32     | 12,181,594.64    |            |
| Nickel         Japan       3,963,797,464.82       87,191,161.70         South Korea       297,270,712.80       6,578,355.00         37,348,699,649.68       813,392,561.28       38%         Australia, Japan, South Korea       196,113,893.00       4,150,557.94         China       34,414,714.74       753,287.42         Hong Kong       157,592,542.81       3,316,432.89         Silver         Japan, Hong Kong       64,094,257.00       1,418,930.00         South Korea, India, China, Japan       2,686,080.78       59,189.73         China, Japan       531,874,327.33       11,401,470.79       1%  |        | Australia, China | 2,070,247,821.20   | 45,348,228.92    |            |
| South Korea   297,270,712.80   6,578,355.00  | Niekol | China            | 30,619,952,157.54  | 662,093,221.02   |            |
| 37,348,699,649.68   813,392,561.28   38%     Australia, Japan, South Korea   196,113,893.00   4,150,557.94     China   34,414,714.74   753,287.42     Hong Kong   157,592,542.81   3,316,432.89     Silver   Japan, Hong Kong   64,094,257.00   1,418,930.00     South Korea, India, China, Japan   2,686,080.78   59,189.73     China, Japan   Switzerland   76,972,839.00   1,703,072.81     531,874,327.33   11,401,470.79   1%   | MICKEI | Japan            | 3,963,797,464.82   | 87,191,161.70    |            |
| Australia, Japan, South Korea  China 34,414,714.74 753,287.42  Hong Kong 157,592,542.81 3,316,432.89  Silver Japan, Hong Kong 64,094,257.00 1,418,930.00  South Korea, India, China, Japan  Switzerland 76,972,839.00 1,703,072.81  531,874,327.33 11,401,470.79 1%  |        | South Korea      | 297,270,712.80     | 6,578,355.00     |            |
| South Korea  China 34,414,714.74 753,287.42  Hong Kong 157,592,542.81 3,316,432.89  Silver Japan, Hong Kong 64,094,257.00 1,418,930.00  South Korea, India, 2,686,080.78 59,189.73 China, Japan  Switzerland 76,972,839.00 1,703,072.81  531,874,327.33 11,401,470.79 1%   |        |                  | 37,348,699,649.68  | 813,392,561.28   | 38%        |
| Silver Hong Kong 157,592,542.81 3,316,432.89  Japan, Hong Kong 64,094,257.00 1,418,930.00  South Korea, India, 2,686,080.78 59,189.73 China, Japan  Switzerland 76,972,839.00 1,703,072.81  531,874,327.33 11,401,470.79 1%  |        |                  | 196,113,893.00     | 4,150,557.94     |            |
| Silver Japan, Hong Kong 64,094,257.00 1,418,930.00  South Korea, India, 2,686,080.78 59,189.73 China, Japan  Switzerland 76,972,839.00 1,703,072.81  531,874,327.33 11,401,470.79 1%   |        | China            | 34,414,714.74      | 753,287.42       |            |
| South Korea, India, 2,686,080.78 59,189.73 China, Japan  Switzerland 76,972,839.00 1,703,072.81  531,874,327.33 11,401,470.79 1%   |        | Hong Kong        | 157,592,542.81     | 3,316,432.89     |            |
| China, Japan       Switzerland     76,972,839.00     1,703,072.81       531,874,327.33     11,401,470.79     1%  | Silver | Japan, Hong Kong | 64,094,257.00      | 1,418,930.00     |            |
| 531,874,327.33 11,401,470.79 1%  |        |                  | 2,686,080.78       | 59,189.73        |            |
|  |        | Switzerland      | 76,972,839.00      | 1,703,072.81     |            |
| Total 93,814,381,165.29 2,107,794,948.19 100%  |        |                  | 531,874,327.33     | 11,401,470.79    | 1%         |
|  | Total  |                  | 93,814,381,165.29  | 2,107,794,948.19 | 100%       |

Table 74. 2016 summary of export data, per ore and destination

| Ore      | Destination                      | In PH <del>P</del> | In US\$        | Percentage |
|----------|----------------------------------|--------------------|----------------|------------|
|          | China                            | 181,350,000.00     | 2,366,000.00   |            |
| Chromite | Japan                            | 23,855,376.49      | 511,029.68     |            |
|          |                                  | 205,205,376.49     | 2,877,029.68   | 0%         |
|          | China, Japan, and<br>South Korea | 6,959,020,973.06   | 145,276,410.17 |            |
| Conner   | Japan                            | 3,478,145,271.00   | 73,203,397.00  |            |
| Copper   | Japan and South<br>Korea         | 10,418,212,070.00  | 219,441,971.00 |            |
|          |                                  | 20,855,378,314.06  | 437,921,778.17 | 23%        |
|          | Australia and Japan              | 8,137,984,389.00   | 171,425,347.00 |            |
|          | China                            | 1,403,986,380.19   | 29,426,076.32  |            |
|          | China, Japan, South<br>Korea     | 1,316,722,303.65   | 27,647,964.46  |            |
| Gold     | Hong Kong                        | 7,250,254,764.64   | 148,047,361.77 |            |
|          | Japan                            | 5,890,915,412.00   | 124,122,338.00 |            |
|          | Switzerland                      | 15,606,881,094.55  | 319,515,341.15 |            |
|          |                                  | 39,606,744,344.03  | 820,184,428.70 | 44%        |

| Ore         | Destination                  | In PH <del>P</del> | In US\$          | Percentage |
|-------------|------------------------------|--------------------|------------------|------------|
|             | Australia and Japan          | 3,867,129.00       | 81,385.00        |            |
|             | China                        | 31,824,419.52      | 670,515.82       |            |
|             | China, Japan, South<br>Korea | 1,898,524.47       | 40,528.34        |            |
| Silver      | Hong Kong                    | 241,891,638.20     | 5,096,461.49     |            |
|             | Japan                        | 80,014,614.00      | 1,684,801.00     |            |
|             | Switzerland                  | 220,942,434.84     | 4,683,826.97     |            |
|             |                              | 580,438,760.03     | 12,257,518.62    | 1%         |
|             | Australia                    | 88,848,406.40      | 1,882,400.00     |            |
| Nickel      | China                        | 25,484,551,231.77  | 547,337,730.06   |            |
| NICKEI      | Japan                        | 2,590,958,620.42   | 55,037,934.43    |            |
|             |                              | 28,164,358,258.59  | 604,258,064.49   | 32%        |
| Grand Total |                              | 89,412,125,053.20  | 1,877,498,819.66 | 100%       |

Note that the local and export sales discussed above are not necessarily correlated to the volume of production per company (Production data is summarized in Tables 75 to 77). Sales during the year may have been sourced from previous years' production, which were reported as beginning stockpile inventory for the current year. Accordingly, unit cost of metal sales during the year maybe the average of prior years and current period costs. Thus, it is also possible for a company to have sales during the year, but not production (as with the case of Rapu-Rapu Minerals, Inc.)

Accordingly, the MSG plans to include the beginning inventory balance (amount and volume) in the reporting template in the next report, as this would assist in determining how much of current year sales were from current year production.

Also, the export data for certain minerals are reported in one sum for two or more countries (e.g., Australia, China for nickel). This is because the data provided by the reporting templates are also as such, i.e., without disaggregation per country. Moving forward, the disaggregation of information per country is also included as a recommendation for the improvement of the reporting template for the next report.

Table 75. Summary of production data of large-scale metallic companies for 2015

|                           |                        | Production | n                  |
|---------------------------|------------------------|------------|--------------------|
| Company                   | Product                | Volume     | Value              |
|                           |                        |            | In PH <del>P</del> |
| Gold with Silver          |                        |            |                    |
| Apex Mining Company,      | Gold Dore              |            |                    |
| Inc. [A]                  | Contained gold (kgs)   | 1,450      | 2,062,293,293      |
|                           | Contained silver (kgs) | 7,947      | 149,382,119        |
| Benguet Corporation -     | Gold Dore              |            |                    |
| Acupan [A]                | Contained gold (kgs)   | 686        | 1,137,774,375      |
|                           | Contained silver (kgs) | 196        | 3,120,116          |
| FCF Minerals Corporation* | Gold Dore              |            |                    |
|                           | Contained gold (kgs)   | -          | -                  |
|                           | Contained silver (kgs) | -          | -                  |

|   |                                  | Production | ı                  |
|---|----------------------------------|------------|--------------------|
| Company                                     | Product                          | Volume     | Value              |
|   |                                  |            | In PH <del>P</del> |
| Filminera Resources                         | Gold Dore                        |            |                    |
| Corporation [A]                             | Contained gold (kgs)             | 5,470      | 9,169,501,495      |
|   | Contained silver (kgs)           | 4,309      | 97,906,341         |
| Greenstone Resources                        | Gold Dore                        |            |                    |
| Corporation [A]                             | Contained gold (kgs)             | 1,492      | 2,524,009,251      |
|   | Contained silver (kgs)           | 988        | 24,220,821         |
| Lepanto Consolidated                        | Gold Dore                        |            |                    |
| Mining Company [A]                          | Contained gold (kgs)             | 659        | 1,109,753,615      |
|   | Contained silver (kgs)           | 1,543      | 35,024,911         |
| Philsaga Mining                             | Gold Dore                        |            |                    |
| Corporation [A]                             | Contained gold (kgs)             | 3,385      | 5,716,457,168      |
|   |                                  | 882        | 20,055,422         |
| Copper with Gold and Silve                  | r                                |            |                    |
| Carmen Copper                               | Copper Concentrate (DMT)         | 170,920    | 9,407,672,461      |
| Corporation [A]                             | Contained gold (kgs)             | 945        | 1,509,271,951      |
|   | Contained silver (kgs)           | 2,358      | 53,276,489         |
| OceanaGold (Phils.), Inc. [A]               | Copper Concentrate (DMT)         | 93,900     | 5,718,912,067      |
|   | Contained gold (kgs)             | 3,809      | 6,318,672,611      |
|   | Contained silver (kgs)           | 8,621      | 197,466,856        |
| Philex Mining Corporation                   | Copper Concentrate (DMT)         | 69,988     | 3,704,163,801      |
| [A]   | Contained gold (kgs)             | 3,356      | 5,689,833,727      |
|   | Contained silver (kgs)           | 3,109      | 70,818,071         |
| Chromite                                    |                                  |            |                    |
| Krominco, Inc. [A]                          | Chromite Ore Concentrate (DMT)   | 3,033      | 23,127,641         |
| Techiron Resources, Inc. [A]                | Chromite Ore Concentrate (DMT)   | 12,469     | 90,400,325         |
| Nickel                                      |                                  |            |                    |
| AAM-PHIL Natural<br>Resources [A]           | Nickel Direct Shipping Ore (WMT) | 261,135    | 164,521,373        |
| Adnama Mining Resources Incorporated [A]    | Nickel Direct Shipping Ore (WMT) | 586,824    | 652,270,014        |
| Agata Mining Ventures Inc. [A]              | Nickel Direct Shipping Ore (WMT) | 1,264,119  | 1,796,478,325      |
| BenguetCorp Nickel Mines,<br>Inc. [C]       | Nickel Direct Shipping Ore (WMT) | -          | -                  |
| Berong Nickel Corp. [A]                     | Nickel Direct Shipping Ore (WMT) | 867,817    | 1,879,304,673      |
| Cagdianao Mining<br>Corporation [A]         | Nickel Direct Shipping Ore (WMT) | 3,178,434  | 2,809,198,060      |
| Carrascal Nickel<br>Corporation [A]         | Nickel Direct Shipping Ore (WMT) | 2,722,206  | 2,070,247,821      |
| Century Peak Corporation -<br>Casiguran [B] | Nickel Direct Shipping Ore (WMT) | 105,007    | 31,907,459         |

| Esperanza [B] (WMT)  Citinickel Mines and Development Corp. [A] (WMT)  CTP Construction and Mining Corporation – Adlay [A]  CTP Construction and Mining Corporation – Dahican [A]  Eramen Minerals, Inc. [A] Nickel Direct (WMT)  Hinatuan Mining Nickel Direct (WMT)  Libjo Mining Corporation [A] Nickel Direct (WMT)  LNL Archipelago Minerals, Inc. [A] Nickel Direct (WMT)  LNL Archipelago Minerals, Inc. [A] Nickel Direct (WMT)  LNL Archipelago Minerals, Inc. [A] Nickel Direct (WMT)  Arcventures Mining and Development Corporation [A] Nickel Direct (WMT)  Pacific Nickel Philippines, Inc. [E] Nickel Direct (WMT)  Pacific Nickel Philippines, Inc. [E] Nickel Direct (WMT)  Platinum Group Metals (WMT)  Rio Tuba Nickel Mining Corporation [C] Nickel Direct (WMT)  Sinosteel Phils. H. Y. Mining Corporation [C] Nickel Direct (WMT)  SR Metals, Inc. [A] Nickel Direct (WMT)  Nickel Direct (WMT) |              | Production |                    |  |  |  |
|--|--------------|------------|--------------------|--|--|--|
| Esperanza [B] (WMT)  Citinickel Mines and Development Corp. [A] (WMT)  CTP Construction and Mining Corporation – Adlay [A]  CTP Construction and Mining Corporation – Mickel Direct (WMT)  Eramen Minerals, Inc. [A] Nickel Direct (WMT)  Hinatuan Mining Nickel Direct (WMT)  Libjo Mining Corporation [A] Nickel Direct (WMT)  LNL Archipelago Minerals, Inc. [A] Nickel Direct (WMT)  LNL Archipelago Minerals, Inc. [A] Nickel Direct (WMT)  Marcventures Mining and Development Corporation [A] Nickel Direct (WMT)  Oriental Vision Mining Philippines Corporation [A] Nickel Direct (WMT)  Pacific Nickel Philippines, Inc. [E] (WMT)  Platinum Group Metals (WMT)  Rio Tuba Nickel Mining Corporation [A] Nickel Direct (WMT)  Sinosteel Phils. H. Y. Mining Corporation [C] (WMT)  SR Metals, Inc. [A] Nickel Direct (WMT)  Taganito Mining Nickel Direct (WMT)   |              | Volume     | Value              |  |  |  |
| Esperanza [B] (WMT)  Citinickel Mines and Development Corp. [A] (WMT)  CTP Construction and Mining Corporation – Adlay [A]  CTP Construction and Mining Corporation – Dahican [A]  Eramen Minerals, Inc. [A] Nickel Direct (WMT)  Hinatuan Mining Nickel Direct (WMT)  Libjo Mining Corporation [A] Nickel Direct (WMT)  LNL Archipelago Minerals, Inc. [A] Nickel Direct (WMT)  LNL Archipelago Minerals, Inc. [A] Nickel Direct (WMT)  LNL Archipelago Minerals, Inc. [A] Nickel Direct (WMT)  Arcventures Mining and Development Corporation [A] Nickel Direct (WMT)  Pacific Nickel Philippines, Inc. [E] (WMT)  Pacific Nickel Philippines, Nickel Direct (WMT)  Pacific Nickel Mining Nickel Direct (WMT)  Rio Tuba Nickel Mining Corporation [A] Nickel Direct (WMT)  Sinosteel Phils. H. Y. Mining Nickel Direct (WMT)  Sinosteel Phils. H. Y. Mining Nickel Direct (WMT)  Sinosteel Driect (WMT)  Taganito Mining Nickel Direct (WMT)   |              |            | In PH <del>P</del> |  |  |  |
| Development Corp. [A] (WMT)  CTP Construction and Mining Corporation – Adlay [A]  CTP Construction and Mining Corporation – Dahican [A]  Eramen Minerals, Inc. [A] Nickel Direct (WMT)  Hinatuan Mining Nickel Direct (WMT)  Libjo Mining Corporation [A] Nickel Direct (WMT)  Libjo Mining Corporation [A] Nickel Direct (WMT)  LNL Archipelago Minerals, Inc. [A] Nickel Direct (WMT)  Marcventures Mining and Development Corporation [A] Nickel Direct (WMT)  Oriental Vision Mining Philippines Corporation [A] Nickel Direct (WMT)  Pacific Nickel Philippines, Inc. [E] Nickel Direct (WMT)  Platinum Group Metals Corporation [A] Nickel Direct (WMT)  Rio Tuba Nickel Mining Corp. [A] Nickel Direct (WMT)  Sinosteel Phils. H. Y. Mining Corporation [C] Nickel Direct (WMT)  SR Metals, Inc. [A] Nickel Direct (WMT)  Taganito Mining Nickel Direct (WMT)   | Shipping Ore | 107,143    | 39,328,197         |  |  |  |
| Mining Corporation – Adlay [A]  CTP Construction and Mining Corporation – (WMT)  Dahican [A]  Eramen Minerals, Inc. [A]  Hinatuan Mining Nickel Direct (WMT)  Libjo Mining Corporation [A]  Libjo Mining Corporation [A]  LNL Archipelago Minerals, Inc. [A]  Marcventures Mining and Development Corporation [A]  Oriental Vision Mining Philippines Corporation [A]  Pacific Nickel Philippines, Inc. [E]  Platinum Group Metals Corporation [A]  Rio Tuba Nickel Mining Nickel Direct (WMT)  Sinosteel Phils. H. Y. Mining Corporation [C]  SR Metals, Inc. [A]  Nickel Direct (WMT)   | Shipping Ore | 1,133,250  | 1,656,744,207      |  |  |  |
| Mining Corporation – Dahican [A]  Eramen Minerals, Inc. [A] Nickel Direct (WMT)  Hinatuan Mining Nickel Direct (WMT)  Libjo Mining Corporation [A] Nickel Direct (WMT)  LNL Archipelago Minerals, Inc. [A] Nickel Direct (WMT)  Marcventures Mining and Development Corporation [A] Nickel Direct (WMT)  Oriental Vision Mining Philippines Corporation [A]  Pacific Nickel Philippines, Inc. [E] Nickel Direct (WMT)  Platinum Group Metals Corporation [A] Nickel Direct (WMT)  Rio Tuba Nickel Mining Nickel Direct (WMT)  Sinosteel Phils. H. Y. Mining Corporation [C] Nickel Direct (WMT)  SR Metals, Inc. [A] Nickel Direct (WMT)  Taganito Mining Nickel Direct (WMT)  | Shipping Ore | 1,998,700  | 2,701,724,798      |  |  |  |
| Hinatuan Mining Corporation [A]  Libjo Mining Corporation [A]  LNL Archipelago Minerals, Nickel Direct (WMT)  Marcventures Mining and Development Corporation (WMT)  [A]  Oriental Vision Mining Philippines Corporation [A]  Pacific Nickel Philippines, Nickel Direct (WMT)  Pacific Nickel Philippines, Nickel Direct (WMT)  Platinum Group Metals Corporation [A]  Nickel Direct (WMT)  Rio Tuba Nickel Mining Corp. [A]  Sinosteel Phils. H. Y. Mining Corporation [C]  SR Metals, Inc. [A]  Nickel Direct (WMT)  Nickel Direct (WMT)   | Shipping Ore | 21,110     | 27,028,557         |  |  |  |
| Corporation [A] (WMT)  Libjo Mining Corporation [A] Nickel Direct (WMT)  LNL Archipelago Minerals, Inc. [A] Nickel Direct (WMT)  Marcventures Mining and Development Corporation [A]  Oriental Vision Mining Philippines Corporation [A]  Pacific Nickel Philippines, Inc. [E] Nickel Direct (WMT)  Platinum Group Metals Corporation [A] Nickel Direct (WMT)  Rio Tuba Nickel Mining Corp. [A] Nickel Direct (WMT)  Sinosteel Phils. H. Y. Mining Corporation [C] Nickel Direct (WMT)  SR Metals, Inc. [A] Nickel Direct (WMT)  Taganito Mining Nickel Direct (WMT)   | Shipping Ore | 398,269    | 565,941,364        |  |  |  |
| LNL Archipelago Minerals, Inc. [A] Nickel Direct (WMT)  Marcventures Mining and Development Corporation [A]  Oriental Vision Mining Philippines Corporation [A]  Pacific Nickel Philippines, Inc. [E] Nickel Direct (WMT)  Platinum Group Metals Corporation [A] Nickel Direct (WMT)  Rio Tuba Nickel Mining Corp. [A] Nickel Direct (WMT)  Sinosteel Phils. H. Y. Mining Corporation [C] Nickel Direct (WMT)  SR Metals, Inc. [A] Nickel Direct (WMT)  Taganito Mining Nickel Direct (WMT)  | Shipping Ore | 2,300,104  | 2,218,734,026      |  |  |  |
| Inc. [A] (WMT)  Marcventures Mining and Development Corporation [A]  Oriental Vision Mining Philippines Corporation [A]  Pacific Nickel Philippines, Inc. [E] (WMT)  Platinum Group Metals (WMT)  Platinum Group Metals (WMT)  Rio Tuba Nickel Mining (WMT)  Rio Tuba Nickel Mining (WMT)  Sinosteel Phils. H. Y. Mining (WMT)  Sinosteel Phils. H. Y. Mining (WMT)  SR Metals, Inc. [A] Nickel Direct (WMT)  Taganito Mining Nickel Direct (WMT)  | Shipping Ore | 608,903    | 607,022,528        |  |  |  |
| Development Corporation [A]  Oriental Vision Mining Philippines Corporation [A]  Pacific Nickel Philippines, Inc. [E]  Platinum Group Metals Corporation [A]  Rio Tuba Nickel Mining Corp. [A]  Sinosteel Phils. H. Y. Mining Corporation [C]  SR Metals, Inc. [A]  Nickel Direct (WMT)  | Shipping Ore | 106,393    | 281,224,605        |  |  |  |
| Philippines Corporation [A] (WMT)  Pacific Nickel Philippines, Inc. [E] (WMT)  Platinum Group Metals (WMT)  Rio Tuba Nickel Mining (WMT)  Sinosteel Phils. H. Y. Mining Corporation [C] (WMT)  SR Metals, Inc. [A] Nickel Direct (WMT)  Taganito Mining Nickel Direct (WMT)  Nickel Direct (WMT)   | Shipping Ore | 1,894,207  | 1,166,052,689      |  |  |  |
| Inc. [E] (WMT)  Platinum Group Metals Corporation [A] Nickel Direct (WMT)  Rio Tuba Nickel Mining Corp. [A] Nickel Direct (WMT)  Sinosteel Phils. H. Y. Mining Corporation [C] (WMT)  SR Metals, Inc. [A] Nickel Direct (WMT)  Taganito Mining Nickel Direct   | Shipping Ore | 505,026    | 577,387,248        |  |  |  |
| Corporation [A] (WMT)  Rio Tuba Nickel Mining Nickel Direct (WMT)  Sinosteel Phils. H. Y. Mining Corporation [C] (WMT)  SR Metals, Inc. [A] Nickel Direct (WMT)  Taganito Mining Nickel Direct   | Shipping Ore | -          | -                  |  |  |  |
| Corp. [A] (WMT)  Sinosteel Phils. H. Y. Mining Corporation [C] (WMT)  SR Metals, Inc. [A] Nickel Direct (WMT)  Taganito Mining Nickel Direct   | Shipping Ore | 3,614,690  | 5,181,957,624      |  |  |  |
| Corporation [C] (WMT)  SR Metals, Inc. [A] Nickel Direct (WMT)  Taganito Mining Nickel Direct  | Shipping Ore | 1,975,233  | 3,688,810,000      |  |  |  |
| (WMT) Taganito Mining Nickel Direct  | Shipping Ore | -          | -                  |  |  |  |
| 0  | Shipping Ore | 2,527,310  | 2,938,996,886      |  |  |  |
|  | Shipping Ore | 5,173,489  | 5,170,562,196      |  |  |  |
| Wellex Mining Corporation Nickel Direct (WMT)  | Shipping Ore | 1,112,814  | 540,792,564        |  |  |  |
| Zambales Diversified Nickel Direct Metals Corporation [C] (WMT)  | Shipping Ore | -          | -                  |  |  |  |
| Total  |              |            | 91,599,350,141     |  |  |  |

<sup>\*</sup>FCF Minerals Corporation has commenced its operations in 2016.

- [A] Production and export data obtained from MGB
  [B] Production data obtained from MGB
  [C] Export data obtained from MGB
  [D] No production and/or sales report submitted to the MGB
  [E] Production value not available from reporting templates

Table 76. Summary of production data of large-scale metallic companies for 2016

| Company                                     | Product                             | Production |                    |
|---|-------------------------------------|------------|--------------------|
|   |                                     | Volume     | Value              |
|   |                                     |            | In PH <del>P</del> |
| Gold with Silver                            |                                     |            |                    |
| Apex Mining Company,                        | Gold Dore                           |            |                    |
| Inc. [A]                                    | Contained gold (kgs)                | 1,597      | 3,253,934,721      |
|   | Contained silver (kgs)              | 9,166      | 256,810,466        |
| Benguet Corporation -                       | Gold Dore                           |            |                    |
| Acupan [B]                                  | Contained gold (kgs)                | 450        | 826,367,963        |
|   | Contained silver (kgs)              | 74         | 1,441,198          |
| FCF Minerals Corporation                    | Gold Dore                           |            |                    |
| [A]   | Contained gold (kgs)                | 254        | 494,692,639        |
|   | Contained silver (kgs)              | 68         | 1,891,251          |
| Filminera Resources                         | Gold Dore                           |            |                    |
| Corporation [A]                             | Contained gold (kgs)                | 6,414      | 13,566,213,132     |
|   | Contained silver (kgs)              | 7,430      | 198,128,951        |
| Greenstone Resources                        | Gold Dore                           |            |                    |
| Corporation [A]                             | Contained gold (kgs)                | 1,949      | 3,735,760,912      |
|   | Contained silver (kgs)              | 2,074      | 50,787,043         |
| Lepanto Consolidated                        | Gold Dore                           |            |                    |
| Mining Company [A]                          | Contained gold (kgs)                | 735        | 1,399,721,328      |
|   | Contained silver (kgs)              | 1,218      | 32,199,889         |
| Philsaga Mining                             | Gold Dore                           |            |                    |
| Corporation [A]                             | Contained gold (kgs)                | 2,676      | 5,127,177,225      |
|   |                                     | 682        | 17,741,122         |
| Copper with Gold and Silve                  | r                                   |            |                    |
| Carmen Copper                               | Copper Concentrate (DMT)            | 175,700    | 9,088,807,112      |
| Corporation [A]                             | Contained gold (kgs)                | 1,050      | 1,994,658,801      |
|   | Contained silver (kgs)              | 3,465      | 89,083,075         |
| OceanaGold (Phils.), Inc. [A]               | Copper Concentrate (DMT)            | 86,856     | 4,889,748,289      |
|   | Contained gold (kgs)                | 4,576      | 8,713,120,373      |
|   | Contained silver (kgs)              | 7,901      | 206,037,320        |
| Philex Mining Corporation                   | Copper Concentrate (DMT)            | 73,109     | 3,781,363,677      |
| [A]   | Contained gold (kgs)                | 3,213      | 6,236,337,705      |
|   | Contained silver (kgs)              | 3,109      | 86,846,077         |
| Chromite                                    |                                     |            |                    |
| Krominco, Inc. [C]                          | Chromite Ore Concentrate (DMT)      | -          | -                  |
| Techiron Resources, Inc. [A]                | Chromite Ore Concentrate (DMT)      | 25,745     | 182,618,406        |
| Nickel                                      |                                     |            |                    |
| AAM-PHIL Natural<br>Resources [A]           | Nickel Direct Shipping Ore (WMT)    | 480,267    | 211,927,147        |
| Adnama Mining Resources<br>Incorporated [A] | Nickel Direct Shipping Ore (WMT)    | 518,014    | 269,899,958        |
| Agata Mining Ventures Inc. [A]              | Nickel Direct Shipping Ore<br>(WMT) | 1,898,625  | 1,327,015,771      |

| Company   | Product                          | Production |                    |
|---|----------------------------------|------------|--------------------|
|   |                                  | Volume     | Value              |
|   |                                  |            | In PH <del>P</del> |
| BenguetCorp Nickel Mines,<br>Inc. [A]                       | Nickel Direct Shipping Ore (WMT) | 677,634    | 1,170,062,782      |
| Berong Nickel Corp. [A]                                     | Nickel Direct Shipping Ore (WMT) | 341,190    | 361,207,144        |
| Cagdianao Mining<br>Corporation [A]                         | Nickel Direct Shipping Ore (WMT) | 1,401,149  | 1,222,853,336      |
| Carrascal Nickel<br>Corporation [A]                         | Nickel Direct Shipping Ore (WMT) | 1,748,181  | 1,462,452,593      |
| Century Peak Corporation -<br>Casiguran [A]                 | Nickel Direct Shipping Ore (WMT) | 325,862    | 59,239,051         |
| Century Peak Corporation -<br>Esperanza [B]                 | Nickel Direct Shipping Ore (WMT) | 301,733    | 79,618,869         |
| Citinickel Mines and<br>Development Corp. [A]               | Nickel Direct Shipping Ore (WMT) | 162,585    | 203,777,022        |
| CTP Construction and<br>Mining Corporation – Adlay<br>[A]   | Nickel Direct Shipping Ore (WMT) | 2,305,180  | 2,348,527,416      |
| CTP Construction and<br>Mining Corporation –<br>Dahican [A] | Nickel Direct Shipping Ore (WMT) | 146,035    | 113,933,032        |
| Eramen Minerals, Inc. [C]                                   | Nickel Direct Shipping Ore (WMT) | -          | -                  |
| Hinatuan Mining<br>Corporation [A]                          | Nickel Direct Shipping Ore (WMT) | 1,958,972  | 1,987,566,307      |
| Libjo Mining Corporation [A]                                | Nickel Direct Shipping Ore (WMT) | 524,669    | 474,242,023        |
| LNL Archipelago Minerals, Inc. [D]                          | Nickel Direct Shipping Ore (WMT) | -          | -                  |
| Marcventures Mining and Development Corporation [A]         | Nickel Direct Shipping Ore (WMT) | 1,824,115  | 1,252,254,852      |
| Oriental Vision Mining Philippines Corporation [C]          | Nickel Direct Shipping Ore (WMT) | -          | -                  |
| Pacific Nickel Philippines,<br>Inc. [D]                     | Nickel Direct Shipping Ore (WMT) | -          | -                  |
| Platinum Group Metals<br>Corporation [A]                    | Nickel Direct Shipping Ore (WMT) | 2,007,084  | 1,712,518,477      |
| Rio Tuba Nickel Mining<br>Corp. [A]                         | Nickel Direct Shipping Ore (WMT) | 1,867,516  | 2,512,750,000      |
| Sinosteel Phils. H. Y. Mining<br>Corporation [D]            | Nickel Direct Shipping Ore (WMT) | -          | -                  |
| SR Metals, Inc. [A]   | Nickel Direct Shipping Ore (WMT) | 1,911,051  | 1,832,161,613      |
| Taganito Mining<br>Corporation [A]                          | Nickel Direct Shipping Ore (WMT) | 4,458,253  | 3,767,742,527      |
| Wellex Mining Corporation [A]                               | Nickel Direct Shipping Ore (WMT) | -          | -                  |
| Zambales Diversified<br>Metals Corporation [A]              | Nickel Direct Shipping Ore (WMT) | 92,863     | 93,484,705         |
| Total   |                                  |            | 91,599,350,141     |
| Legend  |                                  |            |                    |

- Legend
  [A] Production and export data obtained from MGB
  [B] Production data obtained from MGB
  [C] Export data obtained from MGB
  [D] No production and/or sales report submitted to the MGB
  [E] Production value not available from reporting templates

Table 77. Summary of production data of large-scale non-metallic companies for 2015 and 2016

| Company  | Product                 | 2015 Production          |               | 2016 Pro           | duction       |
|--|-------------------------|--------------------------|---------------|--------------------|---------------|
|  |                         | Volume                   | Value (PHP)   | Volume             | Value (PHP)   |
| Concrete Aggregates Corporation  | Basalt                  | 2,404,354 m³             | 727,440,973   | 1,719,234 m³       | 547,024,631   |
| Eagle Cement Corporation   | Limestone for<br>Cement | 2,383,189 MT             | 438,506,866   | 5,146,973 MT       | 947,043,032   |
| Holcim Mining and Development<br>Corporation/Doric Marble<br>Corporation | Limestone for<br>Cement | 2,575,844 MT             | 278,921,686   | 2,228,480 MT       | 393,684,561   |
| Rio Tuba Nickel Mining<br>Corporation                                    | Limestone               | 706032 MT                | 474,757,812   | 481,106 MT         | 347,929,333   |
| Teresa Marble Corporation/Solid Cement Corporation                       | Marbleized<br>Limestone | 12,712.46 m <sup>3</sup> | 8,947,775     | -                  | -             |
|  | Limestone For<br>Cement | 1,921,091. MT            | 378,134,652   | -                  | -             |
| Republic Cement Corporation  | Limestone for<br>Cement | -                        | -             | 1,348,074.54<br>MT | 306,903,459   |
|  | Shale                   | -                        | -             | 216,550.45 MT      | 26,322,945    |
| Total  |                         |                          | 2,306,709,764 |                    | 2,568,907,961 |

## **Employment**

Table 78. Summary of employment data of participating entities for 2015

|  | Local |        |       |       |        |       |            |     |           |       |        |           |       |
|--|-------|--------|-------|-------|--------|-------|------------|-----|-----------|-------|--------|-----------|-------|
|  |       |        | M     | ale   |        |       |            |     |           | Fema  | ale    |           |       |
| Company  | Re    | gular  |       |       | actual |       | Total male | Reg | ular      |       | Contra | actual    |       |
|  | IP    | Non IP | Total | IP    | Non IP | Total | employees  | IP  | Non<br>IP | Total | IP     | Non<br>IP | Total |
| AAM-PHIL Natural<br>Resources Exploration and<br>Development Corporation | -     | 8      | 8     | -     | -      | -     | 8          | -   | 3         | 3     | -      | -         | -     |
| Agata Mining Ventures Inc.   | -     | -      | -     | -     | -      | -     | -          | -   | -         | -     | -      | -         | -     |
| Apex Mining Company, Inc.  | 191   | 1,451  | 1,642 | 16    | 117    | 133   | 1,775      | 13  | 112       | 125   | 1      | 10        | 11    |
| BenguetCorp Nickel Mines,<br>Inc.  | -     | 126    | 126   | -     | 945    | 945   | 1,071      | -   | 25        | 25    | -      | -         | -     |
| Berong Nickel Corp.  | 117   | 176    | 293   | 219   | 132    | 351   | 644        | 25  | 58        | 83    | 13     | 75        | 88    |
| Cagdianao Mining<br>Corporation  | -     | 162    | 162   | -     | -      | -     | 162        | 30  | -         | 30    | -      | -         | -     |
| Carmen Copper<br>Corporation   | -     | 3,234  | 3,234 | -     | 114    | 114   | 3,348      | -   | 236       | 236   | -      | 2         | 2     |
| Carrascal Nickel<br>Corporation  | 2     | 121    | 123   | -     | -      | -     | 123        | -   | 27        | 27    | -      | 1         | 1     |
| Chevron Malampaya LLC  | -     | -      | -     | -     | -      | -     | -          | -   | -         | -     | -      | -         | -     |
| Concrete Aggregates<br>Corporation                                       | -     | 1      | 1     | -     | 1      | -     | 1          | -   | 2         | 2     | -      | ı         | -     |
| FCF Minerals Corporation   | -     | -      | -     | -     | -      | -     | -          | -   | -         | -     | -      | -         | -     |
| Filminera Resources<br>Corporation                                       | -     | 418    | 418   | -     | 8      | 8     | 426        | -   | 58        | 58    | -      | 1         | 1     |
| Galoc Production Company   | -     | 2      | 2     | -     | -      | -     | 2          | -   | 8         | 8     | -      | -         | -     |
| Greenstone Resources<br>Corporation                                      | -     | 341    | 341   | 13    | -      | 13    | 354        | -   | 64        | 64    | -      | -         | -     |
| Hinatuan Mining<br>Corporation   | -     | 168    | 168   | -     | 599    | 599   | 767        | -   | 48        | 48    | -      | 73        | 73    |
| Holcim Development and<br>Mining Corporation                             | -     | -      | -     | -     | -      | -     | -          | -   | -         | -     | -      | -         | -     |
| Krominco, Inc.   | -     | 34     | 34    | -     | 122    | 122   | 156        | 12  | 1         | 12    | -      | ı         | -     |
| Lafarge Holcim<br>Aggregates, Inc.                                       | -     | -      | -     | -     | -      | -     | -          | -   | -         | -     | -      | -         | -     |
| Lepanto Consolidated<br>Mining Company                                   | 217   | 1,148  | 1,365 | 15    | 25     | 40    | 1,405      | 13  | 50        | 63    | 6      | 5         | 11    |
| Leyte Ironsand Corporation   | -     | 85     | 85    | -     | -      | -     | 85         | -   | 15        | 15    | -      | -         | -     |
| Libjo Mining Corporation   | -     | 50     | 50    | -     | 386    | 386   | 436        | -   | 15        | 15    | -      | 12        | 12    |
| LNL Archipelago Minerals, Inc.   | -     | 37     | 37    | -     | -      | -     | 37         | -   | 14        | 14    | -      | -         | -     |
| Marcventures Mining and Development Corporation                          | 35    | 382    | 417   | 315   | 305    | 620   | 1,037      | 5   | 56        | 61    | 4      | 18        | 22    |
| Nido Production Galoc  | -     | -      | -     | -     |        |       | -          | -   | -         |       |        |           |       |
| OceanaGold (Phils.), Inc.  | 189   | 256    | 445   | 10    | 13     | 23    | 468        | 46  | 42        | 88    | 2      | 1         | 3     |
| Pacific Nickel Philippines,<br>Inc.                                      | -     | 44     | 44    | -     | 13     | 13    | 57         | -   | 4         | 4     | -      | 9         | 9     |
| Philex Mining Corporation  | 170   | 1,635  | 1,805 | 59    | 268    | 327   | 2,132      | 7   | 90        | 97    | 8      | 15        | 23    |
| Philsaga Mining<br>Corporation   | 660   | 1,543  | 2,203 | 1,442 | 1,442  | 2,884 | 5,087      | 49  | -         | 49    | -      | -         | -     |

| Local                     |         |            | Fore                    |         |             |                           |
|---------------------------|---------|------------|-------------------------|---------|-------------|---------------------------|
|                           |         | Male       |                         | Fe      | emale       |                           |
| Total female<br>employees | Regular | Consultant | Total male<br>employees | Regular | Contractual | Total female<br>employees |
| 3                         | -       | -          | -                       | -       | -           | -                         |
| -                         | -       | -          | -                       | -       | -           | -                         |
| 136                       | -       | -          | -                       | -       | -           | -                         |
| 25                        | -       | -          | -                       | -       | -           | -                         |
| 171                       |         |            | -                       |         |             | -                         |
| 30                        | -       | -          | -                       | -       | -           | -                         |
| 238                       | -       | -          | -                       | -       | -           | -                         |
| 27                        | -       | -          | -                       | -       | -           | -                         |
| -                         | -       | -          | -                       | -       | -           | -                         |
| 2                         | -       | -          | -                       | -       | -           | -                         |
| -                         | -       | -          | -                       | -       | -           | -                         |
| 59                        | -       | 11         | 11                      | -       | -           | -                         |
| 8                         | 1       | -          | 1                       | -       | -           | -                         |
| 64                        | 3       | 2          | 5                       | -       | -           | -                         |
| 121                       | -       | -          | -                       | -       | -           | -                         |
| -                         | -       | -          | -                       | -       | -           | -                         |
| 12                        | -       | -          | -                       | -       | -           | -                         |
| -                         | -       | -          | -                       | -       | -           | -                         |
| 74                        | -       | -          | -                       | -       | -           | -                         |
| 15                        | -       | 2          | 2                       | -       | -           | -                         |
| 27                        | -       | -          | -                       | -       | -           | -                         |
| 14                        | -       | -          | -                       | -       | -           | -                         |
| 83                        | -       | -          | -                       | -       | -           | -                         |
| -                         | -       | -          | -                       | -       | -           | -                         |
| 91                        | 4       | 29         | 33                      | -       | 1           | 1                         |
| 13                        | -       | -          | -                       | -       | -           | -                         |
| 120                       | -       | -          | -                       | -       | -           | -                         |
| 49                        | -       | -          | -                       | -       | -           | -                         |

|  |    |        |       |       |        |       | Local      |        |           |       |             |           |       |
|--|----|--------|-------|-------|--------|-------|------------|--------|-----------|-------|-------------|-----------|-------|
|  |    |        | M     | ale   |        |       |            | Female |           |       |             |           |       |
| Company  | Re | gular  |       | Contr | actual |       | Total male | Reg    | ular      |       | Contractual |           |       |
|  | IP | Non IP | Total | IP    | Non IP | Total | employees  | IP     | Non<br>IP | Total | IP          | Non<br>IP | Total |
| Platinum Group Metals<br>Corporation (Contractor:<br>Surigao Integrated<br>Resources | -  | 107    | 107   | 71    | 737    | 808   | 915        | -      | 60        | 60    | 3           | 73        | 76    |
| PNOC - Exploration<br>Corporation  | -  | 83     | 83    | -     | 19     | 19    | 102        | -      | 55        | 55    | -           | 5         | 5     |
| Rio Tuba Nickel Mining<br>Corp.  | 18 | 608    | 626   | -     | 20     | 20    | 646        | -      | 56        | 56    | -           | 1         | 1     |
| Shell Philippines<br>Exploration B.V.  | -  | 131    | 131   | -     | 1      | 1     | 132        | -      | 77        | 77    | -           | 2         | 2     |
| Sinosteel Phils. H. Y. Mining<br>Corporation   | -  | 6      | 6     | -     | -      | -     | 6          | -      | 4         | 4     | -           | -         | -     |
| Solid Cement Corporation   | -  | -      | -     | -     | -      | -     | -          | -      | -         | -     | -           | -         | -     |
| SR Metals, Inc.  | -  | -      | -     | -     | -      | -     | -          | -      | -         | -     | -           | -         | -     |
| Taganito Mining<br>Corporation   | 5  | 464    | 469   | 2     | 4,764  | 4,766 | 5,235      | -      | 88        | 88    | -           | 46        | 46    |
| Zambales Diversified<br>Metals Corporation   | -  | 34     | 34    | -     | 261    | 261   | 295        | -      | 13        | 13    | -           | 8         | 8     |

Table 79. Summary of employment data of participating entities for 2016

|  |         |        |       |       |        |       | Local      |         |           |       |        |           |       |
|--|---------|--------|-------|-------|--------|-------|------------|---------|-----------|-------|--------|-----------|-------|
|  |         |        | M     | ale   |        |       |            |         |           | Fema  | ale    |           |       |
| Company  | Regular |        |       | Contr | actual |       | Total male | Regular |           |       | Contra | actual    |       |
|  | IP      | Non IP | Total | IP    | Non IP | Total | employees  | IP      | Non<br>IP | Total | IP     | Non<br>IP | Total |
| AAM-PHIL Natural<br>Resources Exploration and<br>Development Corporation | -       | 8      | 8     | -     | -      | -     | 8          | -       | 3         | 3     | -      | -         | -     |
| Agata Mining Ventures Inc.   | -       | -      | -     | -     | -      | -     | -          | -       | -         | 1     | -      | -         | -     |
| Apex Mining Company, Inc.  | 191     | 1,451  | 1,642 | 16    | 117    | 133   | 1,775      | 13      | 112       | 125   | 1      | 10        | 11    |
| BenguetCorp Nickel Mines,<br>Inc.  | -       | 126    | 126   | -     | 945    | 945   | 1,071      | -       | 25        | 25    | -      | -         | -     |
| Berong Nickel Corp.  | 117     | 176    | 293   | 219   | 132    | 351   | 644        | 25      | 58        | 83    | 13     | 75        | 88    |
| Cagdianao Mining<br>Corporation  | -       | 162    | 162   | -     | -      | -     | 162        | 30      | -         | 30    | -      | -         | -     |
| Carmen Copper<br>Corporation   | -       | 3,234  | 3,234 | -     | 114    | 114   | 3,348      | -       | 236       | 236   | -      | 2         | 2     |
| Carrascal Nickel<br>Corporation  | 2       | 121    | 123   | -     | -      | -     | 123        | -       | 27        | 27    | -      | -         | -     |
| Chevron Malampaya LLC  | -       | -      | -     | -     | -      | -     | -          | -       | -         | -     | -      | -         | -     |
| Concrete Aggregates<br>Corporation                                       | -       | 1      | 1     | -     | -      | -     | 1          | -       | 2         | 2     | -      | -         | -     |
| FCF Minerals Corporation   | -       | -      | -     | -     | -      | -     | -          | -       | -         | -     | -      | -         | -     |
| Filminera Resources<br>Corporation                                       | -       | 418    | 418   | -     | 8      | 8     | 426        | -       | 58        | 58    | -      | 1         | 1     |
| Galoc Production Company   | -       | 2      | 2     | -     | -      | -     | 2          | -       | 8         | 8     | -      | -         | -     |
| Greenstone Resources<br>Corporation                                      | -       | 341    | 341   | 13    | -      | 13    | 354        | -       | 64        | 64    | -      | -         | -     |

| Local                     |         | Foreign    |                         |         |             |                           |  |  |  |  |  |  |  |
|---------------------------|---------|------------|-------------------------|---------|-------------|---------------------------|--|--|--|--|--|--|--|
|                           |         | Male       |                         | Fe      | emale       |                           |  |  |  |  |  |  |  |
| Total female<br>employees | Regular | Consultant | Total male<br>employees | Regular | Contractual | Total female<br>employees |  |  |  |  |  |  |  |
| 136                       | -       | -          | -                       | -       | -           | -                         |  |  |  |  |  |  |  |
| 60                        | -       | -          | -                       | -       | -           | -                         |  |  |  |  |  |  |  |
| 57                        | -       | -          | -                       | -       | -           | -                         |  |  |  |  |  |  |  |
| 79                        | 14      | -          | 14                      | -       | -           | -                         |  |  |  |  |  |  |  |
| 4                         | -       | 3          | 3                       | -       | -           | -                         |  |  |  |  |  |  |  |
| -                         | -       | -          | -                       | -       | -           | -                         |  |  |  |  |  |  |  |
| -                         | -       | -          | -                       | -       | -           | -                         |  |  |  |  |  |  |  |
| 134                       | 1       | -          | 1                       | -       | -           | -                         |  |  |  |  |  |  |  |
| 21                        | -       | -          | -                       | -       | -           | -                         |  |  |  |  |  |  |  |

| Local                     | Foreign |            |                         |         |             |                           |  |
|---------------------------|---------|------------|-------------------------|---------|-------------|---------------------------|--|
|                           | Male    |            |                         | Fe      |             |                           |  |
| Total female<br>employees | Regular | Consultant | Total male<br>employees | Regular | Contractual | Total female<br>employees |  |
| 3                         | -       | -          | -                       | -       | -           | -                         |  |
| 1                         | -       | -          | -                       | -       | -           | -                         |  |
| 136                       | -       | -          | -                       | -       | -           | -                         |  |
| 25                        | -       | -          | -                       | -       | -           | -                         |  |
| 171                       |         |            | -                       |         |             | -                         |  |
| 30                        | -       | -          | -                       | -       | -           | -                         |  |
| 238                       | -       | -          | -                       | -       | -           | -                         |  |
| 27                        | -       | -          | -                       | -       | -           | -                         |  |
| -                         | -       | -          | -                       | -       | -           | -                         |  |
| 2                         | -       | -          | -                       | -       | -           | -                         |  |
| -                         | -       | -          | -                       | -       | -           | -                         |  |
| 59                        | -       | 11         | 11                      | -       | -           | -                         |  |
| 8                         | 1       | -          | 1                       | -       | -           | -                         |  |
| 64                        | 3       | 2          | 5                       | -       | -           | -                         |  |

|  | Local |        |       |         |            |         |           |    |           |        |     |           |       |
|--|-------|--------|-------|---------|------------|---------|-----------|----|-----------|--------|-----|-----------|-------|
|  |       |        | M     | ale     |            |         |           |    |           | Fema   | ale |           |       |
| Company  | Re    | gular  | Contr | ractual | Total male | Regular |           |    | Contra    | actual |     |           |       |
|  | IP    | Non IP | Total | IP      | Non IP     | Total   | employees | IP | Non<br>IP | Total  | IP  | Non<br>IP | Total |
| Hinatuan Mining<br>Corporation   | -     | 168    | 168   | -       | 599        | 599     | 767       | -  | 48        | 48     | -   | 73        | 73    |
| Holcim Development and<br>Mining Corporation   | -     | -      | -     | -       | -          | -       | -         | -  | -         | -      | -   | -         | -     |
| Krominco, Inc.   | -     | 34     | 34    | -       | 122        | 122     | 156       | 12 | -         | 12     | -   | -         | -     |
| Lafarge Holcim<br>Aggregates, Inc.   | -     | -      | -     | -       | -          | -       | -         | -  | -         | -      | -   | -         | -     |
| Lepanto Consolidated<br>Mining Company   | 217   | 1,148  | 1,365 | 15      | 25         | 40      | 1,405     | 13 | 50        | 63     | 6   | 5         | 11    |
| Leyte Ironsand Corporation   | -     | 85     | 85    | -       | -          | -       | 85        | -  | 15        | 15     | -   | -         | -     |
| Libjo Mining Corporation   | -     | 50     | 50    | -       | 386        | 386     | 436       | -  | 15        | 15     | -   | 12        | 12    |
| LNL Archipelago Minerals, Inc.   | -     | 37     | 37    | -       | -          | -       | 37        | -  | 14        | 14     | -   | -         | -     |
| Marcventures Mining and Development Corporation                                      | 35    | 382    | 417   | 315     | 305        | 620     | 1,037     | 5  | 56        | 61     | 4   | 18        | 22    |
| Nido Production Galoc  | -     | -      | -     | -       | -          | -       | -         | -  | -         | -      | -   | -         | -     |
| OceanaGold (Phils.), Inc.  | 189   | 256    | 445   | 10      | 13         | 23      | 468       | 46 | 42        | 88     | 2   | 1         | 3     |
| Pacific Nickel Philippines,<br>Inc.  | -     | 44     | 44    | -       | 13         | 13      | 57        | -  | 4         | 4      | -   | 9         | 9     |
| Philex Mining Corporation  | 170   | 1,635  | 1,805 | 59      | 268        | 327     | 2,132     | 7  | 90        | 97     | 8   | 15        | 23    |
| Philsaga Mining<br>Corporation   | 660   | 1,543  | 2,203 | 1,442   | 1,442      | 2,884   | 5,087     | 49 | -         | 49     | -   | -         | -     |
| Platinum Group Metals<br>Corporation (Contractor:<br>Surigao Integrated<br>Resources | -     | 107    | 107   | 71      | 737        | 808     | 915       | -  | 60        | 60     | 3   | 73        | 76    |
| PNOC - Exploration<br>Corporation  | -     | 83     | 83    | -       | 19         | 19      | 102       | -  | 55        | 55     | -   | 5         | 5     |
| Rio Tuba Nickel Mining<br>Corp.  | 18    | 608    | 626   | -       | 20         | 20      | 646       | -  | 56        | 56     | -   | 1         | 1     |
| Shell Philippines<br>Exploration B.V.  | -     | 131    | 131   | -       | 1          | 1       | 132       | -  | 77        | 77     | -   | 2         | 2     |
| Sinosteel Phils. H. Y. Mining<br>Corporation   | -     | 6      | 6     | -       | -          | -       | 6         | -  | 4         | 4      | -   | -         | -     |
| Solid Cement Corporation   | -     | -      | -     | -       | -          | -       | -         | -  | -         | -      | -   | -         | -     |
| SR Metals, Inc.  | -     | -      | -     | -       | -          | -       | -         | -  | -         | -      | -   | -         | -     |
| Taganito Mining<br>Corporation   | 5     | 464    | 469   | 2       | 4,764      | 4,766   | 5,235     | -  | 88        | 88     | -   | 46        | 46    |
| Zambales Diversified<br>Metals Corporation   | -     | 34     | 34    | -       | 261        | 261     | 295       | -  | 13        | 13     | -   | 8         | 8     |

| Local                     | Foreign |            |                         |         |             |                           |  |
|---------------------------|---------|------------|-------------------------|---------|-------------|---------------------------|--|
|                           |         | Male       |                         | Female  |             |                           |  |
| Total female<br>employees | Regular | Consultant | Total male<br>employees | Regular | Contractual | Total female<br>employees |  |
| 121                       | -       | -          | -                       | -       | -           | -                         |  |
| -                         | -       | -          | -                       | -       | -           | -                         |  |
| 12                        | -       | -          | -                       | -       | -           | -                         |  |
| -                         | -       | -          | -                       | -       | -           | -                         |  |
| 74                        | -       | -          | -                       | -       | -           | -                         |  |
| 15                        | -       | 2          | 2                       | -       | -           | -                         |  |
| 27                        | -       | -          | -                       | -       | -           | -                         |  |
| 14                        | -       | -          | -                       | -       | -           | -                         |  |
| 83                        | -       | -          | -                       | -       | -           | -                         |  |
| -                         | -       | -          | -                       | -       | -           | -                         |  |
| 91                        | 4       | 29         | 33                      | -       | 1           | 1                         |  |
| 13                        | -       | -          | -                       | -       | -           | -                         |  |
| 120                       | -       | -          | -                       | -       | -           | -                         |  |
| 49                        | -       | -          | -                       | -       | -           | -                         |  |
| 136                       | -       | -          | -                       | -       | -           | -                         |  |
| 60                        | -       | -          | -                       | -       | -           | -                         |  |
| 57                        | -       | -          | -                       | -       | -           | -                         |  |
| 79                        | 14      | -          | 14                      | -       | -           | -                         |  |
| 4                         | -       | 3          | 3                       | -       | -           | -                         |  |
| -                         | -       | -          | -                       | -       | -           | -                         |  |
| -                         | -       | -          | -                       | -       | -           | -                         |  |
| 134                       | 1       | -          | 1                       | -       | -           | -                         |  |
| 21                        | -       | -          | -                       | -       | -           | -                         |  |

Participating entities not included in the table above did not provide detailed employment data in the reporting template submitted.

Based on the data available, we see that the participating entities employ IPs in their operations (4,003 and 1,781 identified in 2015 and 2016, respectively, including both regular and contractual employees). Notable as well that there are 71 and 78 foreign employees in 2015 and 2016, respectively, identified for the participating entities covered by this report , which is less than 1% of the total workforce employed; hence represents that labor is substantially sourced locally.

## The extractive industry and total government revenues

This section provides a snapshot of the contributions of the extractive industry to total government revenues, particularly to the BOC and BIR.

Taxes paid to LGUs are not included as data per sector is currently not available. Conversely, taxes paid to the MGB and DOE are purely from the extractive industry, thus, no such analysis is needed.

Table 80. **2015 BOC and BIR revenues from extractive industries in absolute terms and as percentage of total government revenues** 

| Type of tax                             | Total for 2015  | Sector                                 | Amount         | Percentage of Total |
|---|-----------------|--|----------------|---------------------|
| BOC                                     |                 |  |                |                     |
| Customs duties                          | 56,611,000,000  | Large-scale metallic companies         | 28,683,212     | 0.05%               |
|   |                 | Large-scale non-<br>metallic companies | 130,858,223    | 0.23%               |
|   |                 | Oil and gas companies                  | 55,814,511     | 0.10%               |
|   |                 | Coal companies                         | 5,011,369      | 0.01%               |
|   |                 |  | 220,367,315    | 0.39%               |
| VAT on imported materials and equipment | 274,695,000,000 | Large-scale metallic companies         | 284,320,929    | 0.10%               |
|   |                 | Large-scale non-<br>metallic companies | 796,668,254    | 0.29%               |
|   |                 | Oil and gas companies                  | 137,117,819    | 0.05%               |
|   |                 | Coal companies                         | 10,015,841     | 0.00%               |
|   |                 |  | 1,228,122,843  | 0.45%               |
| Excise tax on imported goods            | 31,822,000,000  | Large-scale metallic companies         | 24,223         | 0.00%               |
|   |                 | Large-scale non-<br>metallic companies | 6,758,603      | 0.02%               |
|   |                 | Oil and gas companies                  | 308,994        | 0.00%               |
|   |                 | Coal companies                         | 172,583        | 0.00%               |
|   |                 |  | 7,264,403      | 0.02%               |
| BIR                                     |                 |  |                |                     |
| Corporate income tax                    | 206,928,420,000 | Large-scale metallic companies         | 1,985,666,908  | 0.96%               |
|   |                 | Large-scale non-<br>metallic companies | 4,704,524,810  | 2.27%               |
|   |                 | Oil and gas companies                  | 6,057,331,655  | 2.93%               |
|   |                 | Coal companies                         | -              | 0.00%               |
|   |                 |  | 12,747,523,373 | 6.16%               |
| Excise tax on minerals                  | 158,319,210,000 | Large-scale metallic companies         | 1,163,236,733  | 0.73%               |
|   |                 | Large-scale non-<br>metallic companies | 67,734,697     | 0.04%               |
|   |                 | Oil and gas companies                  | -              | 0.00%               |
|   |                 | Coal companies                         | -              | 0.00%               |
|   |                 |  | 1,230,971,430  | 0.78%               |

| Type of tax | Total for 2015  | Sector                                 | Amount        | Percentage of Total |
|-------------|-----------------|--|---------------|---------------------|
| Final tax   | 282,833,180,000 | Large-scale metallic companies         | 189,403,103   | 0.07%               |
|             |                 | Large-scale non-<br>metallic companies | 151,425,261   | 0.05%               |
|             |                 | Oil and gas companies                  | 2,639,231,703 | 0.93%               |
|             |                 | Coal companies                         | 10,495,427    | 0.00%               |
|             |                 |  | 2,990,555,494 | 1.06%               |

Table 81. 2016 BOC and BIR revenues from extractive industries in absolute terms and as percentage of total government revenues

| BOC<br>Customs duties                   | 61,366,000,000  |  |                |       |
|---|-----------------|--|----------------|-------|
| Customs duties                          | 61,366,000,000  |  |                |       |
|   |                 | Large-scale metallic companies         | 18,467,903     | 0.03% |
|   |                 | Large-scale non-<br>metallic companies | 63,072,201     | 0.10% |
|   |                 | Oil and gas companies                  | 81,677,093     | 0.13% |
|   |                 | Coal companies                         | 3,609,146      | 0.01% |
|   |                 |  | 166,826,343    | 0.27% |
| VAT on imported materials and equipment | 290,840,000,000 | Large-scale metallic companies         | 182,867,962    | 0.06% |
|   |                 | Large-scale non-<br>metallic companies | 456,014,830    | 0.16% |
|   |                 | Oil and gas companies                  | 191,836,792    | 0.07% |
|   |                 | Coal companies                         | 7,496,871      | 0.00% |
|   |                 |  | 838,216,455    | 0.29% |
| Excise tax on imported goods            | 41,500,000,000  | Large-scale metallic companies         | 41,587         | 0.00% |
|   |                 | Large-scale non-<br>metallic companies | 5,223,654      | 0.01% |
|   |                 | Oil and gas companies                  | 2,102,015      | 0.01% |
|   |                 | Coal companies                         | 9,681          | 0.00% |
|   |                 |  | 7,376,937      | 0.02% |
| BIR                                     |                 |  |                |       |
| Corporate income tax                    | 232,791,040,000 | Large-scale metallic companies         | 2,038,651,033  | 0.88% |
|   |                 | Large-scale non-<br>metallic companies | 5,348,673,317  | 2.30% |
|   |                 | Oil and gas companies                  | 6,081,155,133  | 2.61% |
|   |                 | Coal companies                         | -              | 0.00% |
|   |                 |  | 13,468,479,483 | 5.79% |

| Type of tax            | Total for 2016  | Sector                                 | Amount        | Percentage of Total |
|------------------------|-----------------|--|---------------|---------------------|
| Excise tax on minerals | 163,505,320,000 | Large-scale metallic companies         | 1,190,129,520 | 0.73%               |
|                        |                 | Large-scale non-<br>metallic companies | 78,772,220    | 0.05%               |
|                        |                 | Oil and gas companies                  | -             | 0.00%               |
|                        |                 | Coal companies                         | -             | 0.00%               |
|                        |                 |  | 1,268,901,740 | 0.78%               |
| Final tax              | 232,791,040,000 | Large-scale metallic companies         | 201,284,581   | 0.09%               |
|                        |                 | Large-scale non-<br>metallic companies | 79,667,390    | 0.03%               |
|                        |                 | Oil and gas companies                  | 592,175,098   | 0.25%               |
|                        |                 | Coal companies                         | 91,282,816    | 0.04%               |
|                        |                 |  | 964,409,885   | 0.41%               |

## III. Revenue allocations

## A. Distribution of extractive industry revenues

As discussed in the previous PH-EITI report, the main taxes levied on the mining sector are corporate income tax, excise tax on minerals and royalties on mineral reservations, while the major oil and gas levies are the government's share of oil and gas production, corporate income tax and withholding tax on profit remittance to principal. The BIR is the main body responsible for collecting taxes paid to central government, while the MGB and the DOE collect sector levies for mining and coal, oil and gas, respectively. LGUs are responsible for collecting subnational payments.

Estimated national government revenues recorded in the national budget are classified as tax and non-tax revenues, regardless of whether these are received in cash or in kind. These estimated revenues are also recorded based on source and based on collecting department/agency

All revenues from the extractive industry sector other than those directly collected by LGUs including business and real property taxes and IP royalty payments which are received directly by IPs are recorded in the national budget. The details of these tax and non-tax revenues can be found in DBM website.<sup>1</sup>

Other information on the LGU budget process, revenue management and the COA audit process may be found in the first and second PH-EITI reports.

#### LGU share in the national budget

LGUs have a 40% share from the three types of national wealth shown in Table 53. However, as prescribed in DAO 2010-21², 10% of royalty income on mineral reservations are appropriated by the MGB, while the remaining 90% of royalty income is shared between the national government and LGUs.

<sup>1</sup> Tax Revenues Program, by Collecting Department/ Agency, By Source FY 2014-2018: http://www.dbm.gov.ph/wp-content/uploads/BESF/BESF2016/C3.pdf

<sup>1</sup> Non-tax Revenues Program, by Collecting Department/Agency, By Source, FY 2014-2018: http://www.dbm.gov.ph/wp-content/uploads/BESF/BESF2016/C4.pdf

<sup>2</sup> Section 13, Implementing Rules and Regulations of RA 7942, The Philippine Mining Act of 1995

Table 82. Sources of national wealth and related collecting government agency

| Type of national wealth         | Collecting government agency | Frequency of release to LGUs |  |
|---------------------------------|------------------------------|------------------------------|--|
| Royalty on mineral reservations | MGB                          | Annual                       |  |
| Energy resources production     | DOE                          | Annual                       |  |
| Mining taxes                    | BIR                          | Quarterly                    |  |

## **Budgeting and Expenditure**

### Local government budgeting process

Budget preparation consists of four major activities by the heads of local departments and offices, the Local Finance Committee, and the local chief executive, a summary of which is provided below. The procedures, deliverables and timelines are detailed in the second PH-EITI report.

Figure 28. Local government budgeting process



#### Allocation

Section 24 of the LGC provides that shares from the national wealth of LGUs such as the excise taxes and royalties are to be appropriated by their respective sanggunian to finance local development and livelihood projects. As noted in the second PH-EITI report, share in national wealth arising from excise taxes on mining activities and royalties on mineral reservations forms part of an LGUs' general fund, making it difficult to track how LGUs are spending these revenues. The LGC requires collections from national wealth be spent for development of local communities. In the case of energy resources, 80% of the LGU's share must be applied solely to lower electricity cost in the LGU where the source of energy is located.

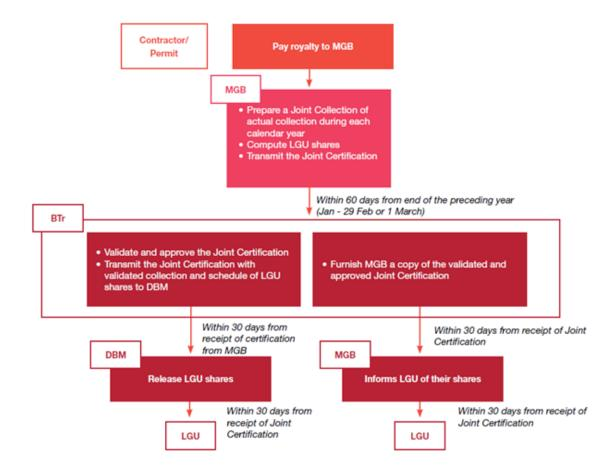
From roadshows conducted by PH-EITI, LGUs shared the challenges under existing monitoring tools that limit the disaggregation of data particularly on national wealth with respect to its type (e.g. excise tax or royalty), the year it pertains to (i.e., year of collection), and source. Consequently, LGUs are unable to appropriately allocate these funds to programs concerning environmental protection and social development as prescribed under the prevailing Local Government Code, and are instead consolidated into a general pool used to finance day to day expenses and other LGU projects.

To address this issue, DOF and DBM have released Joint Circular No. 2016-1 to streamline the process of releasing funds authorized for LGUs, including share in national wealth. As discussed in Section I, *The legal framework*, of this chapter, this will cover disbursements in 2017.

### Royalty income on mineral reservations collection and transfer

DOF-DBM-DILG-DENR Joint Circular No. 2010-1 (Annex U) outlines the roles and responsibilities of national government agencies in the collection and release of shares in royalty income to LGUs. It also provides for the procedure and the timelines for submission of documentation and release of the funds, as shown in Figure 29. Further details on the process are included in the second PH-EITI report.

Figure 29. Release of share in national wealth: royalty income from mineral reservation



#### Excise tax collection and transfer

DOF-DBM-DILG-DENR Joint Circular No. 2009-1 (Annex V) outlines the roles and responsibilities of these departments in excise tax collection and release of funds to LGUs. It also provides for the procedure and the timelines for submission of documentation and release of the funds, as shown in Figure 30. Further details on the process are included in the second PH-EITI report

Extractive Companies Pay Excise Tax to BIR Within 15 days after the end calendar quarter when minerals were removed Prepare and approve a Joint Certification of actual collection for each quarter Schedule LGU shares 15 March of the 15 June 15 Sept 15 Dec 31 Jan of 31 July 31 Oct 30 Apr of ensuing year DBM DBM DBM DBM Within February of ensuing year Within February of ensuing year LGU LGU

Figure 30. Release of share in national wealth: excise taxes

# **COA audit process**

The COA's New Government Accounting System (NGAS) provides accounting and disbursement guidelines for LGUs. It simplifies government accounting and conforms to international accounting standards. Under this system, LGUs are required to generate periodic financial statements. COA examines and audits the revenue, receipts and expenditures of LGUs. Further details on the COA audit process and on the common audit findings are included in the previous PH-EITI reports.

In 2016, COA issued the audit report on the 2016 financial statements of government agencies, including the agencies involved in regulating the extractive industry. Common audit findings on cash and revenues, which deals on the financial areas that are most relevant to the reconciliation procedures for cash flows from extractive industry, include the following:

- i. Gaps in the process of recording and reconciliation of cash accounts and bank balances and of accounts receivable balances
- ii. Compliance with established procedures and coordination with other units in recording and reporting government revenue
- iii. Improvement in the review process of long outstanding accounting receivables

Audit reports issued by COA may be accessed through its website.<sup>3</sup>

<sup>3</sup> http://www.coa.gov.ph/index.php/reports/annual-audit-report

### National revenue classification systems and international standards

Each revenue stream covered by this report is referenced to a corresponding Government Finance Statistics (GFS) Code introduced by the International Monetary Fund (IMF). Several EITI compliant countries and EITI candidates have adopted the GFS reporting system in reporting data and for use in the national presentation. Using the GFS codes facilitates linking the Philippines' EITI report to other public financial management information systems and ensures international comparability. Below are the local revenue streams mapped to the GFS Codes.

Note, however, that while Royalty for IPs is tagged under NCIP, this is not paid to NCIP but rather, is paid directly to the IPs. NCIP is only responsible for monitoring these payments and facilitating the negotiation process between IPs and mining companies.

Table 83. Local revenue streams mapped to GFS codes

| Government agency | Government agency revenue stream                                  | GFS codes |
|-------------------|---|-----------|
| BIR               | Excise tax on minerals  | 1142E     |
| BIR               | Corporate income tax  | 1112E1    |
| BIR               | Withholding tax - Foreign shareholder dividends                   | 1112E1    |
| BIR               | Withholding tax - Profit remittance to principal                  | 1112E1    |
| BIR               | Withholding tax - Royalties to claim owners                       | 1415E1    |
| BIR               | Withholding tax - Improperly accumulated retained earnings (IAET) | 1112E2    |
| BOC               | Customs duties  | 1151E     |
| BOC               | VAT on imported materials and equipment                           | 1151E     |
| BOC               | Excise tax on imported goods (e.g. petroleum products)            | 1151E     |
| PPA               | Wharfage fees   | 1151E     |
| MGB               | Royalty on mineral reservation                                    | 1415E1    |
| MGB               | Occupation fees (only applicable to mining)                       | 114521E   |
| MGB               | Others (e.g. penalties, fines, etc.)                              | 143E      |
| LGU               | Tax on sand, gravel and other quarry resources                    | 114521E   |
| LGU               | Local business tax (paid either in mine site or head office)      | 114521E   |
| LGU               | Real property tax - Basic   | 113E      |
| LGU               | Real property tax - Special Education Fund (SEF)                  | 113E      |
| LGU               | Occupation fees   | 114521E   |
| LGU               | Mayor's permit  | 114521E   |
| LGU               | Community tax   | 116E      |
| NCIP              | Royalty for IPs   | 1415E1    |
| NCIP              | Field Based Investigation Fee                                     | 1422E     |
| DOE               | Government share from oil and gas production                      | 1415E31   |
| DOE               | Annual rental fees for retained area after exploration            | 1415E5    |

# B. Revenue management and expenditures of the national government

The 1987 Philippine Constitution and various issuances by the President lay down the framework for budget processes and revenue management in the Philippines.

A detailed discussion of the national budget process and revenue management is found in the first PH-EITI Report.

PH-EITI Report

## Proposed reform: Public dissemination of national budget and forecasted revenues

There are ongoing reforms to improve public fiscal management and these are planned to be institutionalized through the proposed Public Financial Management (PFM) law (Senate Bill No. 2750). One of the main proponents of the bill is Vice President Maria Leonor Robredo (when she was congresswoman for the 3rd District of Camarines Sur). The PFM Reform Program seeks to clarify, simplify, improve and harmonize the financial management processes and information systems of the public sector and, as necessary, reengineer and integrate the relevant systems in the COA, DBM, DOF and implementing agencies. The desired result is that the national government is able to perform its functions of maintaining fiscal discipline, fund allocation efficiency and operational efficiency for effective delivery of public services.

To date, the bill remains pending in Congress. To prepare for its enactment, the government aligned current policies and regulations with the bill's provisions, invested in capacity-building efforts for PFM professionals in public service and in particular, DBM completed its institutional strengthening efforts to better monitor the performance of agencies and enforce standards of fiscal openness.

On 15 May 2017, another bill was filed by Senators Loren Legarda and Joel Villanueva surrounding PFM. Senate Bill No. 1450, also known as the Budget Reform Act, aims to modernize the country's legal framework for PFM by institutionalizing reforms in budgeting and strengthening the oversight functions of Congress over the budgeting process. Apart from clarifying the definition of savings, augmentation, and realignment in line with judicial pronouncements, it also provides parameters on the implementation of a re-enacted national budget. Moreover, the bill creates the Office of the Comptroller General to assist the COA in enforcing accounting and auditing rules and in monitoring the compliance of agencies to audit findings. As of date, the bill has passed through the Committee on Finance and is now with a Technical Working Group that was created specifically for the bill.

# IV. Social and environmental spending

# A. Funds and expenditures by extractive companies

Mining companies are required to establish social and environmental funds for the development of mining communities, and for the protection and enhancement of impacted areas through the Social Development and Management Program (SDMP) and the Environmental Protection and Enhancement Program (EPEP), respectively. For the enforcement of safety and health measures to company employees and community members, mining companies are required as well to implement the Safety and Health Program (SHP). SDMP, EPEP, and SHP are collectively referred to as mandatory funds and expenditures. Mining companies also promote goodwill to the community through discretionary social expenditures in the form of CSR activities. Mandatory funds and expenditures are discussed in detail in Chapter 2, *Financial reconciliation*, under Section 6, *Scope of the report*.

Mining companies are required to report mandatory social, environment, and safety and health expenditures to the MGB, while CSR activities are usually reported in company annual reports and in their respective websites. For the purposes of PH-EITI reports, participating companies have also disclosed information on these expenditures in their reporting templates.

### 1. Mandatory funds and expenditures by extractive companies

EPEP, SDMP, and SHP are three major programs required by DAO No. 2010-21, the Revised Implementing Rules and Regulations of the Philippine Mining Act of 1995 (and DAO No. 2000-98 for SHP). Mining companies are required to establish these funds to ensure the availability of financing for their implementation.

Moreover, aside from EPEP, DAO No. 2010-21 mandates mining companies to establish an environmental guarantee fund mechanism known as the Contingent Liability Rehabilitation Fund (CLRF), which funds deposited in trust to ensure just and timely compensation for damages and sustainable rehabilitation in the event of environmental mishaps such as the (1) Mine Rehabilitation Fund (which includes Monitoring Trust Fund and Rehabilitation Cash Fund); (2) Mine Waste and Tailings Fee Reserve Fund; and (3) Final Mine Rehabilitation and/or Decommissioning Fund (.

The results of the reconciliation process for the above mandatory expenditures and funds are discussed in Chapter 2, *Financial reconciliation*. Meanwhile, funds composing the CLRF are detailed in Section 6, *Scope of the report*, in Chapter 2.

Mandatory expenditures are not remitted to MGB and do not form part of government coffers, but are primarily incurred for the benefit of the host and neighboring communities and protection and preservation of impacted areas. In practice, these are provided in-kind by the companies to third party recipients in compliance with DAO No. 2010-21.

### **SDMP**

SDMP is formulated to fulfill social obligations enhancing the development of communities that are directly and/or indirectly affected by the mining project. The amount is computed as 1.5% of the prior year's operating expenses, as further required by DAO No. 2010-21. SDMP is allocated as follows:

| Program  | Allocation |
|--|------------|
| Social Development & Management (host and neighboring communities) | 75%        |
| Development of Mining Technology and Geosciences                   | 10%        |
| Information, Education and Communication                           | 15%        |

Table 84 and 85 enumerate the SDMP expenses and allocations of the participating companies as summarized from their respective reporting templates and from the MGB reporting templates. Details per project are included in Annex W and X.

Table 84. SDMP of participating metallic and non-metallic entities, 2015

|     |  |  | Cumulative costs t  | o date  |            |                          |
|-----|--|--|---|---|------------|--------------------------|
| No. | Company  | Social development and management (host and neighboring communities) | Development<br>of Mining<br>Technology and<br>Geosciences | Information,<br>Education and<br>Communication<br>(IEC) | Total      | Operating Cost for 2014  |
| 1   | AAM-PHIL Natural Resources<br>Exploration and Development<br>Corporation | 736,466  | 50,000  | 122,450   | 908,916    | 917,798,873              |
| 2   | Agata Mining Ventures Inc.   | -  | -   | -   | -          | 212,889,331              |
| 3   | Apex Mining Company, Inc.  | 16,330,347   | 1,198,774   | 4,706,158   | 22,235,279 | 1,429,780,062            |
| 4   | BenguetCorp Nickel Mines, Inc.   | 10,297,590   | 80,015  | 3,748,171   | 14,125,776 | 866,700,398              |
| 5   | Berong Nickel Corp.  | 24,939,238   | 600,000   | 3,268,000   | 28,807,238 | 938,649,803              |
| 6   | Cagdianao Mining Corporation   | 50,209,068   | 6,709,748   | 10,491,277  | 67,410,093 | 3,737,705,000            |
| 7   | Carmen Copper Corporation  | 49,218,745   | 6,793,260   | 167,560   | 56,179,565 | 11,525,658,166           |
| 8   | Carrascal Nickel Corporation   | 64,787,812   | 8,035,270   | 11,563,105  | 84,386,187 | 1,922,029,196            |
| 9   | Concrete Aggregates<br>Corporation                                       | -  | -   | -   | -          | No available information |
| 10  | Emir Mineral Resources<br>Corporation                                    | -  | -   | -   | -          | -                        |
| 11  | FCF Minerals Corporation   | -  | -   | -   | -          | Not operating in 2014    |
| 12  | Filminera Resources<br>Corporation                                       | 43,028,009   | 3,143,351   | 9,074,895   | 55,246,255 | 3,157,368,525            |
| 13  | Greenstone Resources<br>Corporation                                      | -  | -   | -   | -          | 724,611,699              |
| 14  | Hinatuan Mining Corporation  | 16,857,122   | 2,821,633   | 2,776,141   | 22,454,897 | 1,071,476,672            |
| 15  | Holcim Development and Mining Corporation                                | -  | -   | -   | -          | No available information |
| 16  | Krominco, Inc.   | 4,285,729  | 474,241   | 830,808   | 5,590,779  | 52,250,470               |
| 17  | Lafarge Holcim Aggregates, Inc.  | -  | -   | -   | -          | No available information |
| 18  | Lepanto Consolidated Mining<br>Company                                   | 18,069,765   | 2,966,890   | 4,057,309   | 25,093,963 | 1,780,041,000            |
| 19  | Leyte Ironsand Corporation   | 484,834  | 132,743   | 90,898  | 708,475    | 124,135,892              |
| 20  | Libjo Mining Corporation   | 2,167,295  | 256,414   | 786,850   | 3,210,559  | 279,472,326              |
| 21  | LNL Archipelago Minerals, Inc.   | 3,709,540  | 375,434   | 959,440   | 5,044,414  | 759,487,312              |

|     |   | Cumulative costs to date   |   |   |             |                            |
|-----|---|--|---|---|-------------|----------------------------|
| No. | Company   | Social development and management (host and neighboring communities) | Development<br>of Mining<br>Technology and<br>Geosciences | Information,<br>Education and<br>Communication<br>(IEC) | Total       | Operating Cost<br>for 2014 |
| 22  | Marcventures Mining and<br>Development Corporation                                  | 6,246,053  | 1,300,000   | 1,480,000   | 9,026,053   | 1,388,990,512              |
| 23  | OceanaGold (Phils.), Inc.   | 179,433,362  | 22,547,472  | 31,528,357  | 233,509,191 | 6,347,589,660              |
| 24  | Pacific Nickel Philippines, Inc.  | 4,286,913  | 345,572   | 1,527,362   | 6,159,847   | 72,899,019                 |
| 25  | Philex Mining Corporation   | 196,052,158  | 15,820,550  | 27,270,565  | 239,143,273 | 6,719,928,000              |
| 26  | Philsaga Mining Corporation   | 23,729,912   | 2,857,716   | 2,295,648   | 28,883,277  | 535,517,026                |
| 27  | Platinum Group Metals<br>Corporation (Contractor: Surigao<br>Integrated Resources)* | -  | -   | -   | -           | 3,737,705,000              |
| 28  | Rio Tuba Nickel Mining Corp.  | 52,654,903   | 2,266,774   | 7,251,896   | 62,173,573  | 2,035,132,724              |
| 29  | Sinosteel Phils. H. Y. Mining<br>Corporation  | 277,500  | 8,143   | 97,430  | 383,073     | 35,833,464                 |
| 30  | Solid Cement Corporation  | 35,401,000   | 4,000,000   | 1,650,000   | 41,051,000  | No available information   |
| 31  | SR Metals, Inc.*  | -  | -   | -   | -           | 3,526,881,237              |
| 32  | Taganito Mining Corporation   | 90,365,712   | 12,103,015  | 17,434,050  | 119,902,777 | 1,770,309,036              |
| 33  | Zambales Diversified Metals<br>Corporation  | 13,202,268   | 1,789,565   | 2,684,347   | 17,676,180  | 142,755,619                |

<sup>\*</sup>No available information from the reporting template of the entity.

Table 85. SDMP of participating metallic and non-metallic entities, 2016

|     |  |  | Cumulative c  | osts to date  |             |                            |
|-----|--|--|---|---|-------------|----------------------------|
| No. | Company  | Social development<br>and management<br>(host and<br>neighboring<br>communities) | Development<br>of Mining<br>Technology and<br>Geosciences | Information,<br>Education and<br>Communication<br>(IEC) | Total       | Operating<br>Cost for 2015 |
| 1   | AAM-PHIL Natural Resources<br>Exploration and Development<br>Corporation | 3,172,356  | 690,335   | 239,489   | 4,102,180   | 172,234,440                |
| 2   | Agata Mining Ventures Inc.   | 3,928,968  | 1,700,000   | 2,329,205   | 7,958,173   | 717,751,156                |
| 3   | Apex Mining Company, Inc.  | 9,933,153  | 360,916   | 5,477,441   | 15,771,510  | 2,014,031,718              |
| 4   | BenguetCorp Nickel Mines, Inc.   | 6,237,829  | 373,863   | 1,629,797   | 8,241,489   | 905,210,482                |
| 5   | Berong Nickel Corp.  | 16,995,968   | -   | 2,992,848   | 19,988,816  | 951,087,294                |
| 6   | Cagdianao Mining Corporation   | 19,605,706   | 2,762,315   | 4,053,751   | 26,421,772  | 723,157,373                |
| 7   | Carmen Copper Corporation  | 197,491,966  | 4,319,876   | 30,657,471  | 232,469,313 | 8,828,737,650              |
| 8   | Carrascal Nickel Corporation   | 87,594,806   | 10,969,169  | 15,991,489  | 114,555,464 | 908,307,294                |
| 9   | Concrete Aggregates<br>Corporation                                       | -  | -   | -   | -           | No available information   |
| 10  | Emir Mineral Resources<br>Corporation                                    | 8,381,400  | -   | -   | 8,381,400   | -                          |
| 11  | FCF Minerals Corporation   | -  | -   | -   | -           | Not operating in 2015      |
| 12  | Filminera Resources<br>Corporation                                       | 86,713,136   | 8,077,171   | 9,074,895   | 103,865,202 | 2,498,818,185              |
| 13  | Greenstone Resources<br>Corporation                                      | -  | -   | -   | -           | 945,323,849                |
| 14  | Hinatuan Mining Corporation  | 19,917,410   | 2,302,963   | 3,799,709   | 26,020,082  | 901,319,807                |
| 15  | Holcim Development and Mining Corporation                                | -  | -   | -   | -           | 132,714,037                |
| 16  | Krominco, Inc.   | 729,753  | 88,996  | 140,030   | 958,779     | 64,214,962                 |
| 17  | Lafarge Holcim Aggregates, Inc.  | -  | -   | -   | -           | No available information   |
| 18  | Lepanto Consolidated Mining<br>Company                                   | 9,970,428  | 1,745,544   | 3,166,491   | 14,882,463  | 1,717,629,000              |
| 19  | Leyte Ironsand Corporation   | 33,260   |   | -   | 33,260      | 39,549,662                 |

|     |  |  | Cumulative c  | osts to date  |             |                            |
|-----|--|--|---|---|-------------|----------------------------|
| No. | Company  | Social development<br>and management<br>(host and<br>neighboring<br>communities) | Development<br>of Mining<br>Technology and<br>Geosciences | Information,<br>Education and<br>Communication<br>(IEC) | Total       | Operating<br>Cost for 2015 |
| 20  | Libjo Mining Corporation                           | 6,059,788  | 515,193   | 950,915   | 7,525,895   | 115,149,121                |
| 21  | LNL Archipelago Minerals, Inc.                     | 1,832,952  | 228,021   | 252,160   | 2,313,133   | 774,346,123                |
| 22  | Marcventures Mining and<br>Development Corporation | 6,731,498  | 2,970,042   | 1,881,063   | 11,582,603  | 1,970,897,385              |
| 23  | OceanaGold (Phils.), Inc.                          | 228,430,428  | 35,197,695  | 52,669,574  | 316,297,697 | 6,484,189,455              |
| 24  | Pacific Nickel Philippines, Inc.                   | 731,001  | 117,400   | 152,731   | 1,001,132   | 130,311,560                |
| 25  | Philex Mining Corporation                          | 259,338,505  | 34,477,321  | 54,320,529  | 348,136,355 | 6,088,040,000              |
| 26  | Philsaga Mining Corporation                        | 23,729,912   | 2,857,716   | 2,295,648   | 28,883,277  | 729,606,725                |
| 27  | Platinum Group Metals<br>Corporation               | 123,644,004  | 32,117,343  | 4,491,674   | 160,253,021 | 3,398,593,000              |
| 28  | Rio Tuba Nickel Mining Corp.                       | 79,945,244   | 4,284,704   | 11,337,976  | 95,567,924  | 16,212,440,000             |
| 29  | Sinosteel Phils. H. Y. Mining<br>Corporation       | 435,000  | 267,299   | 3,000   | 705,299     | 46,740,206                 |
| 30  | Solid Cement Corporation                           | -  | -   | -   | -           | 5,599,745,982              |
| 31  | SR Metals, Inc.                                    | 15,794,212   | 2,586,986   | 3,728,511   | 22,109,709  | 2,438,403,706              |
| 32  | Taganito Mining Corporation                        | 52,104,706.66  | 6,781,085.70  | 11,566,365.08   | 70,452,157  | 2,329,682,079              |
| 33  | Zambales Diversified Metals<br>Corporation         | 14,304,268   | 1,935,646   | 2,903,468   | 19,143,382  | 18,342,207                 |

### **EPEP**

As defined by DAO 2010-21, EPEP refers to the comprehensive and strategic environmental management plan for the life of the mining project on which AEPEPs are based and implemented to achieve the environmental management objectives, criteria and commitments including protection and rehabilitation of the disturbed environment.

EPEP costs cover the amount of environment-related expenses for the entire life of the project wherein the initial 10% of capital/project cost was derived from the feasibility study forming part of the Declaration of Mining Project Feasibility. Under DAO No. 2010-21, Annual EPEP cost shall approximate 3-5% of direct mining & milling cost. We have obtained the details of the Annual EPEP expenditures of the participating entities from the MMT and ISHES reports we evaluated in Section V, *Others*, under *Evaluation of Mining Monitoring Reports for 2015 and 2016*. The amount of actual Annual EPEP expenditures for the period ending 31 December 2015 and 2016 were obtained from the reporting templates submitted by the participating entities.

Table 86. Annual EPEP expenditures of participating entities, 2015

| No. | Company  | Programs                     | Actual expenditure for the period ended 31 December 2015 |
|-----|--|------------------------------|--|
| 1   | AAM-Phil Natural Resources<br>Exploration and Development<br>Corporation | Care and maintenance program | 68,875,266.00  |

| No. | Company                        | Programs   | Actual expenditure for<br>the period ended<br>31 December 2015 |
|-----|--------------------------------|--|--|
| 2   | Agata Mining Ventures Inc.     | <ul> <li>Land resource management: reforestation, slope stabilization and erosion control, and nursery operation</li> <li>Water resource management: run-off and siltation control, construction and maintenance of settling ponds and collector slumps, and construction of drainage system</li> <li>Conservation values: environmental celebrations, maintenance of established National Greening Program, coral relocation site maintenance, and fish catch monitoring</li> <li>Air and noise quality: dust suppression</li> <li>Environmental monitoring: water quality, air quality, noise and vibration, and coral monitoring</li> <li>Domestic waste management: vermi composting production and operation, solid waste/MRF landfill, solid waste disposal, and hazardous waste storage and disposal</li> </ul>   | 17,906,820.00  |
| 3   | Apex Mining Company, Inc.      | <ul> <li>Reforestation: Forest protection, seedling production, tree planting, production and maintenance</li> <li>Domestic waste management: Garbage collection and hauling, fabrication of garbage bins with rack, purchase of mini-dump truck</li> <li>Engineering measures: Riprapping/ gabioning activity, desilting activity, maintenance of siphon pipes, construction of cross drain, rehabilitation/ road maintenance within minesite, underground rehabilitation/backfilling</li> <li>Water quality monitoring: maintenance of oilwater separator, water and affluent sampling and monitoring, fabrication of MMT water sampling signage</li> <li>Air quality monitoring: air sampling, installation of ambient air pollution device platform, dust suppression</li> </ul>   | 82,996,233.00  |
| 4   | BenguetCorp Nickel Mines, Inc. | <ul> <li>Detoxification: Detoxification at mill plant</li> <li>Implementation of enhancement and mitigating measures: construction of additional settling ponds, desilting and rehabilitation of drainage canals, silt traps, settling ponds and sabo dams, siltation source assessment, rehabilitation and maintenance of minehaul roads</li> <li>Risk management and safety: desilting, cleaning and rehabilitation of irrigation canals, rivers and water tributaries, scraping of farmlands, provision of farm inputs, remediation assistance/provision of crop insurance, restoration of damaged rice fields, fish ponds and affected coastal areas, construction of washbays</li> <li>Environmental parameters monitoring - soil quality analysis, water analysis, ambient, air and noise quality analysis</li> <li>Biodiversity enhancement - nursery development and maintenance, seed collection and seedling propagation, reforestation activities (MFP and NGP), tourism development</li> <li>Environmental research and development - Research on palay and fish</li> <li>Waste management - housekeeping and regular solid waste collection and disposal</li> </ul> | 45,892,058.00  |

| No. | Company                               | Programs  | Actual expenditure for<br>the period ended<br>31 December 2015 |
|-----|---------------------------------------|---|--|
| 5   | Berong Nickel Corp.                   | No MMT/ISHES report and details not included in the template.   | 37,350,122.00  |
| 6   | Cagdianao Mining<br>Corporation       | <ul> <li>Reforestation</li> <li>Mining Forest Program (MGB)</li> <li>National Greening Program</li> <li>Protection of the Maraguing Watershed</li> </ul>  | 18,987,998.00  |
| 7   | Carmen Copper Corporation             | <ul> <li>Climate Change Mitigation/Adaption: establishment of new plantation, nursery management, preventive maintenance service of company's light vehicles, operation and maintenance of peripheral drainage systems, operation and regular maintenance of emergency tailings pond, improvement and implementation of regular maintenance of water treatment facilities, maintenance of drainage system at Carmen Concentrator, maintenance of existing reforested area, vegetative slope stabilization</li> <li>Capital expense projects - procurement of one (1) weather meter, establishment of oil-water separator, installation of dust collecting system at Sangi Laboratory, improvement of nursery facilities</li> <li>Environmental maintenance activities: operation and maintenance of tailings disposal system, water sprinkling and maintenance of access roads, maintenance of slake lime set-up, maintenance of existing used oil storage facility, maintenance of oil-water separator, washbay and environmental equipment</li> <li>Research and development: Mine rehabilitation and enhanced watershed research and development, certification of Integrated Management System</li> </ul> | 225,372,422.00   |
| 8   | Carrascal Nickel Corporation          | <ul> <li>Reforestation (MFP)</li> <li>Monitoring of air, water and noise quality</li> <li>Progressive rehabilitation</li> <li>Mangrove nursery</li> <li>Water impounding facility</li> </ul>  | 71,757,312.00  |
| 9   | Concrete Aggregates Corp.             | No MMT/ISHES report and details not included in the template.   | -  |
| 10  | Emir Mineral Resources<br>Corporation | AEPEP Implementation is part of the Operator's obligations, as per Operating Agreement  | -  |
| 11  | FCF Minerals Corporation              | No MMT/ISHES report and details not included in the template.   | -  |
| 12  | Filminera Resources<br>Corporation    | No MMT/ISHES report and details not included in the template.   | 1,603,943.00   |
| 13  | Greenstone Resources Corporation      | No MMT/ISHES report and details not included in the template.   | 25,376,062.00  |
| 14  | Hinatuan Mining Corporation           | Key areas identified that EPEP programs will focus on are the quality of land, air and water in and around the mine sites. To mitigate the impact on these 3 aspects of the environment, HMC conducts the following activities:  Land. Reforestation and rehabilitation  Air. Dust control through regular road grading and spraying  Water. Construction of siltation ponds/ sumps and curtain canals  | 59,976,289.00  |

PwC

| No. | Company   | Programs  | Actual expenditure for<br>the period ended<br>31 December 2015 |
|-----|---|---|--|
| 15  | Holcim Mining and<br>Development Corporation    | No MMT/ISHES report and details not included in the template.   | -  |
| 16  | Krominco, Inc.                                  | <ul> <li>Adopt-a-Mining-Forest Program</li> <li>NGP</li> <li>Air, noise and water sampling</li> <li>Adopt-a-River/Creek Program</li> </ul>  | 1,542,346.00   |
| 17  | Lafarge Holcim Aggregates, Inc.                 | No MMT/ISHES report and details not included in the template.   | -  |
| 18  | Lepanto Consolidated Mining Company             | No MMT/ISHES report and details not included in the template.   | 78,651,000.00  |
| 19  | Leyte Ironsand Corporation                      | No MMT/ISHES report and details not included in the template.   | 442,263.00   |
| 20  | Libjo Mining Corporation                        | Land resource management: Reforestation and maintenance of planted area, reshaping/backfilling, nursery operations, slop stabilization, and construction of vermi-culture facility     Water resource management: Siltation control through construction and maintenance of check dams, settling ponds, collector slump, and drainage canals     Air quality: water spraying     Waste management: solid and hazardous waste collection and disposal, and maintenance of material recovery and storage facility   | 21,001,774.00  |
| 21  | LNL Archipelago Minerals, Inc.                  | <ul> <li>Impact on land resources: maintenance of land haul road, stabilization of mine pit benches, progressive rehabilitation and site preparation, reforestation, maintenance of nursery</li> <li>Impact on water resources: siltation control facilities, desilting of settling ponds and silt traps, maintenance of drainage system</li> <li>Noise remediation and impact on air: water sprinkling of access and mine haul roads</li> </ul>  | 32,513,784.00  |
| 22  | Marcventures Mining and Development Corporation | <ul> <li>Land resource management: reshaping/backfilling, nursery expansion, reforestation/rehabilitation, nursery operation, slope stabilization/soil erosion control, care and maintenance of revegetated areas, maintenance of NGP national highway, and vermi composting</li> <li>Water resource management: construction, and desilting and maintenance of settling pond, maintenance of mine drainage channel, installation of katsa, and manual desilting</li> <li>Air resource management: deployment of street sweeper and water spraying</li> <li>Waste management: solid waste storage/recycling and disposal, and construction of central MRF</li> <li>Adopt-a-river program by performing river/coastal clean ups</li> </ul> | -  |
| 23  | OceanaGold (Phils.), Inc.                       | No MMT/ISHES report and details not included in the template.   | 335,399,597.00   |
| 24  | Pacific Nickel Philippines, Inc.                | No MMT/ISHES report and details not included in the template.   | 3,550,981.00   |

| No. | Company                              | Programs   | Actual expenditure for the period ended 31 December 2015 |
|-----|--------------------------------------|--|--|
| 25  | Philex Mining Corporation            | Land resource management   | 270,947,280.00   |
|     |                                      | <ul> <li>Reforestation and Forest Protection: reforestation<br/>and forest protection activities, purchase of<br/>assorted fruit tree seedlings for agro-forestry<br/>projects and support for the NGP</li> </ul>                              |  |
|     |                                      | Maintenance and protection of bamboo plantations and vegetation  |  |
|     |                                      | Surface subsidence control and backfilling operations - Garbage collection and hauling   |  |
|     |                                      | Water resource management  |  |
|     |                                      | <ul> <li>Maintenance of Tailings Storage Facility 1 (TSF1)<br/>and TSF2</li> </ul>   |  |
|     |                                      | Rehabilitation and maintenance of TSF3   |  |
|     |                                      | <ul> <li>Albian Creek protection - Construction of new<br/>building/shed at mine equipment shop and wash<br/>bay area</li> </ul>   |  |
|     |                                      | Water/sediment/fish tissue laboratory analysis and<br>water quality improvement  |  |
|     |                                      | Bathymetric survey of National Power Corporation<br>at San Roque Dam   |  |
|     |                                      | <ul> <li>Air quality management and monitoring: purchase<br/>of gas/air monitoring device</li> </ul>   |  |
| 26  | Philsaga Mining Corporation          | Reforestation: NGP, MFP  | -  |
|     |                                      | Nursery operation  |  |
|     |                                      | <ul> <li>Regular monitoring and sampling of air, water and noise</li> </ul>  |  |
|     |                                      | Manual desilting   |  |
|     |                                      | Desilting of settling ponds  |  |
| 0.7 | Distinct Over Matel                  | Road watering  | 140 404 450 00   |
| 27  | Platinum Group Metals<br>Corporation | <ul> <li>Land resource management: reforestation program/<br/>NGP, construction of new nursery, nursery<br/>operations, maintenance of re-vegetated area,<br/>backfilling/re-shaping of mined-out area, and slobe<br/>stabilization</li> </ul> | 110,404,456.00   |
|     |                                      | <ul> <li>River siltation controls: construction and<br/>maintenance of settling ponds, drainage check<br/>dams, and collector sump, and continuation of<br/>peripheral dike</li> </ul>   |  |
|     |                                      | <ul> <li>Coastal management: monitoring and assessment,<br/>social mobilization and development, mangrove<br/>nursery, and mangrove plantation</li> </ul>  |  |
|     |                                      | <ul> <li>Air quality: water spraying, aggregate road<br/>gravelling, and street sweeping</li> </ul>  |  |
|     |                                      | Waste management: establishment of residual<br>waste disposal area, and improvement of MRF and<br>vermin composting facility   |  |

PwC

| No. | Company                                   | Programs  | Actual expenditure for the period ended 31 December 2015 |
|-----|---|---|--|
| 28  | Rio Tuba Nickel Mining Corp.              | The company implements its environmental programs through the Mine Environmental Protection and Enhancement Office which is divided into: Mine Rehabilitation and Reforestation Unit (MRRU) and Pollution Control Office (PCO). Each unit has a defined focus, as enumerated below:   | 106,915,000.00   |
|     |   | Deforestation / Excavation. This covers surface preparation and rehabilitation of mined-out areas, reforestation of non-mineralized areas and commitment to NGP   |  |
|     |   | <ul><li>Siltation. Desilting of settling ponds and monitoring of SCSs</li></ul>   |  |
|     |   | <ul> <li>Dust. Watering haul roads regularly; putting up wind breakers</li> </ul>   |  |
|     |   | <ul> <li>Soil Erosion. Construction of drainage systems;<br/>slope re-vegetation</li> <li>Hazardous Wastes. Maintenance of Hazardous</li> </ul>   |  |
|     |   | Waste Storage Building Oil and grease contamination of water bodies.  |  |
|     |   | Construction of oil-water separators  Noise. Monthly noise level monitoring   |  |
|     |   | Air and water contamination. Monthly air and water sampling and monitoring  |  |
| 29  | Sinosteel Phils. H. Y. Mining Corporation | No MMT/ISHES report and details not included in the template.   | 365,200.00   |
| 30  | Solid Cement Corp.                        | No MMT/ISHES report and details not included in the template.   | 22,917,700.00  |
| 31  | SR Metals, Inc.                           | Land resource management: slope stabilization using state-of-the-art equipment, installation of coconets, and planting of plants to aid in erosion control/slope stabilization  | 3,876,519.00   |
|     |   | Water resource management: periodic maintenance and rehabilitation of existing drainage system, provision of silt fences or silt curtains, and slope stabilization.   |  |
|     |   | Air quality: reforestation projects, regular spraying of mine road networks and barangay roads, revegetation of bare or exposed areas, compacting of exposed solid surfaces, imposing of speed restrictions, regular maintenance of heavy equipment and motor vehicles and standby generators, use of low sulfur fuel, and formulation and implementation of a motor vehicle maintenance program                                |  |
| 32  | Taganito Mining Corporation               | Land resource management: reforestation activities, establishment of green corridors, protection of vulnerable species, proper disposal along controlled dumped area, avoidance of burning vegetation wastes, implementation of slope stabilization techniques, progressive rehabilitation of quarry area, application of appropriate soil and water conservation measures, and production of healthy seedlings in the nursery. | 255,750,300.00   |
|     |   | Water resource management: installation of silt curtains, constant monitoring of wharf silt pond, installation of cross drainage channels, surface of boulders and walls of additional wharf, establishment of silt/rock traps, and monitoring of structural integrity of silt pond.  |  |
|     |   | Air quality: Construction of wall barrier along wharf<br>area, intensive water spraying on active haul roads,<br>mine yards, and pier yards, planting of endemic<br>species, and installation of conveyor system  |  |

| No. | Company                                 | Programs  | Actual expenditure for the period ended 31 December 2015 |
|-----|---|---|--|
| 33  | Zambales Diversified Metals Corporation | No MMT/ISHES report and details not included in the template. | 3,643,264.00   |

Table 87. Annual EPEP expenditures of participating entities, 2016

| No. | Company  | Programs   | Actual expenditure for the period ended 31 December 2016 |
|-----|--|--|--|
| 1   | AAM-Phil Natural Resources<br>Exploration and Development<br>Corporation | Care and maintenance program   | 17,668,816.00  |
| 2   | Agata Mining Ventures Inc.   | <ul> <li>Land resource management: reforestation, slope stabilization and erosion control, and nursery operation</li> <li>Water resource management: run-off and siltation control, construction and maintenance of settling ponds and collector slumps, and construction of drainage system</li> <li>Conservation values: environmental celebrations, maintenance of established National Greening Program, coral relocation site maintenance, and fish catch monitoring</li> <li>Air and noise quality: dust suppression</li> <li>Environmental monitoring: water quality, air quality, noise and vibration, and coral monitoring</li> <li>Domestic waste management: vermi composting production and operation, solid waste/MRF landfill, solid waste disposal, and hazardous waste storage and disposal</li> </ul>                     | _  |
| 3   | Apex Mining Company, Inc.  | <ul> <li>Reforestation: Forest protection, seedling production, tree planting, production and maintenance</li> <li>Domestic waste management: Garbage collection and hauling, fabrication of garbage bins with rack, purchase of mini-dump truck</li> <li>Engineering measures: Riprapping/ gabioning activity, desilting activity, maintenance of siphon pipes, construction of cross drain, rehabilitation/ road maintenance within minesite, underground rehabilitation/backfilling</li> <li>Water quality monitoring: maintenance of oilwater separator, water and affluent sampling and monitoring, fabrication of MMT water sampling signage</li> <li>Air quality monitoring: air sampling, installation of ambient air pollution device platform, dust suppression</li> <li>Detoxification: Detoxification at mill plant</li> </ul> | -  |

**138** PwC

| No. | Company                           | Programs   | Actual expenditure for<br>the period ended<br>31 December 2016 |
|-----|-----------------------------------|--|--|
| 4   | BenguetCorp Nickel Mines,<br>Inc. | Implementation of enhancement and mitigating<br>measures: construction of additional settling<br>ponds, desilting and rehabilitation of drainage<br>canals, silt traps, settling ponds and sabo dams,<br>siltation source assessment, rehabilitation and<br>maintenance of minehaul roads  | 579,948.00   |
|     |                                   | <ul> <li>Risk management and safety: desilting, cleaning<br/>and rehabilitation of irrigation canals, rivers and<br/>water tributaries, scraping of farmlands, provision<br/>of farm inputs, remediation assistance/provision of<br/>crop insurance, restoration of damaged rice fields,<br/>fish ponds and affected coastal areas, construction<br/>of washbays</li> </ul>  |  |
|     |                                   | <ul> <li>Environmental parameters monitoring - soil quality<br/>analysis, water analysis, ambient, air and noise<br/>quality analysis</li> </ul>   |  |
|     |                                   | Biodiversity enhancement - nursery development and maintenance, seedbank development and maintenance, seed collection and seedling propagation, reforestation activities (MFP and NGP), tourism development  |  |
|     |                                   | Environmental research and development -<br>Research on palay and fish   |  |
|     |                                   | <ul> <li>Waste management - housekeeping and regular<br/>solid waste collection and disposal</li> </ul>  |  |
| 5   | Berong Nickel Corp.               | No MMT/ISHES report and details not included in the template.  | -  |
| 6   | Cagdianao Mining<br>Corporation   | <ul><li>Reforestation</li><li>Mining Forest Program (MGB)</li><li>National Greening Program</li></ul>  | -  |
|     |                                   | Protection of the Maraguing Watershed  |  |
| 7   | Carmen Copper Corporation         | <ul> <li>Climate Change Mitigation/Adaption: establishment of new plantation, nursery management, preventive maintenance service of company's light vehicles, operation and maintenance of peripheral drainage systems, operation and regular maintenance of emergency tailings pond, improvement and implementation of regular maintenance of water treatment facilities, maintenance of drainage system at Carmen Concentrator, maintenance of existing reforested area, vegetative slope stabilization</li> </ul> | 411,680,598.25   |
|     |                                   | Capital expense projects - procurement of one     (1) weather meter, establishment of oil-water     separator, installation of dust collecting system at     Sangi Laboratory, improvement of nursery facilities   |  |
|     |                                   | Environmental maintenance activities: operation<br>and maintenance of tailings disposal system,<br>water sprinkling and maintenance of access roads,<br>maintenance of slake lime set-up, maintenance of<br>existing used oil storage facility, maintenance of<br>oil-water separator, washbay and environmental<br>equipment  |  |
|     |                                   | <ul> <li>Research and development: Mine rehabilitation and<br/>enhanced watershed research and development,<br/>certification of Integrated Management System</li> </ul>   |  |
| 8   | Carrascal Nickel Corporation      | Reforestation (MFP)  | -  |
|     |                                   | Monitoring of air, water and noise quality   |  |
|     |                                   | Progressive rehabilitation   |  |
|     |                                   | Mangrove nursery     Motor impounding facility   |  |
|     |                                   | Water impounding facility  |  |

| No. | Company                                      | Programs  | Actual expenditure for the period ended 31 December 2016 |
|-----|--|---|--|
| 9   | Concrete Aggregates Corp.                    | No MMT/ISHES report and details not included in the template.   | -  |
| 10  | Emir Mineral Resources<br>Corporation        | AEPEP Implementation is part of the Operator's obligations, as per Operating Agreement  | 5,956,500.00   |
| 11  | "FCF MINERALS<br>CORPORATION"                | No MMT/ISHES report and details not included in the template.   | 13,732,081.49  |
| 12  | Filminera Resources<br>Corporation           | No MMT/ISHES report and details not included in the template.   | 55,637,191.15  |
| 13  | Greenstone Resources Corporation             | No MMT/ISHES report and details not included in the template.   | 98,400,071.00  |
| 14  | Hinatuan Mining Corporation                  | Key areas identified that EPEP programs will focus on are the quality of land, air and water in and around the mine sites. To mitigate the impact on these 3 aspects of the environment, HMC conducts the following activities: | 75,951,006.00  |
|     |  | <ul> <li>Land. Reforestation and rehabilitation</li> <li>Air. Dust control through regular road grading and spraying</li> </ul>   |  |
|     |  | Water. Construction of siltation ponds/ sumps and<br>curtain canals   |  |
| 15  | Holcim Mining and<br>Development Corporation | No MMT/ISHES report and details not included in the template.   | -  |
| 16  | Krominco, Inc.                               | <ul><li>Adopt-a-Mining-Forest Program</li><li>NGP</li><li>Air, noise and water sampling</li></ul>   | 513,323.55   |
|     |  | Adopt-a-River/Creek Program   |  |
| 17  | Lafarge Holcim Aggregates, Inc.              | No MMT/ISHES report and details not included in the template.   | -  |
| 18  | Lepanto Consolidated Mining Company          | No MMT/ISHES report and details not included in the template.   | 89,700,000.00  |
| 19  | Leyte Ironsand Corporation                   | No MMT/ISHES report and details not included in the template.   | -  |
| 20  | Libjo Mining Corporation                     | <ul> <li>Land resource management: Reforestation and<br/>maintenance of planted area, reshaping/backfilling,<br/>nursery operations, slop stabilization, and<br/>construction of vermi-culture facility</li> </ul>              | 28,499,899.86  |
|     |  | <ul> <li>Water resource management: Siltation control<br/>through construction and maintenance of check<br/>dams, settling ponds, collector slump, and<br/>drainage canals</li> </ul>   |  |
|     |  | <ul> <li>Air quality: water spraying</li> <li>Waste management: solid and hazardous waste collection and disposal, and maintenance of material recovery and storage facility</li> </ul>   |  |
| 21  | LNL Archipelago Minerals, Inc.               | <ul> <li>Impact on land resources: maintenance of land<br/>haul road, stabilization of mine pit benches,<br/>progressive rehabilitation and site preparation,<br/>reforestation, maintenance of nursery</li> </ul>              | 4,816,618.56   |
|     |  | <ul> <li>Impact on water resources: siltation control<br/>facilities, desilting of settling ponds and silt traps,<br/>maintenance of drainage system</li> </ul>   |  |
|     |  | Noise remediation and impact on air: water<br>sprinkling of access and mine haul roads  |  |

| No. | Company  | Programs  Actual expenditu the period ended 31 December 201   |                |
|-----|--|---|----------------|
| 22  | Marcventures Mining and<br>Development Corporation | Land resource management: reshaping/backfilling, nursery expansion, reforestation/rehabilitation, nursery operation, slope stabilization/soil erosion control, care and maintenance of revegetated areas, maintenance of NGP national highway, and vermi composting | 34,238,744.34  |
|     |  | <ul> <li>Water resource management: construction,<br/>and desilting and maintenance of settling pond,<br/>maintenance of mine drainage channel, installation<br/>of katsa, and manual desilting</li> </ul>  |                |
|     |  | Air resource management: deployment of street<br>sweeper and water spraying   |                |
|     |  | Waste management: solid waste storage/recycling<br>and disposal, and construction of central MRF  |                |
|     |  | Adopt-a-river program by performing river/coastal clean ups   |                |
| 23  | OceanaGold (Phils.), Inc.                          | No MMT/ISHES report and details not included in the template.   | 193,303,960.00 |
| 24  | Pacific Nickel Philippines, Inc.                   | No MMT/ISHES report and details not included in the template.   | 9,809,975.60   |
| 25  | Philex Mining Corporation                          | Land resource management  | 446,744,569.49 |
|     |  | Reforestation and Forest Protection: reforestation<br>and forest protection activities, purchase of<br>assorted fruit tree seedlings for agro-forestry<br>projects and support for the NGP  |                |
|     |  | Maintenance and protection of bamboo plantations<br>and vegetation  |                |
|     |  | Surface subsidence control and backfilling<br>operations - Garbage collection and hauling  Water resource management  |                |
|     |  | Maintenance of Tailings Storage Facility 1 (TSF1)<br>and TSF2   |                |
|     |  | Rehabilitation and maintenance of TSF3  |                |
|     |  | Albian Creek protection - Construction of new<br>building/shed at mine equipment shop and wash<br>bay area  |                |
|     |  | Water/sediment/fish tissue laboratory analysis and<br>water quality improvement   |                |
|     |  | Bathymetric survey of National Power Corporation<br>at San Roque Dam  |                |
|     |  | Air quality management and monitoring: purchase of gas/air monitoring device  |                |
| 26  | Philsaga Mining Corporation                        | Reforestation: NGP, MFP   | -              |
|     |  | Nursery operation   |                |
|     |  | Regular monitoring and sampling of air, water and noise   |                |
|     |  | Manual desilting  |                |
|     |  | <ul><li>Desilting of settling ponds</li><li>Road watering</li></ul>   |                |

| No. | Company                              | Programs   | Actual expenditure for the period ended 31 December 2016 |
|-----|--------------------------------------|--|--|
| 27  | Platinum Group Metals<br>Corporation | Land resource management: reforestation program/<br>NGP, construction of new nursery, nursery operations,<br>maintenance of re-vegetated area, backfilling/re-<br>shaping of mined-out area, and slobe stabilization   | 101,884,010.19   |
|     |                                      | River siltation controls: construction and maintenance of settling ponds, drainage check dams, and collector sump, and continuation of peripheral dike   |  |
|     |                                      | Coastal management: monitoring and assessment, social mobilization and development, mangrove nursery, and mangrove plantation  |  |
|     |                                      | Air quality: water spraying, aggregate road gravelling, and street sweeping  |  |
|     |                                      | Waste management: establishment of residual waste disposal area, and improvement of MRF and vermin composting facility   |  |
| 28  | Rio Tuba Nickel Mining Corp.         | The company implements its environmental programs through the Mine Environmental Protection and Enhancement Office which is divided into: Mine Rehabilitation and Reforestation Unit (MRRU) and Pollution Control Office (PCO). Each unit has a defined focus, as enumerated below:  | 103,084,000.00   |
|     |                                      | MRRU   |  |
|     |                                      | <ul> <li>Deforestation / Excavation. This covers surface<br/>preparation and rehabilitation of mined-out<br/>areas, reforestation of non-mineralized areas and<br/>commitment to NGP</li> </ul>  |  |
|     |                                      | PCO  |  |
|     |                                      | <ul> <li>Siltation. Desilting of settling ponds and monitoring of SCSs</li> </ul>  |  |
|     |                                      | Dust. Watering haul roads regularly; putting up<br>wind breakers   |  |
|     |                                      | Soil Erosion. Construction of drainage systems;<br>slope re-vegetation   |  |
|     |                                      | Hazardous Wastes. Maintenance of Hazardous     Waste Storage Building  |  |
|     |                                      | Oil and grease contamination of water bodies. Construction of oil-water separators   |  |
|     |                                      | Noise. Monthly noise level monitoring  |  |
|     |                                      | Air and water contamination. Monthly air and water<br>sampling and monitoring  |  |
| 29  | Sinosteel Phils. H. Y. Mining        | No MMT/ISHES report and details not included in the  | 886,842.27   |
|     | Corporation                          | template.  | ,  |
| 30  | Solid Cement Corp.                   | No MMT/ISHES report and details not included in the template.  | -  |
| 31  | SR Metals, Inc.                      | Land resource management: slope stabilization using state-of-the-art equipment, installation of coconets, and planting of plants to aid in erosion control/slope stabilization   | 50,476,091.61  |
|     |                                      | Water resource management: periodic maintenance and rehabilitation of existing drainage system, provision of silt fences or silt curtains, and slope stabilization.  |  |
|     |                                      | Air quality: reforestation projects, regular spraying of mine road networks and barangay roads, revegetation of bare or exposed areas, compacting of exposed solid surfaces, imposing of speed restrictions, regular maintenance of heavy equipment and motor vehicles and standby generators, use of low sulfur fuel, and formulation and implementation of a motor vehicle maintenance program |  |

PwC

| No. | Company                                 | Programs  | Actual expenditure for the period ended 31 December 2016 |
|-----|---|---|--|
| 32  | Taganito Mining Corporation             | Land resource management: reforestation activities, establishment of green corridors, protection of vulnerable species, proper disposal along controlled dumped area, avoidance of burning vegetation wastes, implementation of slope stabilization techniques, progressive rehabilitation of quarry area, application of appropriate soil and water conservation measures, and production of healthy seedlings in the nursery. | 144,722,154.24   |
|     |   | Water resource management: installation of silt curtains, constant monitoring of wharf silt pond, installation of cross drainage channels, surface of boulders and walls of additional wharf, establishment of silt/rock traps, and monitoring of structural integrity of silt pond.  |  |
|     |   | Air quality: Construction of wall barrier along wharf<br>area, intensive water spraying on active haul roads,<br>mine yards, and pier yards, planting of endemic<br>species, and installation of conveyor system  |  |
| 33  | Zambales Diversified Metals Corporation | No MMT/ISHES report and details not included in the template.   | 26,765,060.31  |

### 2. Discretionary social expenditures

Discretionary social expenditure are left to or regulated by the company. Activities related to CSR fall under the category of discretionary social expenditures. In implementing the said activities, the companies are usually bound by its CSR guidelines depending on the needs of the communities involved.

The table below summarizes the CSR activities of participating companies, excluding those for PNOC EC and PMDC, whose CSR activities are already discussed in the section above on state-owned enterprises. Participating entities that are not included in the list below had no CSR activities included in the template submitted.

Details of the CSR activities for the companies can be found in Annex Y and Z.

Table 88. CSR activities of participating companies, excluding PNOC EC and PMDC, in 2015

|    | Company Name  | Amount (US\$) | Amoun     | t (PH <del>P</del> ) |
|----|---|---------------|-----------|----------------------|
| 1  | AAM-PHL Natural Resources<br>Exploration and Development<br>Corporation |               | -         | -                    |
| 2  | Agata Mining Ventures Inc.  |               | -         | -                    |
| 3  | Apex Mining Company, Inc.   |               | -         | -                    |
| 4  | BenguetCorp Nickel Mines, Inc.  |               | -         | =                    |
| 5  | Berong Nickel Corp.   |               | -         | 4,977,000.00         |
| 6  | Cagdianao Mining Corporation  |               | -         | 1,724,649.00         |
| 7  | Carmen Copper Corporation   |               | -         | -                    |
| 8  | Carrascal Nickel Corporation  |               | -         | 340,213.00           |
| 9  | Chevron Malampaya LLC   |               | -         | -                    |
| 10 | Concrete Aggregates Corporation   |               | -         | -                    |
| 11 | Emir Mineral Resources<br>Corporation                                   |               | -         | -                    |
| 12 | FCF Minerals Corporation  |               | -         | -                    |
| 13 | Filminera Resources Corporation   |               | 80,475.64 | 3,787,183.55         |
| 14 | Galoc Production Company  |               | -         | -                    |
| 15 | Greenstone Resources<br>Corporation                                     |               | -         | -                    |

|    | Company Name  | Amount (US\$) |            | Amount (PH <del>P</del> ) |
|----|---|---------------|------------|---------------------------|
| 16 | Hinatuan Mining Corporation   |               | -          | 4,781,660.38              |
| 17 | Holcim Development and Mining Corporation   |               | -          | -                         |
| 18 | Krominco, Inc.  |               | -          | 68,500.00                 |
| 19 | Lafarge Holcim Aggregates, Inc.   |               | -          | <u>-</u>                  |
| 20 | Lepanto Consolidated Mining Company   |               | -          | 4,113,039.60              |
| 21 | Leyte Ironsand Corporation  |               | -          | _                         |
| 22 | Libjo Mining Corporation  |               | -          | 324,293.65                |
| 23 | LNL Archipelago Minerals, Inc.  |               | -          | 751,548.00                |
| 24 | Marcventures Mining and<br>Development Corporation                                |               | -          | -                         |
| 25 | Nido Production Galoc   |               | -          |                           |
| 26 | OceanaGold (Phils.), Inc.   |               | -          | 311,605,890.92            |
| 27 | Pacific Nickel Philippines, Inc.  |               | -          |                           |
| 28 | Philex Mining Corporation   |               | -          | -                         |
| 29 | Philsaga Mining Corporation   |               | 541,842.36 | 25,557,620.40             |
| 30 | Platinum Group Metals<br>Corporation (Contractor: Surigao<br>Integrated Resources |               | -          | -                         |
| 31 | PNOC - Exploration Corporation  |               | -          | <u>-</u>                  |
| 32 | Rio Tuba Nickel Mining Corp.  |               | -          | 153,436,284.00            |
| 33 | Shell Philippines Exploration B.V.  |               | -          | <u> </u>                  |
| 34 | Sinosteel Phils. H. Y. Mining Corporation   |               | -          | -                         |
| 35 | Solid Cement Corporation  |               | -          | <u>-</u>                  |
| 36 | SR Metals, Inc.   |               | -          | <u> </u>                  |
| 37 | Taganito Mining Corporation   |               | -          | 22,086,233.65             |
| 38 | Zambales Diversified Metals<br>Corporation  |               | -          | 472,778.11                |

Table 89. CSR activities of participating companies, excluding PNOC EC and PMDC, in 2016

|    | Company Name  | Amount (US\$) | Amount (PH <del>P</del> ) |
|----|---|---------------|---------------------------|
| 1  | AAM-PHL Natural Resources<br>Exploration and Development<br>Corporation | -             | -                         |
| 2  | Agata Mining Ventures Inc.  | -             | -                         |
| 3  | Apex Mining Company, Inc.   | -             | -                         |
| 4  | BenguetCorp Nickel Mines, Inc.  | -             | -                         |
| 5  | Berong Nickel Corp.   | -             | 4,977,000.00              |
| 6  | Cagdianao Mining Corporation  | 35,939.93     | 1,796,996.22              |
| 7  | Carmen Copper Corporation   | -             | -                         |
| 8  | Carrascal Nickel Corporation  | -             | 897,487.84                |
| 9  | Chevron Malampaya LLC   | -             | -                         |
| 10 | Concrete Aggregates Corporation   | -             | -                         |
| 11 | Emir Mineral Resources<br>Corporation                                   | 500.00        | 25,000.00                 |
| 12 | FCF Minerals Corporation  | -             | -                         |
| 13 | Filminera Resources Corporation   | 32,606.12     | 1,545,692.93              |
| 14 | Galoc Production Company  | -             | -                         |
| 15 | Greenstone Resources<br>Corporation                                     | -             | -                         |
| 16 | Hinatuan Mining Corporation   | -             | <u>-</u>                  |
| 17 | Holcim Development and Mining Corporation                               | -             | -                         |
| 18 | Krominco, Inc.  | -             | 18,000.00                 |
| 19 | Lafarge Holcim Aggregates, Inc.   | -             | -                         |

**144** PwC

|    | Company Name  | Amount (US\$) | Amount (PHP) |                |
|----|---|---------------|--------------|----------------|
| 20 | Lepanto Consolidated Mining Company   |               | -            | 1,777,977.08   |
| 21 | Leyte Ironsand Corporation  |               | -            |                |
| 22 | Libjo Mining Corporation  |               | -            | 110,000.00     |
| 23 | LNL Archipelago Minerals, Inc.  |               | -            | -              |
| 24 | Marcventures Mining and<br>Development Corporation                                |               | -            | -              |
| 25 | Nido Production Galoc   |               | -            | _              |
| 26 | OceanaGold (Phils.), Inc.   | 3,686,82      | 23.96        | 175,096,486.92 |
| 27 | Pacific Nickel Philippines, Inc.  |               | -            |                |
| 28 | Philex Mining Corporation   |               | -            | -              |
| 29 | Philsaga Mining Corporation   |               | -            | -              |
| 30 | Platinum Group Metals<br>Corporation (Contractor: Surigao<br>Integrated Resources |               | -            | -              |
| 31 | PNOC - Exploration Corporation  |               | -            |                |
| 32 | Rio Tuba Nickel Mining Corp.  |               | -            | 122,863,276.39 |
| 33 | Shell Philippines Exploration B.V.  |               | -            | -              |
| 34 | Sinosteel Phils. H. Y. Mining<br>Corporation                                      |               | -            | -              |
| 35 | Solid Cement Corporation  |               | -            | -              |
| 36 | SR Metals, Inc.   |               | -            | -              |
| 37 | Taganito Mining Corporation   |               | -            | 49,307,651.63  |
| 38 | Zambales Diversified Metals<br>Corporation  |               | -            | 360,838.68     |

In addition to the individual environmental and social development programs implemented, mining companies likewise extend assistance to projects initiated by the Philippine national government that aim to promote environmental rehabilitation and sustainable management of natural resources. These include the National Greening Program (NGP) and the Mining Forest Program (MFP) wherein mining companies donate seedlings or participate in reforestation activities outside of their respective mining tenements. As of date, NGP and MFP have contributed to more than 1.5 billion and 28.5 million seedlings, respectively.

### 2. Quasi-Fiscal Expenditures

Quasi-fiscal expenditures pertain to arrangements whereby SOEs undertake public social expenditure such as payments for social services, public infrastructure, fuel subsidies and national debt servicing, among others, outside of the national budgetary process.

The multi-stakeholder group is required to develop a reporting process with a view to achieving a level of transparency commensurate with other payments and revenue streams, and should include SOE subsidiaries and joint ventures. As discussed in the section on state participation in the extractive industries, PNOC EC and PMDC undertake CSR and social expenditures, but have no quasi-fiscal expenditures or activities as of 2015 and 2016.

# V. Others

### A. Extraction process flow and related regulatory mechanisms

The third PH-EITI report included the extraction process for metallic mining (particularly gold, silver, copper, nickel and chromite), oil and gas and coal that had described each stage of the process and the taxes and fees that were applicable to each. There were no significant changes noted for metallic mining, oil and gas and coal, and as such, these information can be referred to the third PH-EITI report.

Information on the extraction process flow and a description of regulatory mechanisms and payments made at each stage of the process for non-metallic mining is detailed below.

### Sand, gravel, and limestone

### **Description**

Exploration is the process of searching for valuable minerals and quantifying them. It enables the mining company to determine whether there is a feasible deposit for mining development and production. It may involve drilling to discover what is below the surface. The methods used for exploration vary at different stages of the process depending on the size of the area being explored, as well as the density and type of information sought. This stage involves comprehensive technical and socio-economic analysis to determine whether or not mining is economically feasible. It includes detailed assessments of geoscientific and engineering operational factors including mine design infrastructure availability, assessments of environmental impacts and stakeholder issues influencing a project's social license to operate and detailed financial analysis of costs and revenue projections and market assessment.

The development stage includes preconstruction and mine construction work which commences after all necessary permits and approvals have been obtained. Significant environmental requirements apply at this stage.

### **Process**

### Exploration

### Taxes and fees

# Annual local taxes paid to LGUs from incorporation:

- Local business tax/ registration fees
- Real property tax
- Other taxes (based on the applicable local government code imposed)
   Licenses and permits paid to MGB
- Mineral agreements (can be MPSA, Joint Venture Agreement, or Co-Production Agreement)
- EP
- FTAA
- Mining permits (e.g. small-scale mineral processing permits, etc.)

# Free and Prior Informed Consent (FPIC) expenditure

FPIC expenditures are based on field-based investigation (FBI) fees that were incurred during the FPIC process with the concerned indigenous cultural community(ies). These are remitted or paid by the proponent (company) to a trust account established by the NCIP Regional Offices prior to starting any mining operation in an ancestral domain.

Development and Construction

### **Description**

General industry processing invlolves extracting from the ground; loading, unloading and dumping, conveying, crushing, screening, milling, and classiying. Some mineral processing also include washing. drying, calcining, or floatation operations. The operations performed depend on the type and desired product. The mining techniques used for extraction of non-metallic minerals vary with the particular mineral, the nature of deposit, and location of the deposit. Mining is carried out both underground and in open pits. Some minerals require blasting while others can be removed by excavator, loader, bulldozer, dragline, or dagging operations. Non-metallic minerals are normally delivered to processing plant by truck and are dumped into a hoppered feeder. Screen and crushers are used to separate and refine the mineral to desired grade. Most nonmetallic minerals require additional processing such as washing, drying, sintering or milling which may occur prior to or after the crushing.

Mineral end products of desired grade are conveyed directly to finish product bins, or are stockpiled in open areas by conveyors or trucks

### **Process**

### Utlization / Commercial Operation

### Taxes and fees

### **Excise Tax on Minerals**

The Tax Code imposes an excise tax on all non-metallic minerals, a tax of 2% based on the actual market value of the gross output thereof at the time of removal, in the case of those locally extracted or produced; or the value used by the Bureau of Customs in determining tariff and customs duties, net of excise tax and valueadded tax, in the case of importation.

# Tax on Sand, Gravel and Other Quarry Resources

The Local Government Code provides the province may levy and collect not more than ten percent (10%) of fair market value in the locality per cubic meter of ordinary stones, sand, gravel, earth, and other quarry resources, as defined under the National Internal Revenue Code, as amended, extracted from public lands or from the beds of seas, lakes,

rivers, streams, creeks, and other public waters within its territorial jurisdiction.

### Royalties for IPs

The Contractors/Permit Holders/Lessees shall agree on a royalty payment with the concerned indigenous cultural community(ies) which may not be less than 1% of the gross output. As agreed, expenses for community development may also be charged against said royalty. This is paid directly to the concerned indigenous cultural comunity(ies) and monitored by NCIP.

### Mine Waste and Tailings Fees

The basic fees are PHP0.05/MT of mine waste produced and PHP0.10/MT of mill tailings generated from the mining operations, except where such mine waste and mill tailings were utilized in specific manners identified by MGB per DENR Administrative Order (DAO) No. 2005-07. This shall be paid to MGB semiannually from each operating contractor/lessee/permit holder based on the amounts above. Such will be accrued to the Mine Waste and Tailings Reserve Fund of the government.

PH-EITI Report

### **Description**

Rehabilitation of the mining area to reverse any adverse effect a mining operation or activity may cause.

### **Process**

### Decommissioning/ Final mining stage/ Rehabilitation

### Taxes and fees

### Mine Rehabilitation Fund

- A Mine Rehabilitation Fund (MRF) shall be established and maintained by each operating Contractor/Permit Holder as a reasonable environmental deposit to ensure availability of funds for the satisfactory compliance with the commitments and performance of the activities stipulated in the EPEP during specific project phase. This comes in two forms: (a) Monitoring Trust Fund - amount to be determined by the MRF Committee which shall not be less than PHP150,000 cash. (b) Rehabilitation Cash Fund - shall be equivalent to 10% of the total amount needed to implement the EPEP or PH<del>P</del>5,000,000, whichever is lower.
- The MRF shall be deposited as a Trust Fund in a Government depository bank and monitored by MGB.

# Final Mine Rehabilitation and Decommissioning Fund (FMRDF)

- FMRDF shall be established by each operating Contractor/Permit Holder to ensure that the full cost of the approved final mine rehabilitation and decommissioning plan (FMR/DP) before the end of the operating life of the mine. Annual cash provisions in a government depository bank is required based on the cost of implementing the FMR/DP multiplied by percentage required per IRR.
- This is monitored and reviewed by MGB at least every two years.

The Philippine non-metallic minerals industry produces a variety of minerals, divided into three categories, namely: fertilizer minerals, industrial minerals and gemstone and decorative minerals.

Table 90. General categories and coverage of non-metallic mineral products

| Categories                          | Minerals Covered  | Minerals Currently Mined   |
|-------------------------------------|---|--|
| 1. Fertilizer minerals              | Phosphate rock, guano, magnesite and sulfur   | Phosphate rock, guano  |
| 2. Industrial minerals              | Asbestos, barite, clay, bentonite, dolomite, diatomite, feldspar, gypsum, limestone, marble, perlite, pyrite, rock aggregates, silica, sand and gravel and salt | Clay, bentonite, dolomite, feldspar, limestone,<br>marble, perlite, rock aggregates, silica, sand<br>and gravel and salt |
| 3. Gemstone and decorative minerals | Jade, quartz, rhodonite, tektite, opal, obsidian, agate and serpentinite and diorite  | Diorite  |

Figure 31. Location map of Philippine large-scale non-metallic minerals

### Sand and gravel

- Rockmix, Inc. (Bataan Aggreagates Quarry Project)
- Anamel Builder Corp. (Gapan Aggregates Quarry Project)

# Dolomite

Dolomite Mining Corp. (Alcoy Dolomite Project)

# Clays

- Heirs of Elisa E. Oligario (Saile Bentonite and Zeolite Project)
- 2. UBS Marketing Corp. (Albay Perlite Project)
- 3. Orophil Stonecraft, Inc. (Baao Perlite Project)

#### Limestone & shale

- Marble Mabini Exploration Corp. (Pinili Limestone Project)
- Holcim Mining and Development Corp. (La Union Limestone Project)
- 3. Northern Cement Corp. (Labayug Limestone Project)
- 4. Eagle Cement Corp. (Limestone quarry project)
- Spar Dev't Co., Inc. (Norzagaray Marble Project) • Continental Cement Corp. (Limestone quarry project) • Republic Cement Corp. (Norzagaray Limestone Quarry Project) • Holcim Mining and Development Corp. (Bulacan Limestone Quarry Project)
- Quimson Limestone Inc. (Limestone Quarry Project) •
   Teresa Marble Corp. (MPSA Nos. 102-97-IV and 124-98-IV) •
   Republic Cement Corp. (Teresa Limestone Project)

- 7. Republic Cement Corp. (Taysan Limestone Project)
- Ibalong Resources and Development Corp. (Integrated Limestone Quarrying and Cement Manufacturing Project)
- 9. Quarry Ventures Phils. Inc. (Rojo Cebuano Quarry Project)
- Apo Land and Quarry Corp. (Naga Limestone Project) • Solid Earth Dev't Corp. (Naga Limestone Project)
- 11. Bohol Limestone Corp. (Bohol Limestone Project)
- Lazi Bay Resources Dev't Inc. (Siguijor Limestone Project)
- 13. Pacific Cement Co., Inc. (Surigao Limestone Project)
- Holcim Resources Development Corporation (Lugait and Kwalan Limestone Project)

- 15. Mindanao Portland Cement Corp. (Kiwalan Limestone Project)
  Iligan Cement Corp. (Iligan Limestone Project)
  Maria Cristina Chemical Industries Corp. (MCCI Limestone Project)
- Holcim Mining and Development Corp. (Bunawan Limestone and Shale Project)
- 17. Rio Tuba Nickel Mining Corp. (Gotok Limestone Project)

### **Aggregates**

 Concrete Aggregates Corp. (MPSA Nos. 032-95-IV and 055-96-IV) • Rapid Clty Realty and Development Corp. (MPSA Nos. 064-96-IV, 075-97-IV, 088-97-IV, 118-98-IV, and 142-99-IV Amended) • Asensio Pinzon Aggregates Corp. (Aggregates Quarry Project) • Hardrock Aggregates (Aggregates Quarry Project) • La Concepcion Construction and Devt Corp./ Rolando B. Gimeno (Mineral Quarry Project) • Gozon Devt Corp. (Antipolo Basalt Quarry Project) • San Rafael Devt Corp. (Basalt Quarry Project)

 JLR Construction and Aggregates, Inc. (Naga Aggregates Quarry Project)

### Silica

- Holcim Phils. Inc. (Agno Silica Quarry Project)
- Rapid City Realty and
   Development Corp. (Antipolo and
  Teresa Silica Quarry Project)
- 3. Apo Land and Quarry Corporation (Naga Silica Project)
- Pacific Cement Co. Inc. (Surigao Silica Project)
- Holcim Mining and Development Corp. (Mati Silica Quarry Project)

Aside from the above, additional taxes and fees are required to be paid by mining corporations based on applicability, as listed below. Chapter 2, *Financial Reconciliation* provides additional details on these taxes, fees and mandatory expenditures.

| Regulating government agency | Taxes, fees and mandatory expenditures  |
|------------------------------|---|
| BOC                          | Customs duties and fees (i.e. excise taxes on imported goods)                       |
|                              | <ul> <li>VAT on imported materials and equipment</li> </ul>                         |
| BIR                          | Corporate income taxes  |
|                              | <ul> <li>Final withholding taxes</li> </ul>   |
|                              | <ul> <li>Other annual payments to the BIR, as applicable</li> </ul>                 |
| PPA                          | Wharfage fees and other port tariffs  |
| MGB                          | <ul> <li>Annual Environmental Protection and Enhancement Program (AEPEP)</li> </ul> |
|                              | <ul> <li>Social Development and Management Program (SDMP)</li> </ul>                |
|                              | Safety and Health Program (SHP)   |

### B. Procedures as to and treatment of extractive operations in ancestral domains

As mentioned in Section I, Legal and institutional framework, under Contracts, the relevant IP processes have been described in detail in the first and third PH-EITI reports. These include a discussion on the legal and regulatory framework governing extractive operations in ancestral domains, the concept of FPIC, the intricacies of the Memorandum of Agreement (MOA) between the IPs and the mining companies, the application process permits to operate in ancestral domains, as well as the companies operating within ancestral domains.

Annex AD enumerates the list of mining projects with Certificate of Preconditions (CPs) as of October 2016.

The list of IPs with MOAs remain relatively unchanged from the third PH-EITI report as there were no new CPs that were issued for the years ended 31 December 2015 and 2016.

Table 91. List of IPs with MOAs

| Region | Company                                    | IP                | Representative(s) in the MOA   |
|--------|--|-------------------|--|
| CAR    | Philex Mining Corporation                  | Ibaloi/Kankana-ey | IPO APSSOL (Indigenous Peoples<br>Organization of Alang, Pokis, Sabian,<br>Sta. Fe, Olibba and Lokan           |
| IV-B   | Rio Tuba Nickel Mining Corp                | Palaw'an          | Indigenous Peoples Development Office - Bataraza, Inc.   |
| IV-B   | Citinickel Mines & Development Corporation | Tagbanua/Palawano | Katutubong Pamayanang Kultural   |
| IV-B   | Berong Nickel Corporation                  | Tagbanua          | Dario Pandod, Arnulfo Ogsoc, Gardoque<br>Ponoy, Ruben Eleuterio of Sitio<br>Talabonggan, Brgy. Berong          |
|        |  |                   | Pablo Danglong, Aguinaldo Abala and<br>Langka Endalesio of Sitio Tungib, Brgy.<br>Berong                       |
|        |  |                   | Victorino Danglong, Armelo Adial,<br>Ernesto Tomas and Dionesio Mendez, Jr.<br>of Sitio Badlisan, Brgy. Berong |
|        |  |                   | Vernon Danglong and Epifanio Marcelo of Sitio Lamane, Brgy. Aramaywan  |
| IX     | TVI Resource Development (Phils.), Inc.    | Subanon           | Timuay Jose A. Anoy, CADT Head<br>Holder   |
| XI     | Apex Mining Company                        | Mansaka           | Datu Roberto Onlos, Datu Sayongan<br>Insog, Datu Rolando Casigloman and<br>Datu Bernardo Guisang               |
| XIII   | Taganito Mining Corporation                | Mamanwa           | Datu Renante B. Boklas and Datu Alicio G. Patac (tribal leaders)   |

PH-EITI Report

| Region | Company  | IP                    | Representative(s) in the MOA  |
|--------|--|-----------------------|---|
| XIII   | Philsaga Mining Corp.  | Manobo                | Various sectoral leaders of the indigenous cultural communities of Barangays Consuelo,San Andres and Imelda, including the sector of Farola, all parts of the Municipality of Bunawan, Agusan del Sur   |
| XIII   | SR Metals Incorporated   | Mamanwa and           | Tribal chieftains:  |
|        |  | Manobo                | <ul> <li>Datu Ebanta (Evangelista Morada, Jr.)</li> <li>Datu Ambongan (Lito Manlubatan)</li> <li>Datu Katipunan (Julio Pangadlin)</li> <li>Datu Kitbadbad (Santiago Tiambong, Jr.)</li> <li>Datu Pakig-angay (Gil Buyo)</li> <li>Datu Makabungkang (Manuel Luyahan)</li> <li>Datu Curob (Janito Curob)</li> <li>Datu Tina (Evie Bacalan)</li> <li>Datu Elihan (Bebuardo M. Manlanat)</li> <li>Datu Montabon (Cezar Obach)</li> <li>Datu Mapaso (Rolitn Moron)</li> <li>Datu Marabusog (Judine Cabigquez)</li> </ul> |
|        |  |                       | Datu Eddie Pangadlin (Eddie Pangadlin)  |
| XIII   | TVI Resource Development<br>(Phils.), Inc. (Contractor:<br>Minimax Mineral Exploration<br>Corporation) | Mamanwa and<br>Manobo | Timuay Jose A. Ahoy, CADT Head<br>Holder, duly authorized representative of<br>its elders and leaders   |
| XIII   | Marcventures Mining and Development Corp.  | Mamanwa and<br>Manobo | Authorized tribal leaders/elders: Datu Panchito Gonzales, Datu Liborio Nadao, Data Teodoro Bat-ao, Hon. Ronald Bou, Datu Henry Ampo, Danz Teodoro Hunyog, Datu Cosme Imboc, Datu 'Udyotan Daging, Datu Perinal Grol, Datu Benjamin Tindogan, Datu A delino Sumbiran, Datu Samuel Sumbiran and Datu Pequinio Ampo  |
| XIII   | Carrascal Nickel Corporation   | Manobo                | Represented by their respected and recognized tribal leaders, Hawodon Udyutan Daging, Hawodon Daegangan Cesar A. Bat-ao, Sr., Hawodon Ronnie Jusay, Hawodon Fuperto Ponson, Hawodon Perlit Montanez, Hon. Martino S. Ala and Hawodon Ryan Huniog  |
| XIII   | Adnama Mining Resources,<br>Incorporated (Assignor:<br>Oriental Synergy Mining Corp.)                  | Mamanwa               | Datu Alfredo Olorico (tribal leader)  |
| XIII   | Platinum Group Metals<br>Corporation (Contractor:<br>Surigao Integrated Resources<br>Corporation)      | Mamanwa               | Tribal Leaders: Datu Reynante Buklas<br>and Datu Alicio Patac   |
| XIII   | Greenstone Resources<br>Corporation  | Mamanwa               | Tribong Mamanwa sa Lungsod sa<br>Tubod, Alegria, Mainit sakop sa<br>Probinsya sa Surigao del Norte  |

A complete list of IPs and extractive operations in IP areas shows a total of 19 project/entities based on the latest list obtained from NCIP covering the period from January to December 2014. Refer to the complete details in Annex AC, which includes the estimated population of IPs by province and region. The said list differs from the enumeration provided in the first and second PH-EITI report based on submissions made by the NCIP as well. This will be a recommendation put forward particularly in ensuring proper and accurate monitoring.

### C. Contextual information on small-scale mining

Small-scale mining scoping study was included in the second PH-EITI report. The areas covered by the study were limited to South Cotabato and Compostela Valley.

### D. Minahang Bayan

As discussed in the second PH-EITI report, the DENR issued DAO No. 2015-03 on 16 March 2015 for the immediate adoption and implementation of the People's Small-Scale Mining Act. The order took effect on 2 April 2015 and requires small-scale miners to organize themselves into cooperatives and ensure that they have the technical capability and the financial resources to conform to the tax and structural requirements within the concession area.

Volume II of the second PH-EITI report provides further details on the law, including the policies and licensing process for Minahang Bayan.

On 1 March 2017, Pinatagan Small-Scale Mining Producer Cooperative in the Municipality of Banaybay, Davao Oriental was declared as a Minahang Bayan. As of date, there are six declared Minahang Bayan in the country based on the records of the MGB Central Office, as enumerated in the table below:

Table 92. Declared Minahang Bayan as of 2017

| Region | Proponent   | Commodity | Area (has.) | Location  |
|--------|---|-----------|-------------|---|
| IV     | Manlana Small-Scale<br>Miners Assn.                             | Gold      | 735         | Manlana, Buenavista,<br>Quezon                        |
| VIII   | Waso and Binalay<br>Small-Scale Mining<br>Producers Association | Chromite  | 80          | Waso, Llorente,<br>Eastern Samar                      |
| XI     | Development Community Mining Livelihood Cooperative             | Chromite  | 40          | Barangay Maputi,<br>Banaybanay, Davao<br>Oriental     |
| XIII   | Masabong Village SSM<br>Association                             | Gold      | 592.393     | Masabong, Bayugan<br>III, Rosario, Agusan<br>Del Sur  |
| XIII   | Tubajon Peoples<br>SSMining Area/Provl.<br>Govt. of Dinagat     | Chromite  | 592         | San Jose, Dinagat<br>Island                           |
| XI     | Pintatagan Small-<br>Scale Mining Producer<br>Cooperative       | Magnesite | 71          | Barangay Pintatagan,<br>Banaybanay, Davao<br>Oriental |

As of August 2017, there are 102 Minahang Bayan applications/proposals that are currently under evaluation by the DENR. Most of these applications are located in CAR with 69 outstanding applications pending evaluation.

### E. Information on the extractive industries in ARMM

On 26 April 1993, during the second Regional Legislative Assembly, an act was created to provide a local government code in the Autonomous Region of Muslim Mindanao (ARMM or Autonomous Region), otherwise called as Muslim Mindanao Autonomy Act No. 25 (the "Act"). The Act specified that the territorial and political subdivisions of ARMM shall enjoy a genuine and meaningful local autonomy to enable them to attain their fullest development as self-reliant communities and make them more effective partners in the attainment of national goals.

Below are the sources of revenues of ARMM, its provinces, cities and municipalities and barangay based on the Act.

- a. Taxes, except income taxes, imposed by the Regional Government, its provinces, cities, municipalities and barangays;
- b. Fees and charges imposed by the Regional Government, its provinces, cities, municipalities and barangays;
- c. Appropriation, internal revenue allotment and other budgetary allotments from the national government;
- d. Shares in revenue generated from the operation of public utilities within the Autonomous Region, its province, cities, municipalities and barangays;
- e. Block grants derived from economics agreements or conventions authorized by the Autonomous Region, donation, endorsement, foreign assistance, and other forms of aid, subject to the Constitution and Regional policies.

This Act was supplemented by the Muslim Mindanao Autonomy Act No. 49, otherwise known as The Revenue Code of the Autonomous Region in Muslim Mindanao. It outlined the nature and process of levy, assessment and collection of all regional taxes, fees, charges and other revenue impositions within the territorial jurisdiction of ARMM. Some that are considered as significant to extractive industry were discussed in Section XII, *Additional information*, of Chapter 2 in the third PH-EITI report.

A scoping study conducted by the Alternate Forum for Research in Mindanao, Inc. (AFRIM) presents information on the extractive industries in the Autonomous Region in Muslim Mindanao (ARMM). It contains the background and legal framework for extractive industry governance in the said region as well as a description and profile of the extractive sector therein. It also presents four case studies, followed by analysis and commentary regarding the issues, challenges, contributions, and prospects of extractives in the ARMM. The scoping study is attached in the third PH-EITI as Annex AC. Mining companies located in the ARMM will be included in subsequent PH-EITI reports.

# F. Information on the subnational framework for *EITI* implementation

PH-EITI has included the subnational framework in the program of its annual countrywide roadshow, having conducted consultations and workshops on EITI implementation at the subnational level in key areas that host extractive operations across the country. The workshops brought together stakeholders from the local governments, local communities and CSOs, as well as site-based company representatives, to discuss and determine among and for themselves, in a multi-sectoral platform, how to define EITI implementation at their level and make it work for them. How subnational implementation can complement or supplement national implementation was also tackled.

### G. Narrative of Special Reports during MSG Meetings

MSG meetings are venues for learning sessions to better understand the extractive industries. These meetings have become platforms for raising issues on how the extractive sector is governed, and for understanding specific processes and laws that affect the industry. To ensure a more substantial discussion of these issues, the MSG regularly includes in its agenda learning sessions where current issues or potential areas for reforms in the sector are discussed by resource persons from government, industries and civil society.

Among the objectives for EITI implementation in the Philippines is to improve the public's understanding of the management of natural resources. The documentation of all presentations made during MSG meetings contributes to this objective. Refer to the PH-EITI website for copies of the minutes of MSG meetings.

43rd MSG Meeting: Cement Manufacturers' Association of the Philippines (CEMAP) Presentation on Large-scale Non-metallic Mining

16 June 2017

Highlights:

Representatives from CEMAP presented an overview of mining of non-metallic minerals in the country, particularly for marble, aggregates and cement. Dr. Ernesto Ordoñez, CEMAP President, led the presentation with a discussion on how non-metallic mining compares with metallic mining, which is rooted primarily on how the outputs of non-metallic mining translate to the production of marketable commodities.

Annie Dee, President of Teresa Marble Corporation, gave the presentation on marble production in the Philippines. Teresa Marble Corporation is the only marble company that operates under an MPSA issued by MGB, as other marble companies operate under quarry permits issued by LGUs. Ms. Dee also presented the market landscape for marble, as their biggest competitor as of date remains to be China, and how the company has further expanded into the industrial powder business. The presentation included a discussion on the taxes being paid by the company and the reporting requirements mandated by government agencies, including the MGB.

The discussion on aggregates was given by Renato Baja, General Manager and President of Holcim Mining and Development Corporation. Aggregates is one of the top five commodities in the Philippines, with demand arising chiefly from infrastructure projects of the national government and from projects of Public-Private Partnerships. A significant portion of aggregates (around 90%) are sourced from Rizal. Taxes and reporting requirements are similar to those for marble.

The presentation on large-scale non-metallic mining was brought to a close by Dr. Ordoñez with his discussion on cement. The Philippine cement industry is composed of eight companies with 16 integrated plants strategically located across the country, with expansion plans currently under way. While cement is declared to be arguably the world's most polluting industry, CEMAP companies have outstanding practices on waste management, optimal use of resources, health and safety, and corporate social responsibility. While CEMAP has not been involved with the EITI in prior years, he has expressed the organization's intent to voluntarily submit data so that other industry members will heed their example.

44th MSG Meeting: Initial Results of Scoping Study on Beneficial Ownership

14 July 2017

Highlights:

Dr. Joseph Emmanuel L. Angeles, of the UP Law Center, gave a presentation on the initial results of the scoping study done on beneficial ownership. Details are presented above in *Section 1*, *Legal and institutional framework, including allocation of contracts and licenses*, under *Beneficial ownership*.

45th MSG Meeting: Petroleum Association of the Philippines (PAP) Presentation on the Oil & Gas Sector

30 August 2017

Highlights:

Anthony Ferrer of the PAP presented an overview of gas and oil exploration and production, including the classification of petroleum products (crude oil, natural gas and tar/bitumen), petroleum service contracts (corresponding locations and production volume) and the fiscal regime regulating the industry.

Oil exploration relies on geophysical techniques and sampling. The process starts with field mapping to identify sedimentary rocks are located and then an offshore seismic survey is conducted to determine potential oil reservoirs. It would usually take at least 4 to 7 years for a company to come up with their first drilling project. As of date, potential accumulation of oil have been identified in the following areas: Cagayan, Ilocos, West Luzon, Central Luzon, Bicol Shelf-Lamon Bay, Southeast Luzon, Iloilo-West Masbate, Visayan, Agusan-Davao, Cotabato, Sulu Sea, Reed Bank, Northwest Palawan, Mindoro-Cuyo Platform, East Palawan, and Southwest Palawan. Mr. Ferrer also discussed the corporate income tax rate, cost recovery, and production sharing provisions in petroleum service contracts.

### H. Evaluation of mining monitoring reports for 2015 and 2016

The Multi-partite Monitoring Team (MMT) of the MGB serves as the monitoring arm of the respective MGB Regional Offices. The MMT is chaired and co-chaired by the Environmental Management Bureau (EMB) Regional Office and MGB Regional Office representatives, respectively. It is also composed of representatives from mining company, concerned LGUs, affected communities, locally accredited non-government organizations (NGOs), people's organizations (POs), and other relevant government agencies.

The role of MMT is to monitor on a quarterly basis, or more frequently, as may be deemed necessary, the company's compliance with the conditions stipulated in the Environmental Compliance Certificate (ECC), Environmental Management Plan (EMP), Environmental Monitoring Plan (EMOP), and commitments made in the Environmental Impact Assessment (EIA) Report, Environmental Protection and Enhancement Program (EPEP), Final Mine Rehabilitation and/or Decommissioning Plan (FMR/DP), and Social Development and Management Program (SDMP). The EMB Regional Office representative leads the monitoring of compliance of companies with various environmental laws, ECC, EMP, EMOP. The MGB Regional Office representative, on the other hand, leads in the monitoring of compliance with EPEP, FMR/DP, and SDMP.

The MMT submits compliance monitoring and validation reports to the Mine Rehabilitation Fund Committee (MRFC) and EMB Central Office semi-annually, while submission to EMB and MGB Regional Offices are on a quarterly basis. The report contents include a cover page (endorsement from the MGB Regional Director), general information on the company, methodology, matrix of the result of monitoring conducted (for ASDMP this includes both physical and financial accomplishments), findings/observations, conclusions, and recommendations. Reports are made available to interested stakeholders.

The environmental expenditures of mining companies are also monitored through the Integrated Safety and Health, Environment and Social Development (ISHES) Report, in addition to the MMT report. The ISHES Management Monitoring conducted by the MGB is aimed at reviewing and evaluating the company's ISHES performance while increasing awareness of the employees on ISHES management that can be useful in interaction with other stakeholders. It is also the intention of the MGB, through the designated monitoring team, to identify commendable ISHES management initiatives of the company as well as come up with a set of recommendations to enhance management areas with perceived need for enhancement.

Monitoring of MMT and ISHES report are updated based on the latest information submitted by the MGB. Companies that do not have any tick marks or are not included in the list have yet to have their reports submitted by their respective Regional Offices. Lastly, to note that the actual SDMP reports as submitted to the MGB were also considered in marking off the ASDMP column.

Table 93. Survey of ISHES reports for 2015 and 2016

|  |       |            |     |       | 201   | 5   |       |       |     |       | 2015  |     | 20    | 16         |     |       |       |     |       |       |     |       |       |     |
|--|-------|------------|-----|-------|-------|-----|-------|-------|-----|-------|-------|-----|-------|------------|-----|-------|-------|-----|-------|-------|-----|-------|-------|-----|
|  |       | Q1         |     |       | Q2    |     |       | Q3    |     |       | Q4    |     |       | Q1         |     |       | Q2    |     |       | Q3    |     |       | Q4    |     |
|  | ASDMP | AEPEP/EPEP | SHP | ASDMP | AEPEP | SHP | ASDMP | AEPEP | SHP | ASDMP | AEPEP | SHP | ASDMP | AEPEP/EPEP | SHP | ASDMP | AEPEP | SHP | ASDMP | AEPEP | SHP | ASDMP | AEPEP | SHP |
| FCF Minerals Corporation                                   |       | х          |     |       | х     |     |       |       |     |       |       |     |       |            |     |       |       |     |       |       |     |       |       |     |
| Berong Nickel<br>Corporation                               |       |            |     |       |       |     | х     | х     | х   | х     | х     | х   |       |            |     |       |       |     |       |       |     |       |       |     |
| Adnama Mining Resources, Inc.                              | х     | х          | х   | х     | х     | х   |       |       |     |       |       |     |       |            |     |       |       |     |       |       |     |       |       |     |
| Agata Mining<br>Ventures, Inc.                             | х     | х          | х   | х     | х     | х   | х     | х     | х   |       |       |     |       |            |     |       |       |     |       |       |     |       |       |     |
| Century Peak<br>Corporation<br>(Panamaon, Loreto)          | х     | х          | x   | х     | х     | x   | х     | x     | х   |       |       |     |       |            |     |       |       |     |       |       |     |       |       |     |
| Century Peak<br>Corporation<br>(Loreto and Libjo)          | х     | х          | x   | х     | х     | х   | х     | х     | х   |       |       |     |       |            |     |       |       |     |       |       |     |       |       |     |
| CTP Construction<br>and Mining<br>Corporation<br>(Adlay)   | х     | х          | х   | х     | х     | х   | х     | х     | x   | х     | х     | х   | х     | х          | х   | х     | х     | х   | х     | х     | х   | х     | х     | х   |
| CTP Construction<br>and Mining<br>Corporation<br>(Dahican) | х     | х          | х   | х     | х     | х   | х     | х     | х   | х     | х     | х   | х     | х          | х   | х     | х     | х   | х     | х     | х   | х     | х     | х   |
| Carrascal Nickel Corporation                               | х     | х          | х   | х     | х     | х   | х     | х     | х   | х     | х     | х   | х     | х          | х   | х     | х     | х   | х     | х     | х   | х     | х     | х   |
| Cagdianao Mining<br>Corporation                            | х     | х          | х   |       |       |     |       |       |     |       |       |     |       |            |     |       |       |     |       |       |     |       |       |     |
| Libjo Mining<br>Corporation                                | х     | х          | х   | х     | х     | х   | х     | х     | х   | х     | х     | х   | х     | х          | х   |       |       |     |       |       |     |       |       |     |
| Greenstone<br>Resources<br>Corporation                     | х     | х          | х   | х     | x     | х   | х     | х     | Х   | х     | х     | х   | х     | х          | х   |       |       |     |       |       |     |       |       |     |
| Hinatuan Mining<br>Corporation                             | х     | х          | х   | х     | х     | х   | х     | х     | Х   | х     | х     | х   | х     | х          | х   | х     | х     | х   |       |       |     |       |       |     |
| Krominco, Inc.   | х     | х          | х   | х     | х     | Х   |       |       |     |       |       |     |       |            |     |       |       |     |       |       |     |       |       |     |
| Marcventures Mining and Development                        |       |            |     |       |       |     | х     | х     | х   | х     | х     | х   | х     | х          | х   |       |       |     |       |       |     |       |       |     |
| Oriental Vision<br>Mining Philippines<br>Corporation       | х     | x          | х   | х     | х     | х   | x     | x     | х   |       |       |     |       |            |     |       |       |     |       |       |     |       |       |     |
| Philsaga Mining<br>Corporation                             | х     | х          | х   | х     | х     | х   | х     | х     | х   | х     | х     | х   |       |            |     |       |       |     |       |       |     |       |       |     |
| SR Metals, Inc.  | х     | х          | х   | х     | х     | х   | х     | х     | х   | х     | х     | х   | х     | х          | х   | х     | х     | х   | х     | х     | х   | х     | х     | х   |
| Platinum Group Metals Corporation                          | х     | х          | х   | х     | х     | х   | х     | х     | х   | х     | х     | х   | х     | х          | х   | х     | х     | х   |       |       |     |       |       |     |

|  | 2015  |            |     |       |       |     |       | 2     | 2015 2016 |       |       |     |       |            |     |       |       |     |       |       |     |       |       |     |
|--|-------|------------|-----|-------|-------|-----|-------|-------|-----------|-------|-------|-----|-------|------------|-----|-------|-------|-----|-------|-------|-----|-------|-------|-----|
|  |       | Q1         |     |       | Q2    |     |       | Q3    |           |       | Q4    |     | Q1    |            |     | Q2    |       |     |       | Q3    |     |       | Q4    |     |
|  | ASDMP | AEPEP/EPEP | SHP | ASDMP | AEPEP | SHP | ASDMP | AEPEP | SHP       | ASDMP | AEPEP | SHP | ASDMP | AEPEP/EPEP | SHP | ASDMP | AEPEP | SHP | ASDMP | AEPEP | SHP | ASDMP | AEPEP | SHP |
| Taganito Mining<br>Corporation   |       |            |     | х     | х     | х   | х     | Х     | х         | х     | х     | х   | Х     | Х          | Х   | х     |       |     |       |       |     |       |       |     |
| Wellex Mining<br>Corporation   | х     | х          | х   | х     | х     | х   | х     | Х     | х         | х     | х     | х   | х     | х          | х   |       |       |     |       |       |     |       |       |     |
| Oriental Synergy<br>Mining Corporation   |       |            |     |       |       |     | х     | Х     | х         | Х     | х     | Х   | Х     | Х          | Х   | Х     | х     | Х   | Х     | х     | х   | х     | Х     | х   |
| Concrete Aggregates<br>Corp. (Operator:<br>Lafarge Holcim<br>Aggregates, Inc.) |       |            |     |       |       |     | х     | х     | x         | х     | X     | х   | X     | х          | х   |       |       |     |       |       |     |       |       |     |
| Teresa Marble<br>Corporation<br>(Operator: Solid<br>Cement Corporation)        | х     | х          | х   | х     | х     | х   | х     | х     | х         | х     | х     | х   | х     | х          | х   |       |       |     |       |       |     |       |       |     |

It was noted that the evaluation by MGB Regional Office for the ISHES Report was not timely performed and submitted to the MGB Central Office. It should be executed on a quarterly basis and submitted to the Central Office within 30 days from the conduct of the evaluation. In addition, there are cases where one ISHES Report covers up to six quarters. For an instance, the coverage of ISHES Report of Carrascal Nickel Corporation was from the third quarter of 2014 to the fourth quarter of 2015 and it was conducted on March 2017, released in the Regional Office in May and received in the Central Office on June 2017. Further, the reports are in different formats.

The Mine Safety, Environment and Social Development Division (MSESDD) of MGB is well aware of this situation and took steps to address it. Previously, the monitoring and evaluation of the different programs - safety health, environment and social development - of mining companies were executed separately and on a different timeline; thus, with the implementation of the ISHES Report covering all these sectors, there were misperceptions. A standard procedure for the completion of the ISHES Report which aims to address the issues, as mentioned, is already in place. A draft standardized monitoring checklist (Safety and Health, Environment, and Social Development and Management Checklist) was presented in the Management Conference of the MGB in June and pilot-tested in the Quarterly Monitoring of operating mines in the Caraga region in September. Once the standard format is approved, a Memorandum Circular for all MGB Regional Offices will be issued to officially adopt the said reporting standard.

Table 94. Survey of MMT reports for 2015 and 2016

|  |    | 201 | 5  | 2016 |    |    |    |    |  |
|--|----|-----|----|------|----|----|----|----|--|
|  | Q1 | Q2  | Q3 | Q4   | Q1 | Q2 | Q3 | Q4 |  |
| FCF Minerals Corporation                     | х  | х   | х  | х    | х  | х  | х  | х  |  |
| Gegogen Corporation                          | х  | х   | х  | х    | х  | х  | х  | х  |  |
| OceanaGold (Philippines), Inc.               |    |     |    |      | х  | х  | х  |    |  |
| Berong Nickel Corporation                    |    | х   |    | х    | х  | х  | х  | х  |  |
| Citinickel Mines and Development Corporation |    | х   |    | х    |    |    |    |    |  |

PwC

|  |    | 201 | 5  |    |    |    |    |    |
|--|----|-----|----|----|----|----|----|----|
|  | Q1 | Q2  | Q3 | Q4 | Q1 | Q2 | Q3 | Q4 |
| Rio Tuba Nickel Mining Corporation                                       |    | х   |    | х  |    |    |    |    |
| Investwell Resources, Inc. (Masbate)                                     | х  | Х   | х  | х  | х  | х  | х  | х  |
| Johnson Gold Mining Corporation  | х  | х   | х  | х  | х  | х  | х  | х  |
| Investwell Resources, Inc. (Camarines Norte)                             | х  | х   | х  | х  | х  | х  | х  | х  |
| Carmen Copper Corporation  | х  | х   | х  | х  | х  | х  | х  | х  |
| Cambayas Mining Corp./Techiron Mineral Resources, Inc.                   | х  | х   | х  | х  | Х  | х  | х  | х  |
| Emir Mineral Resources Corporation                                       | х  | х   | х  | х  | х  | х  | х  | х  |
| Leyte Ironsand Corporation   | х  | Х   | х  | х  | х  | х  | х  | х  |
| Mt. Sinai Mining Exploration and Development Corporation                 | х  | х   | х  | х  | х  | х  | х  | х  |
| Strong Built Mining and Development Corp.                                | х  | Х   | х  |    | х  | х  | х  |    |
| AAM-PHIL Natural Resources Exploration and Development Corporation       |    | Х   |    |    | х  |    |    |    |
| Adnama Mining Resources, Inc.  |    | х   |    |    | х  |    |    |    |
| Agata Mining Ventures, Inc.  |    | х   |    |    | х  |    |    |    |
| Century Peak Corporation (Panamaon, Loreto)                              |    | х   |    |    | Х  |    |    |    |
| Century Peak Corporation (Loreto and Libjo)                              |    | х   |    |    | х  |    |    |    |
| Claver Mineral Development Corp.   |    | х   |    |    | Х  |    |    |    |
| CTP Construction and Mining Corporation (Adlay)                          |    | х   |    |    | х  |    |    |    |
| CTP Construction and Mining Corporation (Dahican)                        |    | х   |    |    | х  |    |    |    |
| Carrascal Nickel Corporation   |    | х   |    |    | х  |    |    |    |
| Cagdianao Mining Corporation   |    | х   |    |    | Х  |    |    |    |
| Libjo Mining Corporation   |    | х   |    |    | х  |    |    |    |
| Greenstone Resources Corporation   |    | х   |    |    | х  |    |    |    |
| Hinatuan Mining Corporation  |    | х   |    |    | х  |    |    |    |
| Krominco, Inc.   |    | х   |    |    | х  |    |    |    |
| Marcventures Mining and Development                                      | х  | х   | х  |    | х  | х  | х  |    |
| Oriental Synergy Mining Corporation                                      |    | х   |    |    | х  |    |    |    |
| Oriental Vision Mining Philippines Corporation                           |    | х   |    |    | х  |    |    |    |
| Pacific Nickel Philippines, Inc.   |    | х   |    |    | х  |    |    |    |
| Philsaga Mining Corporation  |    | х   |    |    | х  |    |    |    |
| Sinosteel Philippines H.Y. Mining Corporation                            |    | х   |    |    | х  |    |    |    |
| SR Metals, Inc.  |    | х   |    |    | х  |    |    |    |
| Platinum Group Metals Corporation  | х  | х   | х  |    | х  | х  | х  |    |
| Taganito Mining Corporation  |    | х   |    |    | х  |    |    |    |
| Wellex Mining Corporation  |    | х   |    |    | Х  |    |    |    |
| Concrete Aggregates Corp.<br>(Operator: Lafarge Holcim Aggregates, Inc.) | х  | Х   | х  | х  | х  | х  | х  | х  |
| Teresa Marble Corporation<br>(Operator: Solid Cement Corporation)        | х  | х   | х  | х  | х  | х  | х  | х  |

Similar to ISHES Reports, there are some cases that MMT reports cover multiple quarters and are not timely submitted to the MGB Central Office.

In addition to documenting the MMT and ISHES reports that were received by the MGB Central Office, an analysis on the impact of the activities of mining companies on host and neighboring communities is provided. Five companies were selected for assessment whether recommendations by the MMT were implemented. Since the purpose of the MMT is to monitor EPEP/AEPEP and SDMP/ASDMP activities, implementation of such recommendations is deemed to have a direct effect on host and neighboring communities.

PH-EITI Report

Table 95. Status of MMT recommendations for 2015 and 2016

| MMT Report<br>Reviewed | MMT Recommendations  | Status          | Period Implemented |  |  |
|------------------------|--|-----------------|--------------------|--|--|
|                        | Mining and Development Corporation   |                 |                    |  |  |
| 2015-Q1                | Continue slope stabilization works in all applicable and appropriate areas   | Implemented     | 2015-Q1            |  |  |
|                        | Provision of additional four (4) units water truck to maintain ten (10) operational water trucks at all times                    | Implemented     | 2015-Q1            |  |  |
|                        | Immediately construct perimeter drainage and berm to avoid unnecessary discharge to Carac-an River                               | Implemented     | 2015-Q1            |  |  |
|                        | Felled trees should be properly piled at the designated area for the appropriate use of the company                              | Implemented     | 2015-Q1            |  |  |
|                        | All maps should be available before the start of every MMT inspection  | Implemented     | 2015-Q1            |  |  |
|                        | Install silt fence, sand bags planted with made de cacao along strategic areas   | Implemented     | 2015-Q1            |  |  |
|                        | Improvement of the existing settling ponds and establishment of sand bags in both embankment of disturbed area of Carac-an river | On-going        | 2015-Q2            |  |  |
|                        | Construction of separate access road from junction of Cabangahan stockyard to barangay proper                                    | On-going        | 2015-Q2            |  |  |
|                        | Repair and increase the height of the existing berm and direct the surface towards the settling pond                             | Implemented     | 2015-Q2            |  |  |
|                        | Replanting of matured seedlings of endemic species at both sides of the haulage roads and other open areas                       | Not implemented |                    |  |  |
|                        | Immediate recovery of deposited silts shall be instituted by the company   | Implemented     | 2015-Q2            |  |  |
|                        | Implement measures to address the discoloration of sea water at the causeway   | Implemented     | 2015-Q2            |  |  |
|                        | To install appropriate measures to prevent negative impact to the nearby water bodies  | On-going        | 2015-Q2            |  |  |
|                        | Company to present the Environmental Monitoring Plan (EMoP) during the next monitoring to validate its compliance per ECC        | Not implemented |                    |  |  |
| 2015-Q2                | Fixed damaged portion of the silt boom   | Implemented     | 2015-Q3            |  |  |
|                        | Improve the existing safety berms to avoid siltation to the sea water  | Implemented     | 2015-Q3            |  |  |
|                        | Installation of additional culverts and/or appropriate mitigating structures at the Pili-Lobo junction Road                      | Implemented     | 2015-Q3            |  |  |
|                        | Establish proper drainage  | Implemented     | 2015-Q3            |  |  |
|                        | Issue memorandum to contractors in support to the municipal ordinance and impose disciplinary action to those erring contractors | Implemented     | 2015-Q3            |  |  |
|                        | Prioritize the construction of drainage system along the vicinity of the motor pool  | Implemented     | 2015-Q3            |  |  |
|                        | Fast track negotiation with the proposed plan to tap the community as contractors for seedling production and tree plantation    | Implemented     | 2015-Q3            |  |  |
|                        | Expedite the completion of the motor pool and observe housekeeping in the area   | Implemented     | 2015-Q3            |  |  |
|                        | Immediate clean-up to avoid siltation to Carac-an River  | Implemented     | 2015-Q3            |  |  |
|                        | Establish appropriate mitigating measures to avoid erosion of pre-piled ore  | Implemented     | 2015-Q3            |  |  |
|                        | Establish proper drainage system in the Cabangahan area  | Implemented     | 2015-Q3            |  |  |
|                        | Strictly prohibit contractors to avoid washing along the Carac-an River beds   | Implemented     | 2015-Q3            |  |  |

| MMT Report<br>Reviewed | MMT Recommendations   | Status          | Period Implemented |  |  |
|------------------------|---|-----------------|--------------------|--|--|
| 2015-Q3                | Improve the design of the causeway to avoid discoloration and to withstand even during the strong wave occurrence with proper environmental mitigating measures | Implemented     | 2016-Q1            |  |  |
|                        | Rehabilitation and repair of existing drainage canal and construct adequate settling pond at Ave Maria area   | Implemented     | 2016-Q1            |  |  |
|                        | Immediate removal of scraped / waste materials at the causeway area   | Implemented     | 2016-Q1            |  |  |
|                        | Immediate declogging of the existing culverts along the Pieryard area to avoid flooding   | Implemented     | 2016-Q1            |  |  |
|                        | Precautionary signage shall be installed at the proposed cliff dumping site   | Implemented     | 2016-Q1            |  |  |
|                        | Cover the NIA Canal affected by run off from Ave Maria drainage canal with concrete flanks  | Implemented     | 2016-Q1            |  |  |
|                        | Immediate repair and rehabilitation of some portions of the NIA road from Bacolodo to Gamuton   | Implemented     | 2015-Q4            |  |  |
|                        | Implement proper housekeeping in the contractor's camps   | Not implemented |                    |  |  |
|                        | Give updates on the result of the research and the suitability of the area to incorporate piggery in the main nursery   | Not implemented |                    |  |  |
|                        | Cover the Washburn Tunnel Facility (WTF) at the Assay Laboratory with appropriate materials   | Implemented     | 2015-Q4            |  |  |
|                        | Stabilize foundation of the constructed evacuation center at Pili especially at the back portion of the project   | On-going        | 2016-Q1            |  |  |
|                        | Improve and rehabilitate the existing canals, culverts and drainage system of Barangay Cabangahan   | Implemented     | 2016-Q1            |  |  |
|                        | Expedite the desiltation of all the existing settling ponds and drainage system and be properly defined Pili and Cabangahan areas                               | Implemented     | 2016-Q1            |  |  |
| 2016-Q1                | Documentary proof of expenditures   | Implemented     | 2016-Q3            |  |  |
|                        | Expedite the planting of grass cover along reshaped areas in Pili Mine Area   | Implemented     | 2016-Q3            |  |  |
|                        | Fire occurrence should be reported to the concerned agencies for appropriate action   | Implemented     | 2016-Q3            |  |  |
|                        | Company to construct appropriate measures to capture the run off containing silt materials  | Implemented     | 2016-Q3            |  |  |
|                        | To construct additional silt boom, for the meantime that concreting of the docking area is held in abeyance pending approval of Miscellaneous Lease Agreement   | Implemented     | 2016-Q3            |  |  |
|                        | Fast track the installation of vertical garden parallel to perimeter fence  | Implemented     | 2016-Q3            |  |  |
|                        | Company to observe proper harvesting procedure  | Implemented     | 2016-Q3            |  |  |
|                        | Immediate desiltation shall be conducted at the three series settling pond and at the Cabangahan creek  | Implemented     | 2016-Q3            |  |  |
|                        | Company to invite the small scale miners for a dialogue in coordination with concern LGU and notional government agencies                                       | Implemented     | 2016-Q3            |  |  |
| Strong Built Mi        | ning Development Corporation  |                 |                    |  |  |
| 2015-Q1                | Conduct regular sprinkling/watering on road segment utilized as access  | Not implemented |                    |  |  |
|                        | Continue the regular maintenance on all heavy equipments include company service vehicles   | Implemented     | 2016-Q2            |  |  |
|                        | Immediate completion of the perimeter fence on the unbackfilled mined-out area at lot 55 to avoid any uninvited access to the area especially to minors         | Implemented     | 2016-Q2            |  |  |
|                        | Implement vermi-compost technique with coordination of DA and other concern agency  | Implemented     | 2016-Q2            |  |  |

| MMT Report<br>Reviewed | MMT Recommendations  | Status          | Period Implemented |
|------------------------|--|-----------------|--------------------|
|                        | Conduct regular maintenance  | Not implemented |                    |
|                        | Trimming of unwanted branches with at least one branch per cutting and apply soil enhancer   | Implemented     | 2016-Q2            |
|                        | Conduct regular maintenance on mining road to include barangay road  | Not implemented |                    |
| 2015-Q2                | Continue the regular maintenance on mining roads to include barangay road as per request of Barangay Council   | Implemented     | 2016-Q3            |
|                        | Periodic maintenance on all segments of drainage canal   | Not implemented |                    |
|                        | Conduct water sprinkling activity on the access roads as the need arises   | Not implemented |                    |
|                        | Continue the regular maintenance on the equipment especially those units that are regularly utilized   | Implemented     | 2016-Q3            |
|                        | Continue to implement the activities reflected on the submitted care and maintenance program   | Implemented     | 2016-Q3            |
|                        | Conduct dredging activity on Kawayan Creek prior to the onset of rainy set   | Implemented     | 2016-Q3            |
| 2015-Q3                | Continue the seedling propagation/plantation   | Implemented     | 2017-Q1            |
|                        | Planted seedlings should me regularly maintained   | Implemented     | 2017-Q1            |
|                        | Continue the regular maintenance of mining roads to include barangay road as per request of Barangay Council   | Implemented     | 2017-Q1            |
|                        | Periodic maintenance on all drainage canal   | Not implemented |                    |
|                        | Conduct water sprinkling activity on the access roads when already dusty   | Not implemented |                    |
|                        | Continue the regular maintenance of equipment especially those units that are regularly utilized   | Implemented     | 2017-Q1            |
|                        | Continue the implementation of SDMP projects   | Implemented     | 2017-Q1            |
| 2016-Q1                | Continue the planting activity utilizing the available planting materials at the nursery area  | Implemented     | 2017-Q2            |
|                        | Regularly maintain the access road and conduct periodic maintenance thereof  | Implemented     | 2017-Q2            |
|                        | Continue the implementation of proper solid waste management   | Implemented     | 2017-Q2            |
|                        | Conduct water sprinkling activity as the need arises   | Not implemented |                    |
|                        | Conduct regular maintenance on all heavy equipment through periodic calibration of fuel injectors, change engine oil per manufacturer's specifications, air and fuel filters replacement, etc.                                 | Implemented     | 2017-Q2            |
|                        | Extend the land preparation for rice production (utilizing the organic fertilizer produced from the vermi-composting facility) on other portion of the mined out area that is already backfilled to produce high yield harvest | Implemented     | 2017-Q2            |
|                        | Continue the said road maintenance activity per submitted care and maintenance program for 2017  | Implemented     | 2017-Q2            |
|                        | Inform Environmental Management Bureau (EMB) regarding disposal of the said hazardous waste and continue its compliance to proper hazardous waste management requirements  | Implemented     | 2017-Q2            |
| 2016-Q2                | Continue the regular maintenance of the nursery  | Implemented     | 2017-Q3            |
|                        | Continue the production of vermi-compost fertilizer utilizing the two (2) existing vermi beds situated at the nursery area   | Implemented     | 2017-Q3            |
|                        | Continue the proper implementation of solid waste management   | Implemented     | 2017-Q3            |
|                        | Conduct immediate water sprinkling activity on said road segment   | Not implemented |                    |

| MMT Report<br>Reviewed | MMT Recommendations   | Status          | Period Implemented |
|------------------------|---|-----------------|--------------------|
|                        | Continue the regular maintenance of all available heavy equipment   | Implemented     | 2017-Q3            |
|                        | Conduct immediate repair of the power excavator utilized during the dredging of Kawayan Creek   | Implemented     | 2017-Q3            |
|                        | Extend the rice plantation project to other rehabilitated mined-out area not only within Lot 58 but to include the rehabilitated area at Lot 55 | Implemented     | 2017-Q3            |
|                        | Fast track the assessment process in order that the said project will be realized the soonest possible time                                     | Implemented     | 2017-Q3            |
|                        | Fast track the repair of the said heavy equipment to continuously implement the dredging activity   | Implemented     | 2017-Q3            |
|                        | Continue the compliance on proper hazardous waste management  | Implemented     | 2017-Q3            |
| Platinum Group         | p Metals Corporation  |                 |                    |
| 2015-Q1                | Desilting of all settling ponds   | Implemented     | 2015-Q1            |
|                        | Desilting and rehabilitation of all damaged structures  | Implemented     | 2015-Q1            |
|                        | Provide additional enhancement measure at Tandawa area in preparation for the rainy season  | Implemented     | 2015-Q1            |
|                        | Company to re design the beaching/berthing pad causeway 2   | Implemented     | 2015-Q1            |
|                        | Desilt the silted portion of littoral zone at causeway 1  | Implemented     | 2015-Q1            |
|                        | Refer coastal resource management to Mine Rehabilitation Fund Committee (MRFC)  | Implemented     | 2015-Q1            |
|                        | Increase number of street sweepers to facilitate the sweeping in front of Post 1 and Post 3   | Implemented     | 2015-Q1            |
|                        | Provide additional one unit long arm back hoe for desilting   | Implemented     | 2015-Q1            |
|                        | Speed up the declaration of its mined out area, so that reforestation activities can take place.  | Implemented     | 2015-Q2            |
|                        | Prioritize the construction of new nursery sheds  | Implemented     | 2015-Q2            |
|                        | Improve housekeeping by contractors   | Implemented     | 2016-Q1            |
|                        | Provide MMT uniforms with reflectors  | Not implemented |                    |
| 2015-Q3                | Establish proper benching on some portions of Caga 2 and 4  | Implemented     | 2015-Q3            |
|                        | Improve the structure of some environmental facilities  | Implemented     | 2015-Q3            |
|                        | dispose only residual wastes in the disposal area   | Implemented     | 2015-Q3            |
|                        | Compel contractors to immediately dispose scrap materials and other wastes  | Implemented     | 2015-Q3            |
|                        | Immediately provide additional segregation bins   | Implemented     | 2015-Q3            |
|                        | establish berms at the end slope of some areas in<br>Causeway 1 and increase the elevation of the beaching<br>pad                               | Implemented     | 2016-Q1            |
|                        | Submit the carbon sink program to the EMB   | Implemented     | 2016-Q1            |
| Libjo Mining Co        | orporation  |                 |                    |
| 2015-Q1                | Conducted reforestation near phase 3 area adjacent to the road going to causeway 2  | Implemented     | 2015-Q2            |
|                        | Conducted at the previously planted area near phase 1   | Implemented     | 2015-Q2            |
|                        | Waste materials shall be recovered and placed in a designated area  | Implemented     | 2015-Q2            |
|                        | Rehabilitate mine pit 1 (AZEC) within the ridgeline of the watershed area of Barangay Imelda  | Implemented     | 2015-Q2            |
|                        | Observance of proper drainage   | Implemented     | 2015-Q2            |
|                        | Proper benching   | Implemented     | 2015-Q2            |
|                        | Install identification signages for the constructed check dams  | Implemented     | 2015-Q2            |

| MMT Report<br>Reviewed | MMT Recommendations   | Status   | Period Implemented |
|------------------------|---|--|--------------------|
|                        | Undergo continuous maintenance of the haul road   | Implemented  | 2015-Q2            |
|                        | Sell the recyclable wastes to local buyers  | Implemented  | 2015-Q2            |
|                        | Cover the stockpiled ore  | Implemented  | 2015-Q3            |
|                        | Provide service vehicles for employees  | Implemented  | 2015-Q3            |
|                        | Provide service boat for employees  | Implemented  | 2015-Q3            |
|                        | Provision of MMT uniform  | Implemented  | 2015-Q3            |
| 2015-Q2                | Recovery of silt deposited at the estuarine of Little<br>Layawan Creek  | Implemented  | 2015-Q3            |
| 2015-Q3                | Provision of demarcation siganges in every contractors area   | Implemented  | 2016-Q1            |
|                        | Recovery of some debris of cleared trees at the AZEC mine pit   | Implemented  | 2016-Q1            |
|                        | Widen the entrance access road going to mine pit 3 (POLYSTAR)   | Implemented  | 2016-Q1            |
|                        | Installation of proper signages along the haul road and mine pit area   | Implemented  | 2016-Q1            |
|                        | Provide dedicated equipment solely for environmental activity   | Implemented  | 2016-Q1            |
|                        | Install demarcation signages at the waste dump area   | Implemented  | 2016-Q1            |
|                        | Conduct joint evaluation on the alleged contamination of Barangay Imelda  | Implemented  | 2016-Q1            |
|                        | Provide vehicles for its employees to fetch and ferry from mine site to Barangay Navarro  | Not implemented  |                    |
| 2016-Q1                | Re-apply soil conditioner to assist the growth of some planted trees at the rehabilitated area  | Implemented  | 2016-Q2            |
|                        | Establish proper drainage and defined road network at 4KDC Mine Pit   | Implemented  | 2016-Q2            |
|                        | Complete the planting of buffer zone at phase 1 main haul road  | Implemented  | 2016-Q2            |
| OceanaGold P           | hilippines, Inc.  |  |                    |
| 2015-Q4                | Submit 2015 emission inventory to EMB   | Implemented  | 2016-Q1            |
|                        | Comply with the deficiencies observed in the Philippine<br>Environmental Partnership Program validation conducted<br>last 23-25 November 2015     | Implemented  | 2016-Q1            |
|                        | Prepare and submit map on progressive rehabilitation activities implemented quarterly   | Implemented  | 2016-Q1            |
|                        | Submit inventory report on the trees to be cut as applied for tree cutting permit   | Implemented  | 2016-Q1            |
|                        | An MMT Work and Financial Plan (WFP) 2016 planning workshop shall be undertaken   | Implemented  | 2016-Q1            |
|                        | To secure inspection report from the Provincial Local<br>Government Unit (PLGU) or Municipal Local Government<br>Unit (MLGU) as stipulated in ECC | Clarification was made   | 2016-Q1            |
|                        | Show proof of the compliance to the recommendations of the 2014 Annual Biodiversity Monitoring and Ecological Assessment                          | Recommendations in the assessment does not include implementation of control to identified issues but more on extension of scope of studies which are optional considering that it is beyond the requirements of the permit. | 2016-Q1            |

PwC

| MMT Report<br>Reviewed | MMT Recommendations   | Status  | Period Implemented |
|------------------------|---|---|--------------------|
|                        | Conduct continuous headwater protection and enhancement through foot patrol activity  | The Tripartite Memorandum of Agreement (MOS) with Municipal Environment and Natural Resources (MENRO) of Kasibu and City Environment and Natural Resources (CENRO) of Dupax del Norte for the hiring of Bantay Gubat is under review. | 2016-Q1            |
|                        |   | enhancement of<br>Luminag water<br>shed area is part<br>of the biodiversity<br>monitoring area.   |                    |
|                        | Advice service contractors to submit quarterly Self Monitoring Report (SMR)   | Orica Philippines,<br>Inc. prepared<br>an SMR and<br>submitted to<br>EMB but was not<br>accepted due<br>to not notarized<br>report.   | 2016-Q1            |
|                        | Reiterating the use of new technology to convert biowaste to organic fertilizer on a short period of time   | Biodegradable<br>wastes are being<br>converted into<br>compost and<br>being used as soil<br>conditioner.  | 2016-Q1            |
|                        | Increase hiring from Nueva Vizcaya and Quirino by providing knowledge and skills through training and scholarships program  | Implemented   | 2016-Q1            |
|                        | Participation of PLGUs and MLGUs in the crafting of the SDMP  | Implemented   | 2016-Q1            |
|                        | Residual wastes are managed into the company's Residual Containment Area (RCA). The residual cell is covered with canvass, however when the MMT requested to uncover it. It was found that mixed wastes are dumped into the cell. | RCA was already covered with top soil.  | 2016-Q1            |
|                        | Furnish MMT complete list of complaints filed to the company for a meeting with the concerned parties on the next monitoring for verification   | Implemented   | 2016-Q1            |
|                        | SDMP paid personnel engaged on the delivery of health and education services are not receiving their remuneration due to delay of 2016 ASDMP  | Implemented   | 2016-Q1            |
| 2016-Q1                | Volume of desilted materials from the siltation ponds should be reported  | Implemented   | 2016-Q2            |
|                        | Staging area for used oil and oily parts within area of Indodrill Workshop should be bunded to avoid oil leaks  | Implemented   | 2016-Q2            |
|                        | Waste segregation-at-source should be strengthened to the contractors/sub-cons facilities   | Implemented   | 2016-Q2            |

| MMT Report<br>Reviewed | MMT Recommendations   | Status   | Period Implemented |
|------------------------|---|--|--------------------|
|                        | Apply for ECC amendment for the proposed increase in production mill throughput   | Ongoing  | 2016-Q2            |
|                        | Include mitigating measures embodied in the Environmental Impact Statement (EIS) and Environmental Performance and Management Plan (EPRMP), conditions stipulated in the ECC and measures in mining and processing of greater awareness and understanding of the project  | Implemented  | 2016-Q2            |
|                        | Conduct immediate maintenance and protection of established plantation (2012-2015)  | Maintenance is<br>done 2x a year in 3<br>years   | 2016-Q2            |
|                        | Planting of dipterocarp forests to ensure high survival.  | Implemented  | 2016-Q2            |
|                        | Planting other tree species (i.e. agoho shall consider species site matching)   | Implemented  | 2016-Q2            |
|                        | Earthballed/recovered saplings from approved cutting areas shall be documented (geotagged photos) and to be inter-planted on understocked dipterocarp forests or old National Greening Program (NGP) areas.   | Low survival<br>of earthballed<br>saplings. Instead,<br>substituted with<br>1:100 seedlings. | 2016-Q2            |
|                        | Reports on volume of trees recovered and volume disposed from approved cutting permits shall be done periodically.  | Implemented  | 2016-Q2            |
|                        | Conduct regular foot patrol and protection activities within the FTAA to prevent illegal cutting of trees.  | Implemented  | 2016-Q2            |
|                        | Implement ASDMP activities targeted for first quarter of 2016 to be validated in the next monitoring period   | The issue is being addressed by Community Relations and Communication (CRC)department.       | 2016-Q2            |
|                        | Provide immediately mitigating measures to the affected persons on the alleged loss of water for irrigation as complained by Mrs. Buyayo and Mr. Moreno while the hydrogeologic study on the loss of water is being planned and for undertaking   | Implemented  | 2016-Q2            |
|                        | Indicate on an image map preferably from Google image the PDMF area to identify the extent of the 975 has. project area   | Implemented  | 2016-Q2            |
|                        | An action plan be submitted by the company indicating the timeline for the construction and operation of the proposed on-site sanitary landfill   | Not implemented  |                    |
| 2016-Q2                | Preparation of an operations map for the on-going reforestation under the NGP and supporting programs such as Carbon Sink Program, Tree Cutting Permit replacement planting, Mining Forest Program, and others. The map to indicate the status like Survey Mapping and Planning (SMP), date planted, maintenance period, etc. | Ongoing  | 2016-Q3            |
|                        | Preparation of an operations map of Progressive<br>Rehabilitation of disturbed areas within the project site.<br>It should indicate the status like rock sheeting, with<br>cocomat, grass revegetation or planting of trees   | Under review   | 2016-Q3            |
|                        | Clarify the completed 28 hectares replacement planting for the second quarter since from MMT validation, only 2 hectares were planted   | Ongoing  | 2016-Q3            |
|                        | Quantify maintained reforestation and rehabilitated areas   | Implemented  | 2016-Q3            |
|                        | Provide report to all MMT members after approval of MRFC  | Implemented  | 2016-Q3            |

PwC

| MMT Report<br>Reviewed | MMT Recommendations   | Status      | Period Implemented |
|------------------------|---|-------------|--------------------|
|                        | The CRC to assist Barangay Didipio to address the pressing concerns on sanitation and hygiene and solid waste management. A program on this matter should be formulated with assistance from MENRO and MHO of Kasibu              | Ongoing     | 2016-Q3            |
|                        | Fast track the preparation of 9,800 indigenous seedlings available at the central nursery in lieu of the earth-balled trees to be planted in the 9 hectares identified both by the company and CENRO personnel of Dupax del Norte | Implemented | 2016-Q3            |
|                        | It is recommended that the company will fast rack the establishment of the reforestation taking advantage if the rainy season. Submit work plan for the Replacement Planting  | Implemented | 2016-Q3            |
|                        | The company to submit the terminal report regarding the latest tree cutting permit issued by DENR   | Ongoing     | 2016-Q3            |
|                        | Submission of a Comprehensive Watershed Management Plan for the Upper Didipio River particularly Dinauyan, Camgat-Surong, Angcabo and Didipio Catchments  | Ongoing     | 2016-Q3            |
|                        | Immediately implement good housekeeping practices regarding scattered materials and corroding metals  | Ongoing     | 2016-Q3            |

The MMTs provide companies with regular guidelines in improving their waste management processes, rehabilitation plans, and safety procedures, among others, most of which have direct impact on the host area and community. The companies take serious note of recommendations of the MMT and aim to implement said measures at least within the next quarter. Based on the table above, the commitment of the companies in the extractive sector to safe and compliant operating activities is evident.

#### I. Status of Special Account in the General Fund (SAGF) 151 (Malampaya fund)

As discussed in the third PH-EITI report, SAGF 151 or the Malampaya Fund is the account established by the government in accordance with PD No. 910, which states that all fees, revenues and receipts of the (Energy Development) Board from any and all sources including receipts from service contracts and agreements shall form part of a Special Fund to be used to finance energy resource development and exploitation programs and projects of the government and for such other purposes as may be directed by the President. This includes the revenue inflows and expenditures charged against the earnings of the Malampaya Gas Project.

DBM is responsible for releasing and monitoring SAGF 151 to the implementing agencies, which may be other National Government Agencies (NGAs), GOCCs or LGUs. There are no noted changes on the process for release. Refer to the second PH-EITI report for details on the process.

Since 2009, the government of Palawan province has been seeking its 40% share from the total Malampaya royalty, in accordance with the provision of the Local Government Code pertaining to the entitlement of local government units where natural wealth is discovered. However, the national government maintained that Malampaya is outside Palawan's administrative jurisdiction and thus not entitled to proceeds from the sale of offshore gas deposit.

The disagreement between the national and provincial governments is the subject of a case that remains pending before the Supreme Court.

Furthermore, in response to the rising electrical rates in the country, the DOE, has been pushing for the use of the Malampaya Fund to cut down electrical power charges in the country by investing in energy resource and infrastructure development initiatives. The direct impact of such project would be reducing the underlying "add-on costs" that consumers pay in their monthly electrical consumption. Currently, there have been no bills passed and/or approved allowing the project.

DBM evaluates the request, checking the completeness of the supporting documents attached and the accuracy of the amount requested, based on the project details. The DBM also ensures that the request is aligned with the purpose of the fund. As declared by a Supreme Court ruling in 2013, the Malampaya Fund can only be used to finance energy resource development and exploitation programs and projects of the government. The maximum amount for each budget request is the available balance of the fund.

Table 96. Projects sourced through the Malampaya Fund, 2013

| Year | Implementing agency                           | Project   | Amount                        | Date of SARO    | Approval   |
|------|---|---|-------------------------------|-----------------|--|
| 2013 | National<br>Electrification<br>Administration | Fund for<br>Mindanao<br>Modular<br>Generator Sets   | PH <del>P</del> 4,500,000,000 | 7 November 2013 | EO No. 137<br>dated 12 July<br>2012 signed by<br>President Aquino  |
| 2013 | Department of<br>National Defense             | RADAR and hull<br>repainting of<br>superstructure,<br>including training<br>of personnel and<br>annual operating<br>costs | PH <del>P</del> 335,096,962   | 16 August 2013  | Memo from<br>the Office of<br>the Executive<br>Secretary as<br>authorized by<br>the Office of the<br>President of the<br>Philippines, dated<br>3 August 2013 |

#### As of 31 December 2015 and 2016, the balance of the Malampaya Fund is as follows:

Table 97. SAGF 151 balance and cash flows, 2015-2016

| Balance as of 1 January 2015                                      |               | PH <del>P</del> 172,944,769,692 |
|---|---------------|---------------------------------|
| 2015  |               |                                 |
| Unutilized Notice of Cash Allocation (NCA) as of 31 December 2014 |               | 126,889,774                     |
| Collections   |               | 17,030,383,158                  |
| Disbursements   |               |                                 |
| NCA   | 621,510,000   |                                 |
| 40% LGU share from production other than Malampaya                | 1,013,710,411 | (1,635,220,411)                 |
| Balance as of 31 December 2015                                    |               | PH <del>P</del> 188,466,822,213 |
| 2016  |               |                                 |
| Unutilized NCA as of 31 December 2015                             |               | 430,491,809                     |
| Collections   |               | 16,343,617,691                  |
| Disbursements   |               |                                 |
| NCA   | 933,323,860   |                                 |
| 40% LGU share from production other than Malampaya                | 1,132,744,968 | 2,066,068,828                   |
| Balance as of 31 December 2016                                    |               | PH <del>P</del> 203,174,862,885 |

The balance of the fund includes Malampaya collections amounting to PH₱17.03b and PH₱16.34b as of 31 December 2015 and 2016, respectively. From 2014 until present, there have been no releases chargeable against the said fund, since the Supreme Court has issued a ruling in 2013 stating that the fund can be solely spent on energy resource development and exploitation activities.

#### Discrepancy in the Malampaya Fund Balance

With the on-going efforts of the current administration to ensure transparency of its accounts, the COA reported a PH₱25bn discrepancy in the balance of the Malampaya Fund. The difference was discovered when the fund report and the subsidiary ledger show a mismatch. According to COA's report, PH₱4.84bn in remittances and PH₱20.951 releases were not reflected properly. Other items causing the variance are adjustments which were not reflected in the subsidiary ledger. Accordingly, appropriate adjustments were recognized in the books which reduced the discrepancy to PH₱1.65bn. No further developments have been reported over the remaining unreconciled figure.



## II. The reconciliation process

The reconciliation process was performed in accordance with the Philippine Standard on Related Services 4400, *Engagements to Perform Agreed Upon Procedures regarding Financial Information*. We performed the procedures solely for the purpose of reconciling payments made by the participating extractive companies to the revenue collections data provided by government agencies. The agreed upon procedures, as stated in the standard, do not constitute either an audit or a review. Consequently, we do not express any assurance on the reported payments and collections of the participating companies and government agencies, respectively.

The reconciliation process covered the following phases:

- 1. Started with data collection using the reporting templates approved by the Technical Working Group (TWG) and MSG. Refer to Annex Z for the approved reporting templates.
- 2. Participating companies and government agencies directly provided to us the completed reporting templates.
- 3. Gathered data were used in the preparation of reconciliation statements with identified differences subjected to additional examination of supporting documents and discussion with the participating entities and government agencies.
- 4. Unexplained differences were aggregated and calculated the percentage representation and impact to the overall reporting made by both the participating extractive companies and government agencies.

Results overview of reconciliation procedures are set out in the succeeding sections while the covered companies and government agencies are discussed in Section I, *Executive Summary*, of this chapter.

# chapter



### Isla Lipana & Co.

30 December 2017

PH - Extractive Industries Transparency Initiative (EITI) Department of Finance Roxas Blvd., Malate, Manila

To: PH-EITI Multi-Sectoral Group

We have performed the procedures agreed with you with respect to information disclosed in the reporting templates (Templates) of identified companies and government agencies (Agencies). Our engagement was undertaken in accordance with Philippine Standard on Related Services 4400, *Engagements to Perform Agreed-Upon Procedures Regarding Financial Information*. The agreed upon procedures (AUP) were performed in accordance with the fourth implementation of the Extractive Industries Transparency Initiative (EITI) project (Project) in the Philippines, and ultimately in the preparation of the Financial Reconciliation Report (Report).

Please refer to Sections II and III on procedures and actual results, respectively.

Because the procedures do not constitute either an audit or a review made in accordance with Philippine Standards on Auditing (PSA) or Philippine Standards on Review Engagement (PSRE), we do not express any assurance on the information detailed in the Templates based on the said standards.

Had we performed additional procedures or performed an audit or review of the financial information as reported in the Templates in accordance with PSA or PSRE, other matters might have come to our attention that would have been reported to you.

Our report is intended solely for the purpose set forth in the first paragraph of this report and for your information and is not to be used for any other purpose or to be distributed to any other parties. In addition, this report relates only to information disclosed in the Templates submitted by companies and agencies, and does not extend to the financial statements of each taken as a whole.

Isla Lipana & Co. Makati City

Isla Lipana & Co., 29th Floor, Philamlife Tower, 8767 Paseo de Roxas, 1226 Makati City, Philippines T: +63 (2) 845 2728, F: +63 (2) 845 2806, www.pwc.com/ph

## I. Executive summary

The fourth PH-EITI report (Report) comes at the foot of a strong third PH-EITI report that further solidified the Philippine government's stand in furthering transparency in the extractive sector after being validated with a Satisfactory Progress rating last October 2017. On the ground, transparency objectives were again achieved and key areas for development were raised to national, regional, and local stakeholders for awareness and action. This Report aims to bring the country another step closer to information transparency, data accessibility, and greater accountability for the extractive sector with the inclusion of non-metallic sector as represented by targeted companies.

As mentioned in Chapter 1, non-metallic projects are now covered in this Report. The MSG decided to expand the scope of the reconciliation procedures and included the top 50% projects (for 2015 and 2016 each) of the large-scale non-metallic mining companies, in terms of production value.

The Report covers the reconciliation procedures performed on the tax payments made by the companies engaged in large-scale mining (metallic and non-metallic), oil and gas, and coal industries and collections disclosed by the government for the fiscal years 2015 and 2016. The detailed reconciliation procedures are discussed in Section II, *The reconciliation process*, of this chapter.

The Report covers a total of 28 metallic mining companies, seven (7) non-metallic mining companies, five (5) oil and gas companies, eight (8) national agencies, and 61 local government units in 2015 and 2016. The national agencies include the BIR, MGB, DOE, DBM, BTr, BOC, PPA, and NCIP. The details of participating companies and government agencies are shown in Tables 104 and 100.

In the context of the Report, a "project" is defined as a series of extractive activities in one or more sites (based on the permit granted to the holder) developed by a mining/oil and gas company for exploration and commercial operation and is identified on a per contract/permit basis (i.e., per MPSA/FTAA for mining companies or per SC for oil and gas companies).

While non-metallic mining projects are included for the first time in this Report, small-scale metallic mining is still yet to be included and will continue to be evaluated for inclusion in the succeeding report, in respect of the scoping study related to the same as presented in the second PH-EITI report.

Both participating companies and national and local agencies completed and submitted reporting templates (templates) disclosing, among others, revenue streams paid or collected, mandatory expenditures, and funds.

We present in the following sections analysis of relevant revenue and industry data. The PH-EITI website has the completed templates of the participating companies and government agencies.

Table 98 discloses the percentage of total sales of participating companies to respective sectors as follows:

Table 98. Percentage representation of participating companies to total sector based on aggregate reported sales in 2015 and 2016

|                 | (in PHi  | (in PH <del>P</del> '000s) |   |  |
|-----------------|--|----------------------------|---|--|
| Sector          | Total sales Total sales of participating companies |                            | <ul><li>% of participating companies to total</li></ul> |  |
| 2015            |  |                            |   |  |
| Metallic mining | 86,172,752   | 76,796,512                 | 89%   |  |
| Oil and gas     | 44,816,373   | 43,664,401                 | 97%   |  |
| Coal            | 16,373,025   | -                          | 0%  |  |
| 2016            |  |                            |   |  |
| Metallic mining | 78,068,614   | 77,251,684                 | Not applicable**  |  |
| Oil and gas     | 37,815,500   | 36,970,100                 | 98%   |  |
| Coal            | 24,156,617   | -                          | 0%  |  |

<sup>\*</sup> Total sales were based on audited financial statements of all targeted entities.

We have assessed the sufficiency of participation based on reported sales based on the presumption that higher sales would lead to higher tax payments. For 2015, coverage in the large-scale metallic mining sector totaled to 89% which is deemed substantial representation of the metallic mining sector (2014 - 88%). A relatively similar percentage representation is expected for 2016 considering the comparable profile of participating entities. For oil and gas, participation is at 97% and 98% in 2015 and 2016, respectively, which is consistent with 2014 at 97% and likewise considered adequate.

As discussed, coverage for non-metallic sector for its pilot year of inclusion in the Report is based on production volume. Please refer to Table 105, Targeted non-metallic mining companies, for the production details of targeted non-metallic mining companies.

For additional details on the profile of targeted and participating companies, refer to discussion under "Participating companies" sub-section of this chapter.

Table 99 shows percentage representation of the participating companies' total payments to government's revenue streams.

Table 99. Percentage coverage of participating companies to total sector based on reported tax revenues of the government agencies in 2015 and 2016

|  | Metallic      | Oil and gas    | Total          |
|--|---------------|----------------|----------------|
| 2015   |               |                |                |
| Total reconciled revenue streams from participating companies (excluding NCIP and MGB funds) | 6,184,795,313 | 20,881,555,430 | 27,066,350,743 |
| Total industry revenue streams collected by government                                       | 6,949,774,167 | 22,042,357,962 | 28,992,132,129 |
| Percentage coverage of participating companies   | 89%           | 95%            | 93%            |

<sup>\*\*</sup>Total sales in 2016 were limited to companies with 2016 audited financial statements that can be readily accessed online from SEC. With a number not available, this data was no longer presented. Alternatively, Table 99 discloses percentage of scope of participating companies in terms of taxes paid to total industry collection reported by government.

|  | Metallic      | Oil and gas    | Total          |
|--|---------------|----------------|----------------|
| 2016   |               |                |                |
| Total reconciled revenue streams from participating companies (excluding NCIP and MGB funds) | 6,371,262,084 | 21,022,593,931 | 27,393,856,015 |
| Total industry revenue streams collected by government                                       | 6,863,143,702 | 21,090,182,599 | 27,953,326,301 |
| Percentage coverage of participating companies   | 93%           | 100%           | 98%            |

Table 100. Aggregate data for revenue streams and other taxes as reported by each government agency in 2015 and 2016

| Agency   | 2015           | 2016           |
|----------|----------------|----------------|
| BIR      | 13,479,152,997 | 12,290,414,941 |
| BOC      | 634,173,780    | 612,410,190    |
| DOE      | 13,275,127,679 | 13,291,865,188 |
| LGU      | 413,114,576    | 564,181,403    |
| PPA      | 94,473,554     | 131,719,401    |
| MGB      | 1,096,089,543  | 1,062,735,178  |
| Subtotal | 28,992,132,129 | 27,953,326,301 |
| NCIP     | 37,459,723     | 29,271,053     |
| Total    | 29,029,591,852 | 27,982,597,354 |

Based on the submissions provided by the individual government agencies on total collections made from large-scale metallic, and oil and gas sectors, percentage representation of participating metallic and oil and gas companies for 2015 are at 89% and 95% (2014 - 84% and 93%), respectively. For 2016, percentage representation of participating large-scale metallic mining and oil and gas companies are at 93% and 100%, respectively.

To note, the NCIP is tasked only to monitor royalty for IPs, not to collect on their behalf. Thus, consistent in previous reports, royalties for IPs are considered as 'other taxes' and not a revenue stream of the government. Likewise, MGB funds are payments made by the companies to ensure availability of financing for activities ranging from social development, environmental protection, and rehabilitation, and do not form part of the government revenue collections. Funds are presented on Table 128 of this section.

The table below presents the percentage coverage of reconciled revenue streams of participating companies to total collections reported by each government agency:

Table 101. Percentage coverage of reconciled revenue streams of participating companies to total collections reported by government agencies

| Agency   | Metallic Mining | Oil and gas |
|----------|-----------------|-------------|
| 2015     |                 |             |
| BIR      | 88%             | 88%         |
| BOC      | 92%             | -           |
| DOE      | -               | 100%        |
| LGU      | 100%            | -           |
| MGB      | 95%             | -           |
| Subtotal | 90%             | 95%         |
| NCIP     | 397%            | -           |
| Total    | 92%             | 95%         |

| Agency   | Metallic Mining | Oil and gas |
|----------|-----------------|-------------|
| 2016     |                 |             |
| BIR      | 94%             | 100%        |
| BOC      | 96%             | -           |
| DOE      | -               | 100%        |
| LGU      | 127%            | -           |
| MGB      | 79%             | -           |
| Subtotal | 95%             | 100%        |
| NCIP     | 530%            | -           |
| Total    | 97%             | 100%        |

We set out in the table below a summary of the reconciled disaggregated revenue streams per government agency and per industry sector.

Table 102. Disaggregated reconciled revenue streams and other taxes per government agencies

| Agency/Revenue streams                                       | Metallic Mining | Oil and gas    | Total          |
|--|-----------------|----------------|----------------|
| 2015   |                 |                |                |
| BIR  |                 |                |                |
| Corporate income tax   | 2,651,044,415   | 5,855,716,899  | 8,506,761,314  |
| Excise tax on minerals                                       | 1,161,772,202   |                | 1,161,772,202  |
| Withholding tax - Foreign shareholder dividends              | 29,206,546      |                | 29,206,546     |
| Withholding tax - Profit remittance to principal             |                 | 1,739,809,234  | 1,739,809,234  |
| Withholding tax - Royalties to claim owners                  | 165,615,048     |                | 165,615,048    |
| BOC  |                 |                |                |
| Customs duties   | 84,817,102      |                | 84,817,102     |
| VAT on imported materials and equipment                      | 478,485,116     |                | 478,485,116    |
| DOE  |                 |                |                |
| Government share from oil and gas production                 |                 | 13,273,727,679 | 13,273,727,679 |
| LGU  |                 |                |                |
| Local business tax (paid either in mine site or head office) | 355,093,787     |                | 355,093,787    |
| Real property tax - Basic                                    | 23,595,462      |                | 23,595,462     |
| Real property tax - Special Education Fund (SEF)             | 23,479,081      |                | 23,479,081     |
| MGB  |                 |                |                |
| Royalty on mineral reservation                               | 1,096,089,543   |                | 1,096,089,543  |
| NCIP   |                 |                |                |
| Royalty for IPs  | 37,459,723      |                | 37,459,723     |
| Total  | 6,106,658,025   | 20,869,253,812 | 26,975,911,837 |
| 2016   |                 |                |                |
| BIR  |                 |                |                |
| Corporate income tax   | 2,501,464,554   | 5,978,583,364  | 8,480,047,918  |
| Excise tax on minerals                                       | 1,423,226,664   |                | 1,423,226,664  |
| Withholding tax - Foreign shareholder dividends              | 49,606,544      |                | 49,606,544     |
| Withholding tax - Profit remittance to principal             |                 | 1,778,486,445  | 1,778,486,445  |
| Withholding tax - Royalties to claim owners                  | 160,002,619     |                | 160,002,619    |

 $\mathsf{PwC}$ 

| Agency/Revenue streams                                       | Metallic Mining | Oil and gas    | Total          |
|--|-----------------|----------------|----------------|
| вос  |                 |                |                |
| Customs duties   | 144,712,739     |                | 144,712,739    |
| VAT on imported materials and equipment                      | 426,489,757     |                | 426,489,757    |
| DOE  |                 |                |                |
| Government share from oil and gas production                 |                 | 13,290,465,188 | 13,290,465,188 |
| LGU  |                 |                |                |
| Local business tax (paid either in mine site or head office) | 280,941,541     |                | 280,941,541    |
| Real property tax - Basic                                    | 136,995,521     |                | 136,995,521    |
| Real property tax - Special Education Fund (SEF)             | 132,808,577     |                | 132,808,577    |
| MGB  |                 |                |                |
| Royalty on mineral reservation                               | 1,062,735,178   |                | 1,062,735,178  |
| NCIP   |                 |                |                |
| Royalty for IPs  | 29,209,722      |                | 29,209,722     |
| Total  | 6,348,193,416   | 21,047,534,997 | 27,395,728,413 |

#### Participating companies

Table 103 details the number of targeted and participating companies who were able to submit their templates as of 29 November 2017 (template submission cut-off).

Table 103. Number of targeted and participating companies for the fourth report

|                    | Metallic | Non-metallic | Oil and gas | Coal | Total |
|--------------------|----------|--------------|-------------|------|-------|
| 2015               |          |              |             |      |       |
| Targeted companies | 40       | 6            | 9           | 1    | 56    |
| Participating      | 26       | 5            | 5           | 0    | 36    |
| Non-participating  | 14       | 1            | 4           | 1    | 20    |
| 2016               |          |              |             |      |       |
| Targeted companies | 40       | 6            | 9           | 1    | 56    |
| Participating      | 27       | 4            | 5           | 0    | 36    |
| Non-participating  | 13       | 2            | 4           | 1    | 20    |

Targeted companies were based on nominations made by the MGB and DOE for the metallic mining and oil and gas sectors, respectively. Targeted metallic mining and oil and gas pertain to those that are already under commercial operations with reported production and sales in 2015 and 2016. Targeted non-metallic mining companies represent major players that account for at least 50% of total production value based on monitoring by the MGB.

Semirara Mining and Power Corporation, the major player in the coal sector, remains to be a non-participant in the exercise for four consecutive years, notwithstanding continued communication and coordination with the company and the DOE, which is the lead government agency overseeing its operations.

Table 104 details the targeted companies with reported sales in 2015 and 2016 and identified those that submitted reporting templates.

Entities tagged as 'Not applicable' refer to companies with no sales data due to unavailability of audited financial statements. These companies are, nonetheless, targeted in the reconciliation.

Entities that are marked as 'Not in scope' refer to companies that did not have operations either in 2015 or 2016 due to varying reasons; hence were expected not to have paid and remitted material taxes. Entities that are not operating pertain to FCF Minerals Corporation and Emir Mineral Resources Corporation in 2015, and Cambayas Mining Corp. and Leyte Ironsand Corporation in 2016. Starting 22 December 2015, Techiron Resources Inc. became the operator of Cambayas Mining Corp.'s MPSA, therefore, both companies are considered operating and targeted in 2015. Further, Leyte Ironsand Corporation operates the MPSA of Strongbuilt (Mining) Development Corp. under an Exclusive Operating Agreement (EOA) until 1 September 2015 and, likewise, included in 2015. It was noted, however, that such EOA is pending approval of MGB as of report date.

Table 104. Targeted companies for the fourth PH-EITI report

| Company  | Project/Contract                                    | 2015 Sales     | 2016 Sales     | Participating<br>Y/N |
|--|---|----------------|----------------|----------------------|
| Metallic   |   |                |                |                      |
| Nickel   |   |                |                |                      |
| AAM-PHIL Natural Resources Exploration and Development Corporation | Joint Operating Agreement (JOA) - PMDC and AAM-PHIL | 189,003,268    | 233,667,938    | Υ                    |
| Adnama Mining Resources Incorporated                               | MPSA No. 259-2007-XIII                              | 876,451,823    | Not applicable | N                    |
| Agata Mining Ventures Inc.   | MPSA No. 134-99-XIII                                | 891,665,085    | 2,358,522,591  | Υ                    |
| BenguetCorp Nickel Mines, Inc.                                     | MPSA No. 226-2005-III                               | 2,390,519,307  | 810,148,543    | Υ                    |
| Berong Nickel Corp.  | MPSA No. 226-2005-III                               | 3,067,433,594  | 1,532,097,907  | Υ                    |
| Cagdianao Mining Corporation                                       | MPSA No. 078-97-XIII (SMR)                          | 2,350,200,410  | 2,131,691,826  | Υ                    |
| Carrascal Nickel Corporation                                       | MPSA No. 243-2007-XIII<br>(SMR)                     | 2,082,524,724  | 1,896,327,409  | Υ                    |
| Century Peak Corporation - Casiguran                               | MPSA No. 010-92-X (SMR)                             | 230,258,179    | Not applicable | N                    |
| and Esperanza  | MPSA No. 283-2009-XIII<br>(SMR)                     |                |                |                      |
| Citinickel Mines and Development Corp.                             | MPSA No. 229-2007-IVB                               | 1,744,663,711  | Not applicable | N                    |
| CTP Construction and Mining  | MPSA No. 018-93-X (SMR)                             | 2,630,403,135  | Not applicable | N                    |
| Corporation - Adlay and Dahican                                    | MPSA No. 158-00-XIII (SMR)                          |                |                |                      |
| Eramen Minerals, Inc.  | MPSA No. 209-2005-III                               | 1,696,753,247  | Not applicable | N                    |
| Hinatuan Mining Corporation  | MPSA No. 246-2007-XIII<br>(SMR)                     | 2,316,892,194  | 2,280,143,640  | Y                    |
| Libjo Mining Corporation   | MPSA No. 233-2007-XIII<br>(SMR)                     | 306,131,144    | 594,333,957    | Υ                    |
| LNL Archipelago Minerals, Inc.                                     | MPSA No. 268-2008-III                               | 947,813,377    | Not applicable | Υ                    |
| Marcventures Mining and Development Corporation                    | MPSA No. 016-93-X (SMR)                             | 2,330,484,178  | 1,819,748,114  | Υ                    |
| Oriental Synergy Mining Corporation                                | MPSA No. 011-92-X (SMR)                             | -              | 149,511,024    | N                    |
| Oriental Vision Mining Philippines<br>Corporation                  | MPSA No. 242-2007-XIII SMR                          | 798,461,794    | Not applicable | N                    |
| Platinum Group Metals Corporation                                  | MPSA No. 007-92-X                                   | 6,533,218,000  | 3,654,606,000  | Υ                    |
| Rio Tuba Nickel Mining Corp.                                       | MPSA No. 114-98-IV                                  | 5,257,004,620  | 4,127,263,865  | Υ                    |
| Sinosteel Phils. H. Y. Mining Corporation                          | MPSA No. 002-90-X (SMR)                             | 41,593,699     | -              | Υ                    |
| SR Metals, Inc.  | MPSA No. 261-2008-XIII                              | 2,903,491,543  | 2,621,920,091  | Y                    |
| Taganito Mining Corporation  | MPSA No. 266-2008-XIII                              | 5,509,618,834  | 5,425,636,030  | Υ                    |
| Wellex Mining Corporation  | MPSA No. 031-94-XSMR                                | Not applicable | Not applicable | N                    |
| Westernshore Nickel Corporation                                    | MPSA No. 233-2007-XIII<br>(SMR)                     | 253,819,960    | -              | N                    |
| Zambales Diversified Metals Corporation                            | MPSA No. 191-2004-III                               | 71,418,637     | 40,987,891     | Υ                    |
| Subtotal   |   | 45,419,824,463 | 29,676,606,826 |                      |

| Company  | Project/Contract                         | 2015 Sales     | 2016 Sales     | Participating<br>Y/N |
|--|--|----------------|----------------|----------------------|
| Chromite   |  |                |                |                      |
| Cambayas Mining Corp.                                      | MPSA No. 292-2009-VIII                   | 85,589,100     | Not in scope   | N                    |
| Emir Mineral Resources Corporation                         | SMP No. 01-2015                          | Not in scope   | 264,966,496    | Υ                    |
| Krominco, Inc.   | MPSA No. 291-2009-XIII<br>(SMR)          | 40,563,393     | Not applicable | Y                    |
| Techiron Resources, Inc.                                   | MPSA No. 292-2009-VIII                   | Not applicable | Not applicable | N                    |
| Subtotal   |  | 126,152,493    | 264,966,496    |                      |
| Copper / Gold / Silver / Zinc                              |  |                |                |                      |
| Apex Mining Company, Inc.                                  | MPSA No. 225-2005-XI                     | 2,430,097,329  | 3,522,050,654  | Υ                    |
| Benguet Corporation - Acupan                               | MPSA No. 226-2005-III                    | 746,932,000    | 614,277,000    | N                    |
| Carmen Copper Corporation                                  | MPSA No. 210-2005-VII                    | 11,214,668,610 | 11,443,256,865 | Υ                    |
| FCF Minerals Corporation                                   | FTAA-04-2009-II                          | Not in scope   | 370,297,120    | Υ                    |
| Filminera Resources Corporation                            | MPSA No. 095-97-V/MPSA<br>No. 255-2007-V | 3,085,685,235  | 3,078,940,365  | Y                    |
| Greenstone Resources Corporation                           | MPSA No. 184-2002-XIII                   | 1,029,701,768  | 3,338,008,246  | Υ                    |
| Lepanto Consolidated Mining Company                        | MPSA No. 001-90-CAR                      | 1,149,630,000  | 1,431,928,000  | Υ                    |
| OceanaGold (Philippines), Inc.                             | FTAA No. 001                             | 10,797,774,030 | 12,269,407,545 | Υ                    |
| Philex Mining Corporation                                  | MPSA No. 276-2009-CAR                    | 9,189,382,000  | 10,271,665,000 | Υ                    |
| Philsaga Mining Corporation                                | MPSA No. 262-2008-XIII                   | 656,589,990    | 1,734,068,070  | Υ                    |
| Subtotal   |  | 40,300,460,962 | 48,073,898,865 |                      |
| Other metallic mining entities                             |  |                |                |                      |
| Leyte Iron Sand Corporation                                | MPSA No. 290-2009-VIII                   | 13,407,040     | Not in scope   | Υ                    |
| Ore Asia Mining and Development Corporation                | SMP No. 2013-01                          | 197,695,719    | Not applicable | N                    |
| Philippine Mining Development<br>Corporation               | JOA - PMDC and AAM-PHIL                  | 115,211,644    | 53,141,991     | N                    |
| Subtotal   |  | 326,314,403    | 53,141,991     |                      |
| Oil and gas  |  |                |                |                      |
| Chevron Malampaya LLC                                      | SC38                                     | 19,395,180,000 | 16,820,280,000 | Υ                    |
| Cosco Capital, Inc. (formerly Alcorn Gold Resources Corp.) | SC14                                     | 1,233,933      | -              | N                    |
| Forum Energy Philippines Corp.                             | SC40                                     | 169,226,550    | 96,366,780     | N                    |
| Galoc Production Company                                   | SC14C                                    | 536,125,680    | 1,022,027,265  | Υ                    |
| Nido Production Galoc                                      | SC14,                                    | 1,323,181,710  | 29,404,038     | Υ                    |
| Oriental Petroleum & Minerals Corp.                        | SC14                                     | 445,874,805    | 390,345,570    | N                    |
| PNOC - Exploration Corporation                             | SC38                                     | 4,456,713,652  | 3,894,238,293  | Υ                    |
| Shell Philippines Exploration B.V.                         | SC38                                     | 17,953,200,000 | 15,204,150,000 | Υ                    |
| The Philodrill Corporation                                 | SC14                                     | 535,636,607    | 358,687,873    | N                    |
| Subtotal   |  | 44,816,372,937 | 37,815,499,819 |                      |
| Coal   |  |                |                |                      |
| Semirara Mining and Power Corporation                      |  | 16,373,024,850 | 24,156,617,000 | N                    |

Table 105. Targeted non-metallic mining companies for the fourth PH-EITI report

| Company  | Project/Contract  | 2015 Production<br>Value in PH <del>P</del> | 2016 Production<br>Value in PH <del>P</del> | Participating<br>Y/N |
|--|-------------------|---|---|----------------------|
| Non-metallic                                     |                   |   |   |                      |
| Basalt / Limestone                               |                   |   |   |                      |
| Concrete Aggregates Corp.                        | MPSA-055-96-IV    | 727,440,973                                 | 547,024,631                                 | Υ                    |
| Lafarge Holcim Aggregates, Inc.                  |                   |   |   | Υ                    |
| Rio Tuba Nickel Mining Corporation               | MPSA-213-2005-IVB | 474,757,812                                 | 347,929,333                                 | Υ                    |
| Eagle Cement Corporation                         | MPSA-181-2002.III | 438,506,866                                 | 947,043,032                                 | N                    |
| Solid Cement Corp.                               | MPSA-124-98-IV    | 387,082,427                                 | Not in scope                                | Υ                    |
| Holcim Mining and Development Corporation        | MPSA-140-1999.III | 278,921,686                                 | 393,684,561                                 | Υ                    |
| Republic Cement and Building Materials, Inc.     | MPSA-026-1994.III | Not in scope                                | 333,226,404                                 | N                    |
| Total production of targeted non-metallic entiti | ies               | 2,306,709,764                               | 2,568,907,961                               |                      |
| Total production of total non-metallic industry  |                   | 4,927,828,145                               | 5,925,495,091                               |                      |
| % coverage based on production                   |                   | 46%   | 43%   |                      |

Rio Tuba Nickel Mining Corporation also operates a non-metallic mining project as shown in the table above. In presenting the results of reconciliation in this chapter, the revenue streams of Rio Tuba Nickel Mining Corporation pertain to both the results of its metallic and non-metallic operations.

The percentage impact to total sales per sector of non-participating companies are shown on Table 106.

Table 106. Summary of non-participating companies

|  | 2015 Sales     | % to total sales per sector | 2016 Sales     | % to total sales per sector |
|--|----------------|-----------------------------|----------------|-----------------------------|
| Mining   |                |                             |                |                             |
| Nickel   |                |                             |                |                             |
| Adnama Mining Resources Incorporated                           | 876,451,823    | 1%                          | Not applicable | 0%                          |
| Century Peak Corporation - Casiguran and Esperanza             | 230,258,179    | 0%                          | Not applicable | 0%                          |
| Citinickel Mines and Development Corp.                         | 1,744,663,711  | 2%                          | Not applicable | 0%                          |
| CTP Construction and Mining<br>Corporation - Adlay and Dahican | 2,630,403,135  | 3%                          | Not applicable | 0%                          |
| Eramen Minerals, Inc.  | 1,696,753,247  | 2%                          | Not applicable | 0%                          |
| Westernshore Nickel Corporation                                | 253,819,960    | 0%                          | -              | 0%                          |
| Oriental Synergy Mining Corporation                            | -              | 0%                          | 149,511,024    | 0%                          |
| Oriental Vision Mining Philippines<br>Corporation              | 798,461,794    | 0%                          | Not applicable | 0%                          |
| Wellex Mining Corporation                                      | -              | 1%                          | Not applicable | 0%                          |
| Subtotal   | 8,230,811,849  | 9%                          | 149,511,024    | 0%                          |
| Chromite   |                |                             |                |                             |
| Cambayas Mining Corporation                                    | 85,589,100     | 0%                          | Not in scope   | 0%                          |
| Techiron Resources, Inc.                                       | Not applicable | 0%                          | Not applicable | 0%                          |
| Subtotal   | 85,589,100     | 0%                          | -              | 0%                          |
| Copper / Gold / Silver / Zinc                                  |                |                             |                |                             |
| Benguet Corporation - Acupan                                   | 746,932,000    | 1%                          | 614,277,000    | 1%                          |

| 2015 Sales     | % to total sales per sector   | 2016 Sales   | % to total sales per sector  |
|----------------|---|--|--|
|                |   |  |  |
| 197,695,719    | 0%  | Not applicable   | 0%   |
| 115,211,644    | 0%  | 53,141,991   | 0%   |
| 312,907,363    | 0%  | 53,141,991   | 0%   |
|                |   |  |  |
| 1,233,933      | 0%  | -  | 0%   |
| 169,226,550    | 0%  | 96,366,780   | 0%   |
| 445,874,805    | 1%  | 390,345,570  | 1%   |
| 535,636,607    | 1%  | 358,687,873  | 1%   |
| 1,151,971,895  | 2%  | 845,400,223  | 2%   |
|                |   |  |  |
| 16,373,024,850 | 100%  | 24,156,617,000   | 100%   |
|                | 197,695,719 115,211,644 312,907,363 1,233,933 169,226,550 445,874,805 535,636,607 1,151,971,895 | sales per sector       197,695,719     0%       115,211,644     0%       312,907,363     0%       1,233,933     0%       169,226,550     0%       445,874,805     1%       535,636,607     1%       1,151,971,895     2% | sales per sector         197,695,719       0%       Not applicable         115,211,644       0%       53,141,991         312,907,363       0%       53,141,991         1,233,933       0%       -         169,226,550       0%       96,366,780         445,874,805       1%       390,345,570         535,636,607       1%       358,687,873         1,151,971,895       2%       845,400,223 |

Notwithstanding the absence of completed reporting template from Semirara Mining and Power Corporation, the following information on government share/real property taxes and income taxes were obtained from government's reporting template and the company's own audited financial statements, respectively:

Table 107. Semirara Mining and Power Corporation tax payments in 2015 and 2016

| Agency | Revenue stream   | Amount        | % to total mining and oil and gas revenue streams | Remarks  |
|--------|--|---------------|---|--|
| 2015   |  |               |   |  |
| BIR    | Corporate income tax   | -             | 0%  | Presented benefit from income tax of PHP37,781 |
| BOC    | Customs duties   | 5,011,369     | 0%  |  |
|        | VAT on imported materials and equipment                      | 10,015,841    | 0%  |  |
| DOE    | Government share in production                               | 1,796,046,847 | 7%  |  |
| 2016   |  |               |   |  |
| BIR    | Corporate income tax   | 58,214        | 0%  | Provision for income tax                       |
| BOC    | Customs duties   | 3,609,146     | 0%  |  |
|        | VAT on imported materials and equipment                      | 7,496,871     | 0%  |  |
| LGU    | Local business tax (paid either in mine site or head office) | 20,703,880    | 0%  |  |
|        | Real property tax - Basic                                    | 1,369,664     | 0%  |  |
|        | Real property tax - Special<br>Education Fund (SEF)          | 1,369,664     | 0%  |  |
| DOE    | Government share in production                               | 2,649,979,160 | 10%   |  |

The above data were only presented as a matter of information and not subjected to reconciliation procedures due to Semirara's non-participation in the exercise. Nonetheless, if we are to directly compare disclosures made by the DOE based on their reporting template and Semirara Mining and Power Corporation's 2015 and 2016 annual report, there is no noted significant variance to total government share of PHP1.8bn in 2015 and PHP2.7bn in 2016, respectively. The annual report may be accessed through its website at http://www.semiraramining.com.

PH-EITI Report

For 2015, the total of government share from production, customs duties, and VAT on imported materials attributed to Semirara Mining and Power Corporation amounting to PH₱1.8bn represents 28% and 9% (2014 - PH₱1.86bn; 17.71% and 4.4%) of total reconciled revenue streams for metallic mining and oil and gas, respectively, and only 7% (2014 - 3.5%) of the entire extractive sector. For 2016, the total of government share from production, customs duties, VAT on imported material, local and real property taxes attributed to Semirara Mining and Power Corporation amounting to PH₱2.7bn represents 42% and 13% of total reconciled revenue streams for metallic mining and oil and gas, respectively, and only 10% of the entire extractive sector.

Accordingly, we have assessed revenue streams for coal to be immaterial in relation to total extractive sector as a whole, however, PH-EITI continues to chase Semirara as it primarily represents the local coal sector.

Table 108. Summary of non-participating non-metallic mining companies

|   | 2015 Production<br>Value in PH <del>P</del> | % to total production per sector | 2016 Production<br>Value in PH <del>P</del> | % to total production per sector |
|---|---|----------------------------------|---|----------------------------------|
| Basalt / Limestone                        |   |                                  |   |                                  |
| Eagle Cement Corporation                  | 438,506,866                                 | 9%                               | 947,043,032                                 | 16%                              |
| Holcim Mining and Development Corporation | 278,921,686                                 | 6%                               | 393,684,561                                 | 7%                               |
| Total                                     | 717,428,552                                 |                                  | 1,340,727,593                               |                                  |

Table 109 presents the percentage representation of participating companies based on reported sales per sector and the extractive industry taken as a whole, and based on any fiscal incentives.

Table 109. Percentage representation of participating companies to total sales per sector

|                                    | 2015<br>(in PH <del>P</del> '000s) | 2015 % to<br>total sales per<br>sector | 2016<br>(in PH <del>P</del> '000s) | 2016 % to total sales per sector |
|------------------------------------|------------------------------------|--|------------------------------------|----------------------------------|
| Metallic mining                    |                                    |  |                                    |                                  |
| Companies under income tax holiday | 21,784,564                         | 25%                                    | 19,640,089,068                     | 25%                              |
| Companies under regular income tax | 55,011,948                         | 64%                                    | 57,611,595,095                     | 74%                              |
| Subtotal                           | 76,796,512                         | 89%                                    | 77,251,684                         | Not applicable*                  |
| Oil and gas                        |                                    |  |                                    |                                  |
| Sales                              | 43,664,401                         | 97%                                    | 36,970,100                         | 98%                              |
| Coal                               |                                    |  |                                    |                                  |
| Sales                              | -                                  | 0%                                     | -                                  |                                  |
| Total                              | 120,460,913                        | 82%                                    | 114,221,784                        | 82%                              |

<sup>\*</sup>Refer to Table 104 for details.

The fourth PH-EITI Report concluded with 82% representation for metallic mining, oil and gas, and coal for 2015 and 2016, which is lower than that of the previous report at 87%.

Without coal, combined percentage of participating companies from metallic mining, and oil and gas sectors would have reached 92% in 2015 and 98% in 2016 (2014 - 95%), respectively. Refer to Table 105 for the participation rate of non-metallic mining companies.

Table 109 distinguishes mining companies that availed of fiscal incentives particularly income tax holiday (ITH) under their registration with the Board of Investments (BOI). As a result, these companies were not subjected to corporate income tax on their primary business activities (i.e., metal sales). These mining companies are as follows:

#### Nickel

- 1. Carrascal Nickel Corporation
- 2. Citinickel Mines and Development Corp.
- 3. Marcventures Mining and Development Corporation
- 4. Platinum Group Metals Corporation

#### Gold/Copper/Silver/Zinc

5. OceanaGold (Philippines) Inc.

#### Chromite

6. Krominco, Inc.

Similar to the previous PH-EITI reports, reconciliation was also limited by the prevailing confidentiality clause under the NIRC, which restricts the BIR to disclose tax payments of companies unless signed waivers are submitted (Please see Annex AA for the waiver template). Summary presentation of companies on submitted templates and waivers is as follows:

Table 110. List of participating entities and related BIR waiver submissions

|  | 2015 | 2016 |
|--|------|------|
| Aining Aining  |      |      |
| lickel   |      |      |
| AAM-PHIL Natural Resources Exploration and Development Corporation | Υ    | Υ    |
| Adnama Mining Resources Incorporated                               | N    | N    |
| Agata Mining Ventures Inc.   | Υ    | Y    |
| BenguetCorp Nickel Mines, Inc.                                     | Υ    | Y    |
| Berong Nickel Corp.  | Υ    | Y    |
| Cagdianao Mining Corporation                                       | Υ    | Υ    |
| Carrascal Nickel Corporation                                       | Y    | Y    |
| Century Peak Corporation - Casiguran and Esperanza                 | N    | N    |
| Citinickel Mines and Development Corp.                             | N    | N    |
| CTP Construction and Mining Corporation - Adlay and Dahican        | Υ    | Y    |
| Eramen Minerals, Inc.  | N    | N    |
| Hinatuan Mining Corporation  | Υ    | Υ    |
| Libjo Mining Corporation   | Υ    | Y    |
| LNL Archipelago Minerals, Inc.                                     | Υ    | Y    |
| Marcventures Mining and Development Corporation                    | Υ    | Y    |
| Oriental Synergy Mining Corporation                                | Υ    | Y    |
| Oriental Vision Mining Philippines Corporation                     | N    | N    |
| Platinum Group Metals Corporation                                  | Υ    | Y    |
| Rio Tuba Nickel Mining Corp.                                       | Υ    | Y    |
| Sinosteel Phils. H. Y. Mining Corporation                          | Y    | Y    |

PH-EITI Report

|  | 2015                                      | 2016         |
|--|---|--------------|
| SR Metals, Inc.  | Υ   | Υ            |
| Taganito Mining Corporation                                | Y   | Y            |
| Wellex Mining Corporation                                  | N   | N            |
| Westernshore Nickel Corporation                            | Y   | Υ            |
| Zambales Diversified Metals Corporation                    | Υ   | Υ            |
| Copper / Gold / Silver / Zinc                              | ,   |              |
| Apex Mining Company, Inc.                                  | Υ   | Υ            |
| Benguet Corporation - Acupan                               | Υ   | Υ            |
| Carmen Copper Corporation                                  | Υ   | Υ            |
| FCF Minerals Corporation                                   | Not in scope                              | Y            |
| Filminera Resources Corporation                            | Y   | Y            |
| Greenstone Resources Corporation                           | Y   | Y            |
| Lepanto Consolidated Mining Company                        | Y   | Y            |
| OceanaGold (Phils.), Inc.                                  | Υ   | Υ            |
| Philex Mining Corporation                                  | Υ   | Υ            |
| Philsaga Mining Corporation                                | Υ   | Υ            |
| Chromite   | ,   |              |
| Cambayas Mining Corp.                                      | N   | Not in scope |
| Emir Mineral Resources Corporation                         | Not in scope                              | Y            |
| Krominco, Inc.   | Υ   | Υ            |
| Techiron Resources, Inc.                                   | N   | N            |
| Other metallic mining entities                             |   |              |
| Leyte Ironsand Corporation                                 | Υ   | Not in scope |
| Ore Asia Mining & Development Corporation                  | Υ   | Y            |
| Philippine Mining Development Corporation                  | Υ   | Υ            |
| Non-metallic (Basalt / Limestone)                          | ,   |              |
| Concrete Aggregates Corp.                                  | Υ   | Υ            |
| Eagle Cement Corporation                                   | N   | N            |
| Holcim Mining and Development Corporation                  | N   | N            |
| Lafarge Holcim Aggregates, Inc.                            | N   | N            |
| Rio Tuba Nickel Mining Corporation                         | N   | N            |
| Solid Cement Corp.   | Y<br>Submitted on<br>December 22,<br>2017 | Not in scope |
| Republic Cement and Building Materials, Inc.               | Not in scope                              | N            |
| Oil and gas  | ,   |              |
| Chevron Malampaya LLC                                      | Υ   | Υ            |
| Cosco Capital, Inc. (formerly Alcorn Gold Resources Corp.) | N   | N            |
| Forum Energy Philippines Corp.                             | N   | N            |
| Galoc Production Company                                   | Y   | Υ            |
| Nido Production Galoc                                      | Y   | Υ            |
| Oriental Petroleum & Minerals Corp.                        | N   | N            |
| PNOC - Exploration Corporation                             | Y   | Y            |
| Shell Philippines Exploration B.V.                         | Y   | Y            |
| The Philodrill Corporation                                 | N   | N            |

|                                       | 2015 | 2016 |
|---------------------------------------|------|------|
| Coal                                  |      |      |
| Semirara Mining and Power Corporation | N    | N    |

#### Government agencies

In addition to the eight (8) national government agencies, a total of 61 and 57 LGUs submitted templates for reconciliation in 2015 and 2016, respectively, as compared to 63 in the third PH EITI report. These are as follows:

| Region      | Province                   | Municipality                           | 2015 | 2016 |
|-------------|----------------------------|--|------|------|
| Region I    | Pangasinan                 | Sison Municipality                     | Υ    | Υ    |
|             | Nueva Vizcaya Province     |  | Υ    | Υ    |
| Region II   | Nueva Vizcaya              | Kasibu Municipality                    | Υ    | Y    |
|             | Nueva Vizcaya              | Quezon Municipality                    | Υ    | Y    |
|             | Zambales                   | Sta. Cruz Municipality                 | Υ    | Υ    |
|             | Zambales                   | Candelaria Municipality                | Υ    | Υ    |
|             | Bulacan                    | Norzagaray Municipality                | Υ    | Υ    |
| Region III  | Bulacan Province           |  | Υ    | Y    |
| riegion iii | Bulacan Province           | Doña Remedios Trinidad<br>Municipality | Υ    | Υ    |
|             | Zambales Province          |  | Υ    | Υ    |
|             | Bulacan Province           | San Ildelfonso Municipality            | Υ    | Y    |
|             | Camarines Norte Province   |  | Υ    | N    |
| Danian V    | Camarines Norte Province   | Jose Panganiban Municipality           | Υ    | N    |
| Region V    | Masbate Province           |  | Y    | Y    |
|             | Masbate Province           | Aroroy Municipality                    | Υ    | Y    |
| Decies VI   | Antique Province           |  | Υ    | Υ    |
| Region VI   | Antique                    | Caluya Municipality                    | Υ    | Y    |
|             | Cebu                       | Toledo City                            | Υ    | Υ    |
|             | Eastern Samar Province     |  | Υ    | Υ    |
| Region VII  | Eastern Samar Province     | Guiuan Municipality                    | Υ    | Υ    |
|             | Leyte                      | MacArthur Municipality                 | Υ    | N    |
|             | Cebu Province              |  | Υ    | Υ    |
|             | Leyte Province             | Abuyog Municipality                    | Υ    | N    |
| Region VIII | Leyte Province             |  | Υ    | N    |
|             | Leyte Province             | Javier Municipality                    | Υ    | N    |
|             | Zamboanga del Sur          | Zamboanga City                         | Υ    | N    |
| Region IX   | Compostela Valley Province |  | Υ    | Y    |
|             | Compostela Valley          | Maco Municipality                      | Υ    | Y    |
| Region X    | Lanao del Norte            | Tubod Municipality                     | Υ    | Υ    |
|             |                            | ·                                      |      |      |

| Region      | Province                   | Municipality                   | 2015 | 2016 |
|-------------|----------------------------|--------------------------------|------|------|
|             | Surigao Del Norte Province | Surigao City                   | Υ    | Υ    |
|             | Surigao Del Norte Province |                                | Y    | Υ    |
|             | Surigao del Norte          | Tagana-an Municipality         | Y    | Υ    |
|             | Surigao Del Norte Province | Claver Municipality            | Υ    | Υ    |
|             | Surigao Del Sur Province   | Carrascal Municipality         | Υ    | Υ    |
|             | Surigao Del Sur Province   | Cantilan Municipality          | Υ    | Υ    |
|             | Agusan del Norte           | Tubay Municipality             | Y    | Υ    |
|             | Agusan Del Sur Province    |                                | Υ    | Υ    |
|             | Agusan Del Sur Province    | Rosario Municipality           | Υ    | Υ    |
|             | Agusan Del Sur Province    | Bunawan Municipality           | Υ    | Υ    |
|             | Dinagat Islands Province   |                                | Υ    | Υ    |
| Region XIII | Dinagat Islands            | Cagdianao Municipality         | Υ    | Υ    |
|             | Dinagat Islands            | Loreto Municipality            | Υ    | Υ    |
|             | Dinagat Islands            | San Jose Municipality          | Υ    | Υ    |
|             | Dinagat Islands            | Tubajon Municipality           | Υ    | Υ    |
|             | Dinagat Islands            | Libjo Municipality             | Υ    | Υ    |
|             | Surigao del Sur Province   |                                | Υ    | Υ    |
|             | Agusan del Norte Province  |                                | Y    | Υ    |
|             | Dinagat Islands            | Basilisa Municipality          | Y    | N    |
|             | Agusan del Norte           | Santiago Municipality          | N    | Υ    |
|             | Surigao del Norte          | Alegria Municipality           | N    | Υ    |
|             | Agusan del Norte           | Jabonga Municipality           | N    | Υ    |
|             | Surigao del Norte          | Mainit Municipality            | N    | Υ    |
| ADMM        | Tawi-tawi Province         |                                | Υ    | Υ    |
| ARMM        | Tawi-tawi Province         | Languyan Municipality          | Υ    | Υ    |
|             | Benguet                    | Mankayan Municipality          | Υ    | Y    |
| CAR         | Benguet                    | Tuba Municipality              | Υ    | Υ    |
| CAR         | Benguet                    | Itogon Municipality            | Υ    | Υ    |
|             | Benguet Province           |                                | Υ    | Υ    |
|             | Rizal                      | Angono Municipality            | Υ    | Υ    |
| CALABARZON  | Rizal                      | Antipolo City                  | Υ    | Υ    |
|             | Batangas                   | Taysan Municipality            | Υ    | Υ    |
|             | Palawan Province           |                                | Υ    | Υ    |
| 141114ABOBA | Palawan                    | Sofronio Española Municipality | Υ    | Υ    |
| MIMAROPA    | Palawan                    | Narra Municipality             | Υ    | Υ    |
|             | Palawan                    | Bataraza Municipality          | Υ    | Υ    |

#### Revenue streams

In terms of revenue streams, the following tax payments and fees, as well as mandatory expenditures and funds, were included in this Report. A more detailed discussion on these revenue streams are included in Section VI, *Scope of the report*, of this chapter.

#### Taxes and fees

- 1. Corporate income tax
- 2. Customs duties
- 3. Excise tax on minerals
- 4. Government share from oil and gas production
- 5. Local business taxes

- 6. Withholding tax on foreign shareholder dividends
- 7. Withholding tax on profit remittance to principal
- 8. Withholding tax on royalties to claim owners
- 9. Value added tax on importations
- 10. Real property tax Basic
- 11. Real property tax Special Education Fund (SEF)
- 12. Royalty on mineral reservation

#### Other taxes

1. Royalty for Indigenous Peoples (IPs)

#### Mandatory expenditures and funds

- 1. Annual Environmental Protection and Enhancement Program (AEPEP)
- 2. Annual Safety and Health Program (ASHP)
- 3. Annual Social Development Management Program (ASDMP)
- 4. Monitoring Trust Fund
- 5. Environmental Trust Fund
- 6. Mine Waste and Tailings Fees Reserve Fund
- 7. Final Mine Rehabilitation and Decommissioning Fund
- 8. Rehabilitation Cash Fund

#### Final output preview

Table 111 provides an overview of the final results of the reconciliation procedures with detailed information reported in Section III, *Reconciliation results overview*.

Table 111. Summary of reconciliation results for revenue streams per agency

|             | Company<br>amount | Government agency amount | Variance pre-<br>reconciliation | Reconciled amount | Variance post-<br>reconciliation | % variance |
|-------------|-------------------|--------------------------|---------------------------------|-------------------|----------------------------------|------------|
| 2015        |                   |                          |                                 |                   |                                  |            |
| Metallic    |                   |                          |                                 |                   |                                  |            |
| BIR         | 4,646,923,338     | 4,007,638,211            | (639,285,127)                   | 4,208,633,670     | (39,683,317)                     | -1%        |
| вос         | 667,780,968       | 563,302,218              | (104,478,750)                   | 518,273,396       | 16,826,711                       | 3%         |
| LGU         | 531,998,240       | 402,168,330              | (129,829,910)                   | 413,691,385       | (43,279,636)                     | -11%       |
| MGB         | 1,063,278,058     | 1,096,089,543            | 32,811,485                      | 1,044,196,862     | 52,546,757                       | 5%         |
| NCIP        | 321,980,855       | 37,459,723               | (284,521,132)                   | 148,739,518       | (121,125,912)                    | -323%      |
| Subtotal    | 7,231,961,459     | 6,106,658,025            | (1,125,303,434)                 | 6,333,534,831     | (134,715,397)                    | -2%        |
| Non-metalli | С                 |                          |                                 |                   |                                  |            |
| BIR         | 284,060,799       | -                        | (284,060,799)                   | 589,088           | (283,471,711)                    | -100%      |
| BOC         | 107,192,871       | 98,962,636               | (8,230,235)                     | 57,514,531        | -                                | 0%         |
| LGU         | 33,537,592        | 18,955,914               | (14,581,678)                    | 15,930,212        | (14,237,402)                     | -75%       |
| MGB         | -                 | -                        | -                               | -                 | -                                | 0%         |
| NCIP        | -                 | -                        | -                               | -                 | -                                | 0%         |
| Subtotal    | 424,791,262       | 117,918,550              | (306,872,712)                   | 74,033,831        | (297,709,113)                    | -252%      |
| Oil and Gas |                   |                          |                                 |                   |                                  |            |
| BIR         | 7,625,066,124     | 7,595,526,133            | (29,539,991)                    | 7,628,875,869     | -                                | 0%         |
| DOE         | 13,307,435,336    | 13,273,727,679           | (33,707,657)                    | 13,252,679,561    | 20,710,355                       | 0%         |
| Subtotal    | 20,932,501,460    | 20,869,253,812           | (63,247,648)                    | 20,881,555,430    | 20,710,355                       | 0%         |
| Total       | 28,589,254,181    | 27,093,830,387           | (1,495,423,794)                 | 27,289,124,092    | (411,714,155)                    | -2%        |

|              | Company<br>amount | Government<br>agency amount | Variance pre-<br>reconciliation | Reconciled amount | Variance post-<br>reconciliation | % variance |
|--------------|-------------------|-----------------------------|---------------------------------|-------------------|----------------------------------|------------|
| 2016         |                   |                             |                                 |                   |                                  |            |
| Metallic     |                   |                             |                                 |                   |                                  |            |
| BIR          | 4,321,346,057     | 4,134,300,381               | (187,045,676)                   | 4,265,707,891     | (16,912,441)                     | -0.41%     |
| BOC          | 637,274,559       | 571,202,496                 | (66,072,063)                    | 549,033,367       | 43,753,083                       | 8%         |
| LGU          | 711,441,128       | 550,745,639                 | (160,695,489)                   | 716,529,972       | 39,869,623                       | 7%         |
| MGB          | 846,185,614       | 1,062,735,178               | 216,549,564                     | 839,990,854       | 191,575,305                      | 18%        |
| NCIP         | 266,181,576       | 29,209,722                  | (236,971,854)                   | 155,278,099       | (103,155,353)                    | -353%      |
| Subtotal     | 6,782,428,934     | 6,348,193,416               | (434,235,518)                   | 6,526,540,183     | 155,130,217                      | 2%         |
| Non-metallic | ;                 |                             |                                 |                   |                                  |            |
| BIR          | 9,723,469         | -                           | (9,723,469)                     | 3,524,501         | (6,198,968)                      | -100%      |
| вос          | -                 | 369,379,233                 | 369,379,233                     | -                 | 369,379,233                      | 100%       |
| LGU          | 18,800,087        | 49,732,630                  | 30,932,543                      | 219,934           | 31,220,694                       | 63%        |
| MGB          | -                 | -                           | -                               | -                 | -                                | 0%         |
| NCIP         | -                 | -                           | -                               | -                 | -                                | 0%         |
| Subtotal     | 28,523,556        | 419,111,863                 | 390,588,307                     | 3,744,435         | 394,400,959                      | 94%        |
| Oil and Gas  |                   |                             |                                 |                   |                                  |            |
| BIR          | 7,757,069,809     | 7,757,069,809               | -                               | 7,757,069,809     | -                                | 0%         |
| DOE          | 13,285,619,301    | 13,290,465,188              | 4,845,887                       | 13,265,524,122    | 16,153,700                       | 0.12%      |
| Subtotal     | 21,042,689,110    | 21,047,534,997              | 4,845,887                       | 21,022,593,931    | 16,153,700                       | 0%         |
| Total        | 27,853,641,600    | 27,814,840,276              | (38,801,324)                    | 27,552,878,549    | 565,684,876                      |            |

<sup>\*</sup>The government agency amounts and variance pre-reconciliation and post-reconciliation includes unilateral disclosures by government agencies for non-participating entities amounting to PHF116.6m in 2015 and PHF724.4m in 2016. Refer to Section III, *Reconciliation results overview*, of this chapter for the details of unilateral disclosures.

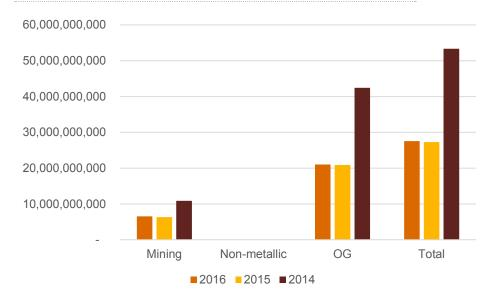
Based on the results of reconciliation procedures, total reconciled revenue streams and other payments (NCIP) for 2015 and 2016 (excluding funds and mandatory expenditures) amounted to PHP27.3bn and PHP27.6bn in 2015 and 2016, respectively (2014 - PHP53bn). Details of out of scope revenue streams are shown in Section VI, Scope of the report, of this chapter.

Refer to Table 112 for the comparison of total reconciled revenue streams in 2016, 2015, and 2014.

Table 112. Summary of total reconciled revenue streams in 2016, 2015, and 2014

| Sector       | 2016           | 2015           | 2014           | Change<br>(2016 vs 2014) | %<br>change | Change<br>(2015 vs 2014) | %<br>change |
|--------------|----------------|----------------|----------------|--------------------------|-------------|--------------------------|-------------|
| Metallic     | 6,526,540,183  | 6,333,534,831  | 10,884,763,212 | (4,551,228,169)          | -42%        | (4,358,222,817)          | -40%        |
| Non-metallic | 3,744,435      | 74,033,831     | -              | 74,033,831               | 100%        | 3,744,435                | 100%        |
| Oil and gas  | 21,022,593,931 | 20,881,555,430 | 42,443,420,268 | (21,561,864,570)         | -51%        | (21,420,826,069)         | -50%        |
| Total        | 27,552,878,549 | 27,289,124,092 | 53,328,183,480 | (26,039,058,908)         | -49%        | (25,775,304,451)         | -48%        |

Figure 32. Summary of total reconciled revenue streams in 2016, 2015, and 2014



The significant drop in the 2015 and 2016 reconciled revenue streams at 48% and 49%, respectively, is consistent with the reported decline in industry sales for both metallic mining and oil and gas in the said years. The main contributors to the poor performance of the metallic sector in 2015 and 2016 were the production plunge and low prices of nickel. On the other hand, oil and gas prices plummeted in 2015 and 2016 that induced losses in the sector. The inclusion of non-metallic mining in this year's report scarcely offset the slump in total reconciled revenue streams. In addition, the reported decrease in sector sales in 2015 and 2016 from 2014 further demonstrates the direct correlation between sales and revenue streams of the government.

Refer to Figure 33 for the discussion of key factors that contributed to the significant change in reconciled revenue streams and other taxes.

#### Per agency

#### i. Reported collections and other taxes per government agency and aggregate

Table 113. Reconciliation summary per government agency per industry sector

|       | Reconciled - Metallic | Reconciled - Non-metallic | Reconciled - Oil and gas | Total          |
|-------|-----------------------|---------------------------|--------------------------|----------------|
| 2015  |                       |                           |                          |                |
| BIR   | 4,208,633,670         | 589,088                   | 7,628,875,869            | 11,838,098,627 |
| BOC   | 518,273,396           | 57,514,531                | -                        | 575,787,927    |
| DOE   | -                     | -                         | 13,252,679,561           | 13,252,679,561 |
| LGU   | 413,691,385           | 15,930,212                | -                        | 429,621,597    |
| MGB   | 1,044,196,862         | -                         | -                        | 1,044,196,862  |
| NCIP* | 148,739,518           | -                         | <del>-</del>             | 148,739,518    |
| Total | 6,333,534,831         | 74,033,831                | 20,881,555,430           | 27,289,124,092 |

|       | Reconciled - Metallic | Reconciled - Non-metallic | Reconciled - Oil and gas | Total          |
|-------|-----------------------|---------------------------|--------------------------|----------------|
| 2016  |                       |                           |                          |                |
| BIR   | 4,265,707,891         | 3,524,501                 | 7,757,069,809            | 12,026,302,201 |
| вос   | 549,033,367           | -                         | -<br>-                   | 549,033,367    |
| DOE   | -                     | -                         | 13,265,524,122           | 13,265,524,122 |
| LGU   | 716,529,972           | 219,934                   | -                        | 716,749,906    |
| MGB   | 839,990,854           | -                         | -                        | 839,990,854    |
| NCIP* | 155,278,099           | -                         | -                        | 155,278,099    |
| Total | 6,526,540,183         | 3,744,435                 | 21,022,593,931           | 27,552,878,549 |

<sup>\*</sup> Reconciled amount for NCIP pertains to royalty for IPs, which is considered as other taxes and not a revenue stream of the government.

Detailed collections per revenue stream and other taxes per industry sector are as follows:

Table 114. Summary of reconciliation results for revenue streams per agency and per commodity

|   | Company<br>amount | Government agency amount | Variance pre-<br>reconciliation | Reconciled amount | Variance post-<br>reconciliation |
|---|-------------------|--------------------------|---------------------------------|-------------------|----------------------------------|
| 2015  |                   |                          |                                 |                   |                                  |
| Metallic  |                   |                          |                                 |                   |                                  |
| Chromite  |                   |                          |                                 |                   |                                  |
| BIR   |                   |                          |                                 |                   |                                  |
| Corporate income tax  | -                 | -                        | -                               | -                 | -                                |
| Excise tax on minerals  | 811,268           | -                        | (811,268)                       | 811,268           | -                                |
| Withholding<br>tax - Foreign<br>shareholder<br>dividends              | -                 | -                        | -                               | -                 | -                                |
| Withholding tax - Royalties to claim owners                           | -                 | -                        | -                               | -                 | -                                |
| BIR Total   | 811,268           | -                        | (811,268)                       | 811,268           | -                                |
| BOC   |                   |                          |                                 |                   |                                  |
| Customs duties  | -                 | _                        | _                               | _                 | -                                |
| VAT on imported materials and equipment                               | 147,498           | 147,498                  | -                               | 147,498           | -                                |
| BOC Total   | 147,498           | 147,498                  | -                               | 147,498           | -                                |
| LGU   |                   |                          |                                 |                   |                                  |
| Local business<br>tax (paid either<br>in mine site or<br>head office) | 430,095           | 3,806,350                | 3,376,255                       | 430,095           | 3,376,255                        |
| Real property<br>tax - Basic  | 113,998           | 102,831                  | (11,167)                        | 113,998           | -                                |
| Real property<br>tax - Special<br>Education Fund<br>(SEF)             | 113,998           | 102,831                  | (11,167)                        | 113,998           | -                                |
| LGU Total   | 658,091           | 4,012,012                | 3,353,921                       | 658,091           | 3,376,255                        |
| MGB   |                   |                          |                                 |                   |                                  |
| Royalty<br>on mineral<br>reservation                                  | 2,190,821         | 2,190,821                | -                               | 2,190,821         | -                                |

|   | Company<br>amount | Government agency amount | Variance pre-<br>reconciliation | Reconciled amount | Variance post-<br>reconciliation |
|---|-------------------|--------------------------|---------------------------------|-------------------|----------------------------------|
| NCIP  |                   |                          |                                 |                   |                                  |
| Royalty for IPs   | -                 | -                        | -                               | -                 | -                                |
| Chromite Total  | 3,807,678         | 6,350,331                | 2,542,653                       | 3,807,678         | 3,376,255                        |
| Copper / Gold / Sil   | ver / Zinc        |                          |                                 |                   |                                  |
| BIR   |                   |                          |                                 |                   |                                  |
| Corporate income tax  | 459,191,760       | 448,710,464              | (10,481,296)                    | 449,505,873       | -                                |
| Excise tax on minerals  | 955,453,986       | 503,456,145              | (451,997,841)                   | 606,578,252       | (27,754,411)                     |
| Withholding<br>tax - Foreign<br>shareholder<br>dividends              | 4,910,562         | 2,206,546                | (2,704,016)                     | 2,206,546         | -                                |
| Withholding tax - Royalties to claim owners                           | 54,512,499        | 54,554,999               | 42,500                          | 54,554,999        | -                                |
| BIR Total   | 1,474,068,807     | 1,008,928,154            | (465,140,653)                   | 1,112,845,670     | (27,754,411)                     |
| BOC   |                   |                          |                                 |                   |                                  |
| Customs duties  | 93,242,736        | 74,739,848               | (18,502,888)                    | 69,799,711        | 1,490,265                        |
| VAT on imported materials and equipment                               | 489,899,234       | 406,078,421              | (83,820,813)                    | 366,136,562       | 10,609,930                       |
| BOC Total   | 583,141,970       | 480,818,269              | (102,323,701)                   | 435,936,273       | 12,100,195                       |
| LGU   |                   |                          |                                 |                   |                                  |
| Local business<br>tax (paid either<br>in mine site or<br>head office) | 177,218,087       | 162,969,586              | (14,248,501)                    | 136,537,421       | (28,066,822)                     |
| Real property<br>tax - Basic  | 43,439,761        | 13,092,673               | (30,347,088)                    | 29,812,691        | (7,486,526)                      |
| Real property<br>tax - Special<br>Education Fund<br>(SEF)             | 26,640,254        | 12,976,292               | (13,663,962)                    | 24,015,549        | (1,172,343)                      |
| LGU Total   | 247,298,102       | 189,038,551              | (58,259,551)                    | 190,365,661       | (36,725,691)                     |
| MGB   |                   |                          |                                 |                   |                                  |
| Royalty<br>on mineral<br>reservation                                  | -                 | -                        | -                               | -                 | -                                |
| NCIP  |                   |                          |                                 |                   |                                  |
| Royalty for IPs   | 59,795,570        | 8,250,000                | (51,545,570)                    | 26,158,897        | (25,386,673)                     |
| Copper / Gold /<br>Silver / Zinc Total                                | 2,364,304,449     | 1,687,034,974            | (677,269,475)                   | 1,765,306,501     | (77,766,580)                     |
| Nickel  |                   |                          |                                 |                   |                                  |
| BIR   |                   |                          |                                 |                   |                                  |
| Corporate income tax  | 2,198,102,662     | 2,185,300,282            | (12,802,380)                    | 2,216,913,194     | -                                |
| Excise tax on minerals  | 717,163,987       | 653,669,623              | (63,494,364)                    | 692,723,538       | 255,768                          |
| Withholding<br>tax - Foreign<br>shareholder<br>dividends              | 129,257,100       | 27,000,000               | (102,257,100)                   | 77,127,495        |                                  |
| Withholding tax - Royalties to claim owners                           | 127,514,847       | 111,055,382              | (16,459,465)                    | 108,207,838       | (33,864,777)                     |
|   |                   |                          |                                 |                   |                                  |

|   | Company       | Government    | Variance pre-  | Reconciled    | Variance post- |
|---|---------------|---------------|----------------|---------------|----------------|
|   | amount        | agency amount | reconciliation | amount        | reconciliation |
| BOC   |               |               |                |               |                |
| Customs duties  | 10,400,831    | 9,530,181     | (870,650)      | 6,823,580     | (351,915)      |
| VAT on imported materials and equipment                               | 74,090,669    | 68,677,295    | (5,413,374)    | 75,366,045    | 949,456        |
| BOC Total   | 84,491,500    | 78,207,476    | (6,284,024)    | 82,189,625    | 597,541        |
| LGU   |               |               |                |               |                |
| Local business<br>tax (paid either<br>in mine site or<br>head office) | 270,459,686   | 187,433,571   | (83,026,115)   | 210,743,372   | (11,308,982)   |
| Real property tax - Basic   | 7,112,701     | 10,399,958    | 3,287,257      | 5,570,746     | 453,372        |
| Real property<br>tax - Special<br>Education Fund<br>(SEF)             | 5,434,911     | 10,399,958    | 4,965,047      | 5,469,481     | 925,410        |
| LGU Total   | 283,007,298   | 208,233,487   | (74,773,811)   | 221,783,599   | (9,930,200)    |
| MGB   |               |               |                |               |                |
| Royalty<br>on mineral<br>reservation                                  | 1,061,087,237 | 1,093,898,722 | 32,811,485     | 1,042,006,041 | 52,546,757     |
| NCIP  |               |               |                |               |                |
| Royalty for IPs   | 262,185,285   | 29,209,723    | (232,975,562)  | 122,580,621   | (95,739,239)   |
| Nickel Total  | 4,862,809,916 | 4,386,574,695 | (476,235,221)  | 4,563,531,951 | (86,134,150)   |
| Other metallic minii  | ng entities   |               |                |               |                |
| BIR   |               |               |                |               |                |
| Corporate income tax  | -             | 17,033,669    | 17,033,669     | -             | 17,033,669     |
| Excise tax on minerals  | -             | 4,646,434     | 4,646,434      | -             | 4,646,434      |
| Withholding<br>tax - Foreign<br>shareholder<br>dividends              | -             | -             | -              | -             | -              |
| Withholding tax - Royalties to claim owners                           | 4,667         | 4,667         | -              | 4,667         | -              |
| BIR Total   | 4,667         | 21,684,770    | 21,680,103     | 4,667         | 21,680,103     |
| BOC   | ,             |               |                |               | ,              |
| Customs duties  | -             | 547,073       | 547,073        | -             | 547,073        |
| VAT on imported materials and equipment                               | -             | 3,581,902     | 3,581,902      | -             | 3,581,902      |
| BOC Total   | -             | 4,128,975     | 4,128,975      | -             | 4,128,975      |
| LGU   |               |               |                | ·             |                |
| Local business<br>tax (paid either<br>in mine site or<br>head office) | 1,033,995     | 884,280       | (149,715)      | 883,280       | -              |
| Real property<br>tax - Basic  | 377           | -             | (377)          | 377           | -              |
| Real property<br>tax - Special<br>Education Fund<br>(SEF)             | 377           | -             | (377)          | 377           | -              |
| LGU Total   | 1,034,749     | 884,280       | (150,469)      | 884,034       |                |

|   | Company<br>amount | Government agency amount | Variance pre-<br>reconciliation | Reconciled amount | Variance post-<br>reconciliation |
|---|-------------------|--------------------------|---------------------------------|-------------------|----------------------------------|
| MGB   |                   |                          |                                 |                   |                                  |
| Royalty<br>on mineral<br>reservation                                  | -                 | -                        | -                               | -                 | -                                |
| NCIP  |                   |                          |                                 |                   |                                  |
| Royalty for IPs   | -                 | -                        | -                               | -                 | -                                |
| Other metallic<br>mining entities<br>Total                            | 1,039,416         | 26,698,025               | 25,658,609                      | 888,701           | 25,809,078                       |
| Metallic Total  | 7,231,961,459     | 6,106,658,025            | (1,125,303,434)                 | 6,333,534,831     | (134,715,397)                    |
| Non-metallic (Bas   | alt / Limestone)  |                          |                                 |                   |                                  |
| BIR   |                   |                          |                                 |                   |                                  |
| Corporate income tax  | 237,836,096       | -                        | (237,836,096)                   | 589,088           | (237,247,008)                    |
| Excise tax on minerals  | 46,224,703        | -                        | (46,224,703)                    | -                 | (46,224,703)                     |
| Withholding<br>tax - Foreign<br>shareholder<br>dividends              | -                 | -                        | -                               | -                 | -                                |
| Withholding tax - Royalties to claim owners                           | -                 | -                        | -                               | -                 | -                                |
| BIR Total   | 284,060,799       | -                        | (284,060,799)                   | 589,088           | (283,471,711)                    |
| BOC   |                   |                          |                                 |                   |                                  |
| Customs duties  | 10,003,533        | 10,129,030               | 125,497                         | 8,253,741         | -                                |
| VAT on imported materials and equipment                               | 97,189,338        | 88,833,606               | (8,355,732)                     | 49,260,790        | -                                |
| BOC Total   | 107,192,871       | 98,962,636               | (8,230,235)                     | 57,514,531        | -                                |
| LGU   |                   |                          |                                 |                   |                                  |
| Local business<br>tax (paid either<br>in mine site or<br>head office) | 18,632,486        | 8,465,922                | (10,166,564)                    | 8,597,132         | (9,889,010)                      |
| Real property<br>tax - Basic  | 7,452,553         | 5,244,996                | (2,207,557)                     | 3,666,540         | (2,174,196)                      |
| Real property<br>tax - Special<br>Education Fund<br>(SEF)             | 7,452,553         | 5,244,996                | (2,207,557)                     | 3,666,540         | (2,174,196)                      |
| LGU Total   | 33,537,592        | 18,955,914               | (14,581,678)                    | 15,930,212        | (14,237,402)                     |
| MGB   |                   |                          |                                 |                   |                                  |
| Royalty<br>on mineral<br>reservation                                  | -                 | -                        | -                               | -                 | -                                |
| NCIP  |                   |                          |                                 |                   |                                  |
| Royalty for IPs   |                   | <u>-</u>                 |                                 |                   | <u>-</u>                         |
| Non-metallic<br>Total   | 424,791,262       | 117,918,550              | (306,872,712)                   | 74,033,831        | (297,709,113)                    |
| Oil and Gas   | ,                 | ,                        | ,                               |                   |                                  |
| BIR   |                   |                          |                                 |                   |                                  |
| Corporate income tax  | 5,859,458,881     | 5,855,716,899            | (3,741,982)                     | 5,863,268,626     | -                                |

|   | Company<br>amount | Government agency amount | Variance pre-<br>reconciliation | Reconciled amount | Variance post-<br>reconciliation |
|---|-------------------|--------------------------|---------------------------------|-------------------|----------------------------------|
| Withholding<br>tax - Profit<br>remittance to<br>principal Total       | 1,765,607,243     | 1,739,809,234            | (25,798,009)                    | 1,765,607,243     | -                                |
| BIR Total   | 7,625,066,124     | 7,595,526,133            | (29,539,991)                    | 7,628,875,869     | -                                |
| DOE   |                   |                          |                                 |                   |                                  |
| Government<br>share from oil and<br>gas production                    | 13,307,435,336    | 13,273,727,679           | (33,707,657)                    | 13,252,679,561    | 20,710,355                       |
| Oil and Gas Total   | 20,932,501,460    | 20,869,253,812           | (63,247,648)                    | 20,881,555,430    | 20,710,355                       |
| Grand Total   | 28,589,254,181    | 27,093,830,387           | (1,495,423,794)                 | 27,289,124,092    | (411,714,155)                    |
| 2016  |                   |                          |                                 |                   |                                  |
| Metallic  |                   |                          |                                 |                   |                                  |
| Chromite  |                   |                          |                                 |                   | ,                                |
| BIR   | ,                 | ,                        |                                 |                   |                                  |
| Corporate income tax  | 1,350,024         | 1,350,024                | -                               | 1,350,024         | -                                |
| Excise tax on minerals  | 8,410,238         | -                        | (8,410,238)                     | 8,410,238         | -                                |
| Withholding<br>tax - Foreign<br>shareholder<br>dividends              | -                 | -                        | -                               | -                 | -                                |
| Withholding tax - Royalties to claim owners                           | -                 | -                        | -                               | -                 | -                                |
| BIR Total   | 9,760,262         | 1,350,024                | (8,410,238)                     | 9,760,262         | _                                |
| BOC   |                   |                          |                                 |                   |                                  |
| Customs duties  | -                 | -                        | -                               | -                 | _                                |
| VAT on imported materials and equipment                               | -                 | -                        | -                               | -                 | -                                |
| BOC Total   | -                 | -                        | -                               | -                 | -                                |
| LGU   |                   |                          |                                 |                   |                                  |
| Local business<br>tax (paid either<br>in mine site or<br>head office) | 183,055           | 285,737                  | 102,682                         | 183,055           | -                                |
| Real property tax - Basic   | -                 | -                        | -                               | -                 | -                                |
| Real property<br>tax - Special<br>Education Fund<br>(SEF)             | -                 | -                        | -                               | -                 | -                                |
| LGU Total   | 183,055           | 285,737                  | 102,682                         | 183,055           | -                                |
| MGB   |                   |                          |                                 |                   |                                  |
| Royalty<br>on mineral<br>reservation                                  | 4,203,330         | 4,203,330                | -                               | 4,203,330         | -                                |
| NCIP  |                   |                          |                                 |                   |                                  |
| Royalty for IPs   | -                 | -                        | -                               | -                 | -                                |
| Chromite Total  | 14,146,647        | 5,839,091                | (8,307,556)                     | 14,146,647        |                                  |
| Copper / Gold / Silv  | ver / Zinc        |                          |                                 |                   |                                  |
| BIR   |                   |                          |                                 |                   |                                  |
| Corporate income tax  | 867,418,485       | 885,269,879              | 17,851,394                      | 876,430,190       | 8,839,689                        |

|   | Company<br>amount | Government agency amount | Variance pre-<br>reconciliation | Reconciled amount | Variance post-<br>reconciliation |
|---|-------------------|--------------------------|---------------------------------|-------------------|----------------------------------|
| Excise tax on minerals  | 1,098,857,368     | 830,951,634              | (267,905,734)                   | 938,874,698       | (3,002,919)                      |
| Withholding<br>tax - Foreign<br>shareholder<br>dividends              | 79,439,791        | 35,206,544               | (44,233,247)                    | 35,206,544        | -                                |
| Withholding tax - Royalties to claim owners                           | 54,344,726        | 76,569,323               | 22,224,597                      | 40,848,838        | -                                |
| BIR   | 2,100,060,370     | 1,827,997,380            | (272,062,990)                   | 1,891,360,270     | 5,836,770                        |
| BOC   |                   |                          |                                 |                   |                                  |
| Customs duties  | 157,234,466       | 141,763,154              | (15,471,312)                    | 101,069,104       | 1,941,793                        |
| VAT on imported materials and equipment                               | 467,948,555       | 392,122,289              | (75,826,266)                    | 437,442,024       | 15,825,312                       |
| BOC Total   | 625,183,021       | 533,885,443              | (91,297,578)                    | 538,511,128       | 17,767,105                       |
| LGU   |                   |                          |                                 |                   |                                  |
| Local business<br>tax (paid either<br>in mine site or<br>head office) | 301,109,116       | 98,650,186               | (202,458,930)                   | 271,079,558       | (5,654,503)                      |
| Real property tax - Basic   | 108,299,331       | 107,537,857              | (761,474)                       | 125,508,252       | 2,450,225                        |
| Real property<br>tax - Special<br>Education Fund<br>(SEF)             | 87,171,573        | 112,413,584              | 25,242,011                      | 112,103,596       | 3,368,973                        |
| LGU Total   | 496,580,020       | 318,601,627              | (177,978,393)                   | 508,691,406       | 164,695                          |
| MGB   |                   |                          |                                 |                   |                                  |
| Royalty<br>on mineral<br>reservation                                  | -                 | -                        | -                               | -                 | -                                |
| NCIP  |                   |                          |                                 |                   |                                  |
| Royalty for IPs   | 38,504,858        | -                        | (38,504,858)                    | 38,504,858        | -                                |
| Copper / Gold /<br>Silver / Zinc Total                                | 3,260,328,269     | 2,680,484,450            | (579,843,819)                   | 2,977,067,662     | 23,768,570                       |
| Nickel  |                   |                          |                                 |                   |                                  |
| BIR   |                   |                          |                                 |                   |                                  |
| Corporate income tax  | 1,477,489,623     | 1,613,805,780            | 136,316,157                     | 1,604,621,495     | 19,907,721                       |
| Excise tax on minerals  | 561,714,844       | 590,115,633              | 28,400,789                      | 613,584,701       | 1,927,952                        |
| Withholding<br>tax - Foreign<br>shareholder<br>dividends              | 81,053,204        | 14,400,000               | (66,653,204)                    | 59,453,204        | -                                |
| Withholding tax - Royalties to claim owners                           | 91,267,754        | 83,433,296               | (7,834,458)                     | 86,927,959        | (47,783,152)                     |
| BIR Total   | 2,211,525,425     | 2,301,754,709            | 90,229,284                      | 2,364,587,359     | (25,947,479)                     |
| BOC   |                   |                          |                                 |                   |                                  |
| Customs duties  | 2,181,111         | 2,949,585                | 768,474                         | 1,935,109         | 871,016                          |
| VAT on imported materials and equipment                               | 9,910,427         | 34,367,468               | 24,457,041                      | 8,587,130         | 25,114,962                       |
| BOC Total   | 12,091,538        | 37,317,053               | 25,225,515                      | 10,522,239        | 25,985,978                       |

|   | Company<br>amount | Government agency amount | Variance pre-<br>reconciliation | Reconciled amount | Variance post-<br>reconciliation |
|---|-------------------|--------------------------|---------------------------------|-------------------|----------------------------------|
| LGU   |                   |                          |                                 |                   |                                  |
| Local business<br>tax (paid either<br>in mine site or<br>head office) | 193,339,618       | 182,005,618              | (11,334,000)                    | 187,170,999       | 37,165,275                       |
| Real property tax - Basic   | 11,355,999        | 29,457,664               | 18,101,665                      | 10,399,939        | 901,185                          |
| Real property<br>tax - Special<br>Education Fund<br>(SEF)             | 9,982,436         | 20,394,993               | 10,412,557                      | 10,084,573        | 1,638,468                        |
| LGU Total   | 214,678,053       | 231,858,275              | 17,180,222                      | 207,655,511       | 39,704,928                       |
| MGB   |                   |                          |                                 |                   |                                  |
| Royalty<br>on mineral<br>reservation                                  | 841,982,284       | 1,058,531,848            | 216,549,564                     | 835,787,524       | 191,575,305                      |
| NCIP  |                   |                          |                                 |                   |                                  |
| Royalty for IPs   | 227,676,718       | 29,209,722               | (198,466,996)                   | 116,773,241       | (103,155,353)                    |
| Nickel Total  | 3,507,954,018     | 3,658,671,607            | 150,717,589                     | 3,535,325,874     | 128,163,379                      |
| Other metallic minii  | ng entities       |                          |                                 |                   |                                  |
| BIR   |                   |                          |                                 |                   |                                  |
| Corporate income tax  | -                 | 1,038,871                | 1,038,871                       | -                 | 1,038,871                        |
| Excise tax on minerals  | -                 | 2,159,397                | 2,159,397                       | -                 | 2,159,397                        |
| Withholding<br>tax - Foreign<br>shareholder<br>dividends              | -                 | -                        | -                               | -                 | -                                |
| Withholding tax - Royalties to claim owners                           | -                 | -                        | -                               | -                 | -                                |
| BIR Total   | -                 | 3,198,268                | 3,198,268                       | -                 | 3,198,268                        |
| BOC   |                   |                          |                                 |                   |                                  |
| Customs duties  | -                 | -                        | -                               | -                 | -                                |
| VAT on imported materials and equipment                               | -                 | -                        | -                               | -                 | -                                |
| BOC Total   | -                 |                          | -                               |                   | _                                |
| LGU   |                   |                          |                                 |                   |                                  |
| Local business<br>tax (paid either<br>in mine site or<br>head office) | -                 | -                        | -                               | -                 | -                                |
| Real property tax - Basic   | -                 | -                        | -                               | -                 | -                                |
| Real property<br>tax - Special<br>Education Fund<br>(SEF)             | -                 | -                        | -                               | -                 | -                                |
| LGU Total   |                   | _                        | -                               | -                 | -                                |
| MGB   |                   |                          |                                 |                   |                                  |
| Royalty<br>on mineral<br>reservation                                  | -                 | -                        | -                               | -                 | -                                |

|   | Company<br>amount | Government agency amount | Variance pre-<br>reconciliation | Reconciled amount | Variance post-<br>reconciliation |
|---|-------------------|--------------------------|---------------------------------|-------------------|----------------------------------|
| NCIP  |                   |                          |                                 |                   |                                  |
| Royalty for IPs   | -                 | -                        | -                               | -                 | -                                |
| Other metallic<br>mining entities<br>total                            | -                 | 3,198,268                | 3,198,268                       | -                 | 3,198,268                        |
| Metallic total  | 6,782,428,934     | 6,348,193,416            | (434,235,518)                   | 6,526,540,183     | 155,130,217                      |
| Non-metallic (Bas   | alt / Limestone)  |                          |                                 |                   |                                  |
| BIR   |                   |                          |                                 |                   |                                  |
| Corporate income tax  | 3,524,501         | -                        | (3,524,501)                     | 3,524,501         | -                                |
| Excise tax on minerals  | 6,198,968         | -                        | (6,198,968)                     | -                 | (6,198,968)                      |
| Withholding<br>tax - Foreign<br>shareholder<br>dividends              | -                 | -                        | -                               | -                 | -                                |
| Withholding tax - Royalties to claim owners                           | -                 | -                        | -                               | -                 | -                                |
| BIR Total   | 9,723,469         | -                        | (9,723,469)                     | 3,524,501         | (6,198,968)                      |
| BOC   |                   |                          |                                 |                   |                                  |
| Customs duties  | -                 | 58,451,846               | 58,451,846                      | -                 | 58,451,846                       |
| VAT on imported materials and equipment                               | -                 | 310,927,387              | 310,927,387                     | -                 | 310,927,387                      |
| BOC Total   | -                 | 369,379,233              | 369,379,233                     | -                 | 369,379,233                      |
| LGU   |                   |                          |                                 |                   |                                  |
| Local business<br>tax (paid either<br>in mine site or<br>head office) | 11,127,611        | 10,014,418               | (1,113,193)                     | 219,934           | (825,042)                        |
| Real property tax - Basic   | 3,836,238         | 19,859,106               | 16,022,868                      | -                 | 16,022,868                       |
| Real property<br>tax - Special<br>Education Fund<br>(SEF)             | 3,836,238         | 19,859,106               | 16,022,868                      | -                 | 16,022,868                       |
| LGU Total   | 18,800,087        | 49,732,630               | 30,932,543                      | 219,934           | 31,220,694                       |
| MGB   |                   |                          |                                 |                   |                                  |
| Royalty<br>on mineral<br>reservation                                  | -                 | -                        | -                               | -                 | -                                |
| NCIP  |                   |                          |                                 |                   |                                  |
| Royalty for IPs   |                   |                          |                                 |                   |                                  |
| Non-metallic<br>Total   | 28,523,556        | 419,111,863              | 390,588,307                     | 3,744,435         | 394,400,959                      |
| Oil and Gas   |                   |                          |                                 |                   |                                  |
| BIR   |                   |                          |                                 |                   |                                  |
| Corporate income tax  | 5,978,583,364     | 5,978,583,364            | -                               | 5,978,583,364     | -                                |
| Withholding<br>tax - Profit<br>remittance to<br>principal             | 1,778,486,445     | 1,778,486,445            | -                               | 1,778,486,445     | -                                |
| BIR Total   | 7,757,069,809     | 7,757,069,809            |                                 | 7,757,069,809     |                                  |

|   | Company<br>amount | Government agency amount | Variance pre-<br>reconciliation | Reconciled amount | Variance post-<br>reconciliation |
|---|-------------------|--------------------------|---------------------------------|-------------------|----------------------------------|
| DOE   |                   |                          |                                 |                   |                                  |
| Government<br>share from<br>oil and gas<br>production | 13,285,619,301    | 13,290,465,188           | 4,845,887                       | 13,265,524,122    | 16,153,700                       |
| Oil and gas Total                                     | 21,042,689,110    | 21,047,534,997           | 4,845,887                       | 21,022,593,931    | 16,153,700                       |
| Grand Total   | 27,853,641,600    | 27,814,840,276           | (38,801,324)                    | 27,552,878,549    | 565,684,876                      |

# Per company

Table 115. Summary of reconciliation results for revenue streams per participating company

|  | Company<br>amount | Government agency amount | Variance pre-<br>reconciliation | Reconciled amount | Variance post-<br>reconciliation |
|--|-------------------|--------------------------|---------------------------------|-------------------|----------------------------------|
| 2015   |                   |                          |                                 |                   |                                  |
| Metallic   |                   |                          |                                 |                   |                                  |
| Chromite   |                   |                          |                                 |                   |                                  |
| Cambayas Mining Corp.  | -                 | 3,376,255                | 3,376,255                       | -                 | 3,376,255                        |
| Krominco, Inc.   | 3,807,678         | 2,974,076                | (833,602)                       | 3,807,678         | -                                |
| Techiron Resources, Inc.   | -                 | -                        | -                               | -                 | -                                |
| Chromite Total   | 3,807,678         | 6,350,331                | 2,542,653                       | 3,807,678         | 3,376,255                        |
| Copper / Gold / Silver / Zinc  |                   |                          |                                 |                   |                                  |
| Apex Mining Company, Inc.  | 201,049,147       | 176,384,563              | (24,664,584)                    | 11,432,158        | (24,707,084)                     |
| Benguet Corporation -<br>Acupan  | -                 | -                        | -                               | -                 | -                                |
| Carmen Copper Corporation  | 470,867,247       | 363,439,597              | (107,427,650)                   | 266,860,497       | (24,397,192)                     |
| Filminera Resources<br>Corporation                                       | 399,369,363       | 261,602,253              | (137,767,110)                   | 399,369,363       | -                                |
| Greenstone Resources<br>Corporation                                      | 120,690,997       | 33,941,536               | (86,749,461)                    | 110,469,497       | -                                |
| Lepanto Consolidated Mining Company                                      | 65,112,045        | 55,254,512               | (9,857,533)                     | 55,184,943        | (9,564,013)                      |
| OceanaGold (Phils.), Inc.  | 384,711,005       | 198,897,428              | (185,813,577)                   | 393,124,127       | -                                |
| Philex Mining Corporation  | 644,978,759       | 513,290,423              | (131,688,336)                   | 528,068,925       | (25,797,067)                     |
| Philsaga Mining Corporation  | 77,525,886        | 84,224,662               | 6,698,776                       | 796,991           | 6,698,776                        |
| Copper / Gold / Silver / Zinc<br>Total                                   | 2,364,304,449     | 1,687,034,974            | (677,269,475)                   | 1,765,306,501     | (77,766,580)                     |
| Nickel   |                   |                          |                                 |                   |                                  |
| AAM-Phil Natural Resources<br>Exploration and Development<br>Corporation | 18,293,318        | 16,791,210               | (1,502,108)                     | 17,569,850        | 29,758                           |
| Adnama Mining Resources Incorporated                                     | -                 | 45,460,498               | 45,460,498                      | -                 | 45,460,498                       |
| Agata Mining Ventures Inc.   | 24,602,597        | 1,286,685                | (23,315,912)                    | 20,274,446        | (4,334,651)                      |
| BenguetCorp Nickel Mines, Inc.   | 261,580,341       | 259,745,339              | (1,835,002)                     | 256,570,179       | 1,659,229                        |
| Berong Nickel Corp.  | 565,350,545       | 480,389,246              | (84,961,299)                    | 480,389,246       | (74,312,321)                     |
| Cagdianao Mining<br>Corporation  | 478,745,101       | 477,231,136              | (1,513,965)                     | 478,985,071       | -                                |
| Carrascal Nickel Corporation   | 237,346,818       | 185,142,882              | (52,203,936)                    | 182,843,210       | (38,389,983)                     |
| Century Peak Corporation -<br>Casiguran                                  | -                 | -                        | -                               | -                 | -                                |
| Century Peak Corporation -<br>Esperanza                                  | -                 | 8,553,503                | 8,553,503                       | -                 | 8,553,503                        |

|  | Company<br>amount | Government agency amount | Variance pre-<br>reconciliation | Reconciled amount | Variance post-<br>reconciliation |
|--|-------------------|--------------------------|---------------------------------|-------------------|----------------------------------|
| Citinickel Mines and Development Corp.                     | -                 | 843,538                  | 843,538                         | -                 | 843,538                          |
| CTP Construction and Mining<br>Corporation - Adlay         | -                 | 8,236,510                | 8,236,510                       | -                 | 8,236,510                        |
| CTP Construction and Mining Corporation - Dahican          | -                 | -                        | -                               | -                 | -                                |
| Eramen Minerals, Inc.                                      | -                 | -                        | -                               | _                 | _                                |
| Hinatuan Mining Corporation                                | 398,463,323       | 392,350,783              | (6,112,540)                     | 388,769,488       | -                                |
| Libjo Mining Corporation                                   | 27,821,907        | 28,168,121               | 346,214                         | 59,208            | 346,214                          |
| LNL Archipelago Minerals, Inc.                             | 54,403,580        | 70,061,898               | 15,658,318                      | 73,105,596        | -                                |
| Marcventures Mining and<br>Development Corporation         | 91,342,014        | 62,939,856               | (28,402,158)                    | 62,582,262        | (33,030,870)                     |
| Oriental Synergy Mining<br>Corporation                     | -                 | 1,000,000                | 1,000,000                       | -                 | 1,000,000                        |
| Oriental Vision Mining<br>Philippines Corporation          | -                 | -                        | -                               | -                 | _                                |
| Platinum Group Metals<br>Corporation                       | 519,551,459       | 443,483,131              | (76,068,328)                    | 502,729,657       | _                                |
| Rio Tuba Nickel Mining Corp.                               | 893,920,648       | 753,566,869              | (140,353,779)                   | 812,506,914       | _                                |
| Sinosteel Phils. H. Y. Mining Corporation                  | 5,542,389         | 592,008                  | (4,950,381)                     | 5,560,012         | _                                |
| SR Metals, Inc.  | 132,270,534       | 90,375,259               | (41,895,275)                    | 130,606,320       |                                  |
| Taganito Mining Corporation                                | 1,145,882,568     | 1,054,859,024            | (91,023,544)                    | 1,148,125,609     | _                                |
| Wellex Mining Corporation                                  | -                 | 2,642,316                | 2,642,316                       |                   | 2,642,316                        |
| Westernshore Nickel<br>Corporation                         | -                 | -                        | -                               | -                 | -                                |
| Zambales Diversified Metals<br>Corporation                 | 7,692,774         | 2,854,883                | (4,837,891)                     | 2,854,883         | (4,837,891)                      |
| Nickel Total   | 4,862,809,916     | 4,386,574,695            | (476,235,221)                   | 4,563,531,951     | (86,134,150)                     |
| Other metallic mining entities                             |                   |                          |                                 |                   |                                  |
| Leyte Ironsand Corporation                                 | 1,039,416         | 888,947                  | (150,469)                       | 888,701           | <u>-</u>                         |
| Ore Asia Mining &<br>Development Corporation               | -                 | 10,060,806               | 10,060,806                      | -                 | 10,060,806                       |
| Philippine Mining Development Corporation                  | -                 | 15,748,272               | 15,748,272                      | -                 | 15,748,272                       |
| Other metallic mining entities<br>Total                    | 1,039,416         | 26,698,025               | 25,658,609                      | 888,701           | 25,809,078                       |
| Metallic Total   | 7,231,961,459     | 6,106,658,025            | (1,125,303,434)                 | 6,333,534,831     | (134,715,397)                    |
| Non-metallic (Basalt / Limestone                           | e)                |                          |                                 |                   |                                  |
| Concrete Aggregates Corp.                                  | 3,703,342         | 3,156,912                | (546,430)                       | 720,298           | 320,212                          |
| Eagle Cement Corporation                                   | -                 | -                        | -                               | _                 | _                                |
| Holcim Mining and<br>Development Corporation               | -                 | -                        | -                               | _                 | _                                |
| Lafarge Holcim Aggregates, Inc.                            | 170,680,623       | -                        | (170,680,623)                   | -                 | (170,680,623)                    |
| Solid Cement Corp.   | 250,407,297       | 114,761,638              | (135,645,659)                   | 73,313,533        | (127,348,702)                    |
| Non-metallic Total   | 424,791,262       | 117,918,550              | (306,872,712)                   | 74,033,831        | (297,709,113)                    |
| Oil and Gas  |                   |                          |                                 |                   |                                  |
| Chevron Malampaya LLC                                      | 3,672,851,458     | 3,649,832,920            | (23,018,538)                    | 3,675,630,929     | -                                |
| Cosco Capital, Inc. (formerly Alcorn Gold Resources Corp.) | -                 | -                        | -                               | -                 | _                                |
| Forum Energy Philippines Corp.                             | -                 | 104,048                  | 104,048                         | -                 | 104,048                          |

|  | Company<br>amount | Government agency amount | Variance pre-<br>reconciliation | Reconciled amount | Variance post-<br>reconciliation |
|--|-------------------|--------------------------|---------------------------------|-------------------|----------------------------------|
| Galoc Production Company   | 382,863,622       | 382,863,622              | -                               | 382,863,622       | -                                |
| Nido Production Galoc  | 120,919,423       | 2,812,469                | (118,106,954)                   | 10,364,196        | -                                |
| Oriental Petroleum & Minerals Corp.                                      | -                 | -                        | -                               | -                 | -                                |
| PNOC - Exploration<br>Corporation  | 581,303,780       | 582,334,054              | 1,030,274                       | 582,334,054       | -                                |
| Shell Philippines Exploration B.V.                                       | 16,174,563,177    | 16,230,700,392           | 56,137,215                      | 16,230,362,629    | -                                |
| The Philodrill Corporation   | -                 | 20,606,307               | 20,606,307                      | -                 | 20,606,307                       |
| Oil and gas Total  | 20,932,501,460    | 20,869,253,812           | (63,247,648)                    | 20,881,555,430    | 20,710,355                       |
| Grand Total  | 28,589,254,181    | 27,093,830,387           | (1,495,423,794)                 | 27,289,124,092    | (411,714,155)                    |
| 2016   |                   |                          |                                 |                   |                                  |
| Metallic   |                   |                          |                                 |                   |                                  |
| Chromite   |                   |                          |                                 |                   |                                  |
| Emir Mineral Resources<br>Corporation                                    | 7,727,869         | 1,263,829                | (6,464,040)                     | 7,727,869         | -                                |
| Krominco, Inc.   | 6,418,778         | 4,575,262                | (1,843,516)                     | 6,418,778         | -                                |
| Techiron Resources, Inc.   | -                 | -                        | -                               | -                 | -                                |
| Chromite Total   | 14,146,647        | 5,839,091                | (8,307,556)                     | 14,146,647        | -                                |
| Copper / Gold / Silver / Zinc  |                   |                          |                                 |                   |                                  |
| Apex Mining Company, Inc.  | 135,932,957       | 129,448,554              | (6,484,403)                     | 16,967,819        | (6,484,404)                      |
| Benguet Corporation -<br>Acupan  | -                 | 8,956,068                | 8,956,068                       | -                 | 8,956,068                        |
| Carmen Copper Corporation  | 467,980,363       | 399,931,405              | (68,048,958)                    | 467,744,519       | -                                |
| FCF Minerals Corporation   | 43,619,318        | -                        | (43,619,318)                    | 43,619,318        | -                                |
| Filminera Resources<br>Corporation                                       | 377,143,203       | 153,197,214              | (223,945,989)                   | 377,097,766       | -                                |
| Greenstone Resources<br>Corporation                                      | 328,556,070       | 248,551,399              | (80,004,671)                    | 352,961,028       | -                                |
| Lepanto Consolidated Mining Company                                      | 53,540,169        | 42,082,665               | (11,457,504)                    | 50,939,380        | (2,625,100)                      |
| OceanaGold (Phils.), Inc.  | 679,187,852       | 678,980,787              | (207,065)                       | 735,783,773       | _                                |
| Philex Mining Corporation  | 1,060,087,226     | 875,230,037              | (184,857,189)                   | 885,128,873       | -                                |
| Philsaga Mining Corporation  | 114,281,111       | 144,106,321              | 29,825,210                      | 46,825,186        | 23,922,006                       |
| Copper / Gold / Silver / Zinc<br>Total                                   | 3,260,328,269     | 2,680,484,450            | (579,843,819)                   | 2,977,067,662     | 23,768,570                       |
| Nickel   |                   |                          |                                 |                   |                                  |
| AAM-Phil Natural Resources<br>Exploration and Development<br>Corporation | 27,785,805        | 27,526,079               | (259,726)                       | 27,550,222        | -                                |
| Adnama Mining Resources Incorporated                                     | -                 | 34,209,854               | 34,209,854                      | -                 | 34,209,854                       |
| Agata Mining Ventures Inc.   | 97,755,519        | 4,882,925                | (92,872,594)                    | 71,083,141        | (26,672,378)                     |
| BenguetCorp Nickel Mines, Inc.   | 68,032,422        | 75,361,203               | 7,328,781                       | 74,362,454        | (49,655)                         |
| Berong Nickel Corp.  | -                 | 168,232,572              | 168,232,572                     | 168,212,164       | 20,408                           |
| Cagdianao Mining<br>Corporation  | 361,925,822       | 365,752,787              | 3,826,965                       | 361,672,655       | -                                |
| Carrascal Nickel Corporation   | 197,594,640       | 199,255,280              | 1,660,640                       | 222,617,930       | (19,089,336)                     |
| Century Peak Corporation - Casiguran                                     | -                 | 14,923,468               | 14,923,468                      | -                 | 14,923,468                       |
| Century Peak Corporation -<br>Esperanza                                  | -                 | 25,450,953               | 25,450,953                      | -                 | 25,450,953                       |

|  | Company<br>amount | Government agency amount | Variance pre-<br>reconciliation | Reconciled amount | Variance post-<br>reconciliation |
|--|-------------------|--------------------------|---------------------------------|-------------------|----------------------------------|
| Citinickel Mines and Development Corp.                     | -                 | 8,975,316                | 8,975,316                       | -                 | 8,975,316                        |
| CTP Construction and Mining<br>Corporation - Adlay         | -                 | 90,779,877               | 90,779,877                      | -                 | 90,779,877                       |
| CTP Construction and Mining<br>Corporation - Dahican       | -                 | 87,495,296               | 87,495,296                      | -                 | 87,495,296                       |
| Eramen Minerals, Inc.                                      | -                 | -                        | -                               | -                 | -                                |
| Hinatuan Mining Corporation                                | 278,682,429       | 291,030,442              | 12,348,013                      | 286,344,646       | -                                |
| Libjo Mining Corporation                                   | 95,609,934        | 44,823,692               | (50,786,242)                    | 17,274,318        | (50,786,244)                     |
| LNL Archipelago Minerals, Inc.                             | 650               | -                        | (650)                           | 650               | -                                |
| Marcventures Mining and<br>Development Corporation         | 102,820,354       | 93,609,036               | (9,211,318)                     | 85,026,676        | (15,076,362)                     |
| Oriental Synergy Mining<br>Corporation                     | -                 | 15,151,504               | 15,151,504                      | -                 | 15,151,504                       |
| Oriental Vision Mining<br>Philippines Corporation          | -                 | -                        | -                               | -                 | -                                |
| Platinum Group Metals<br>Corporation                       | 353,578,128       | 342,913,072              | (10,665,056)                    | 346,175,688       | -                                |
| Rio Tuba Nickel Mining Corp.                               | 705,823,026       | 671,445,443              | (34,377,583)                    | 693,289,220       |                                  |
| Sinosteel Phils. H. Y. Mining Corporation                  | 1,031,051         | 587,427                  | (443,624)                       | 1,011,051         | -                                |
| SR Metals, Inc.  | 131,167,955       | 88,005,126               | (43,162,829)                    | 96,909,872        | (38,263,200)                     |
| Taganito Mining Corporation                                | 1,083,529,558     | 1,004,549,651            | (78,979,907)                    | 1,083,498,129     | -                                |
| Wellex Mining Corporation                                  | _                 | _                        | _                               | -                 | -                                |
| Westernshore Nickel<br>Corporation                         | -                 | -                        | -                               | -                 | -                                |
| Zambales Diversified Metals Corporation                    | 2,616,725         | 3,710,604                | 1,093,879                       | 297,058           | 1,093,878                        |
| Nickel Total   | 3,507,954,018     | 3,658,671,607            | 150,717,589                     | 3,535,325,874     | 128,163,379                      |
| Other metallic mining entities                             |                   |                          |                                 |                   |                                  |
| Ore Asia Mining &<br>Development Corporation               | -                 | 2,159,397                | 2,159,397                       | -                 | 2,159,397                        |
| Philippine Mining<br>Development Corporation               | -                 | 1,038,871                | 1,038,871                       | -                 | 1,038,871                        |
| Other metallic mining entities<br>Total                    | _                 | 3,198,268                | 3,198,268                       | -                 | 3,198,268                        |
| Metallic Total   | 6,782,428,934     | 6,348,193,416            | (434,235,518)                   | 6,526,540,183     | 155,130,217                      |
| Non-metallic (Basalt / Limeston                            | e)                |                          |                                 |                   |                                  |
| Concrete Aggregates Corp.                                  | 7,277,334         | -                        | (7,277,334)                     | 3,744,435         | (3,464,682)                      |
| Eagle Cement Corporation                                   | _                 | _                        | -                               | -                 | -                                |
| Holcim Mining and<br>Development Corporation               | -                 | -                        | -                               | -                 | -                                |
| Lafarge Holcim Aggregates, Inc.                            | 21,246,222        | -                        | (21,246,222)                    | -                 | (21,246,222)                     |
| Republic Cement and Building Materials, Inc.               | -                 | 419,111,863              | 419,111,863                     | -                 | 419,111,863                      |
| Non-metallic Total   | 28,523,556        | 419,111,863              | 390,588,307                     | 3,744,435         | 394,400,959                      |
| Oil and Gas  |                   |                          |                                 |                   |                                  |
| Chevron Malampaya LLC                                      | 3,749,114,752     | 3,749,114,752            | -                               | 3,749,114,752     |                                  |
| Cosco Capital, Inc. (formerly Alcorn Gold Resources Corp.) | -                 | -                        | _                               | -                 |                                  |
| Forum Energy Philippines Corp.                             | -                 | -                        | -                               | -                 | -                                |

|                                     | Company<br>amount | Government agency amount | Variance pre-<br>reconciliation | Reconciled amount | Variance post-<br>reconciliation |
|-------------------------------------|-------------------|--------------------------|---------------------------------|-------------------|----------------------------------|
| Galoc Production Company            | 351,538,728       | 351,538,728              | -                               | 351,538,728       | -                                |
| Nido Production Galoc               | 62,036,586        | 26,821,716               | (35,214,870)                    | 26,821,716        | -                                |
| Oriental Petroleum & Minerals Corp. | -                 | -                        | -                               | -                 | -                                |
| PNOC - Exploration<br>Corporation   | 588,802,596       | 588,802,596              | -                               | 588,802,596       | -                                |
| Shell Philippines Exploration B.V.  | 16,291,196,448    | 16,315,103,505           | 23,907,057                      | 16,306,316,139    | -                                |
| The Philodrill Corporation          | -                 | 16,153,700               | 16,153,700                      | -                 | 16,153,700                       |
| Oil and Gas Total                   | 21,042,689,110    | 21,047,534,997           | 4,845,887                       | 21,022,593,931    | 16,153,700                       |
| Grand Total                         | 27,853,641,600    | 27,814,840,276           | (38,801,324)                    | 27,552,878,549    | 565,684,876                      |

# Per revenue stream

Table 116. Overall results for BIR revenue streams per sector

| BIR  | Company amount | Government agency amount | Variance pre-<br>reconciliation | Reconciled amount | Variance post-<br>reconciliation |
|--|----------------|--------------------------|---------------------------------|-------------------|----------------------------------|
| 2015   |                |                          |                                 |                   |                                  |
| Mining   |                |                          |                                 |                   |                                  |
| Chromite   |                |                          |                                 |                   |                                  |
| Corporate income tax                                     | -              | -                        | -                               | -                 | -                                |
| Excise tax on minerals                                   | 811,268        | -                        | (811,268)                       | 811,268           | -                                |
| Withholding<br>tax - Foreign<br>shareholder<br>dividends | -              | -                        | -                               | -                 | -                                |
| Withholding tax -<br>Royalties to claim<br>owners        | -              | -                        | -                               | -                 | -                                |
| Chromite Total   | 811,268        | -                        | (811,268)                       | 811,268           | -                                |
| Copper / Gold / Silver                                   | / Zinc         |                          |                                 |                   |                                  |
| Corporate income tax                                     | 459,191,760    | 448,710,464              | (10,481,296)                    | 449,505,873       | -                                |
| Excise tax on minerals                                   | 955,453,986    | 503,456,145              | (451,997,841)                   | 606,578,252       | (27,754,411)                     |
| Withholding<br>tax - Foreign<br>shareholder<br>dividends | 4,910,562      | 2,206,546                | (2,704,016)                     | 2,206,546         | -                                |
| Withholding tax -<br>Royalties to claim<br>owners        | 54,512,499     | 54,554,999               | 42,500                          | 54,554,999        | -                                |
| Copper / Gold /<br>Silver / Zinc Total                   | 1,474,068,807  | 1,008,928,154            | (465,140,653)                   | 1,112,845,670     | (27,754,411)                     |
| Nickel   |                |                          |                                 |                   |                                  |
| Corporate income tax                                     | 2,198,102,662  | 2,185,300,282            | (12,802,380)                    | 2,216,913,194     | -                                |
| Excise tax on minerals                                   | 717,163,987    | 653,669,623              | (63,494,364)                    | 692,723,538       | 255,768                          |
| Withholding<br>tax - Foreign<br>shareholder<br>dividends | 129,257,100    | 27,000,000               | (102,257,100)                   | 77,127,495        | -                                |

| BIR  | Company amount | Government agency amount | Variance pre-<br>reconciliation | Reconciled amount | Variance post-<br>reconciliation |
|--|----------------|--------------------------|---------------------------------|-------------------|----------------------------------|
| Withholding tax -<br>Royalties to claim<br>owners        | 127,514,847    | 111,055,382              | (16,459,465)                    | 108,207,838       | (33,864,777)                     |
| Nickel Total   | 3,172,038,596  | 2,977,025,287            | (195,013,309)                   | 3,094,972,065     | (33,609,009)                     |
| Other metallic mining                                    | entities       |                          |                                 |                   |                                  |
| Corporate income tax                                     | -              | 17,033,669               | 17,033,669                      | -                 | 17,033,669                       |
| Excise tax on minerals                                   | -              | 4,646,434                | 4,646,434                       | -                 | 4,646,434                        |
| Withholding<br>tax - Foreign<br>shareholder<br>dividends | -              | -                        | -                               | -                 | -                                |
| Withholding tax -<br>Royalties to claim<br>owners        | 4,667          | 4,667                    | -                               | 4,667             | -                                |
| Other metallic<br>mining entities Total                  | 4,667          | 21,684,770               | 21,680,103                      | 4,667             | 21,680,103                       |
| Metallic Total   | 4,646,923,338  | 4,007,638,211            | (639,285,127)                   | 4,208,633,670     | (39,683,317)                     |
| Non-metallic (Basal                                      | t / Limestone) |                          |                                 |                   |                                  |
| Corporate income tax                                     | 237,836,096    | -                        | (237,836,096)                   | 589,088           | (237,247,008)                    |
| Excise tax on minerals                                   | 46,224,703     | -                        | (46,224,703)                    | -                 | (46,224,703)                     |
| Withholding<br>tax - Foreign<br>shareholder<br>dividends | -              | -                        | -                               | -                 | -                                |
| Withholding tax -<br>Royalties to claim<br>owners        | -              | -                        | -                               | -                 | -                                |
| Non-metallic Total                                       | 284,060,799    | -                        | (284,060,799)                   | 589,088           | (283,471,711)                    |
| Oil and Gas  |                |                          |                                 |                   |                                  |
| Corporate income tax                                     | 5,859,458,881  | 5,855,716,899            | (3,741,982)                     | 5,863,268,626     | -                                |
| Withholding tax -<br>Profit remittance to<br>principal   | 1,765,607,243  | 1,739,809,234            | (25,798,009)                    | 1,765,607,243     | -                                |
| Oil and Gas Total  | 7,625,066,124  | 7,595,526,133            | (29,539,991)                    | 7,628,875,869     | -                                |
| Grand Total  | 12,556,050,261 | 11,603,164,344           | (952,885,917)                   | 11,838,098,627    | (323,155,028)                    |

| BIR  | Company amount | Government agency amount | Variance pre-<br>reconciliation | Reconciled amount | Variance post-<br>reconciliation |
|--|----------------|--------------------------|---------------------------------|-------------------|----------------------------------|
| 2016   |                |                          |                                 |                   |                                  |
| Mining   |                |                          |                                 |                   |                                  |
| Chromite   |                |                          |                                 |                   |                                  |
| Corporate income tax                                     | 1,350,024      | 1,350,024                | -                               | 1,350,024         |                                  |
| Excise tax on minerals                                   | 8,410,238      | -                        | (8,410,238)                     | 8,410,238         |                                  |
| Withholding<br>tax - Foreign<br>shareholder<br>dividends | -              | -                        | -                               | -                 |                                  |

| BIR  | Company amount | Government agency amount | Variance pre-<br>reconciliation | Reconciled amount | Variance post-<br>reconciliation |
|--|----------------|--------------------------|---------------------------------|-------------------|----------------------------------|
| Withholding tax -<br>Royalties to claim<br>owners        | -              | -                        | -                               | -                 | -                                |
| Chromite Total   | 9,760,262      | 1,350,024                | (8,410,238)                     | 9,760,262         | -                                |
| Copper / Gold / Silve                                    | er / Zinc      |                          |                                 |                   |                                  |
| Corporate income tax                                     | 867,418,485    | 885,269,879              | 17,851,394                      | 876,430,190       | 8,839,689                        |
| Excise tax on minerals                                   | 1,098,857,368  | 830,951,634              | (267,905,734)                   | 938,874,698       | (3,002,919)                      |
| Withholding<br>tax - Foreign<br>shareholder<br>dividends | 79,439,791     | 35,206,544               | (44,233,247)                    | 35,206,544        | -                                |
| Withholding tax -<br>Royalties to claim<br>owners        | 54,344,726     | 76,569,323               | 22,224,597                      | 40,848,838        | -                                |
| Copper / Gold /<br>Silver / Zinc Total                   | 2,100,060,370  | 1,827,997,380            | (272,062,990)                   | 1,891,360,270     | 5,836,770                        |
| Nickel   |                |                          |                                 |                   |                                  |
| Corporate income tax                                     | 1,477,489,623  | 1,613,805,780            | 136,316,157                     | 1,604,621,495     | 19,907,721                       |
| Excise tax on minerals                                   | 561,714,844    | 590,115,633              | 28,400,789                      | 613,584,701       | 1,927,952                        |
| Withholding<br>tax - Foreign<br>shareholder<br>dividends | 81,053,204     | 14,400,000               | (66,653,204)                    | 59,453,204        | -                                |
| Withholding tax -<br>Royalties to claim<br>owners        | 91,267,754     | 83,433,296               | (7,834,458)                     | 86,927,959        | (47,783,152)                     |
| Nickel Total   | 2,211,525,425  | 2,301,754,709            | 90,229,284                      | 2,364,587,359     | (25,947,479)                     |
| Other metallic mining                                    | entities       |                          |                                 |                   |                                  |
| Corporate income tax                                     | -              | 1,038,871                | 1,038,871                       | -                 | 1,038,871                        |
| Excise tax on minerals                                   | -              | 2,159,397                | 2,159,397                       | -                 | 2,159,397                        |
| Withholding<br>tax - Foreign<br>shareholder<br>dividends | -              | -                        | -                               | -                 | -                                |
| Withholding tax -<br>Royalties to claim<br>owners        | -              | -                        | -                               | -                 | -                                |
| Other metallic mining entities Total                     | -              | 3,198,268                | 3,198,268                       | -                 | 3,198,268                        |
| Metallic Total   | 4,321,346,057  | 4,134,300,381            | (187,045,676)                   | 4,265,707,891     | (16,912,441)                     |
| Non-metallic (Basal                                      | t / Limestone) |                          |                                 |                   |                                  |
| Corporate income tax                                     | 3,524,501      | -                        | (3,524,501)                     | 3,524,501         | -                                |
| Excise tax on minerals                                   | 6,198,968      | -                        | (6,198,968)                     | -                 | (6,198,968)                      |
| Withholding<br>tax - Foreign<br>shareholder<br>dividends | -              | -                        | -                               | -                 | -                                |

| BIR  | Company amount | Government agency amount | Variance pre-<br>reconciliation | Reconciled amount | Variance post-<br>reconciliation |
|--|----------------|--------------------------|---------------------------------|-------------------|----------------------------------|
| Withholding tax -<br>Royalties to claim<br>owners      | -              | -                        | -                               | -                 | -                                |
| Non-metallic Total                                     | 9,723,469      | -                        | (9,723,469)                     | 3,524,501         | (6,198,968)                      |
| Oil and Gas  |                |                          |                                 |                   |                                  |
| Oil and gas  |                |                          |                                 |                   |                                  |
| Corporate income tax                                   | 5,978,583,364  | 5,978,583,364            | -                               | 5,978,583,364     | -                                |
| Withholding tax -<br>Profit remittance to<br>principal | 1,778,486,445  | 1,778,486,445            | -                               | 1,778,486,445     | -                                |
| Oil and Gas Total                                      | 7,757,069,809  | 7,757,069,809            | _                               | 7,757,069,809     | -                                |
| Grand Total  | 12,088,139,335 | 11,891,370,190           | (196,769,145)                   | 12,026,302,201    | (23,111,409)                     |

Table 117. Overall results of BOC revenue streams per sector

| вос                                     | Company amount | Government agency amount | Variance pre-<br>reconciliation | Reconciled amount | Variance post-<br>reconciliation |
|---|----------------|--------------------------|---------------------------------|-------------------|----------------------------------|
| 2015                                    |                |                          |                                 |                   |                                  |
| Metallic                                |                |                          |                                 |                   |                                  |
| Chromite                                |                |                          |                                 |                   |                                  |
| Customs duties                          | -              | =                        | -                               | -                 | -                                |
| VAT on imported materials and equipment | 147,498        | 147,498                  | -                               | 147,498           | -                                |
| Chromite Total                          | 147,498        | 147,498                  | -                               | 147,498           | -                                |
| Copper / Gold / Silver                  | r / Zinc       |                          |                                 |                   |                                  |
| Customs duties                          | 93,242,736     | 74,739,848               | (18,502,888)                    | 69,799,711        | 1,490,265                        |
| VAT on imported materials and equipment | 489,899,234    | 406,078,421              | (83,820,813)                    | 366,136,562       | 10,609,930                       |
| Copper / Gold /<br>Silver / Zinc Total  | 583,141,970    | 480,818,269              | (102,323,701)                   | 435,936,273       | 12,100,195                       |
| Nickel                                  |                |                          |                                 |                   |                                  |
| Customs duties                          | 10,400,831     | 9,530,181                | (870,650)                       | 6,823,580         | (351,915)                        |
| VAT on imported materials and equipment | 74,090,669     | 68,677,295               | (5,413,374)                     | 75,366,045        | 949,456                          |
| Nickel Total                            | 84,491,500     | 78,207,476               | (6,284,024)                     | 82,189,625        | 597,541                          |
| Other metallic mining                   | entities       |                          |                                 |                   |                                  |
| Customs duties                          | -              | 547,073                  | 547,073                         | -                 | 547,073                          |
| VAT on imported materials and equipment | -              | 3,581,902                | 3,581,902                       | -                 | 3,581,902                        |
| Other metallic<br>mining entities Total | -              | 4,128,975                | 4,128,975                       | -                 | 4,128,975                        |
| Metallic Total                          | 667,780,968    | 563,302,218              | (104,478,750)                   | 518,273,396       | 16,826,711                       |
| Non-metallic (Basalt                    | t / Limestone) |                          |                                 |                   |                                  |
| Customs duties                          | 10,003,533     | 10,129,030               | 125,497                         | 8,253,741         | -                                |

| вос   | Company amount | Government agency amount | Variance pre-<br>reconciliation | Reconciled amount | Variance post-<br>reconciliation |  |
|---|----------------|--------------------------|---------------------------------|-------------------|----------------------------------|--|
| VAT on imported<br>materials and<br>equipment | 97,189,338     | 88,833,606               | (8,355,732)                     | 49,260,790        | -                                |  |
| Non-metallic Total                            | 107,192,871    | 98,962,636               | (8,230,235)                     | 57,514,531        | -                                |  |
| Grand Total                                   | 774,973,839    | 662,264,854              | (112,708,985)                   | 575,787,927       | 16,826,711                       |  |
| 2016  |                |                          |                                 |                   |                                  |  |
| Mining  |                |                          |                                 |                   |                                  |  |
| Chromite                                      |                |                          |                                 |                   |                                  |  |
| Customs duties                                | -              | -                        | -                               | -                 | -                                |  |
| VAT on imported<br>materials and<br>equipment | -              | -                        | -                               | -                 | -                                |  |
| Chromite Total                                | -              | -                        | -                               | -                 | -                                |  |
| Copper / Gold / Silver                        | r / Zinc       |                          |                                 |                   |                                  |  |
| Customs duties                                | 157,234,466    | 141,763,154              | (15,471,312)                    | 101,069,104       | 1,941,793                        |  |
| VAT on imported materials and equipment       | 467,948,555    | 392,122,289              | (75,826,266)                    | 437,442,024       | 15,825,312                       |  |
| Copper / Gold /<br>Silver / Zinc Total        | 625,183,021    | 533,885,443              | (91,297,578)                    | 538,511,128       | 17,767,105                       |  |
| Nickel  |                |                          |                                 |                   |                                  |  |
| Customs duties                                | 2,181,111      | 2,949,585                | 768,474                         | 1,935,109         | 871,016                          |  |
| VAT on imported materials and equipment       | 9,910,427      | 34,367,468               | 24,457,041                      | 8,587,130         | 25,114,962                       |  |
| Nickel Total                                  | 12,091,538     | 37,317,053               | 25,225,515                      | 10,522,239        | 25,985,978                       |  |
| Other metallic mining                         |                |                          |                                 |                   |                                  |  |
| Customs duties                                | -              | -                        | -                               | -                 | -                                |  |
| VAT on imported materials and equipment       | -              | -                        | -                               | -                 | -                                |  |
| Other metallic<br>mining Total                | -              | -                        | -                               | -                 | -                                |  |
| Metallic Total                                | 637,274,559    | 571,202,496              | (66,072,063)                    | 549,033,367       | 43,753,083                       |  |
| Non-metallic (Basalt                          | t / Limestone) |                          |                                 |                   |                                  |  |
| Customs duties                                | -              | 58,451,846               | 58,451,846                      | -                 | 58,451,846                       |  |
| VAT on imported<br>materials and<br>equipment | -              | 310,927,387              | 310,927,387                     | -                 | 310,927,387                      |  |
| Non-metallic Total                            | -              | 369,379,233              | 369,379,233                     | -                 | 369,379,233                      |  |
| Grand Total                                   | 637,274,559    | 940,581,729              | 303,307,170                     | 549,033,367       | 413,132,316                      |  |

Table 118. Overall results of MGB revenue streams per sector

| MGB                            | Company amount | Government<br>agency amount | Variance pre-<br>reconciliation | Reconciled amount | Variance post-<br>reconciliation |
|--------------------------------|----------------|-----------------------------|---------------------------------|-------------------|----------------------------------|
| 2015                           |                |                             |                                 |                   |                                  |
| Metallic                       |                |                             |                                 |                   |                                  |
| Chromite                       |                |                             |                                 |                   |                                  |
| Royalty on mineral reservation | 2,190,821      | 2,190,821                   |                                 | - 2,190,8         | 321 -                            |

| MGB                            | Company amount | Government agency amount | Variance pre-<br>reconciliation | Reconciled amount | Variance post-<br>reconciliation |
|--------------------------------|----------------|--------------------------|---------------------------------|-------------------|----------------------------------|
| Copper / Gold / Silve          | r / Zinc       |                          |                                 |                   |                                  |
| Royalty on mineral reservation | -              | -                        | -                               | -                 | -                                |
| Nickel                         |                |                          |                                 |                   |                                  |
| Royalty on mineral reservation | 1,061,087,237  | 1,093,898,722            | 32,811,485                      | 1,042,006,041     | 52,546,757                       |
| Other metallic mining          | ı entities     |                          |                                 |                   |                                  |
| Royalty on mineral reservation | -              | -                        | -                               | -                 | -                                |
| Metallic Total                 | 1,063,278,058  | 1,096,089,543            | 32,811,485                      | 1,044,196,862     | 52,546,757                       |
| Non-metallic (Basal            | t / Limestone) |                          |                                 |                   |                                  |
| Royalty on mineral reservation | -              | -                        | -                               | -                 | -                                |
| Grand Total                    | 1,063,278,058  | 1,096,089,543            | 32,811,485                      | 1,044,196,862     | 52,546,757                       |
| 2016                           |                |                          |                                 |                   |                                  |
| Metallic                       |                |                          |                                 |                   |                                  |
| Chromite                       |                |                          |                                 |                   |                                  |
| Royalty on mineral reservation | 4,203,330      | 4,203,330                | -                               | 4,203,330         | -                                |
| Copper / Gold / Silve          | r / Zinc       |                          |                                 |                   |                                  |
| Royalty on mineral reservation | -              | -                        | -                               | -                 | -                                |
| Nickel                         |                |                          |                                 |                   |                                  |
| Royalty on mineral reservation | 841,982,284    | 1,058,531,848            | 216,549,564                     | 835,787,524       | 191,575,305                      |
| Other metallic mining          | n entities     |                          |                                 |                   |                                  |
| Royalty on mineral reservation | -              | -                        | -                               | -                 | -                                |
| Metallic Total                 | 846,185,614    | 1,062,735,178            | 216,549,564                     | 839,990,854       | 191,575,305                      |
| Non-metallic (Basal            | t / Limestone) |                          |                                 |                   |                                  |
| Royalty on mineral reservation | -              | -                        | -                               | -                 | -                                |
| Grand Total                    | 846,185,614    | 1,062,735,178            | 216,549,564                     | 839,990,854       | 191,575,305                      |

Table 119. Overall results of DOE revenue streams

| DOE  | Company amount | Government agency amount | Variance pre-<br>reconciliation | Reconciled<br>Amount | Variance post-<br>reconciliation |
|--|----------------|--------------------------|---------------------------------|----------------------|----------------------------------|
| 2015   |                |                          |                                 |                      |                                  |
| Oil and gas                                  |                |                          |                                 |                      |                                  |
| Government share from oil and gas production | 13,307,435,336 | 13,273,727,679           | (33,707,657)                    | 13,252,679,561       | 20,710,355                       |
| 2016   |                |                          |                                 |                      |                                  |
| Oil and gas                                  |                |                          |                                 |                      |                                  |
| Government share from oil and gas production | 13,285,619,301 | 13,290,465,188           | 4,845,887                       | 13,265,524,122       | 16,153,700                       |

Table 120. Overall results of LGU revenue streams per sector

| LGU (  | Company amount | Government agency amount | Variance pre-<br>reconciliation | Reconciled amount | Variance post-<br>reconciliation |
|--|----------------|--------------------------|---------------------------------|-------------------|----------------------------------|
| 2015   |                |                          |                                 |                   |                                  |
| Metallic   |                |                          |                                 |                   |                                  |
| Chromite   |                |                          |                                 |                   |                                  |
| Local business tax<br>(paid either in mine<br>site or head office) | 430,095        | 3,806,350                | 3,376,255                       | 430,095           | 3,376,255                        |
| Real property tax - Basic  | 113,998        | 102,831                  | (11,167)                        | 113,998           | -                                |
| Real property tax -<br>Special Education<br>Fund (SEF)             | 113,998        | 102,831                  | (11,167)                        | 113,998           | -                                |
| Chromite Total   | 658,091        | 4,012,012                | 3,353,921                       | 658,091           | 3,376,255                        |
| Copper / Gold / Silver /   | Zinc           |                          |                                 |                   |                                  |
| Local business tax<br>(paid either in mine<br>site or head office) | 177,218,087    | 162,969,586              | (14,248,501)                    | 136,537,421       | (28,066,822)                     |
| Real property tax - Basic  | 43,439,761     | 13,092,673               | (30,347,088)                    | 29,812,691        | (7,486,526)                      |
| Real property tax -<br>Special Education<br>Fund (SEF)             | 26,640,254     | 12,976,292               | (13,663,962)                    | 24,015,549        | (1,172,343)                      |
| Copper / Gold /<br>Silver / Zinc Total                             | 247,298,102    | 189,038,551              | (58,259,551)                    | 190,365,661       | (36,725,691)                     |
| Nickel   |                |                          |                                 |                   |                                  |
| Local business tax<br>(paid either in mine<br>site or head office) | 270,459,686    | 187,433,571              | (83,026,115)                    | 210,743,372       | (11,308,982)                     |
| Real property tax - Basic  | 7,112,701      | 10,399,958               | 3,287,257                       | 5,570,746         | 453,372                          |
| Real property tax -<br>Special Education<br>Fund (SEF)             | 5,434,911      | 10,399,958               | 4,965,047                       | 5,469,481         | 925,410                          |
| Nickel Total   | 283,007,298    | 208,233,487              | (74,773,811)                    | 221,783,599       | (9,930,200)                      |
| Other metallic mining er   | ntities        |                          |                                 |                   |                                  |
| Local business tax<br>(paid either in mine<br>site or head office) | 1,033,995      | 884,280                  | (149,715)                       | 883,280           | -                                |
| Real property tax - Basic  | 377            | -                        | (377)                           | 377               | -                                |
| Real property tax -<br>Special Education<br>Fund (SEF)             | 377            | -                        | (377)                           | 377               | -                                |
| Other metallic<br>mining entities Total                            | 1,034,749      | 884,280                  | (150,469)                       | 884,034           | -                                |
| Metallic Total   | 531,998,240    | 402,168,330              | (129,829,910)                   | 413,691,385       | (43,279,636)                     |
| Non-metallic (Basalt /   | Limestone)     |                          |                                 |                   |                                  |
| Local business tax<br>(paid either in mine<br>site or head office) | 18,632,486     | 8,465,922                | (10,166,564)                    | 8,597,132         | (9,889,010)                      |
| Real property tax - Basic  | 7,452,553      | 5,244,996                | (2,207,557)                     | 3,666,540         | (2,174,196)                      |

| LGU  | Company amount | Government agency amount | Variance pre-<br>reconciliation | Reconciled amount | Variance post-<br>reconciliation |  |
|--|----------------|--------------------------|---------------------------------|-------------------|----------------------------------|--|
| Real property tax -<br>Special Education<br>Fund (SEF)             | 7,452,553      | 5,244,996                | (2,207,557)                     | 3,666,540         | (2,174,196)                      |  |
| Non-metallic Total   | 33,537,592     | 18,955,914               | (14,581,678)                    | 15,930,212        | (14,237,402)                     |  |
| Grand Total  | 565,535,832    | 421,124,244              | (144,411,588)                   | 429,621,597       | (57,517,038)                     |  |
| 2016   |                |                          |                                 |                   |                                  |  |
| Metallic   |                |                          |                                 |                   |                                  |  |
| Chromite   |                |                          |                                 |                   |                                  |  |
| Local business tax (paid either in mine site or head office)       | 183,055        | 285,737                  | 102,682                         | 183,055           | -                                |  |
| Real property tax - Basic  | -              | -                        | -                               | -                 | -                                |  |
| Real property tax -<br>Special Education<br>Fund (SEF)             | -              | -                        | -                               | -                 | -                                |  |
| Chromite Total   | 183,055        | 285,737                  | 102,682                         | 183,055           |                                  |  |
| Copper / Gold / Silver /   | Zinc           |                          |                                 |                   |                                  |  |
| Local business tax<br>(paid either in mine<br>site or head office) | 301,109,116    | 98,650,186               | (202,458,930)                   | 271,079,558       | (5,654,503)                      |  |
| Real property tax - Basic  | 108,299,331    | 107,537,857              | (761,474)                       | 125,508,252       | 2,450,225                        |  |
| Real property tax -<br>Special Education<br>Fund (SEF)             | 87,171,573     | 112,413,584              | 25,242,011                      | 112,103,596       | 3,368,973                        |  |
| Copper / Gold /<br>Silver / Zinc Total                             | 496,580,020    | 318,601,627              | (177,978,393)                   | 508,691,406       | 164,695                          |  |
| Nickel   |                |                          |                                 |                   |                                  |  |
| Local business tax (paid either in mine site or head office)       | 193,339,618    | 182,005,618              | (11,334,000)                    | 187,170,999       | 37,165,275                       |  |
| Real property tax - Basic  | 11,355,999     | 29,457,664               | 18,101,665                      | 10,399,939        | 901,185                          |  |
| Real property tax -<br>Special Education<br>Fund (SEF)             | 9,982,436      | 20,394,993               | 10,412,557                      | 10,084,573        | 1,638,468                        |  |
| Nickel Total   | 214,678,053    | 231,858,275              | 17,180,222                      | 207,655,511       | 39,704,928                       |  |
| Other metallic mining e  | ntities        |                          |                                 |                   |                                  |  |
| Local business tax<br>(paid either in mine<br>site or head office) | -              | -                        | -                               | -                 | -                                |  |
| Real property tax - Basic  | -              | -                        | -                               | -                 | -                                |  |
| Real property tax -<br>Special Education<br>Fund (SEF)             | -              | -                        | -                               | -                 | -                                |  |
| Other metallic<br>mining entities Total                            | -              | -                        | -                               | -                 | -                                |  |
| Metallic Total   | 711,441,128    | 550,745,639              | (160,695,489)                   | 716,529,972       | 39,869,623                       |  |
| Non-metallic (Basalt /   | Limestone)     |                          |                                 |                   |                                  |  |
| Local business tax<br>(paid either in mine<br>site or head office) | 11,127,611     | 10,014,418               | (1,113,193)                     | 219,934           | (825,042)                        |  |

| LGU  | Company amount | Government agency amount | Variance pre-<br>reconciliation | Reconciled amount | Variance post-<br>reconciliation |
|--|----------------|--------------------------|---------------------------------|-------------------|----------------------------------|
| Real property tax - Basic                              | 3,836,238      | 19,859,106               | 16,022,868                      |                   | 16,022,868                       |
| Real property tax -<br>Special Education<br>Fund (SEF) | 3,836,238      | 19,859,106               | 16,022,868                      | ,                 | 16,022,868                       |
| Non-metallic Total                                     | 18,800,087     | 49,732,630               | 30,932,543                      | 219,934           | 31,220,694                       |
| Grand Total  | 730,241,215    | 600,478,269              | (129,762,946)                   | 716,749,906       | 71,090,317                       |

Table 121. Overall results of NCIP revenue streams per sector

| NCIP                   | Company amount | Government agency amount | and the control of th |             | Variance post-<br>reconciliation |
|------------------------|----------------|--------------------------|--|-------------|----------------------------------|
| 2015                   |                |                          |  |             |                                  |
| Metallic               |                |                          |  |             |                                  |
| Chromite               |                |                          |  |             |                                  |
| Royalty for IPs        | -              | -                        | -  | -           | -                                |
| Copper / Gold / Silver | / Zinc         |                          |  |             |                                  |
| Royalty for IPs        | 59,795,570     | 8,250,000                | (51,545,570)   | 26,158,897  | (25,386,673)                     |
| Nickel                 |                |                          |  |             |                                  |
| Royalty for IPs        | 262,185,285    | 29,209,723               | (232,975,562)  | 122,580,621 | (95,739,239)                     |
| Other metallic mining  | entities       |                          |  |             |                                  |
| Royalty for IPs        | -              | -                        | -  | -           | -                                |
| Metallic Total         | 321,980,855    | 37,459,723               | (284,521,132)  | 148,739,518 | (121,125,912)                    |
| Non-metallic (Basalt   | / Limestone    |                          |  |             |                                  |
| Royalty for IPs        | -              | -                        | -  | _           | -                                |
| Grand Total            | 321,980,855    | 37,459,723               | (284,521,132)  | 148,739,518 | (121,125,912)                    |
| 2016                   |                |                          |  |             |                                  |
| Metallic               |                |                          |  |             |                                  |
| Chromite               |                |                          |  |             |                                  |
| Royalty for IPs        |                |                          | <del>-</del>   | _           |                                  |
| Copper / Gold / Silver | / Zinc         |                          |  |             |                                  |
| Royalty for IPs        | 38,504,858     |                          | (38,504,858)   | 38,504,858  |                                  |
| Nickel                 |                |                          |  |             |                                  |
| Royalty for IPs        | 227,676,718    | 29,209,722               | (198,466,996)  | 116,773,241 | (103,155,353)                    |
| Other metallic mining  | entities       |                          |  |             |                                  |
| Royalty for IPs        | -              | -                        | _  | _           | -                                |
| Metallic Total         | 266,181,576    | 29,209,722               | (236,971,854)  | 155,278,099 | (103,155,353)                    |
| Non-metallic (Basalt   | / Limestone)   |                          |  |             |                                  |
| Royalty for IPs        |                |                          |  |             |                                  |
| Grand Total            | 266,181,576    | 29,209,722               | (236,971,854)  | 155,278,099 | (103,155,353)                    |

For 2015 and 2016, DOE registered 0.16% and 0.12% of unexplained variances to total government reported amounts, respectively, followed by the BOC and BIR at 3% in 2015 and BIR and LGU at 0.20% and 12%, respectively, in 2016. For BIR and BOC, the minimal unexplained variances are primarily attributed to the centralization of reporting to national offices owing that most mining and oil and gas companies are considered large taxpayers, hence did not require significant level of coordination with their regional or branch offices. For DOE, the said government agency only monitors few on-going oil and gas projects as compared to MGB that oversees a number of large metallic and non-metallic mining companies.

The positive result of LGU reconciliation for 2016 is attributable to the implementation of ENRDMT as discussed in Section I, *The legal framework*, of Chapter 1 of this Report, and likewise stemming from recommendation by PH-EITI.

Consistent for 2015 and 2016, NCIP registered the highest percentage of unexplained variances to total government reported amounts at 323% and 353% for each year, respectively. Table 122 presents the details of unreconciled other taxes of NCIP for 2015 and 2016.

Table 122. NCIP unreconciled revenue stream

| Entity   | 2015          | % to<br>government<br>amount | 2016          | % to<br>government<br>amount |
|--|---------------|------------------------------|---------------|------------------------------|
| Royalty for IPs                                    |               |                              |               |                              |
| Metallic   |               |                              |               |                              |
| Copper / Gold / Silver / Zinc                      |               |                              |               |                              |
| Apex Mining Company, Inc.                          | 410,394       | 1%                           | -             | -                            |
| Philex Mining Corporation                          | (25,797,067)  | -69%                         | -             | -                            |
| Nickel   |               |                              |               |                              |
| Agata Mining Ventures Inc.                         | (3,603,876)   | -10%                         | (26,672,378)  | -91%                         |
| Berong Nickel Corp.                                | (30,624,251)  | -82%                         | -             | -                            |
| Carrascal Nickel Corporation                       | (38,424,592)  | -103%                        | (19,112,420)  | -65%                         |
| SR Metals, Inc.                                    | -             | -                            | (38,263,200)  | -131%                        |
| Marcventures Mining and<br>Development Corporation | (23,086,520)  | -62%                         | (19,107,355)  | -65%                         |
| Metallic Total                                     | (121,125,912) | -323%                        | (103,155,353) | -353%                        |

As discussed in this section, the NCIP is tasked only to monitor royalties for IPs, not to collect on their behalf. Thus, royalty for IPs is considered as 'other taxes' and not a revenue stream of the government.

Resulting unexplained variances are due to the lack of supporting documents for the amounts disclosed in the templates of participating companies. For 2015, significant unexplained variances pertain to unvalidated royalty for IPs disclosed by Carrascal Nickel Corporation (PH₱38m), Berong Nickel Corp. (PH₱31m), Philex Mining Corporation (PH₱26m), and Marcventures Mining and Development Corporation (PH₱23m). For 2016, significant unexplained variances pertain to unvalidated royalty for IPs disclosed by SR Metals, Inc. (PH₱38m), Agata Mining Ventures, Inc. (PH₱27m), Carrascal Nickel Corporation (PH₱19m), and Marcventures Mining and Development Corporation (PH₱19m). Had it been that supporting documents were provided by the said companies and validated, variance post-reconciliation would have been reduced to PH₱3m or 9% and PH₱0 (0%) in 2015 and 2016, respectively. Further, NCIP reported significantly lower royalty for IPs compared to the total company amount due to the unavailability of information at the central office. Continuous communication has been maintained with the Ancestral Domains Department to obtain said data, but unfortunately have not been furnished as of report date. Refer to Section VIII, *Discrepancies*, of this chapter for findings on variances.

It is also worth noting that despite posting a low percentage to total reported amounts in 2015 and 2016, the unexplained variance of BIR amounting to PH₱323m in 2015 and PH₱23m in 2016, respectively, remains to be the significant portion of the total variance post-reconciliation. Table 123 presents the details of unreconciled revenue streams of BIR for 2015 and 2016.

PH-EITI Report

211

Table 123. BIR unreconciled revenue streams

| Entity   | Corporate income tax | Excise tax on minerals | Withholding<br>taxes | Total         | % to<br>government<br>amount | Remarks |
|--|----------------------|------------------------|----------------------|---------------|------------------------------|---------|
| 2015   |                      |                        |                      |               |                              |         |
| Metallic   |                      |                        |                      |               | 1                            |         |
| Copper / Gold / Silver / Zinc                      |                      |                        |                      |               | ,                            |         |
| Apex Mining Company, Inc.                          | -                    | (3,357,219)            | -                    | (3,357,219)   | -0.03%                       | В       |
| Carmen Copper Corporation                          | -                    | (24,397,192)           | -                    | (24,397,192)  | -0.21%                       | В       |
| Nickel   |                      |                        |                      |               |                              |         |
| Agata Mining Ventures Inc.                         | -                    | -                      | (730,775)            | (730,775)     | -0.01%                       | В       |
| Berong Nickel Corp.                                | -                    | -                      | (30,624,251)         | (30,624,251)  | -0.26%                       | В       |
| Libjo Mining Corporation                           | -                    | 255,768                | (2,509,751)          | (2,253,983)   | -0.02%                       | В       |
| Other metallic mining entities                     |                      |                        |                      |               |                              |         |
| Ore Asia Mining & Development Corporation          | 1,285,397            | 4,646,434              | -                    | 5,931,831     | 0.05%                        | С       |
| Philippine Mining Development<br>Corporation       | 15,748,272           | -                      | -                    | 15,748,272    | 0.14%                        | С       |
| Metallic Total                                     | 17,033,669           | (22,852,209)           | (33,864,777)         | (39,683,317)  | -0.34%                       |         |
| Non-metallic (Basalt / Limestone)                  |                      |                        |                      |               |                              |         |
| Lafarge Holcim Aggregates, Inc.                    | (120,997,401)        | (35,125,608)           | -                    | (156,123,009) | -1.35%                       | Α       |
| Solid Cement Corp.                                 | (116,249,607)        | (11,099,095)           | -                    | (127,348,702) | -1.10%                       | А       |
| Non-metallic Total                                 | (237,247,008)        | (46,224,703)           | -                    | (283,471,711) | -2.44%                       |         |
| Grand Total  | (220,213,339)        | (69,076,912)           | (33,864,777)         | (323,155,028) | -3%                          |         |
| 2016   |                      |                        |                      |               |                              |         |
| Metallic   |                      |                        |                      |               |                              |         |
| Copper / Gold / Silver / Zinc                      |                      |                        |                      |               |                              |         |
| Apex Mining Company, Inc.                          | -                    | (3,119,298)            | -                    | (3,119,298)   | -0.03%                       | В       |
| Benguet Corporation - Acupan                       | 8,839,689            | 116,379                | -                    | 8,956,068     | 0.08%                        | С       |
| Nickel   |                      |                        |                      |               |                              |         |
| CTP Construction and Mining<br>Corporation - Adlay | 19,907,721           | -                      | -                    | 19,907,721    | 0.18%                        | С       |
| Libjo Mining Corporation                           | -                    | -                      | (47,783,152)         | (47,783,152)  | -0.42%                       | В       |
| Zambales Diversified Metals<br>Corporation         | -                    | 1,927,952              | -                    | 1,927,952     | 0.02%                        | В       |
| Other metallic mining entities                     |                      |                        |                      |               |                              |         |
| Ore Asia Mining & Development Corporation          | -                    | 2,159,397              | -                    | 2,159,397     | 0.02%                        | С       |
| Philippine Mining Development<br>Corporation       | 1,038,871            | -                      | -                    | 1,038,871     | 0.01%                        | С       |
| Metallic Total                                     | 29,786,281           | 1,084,430              | (47,783,152)         | (16,912,441)  | -0.14%                       |         |
| Non-metallic (Basalt / Limestone)                  |                      |                        |                      |               |                              |         |
| Lafarge Holcim Aggregates, Inc.                    | -                    | (6,198,968)            | -                    | (6,198,968)   | -0.05%                       | Α       |
| Non-metallic Total                                 |                      |                        |                      |               |                              |         |
| Grand Total  | 29,795,567           | (5,114,538)            | (47,783,152)         | (23,102,123)  | -0.19%                       |         |

A- No waiver submitted B- Absence of supporting schedules and documents C - No reporting templates

Main contributor to the BIR variance post-reconciliation in 2015 is corporate income tax at 1.90%, followed by excise tax on minerals at 0.60%, and withholding taxes at 0.29%. For 2016, variance post-reconciliation consists of withholding taxes at -0.40%, corporate income tax at 0.25%, and excise tax on minerals at -0.04%. The variance related to the corporate income tax mainly pertains to non-metallic participating entities who did not submit waivers resulting to unavailability of BIR

data. The variance on excise tax on minerals required additional supporting schedules and documents which were not provided before the reconciliation cut-off date of 11 December 2017. Had the waivers and supporting schedules and documents been received before the cut-off date, the variance post-reconciliation would have been 2.4% and 0.05% higher in 2015 and 2016, respectively. This has been a recurring observation and common cause of variance. In response, the MSG has advocated for the submission of reporting templates as mandated by the law. As mentioned in Chapter 1, there are already pending bills being deliberated by Congress on this initiative including the issuance of DAO 2017-07 by the DENR on 10 March 2017 that require compliance with EITI requirements.

Table 124. Percentage contribution of each agency to reported total collections or receipts

|             | Reconciled<br>-Metallic | Reconciled-<br>Non-metallic | Reconciled -<br>Oil and Gas | Grand Total    | %    |
|-------------|-------------------------|-----------------------------|-----------------------------|----------------|------|
| 2015        |                         |                             |                             |                |      |
| BIR         | 4,208,633,670           | 589,088                     | 7,628,875,869               | 11,838,098,627 | 43%  |
| BOC         | 518,273,396             | 57,514,531                  |                             | 575,787,927    | 2%   |
| DOE         |                         |                             | 13,252,679,561              | 13,252,679,561 | 49%  |
| LGU         | 413,691,385             | 15,930,212                  |                             | 429,621,597    | 2%   |
| MGB         | 1,044,196,862           | -                           |                             | 1,044,196,862  | 4%   |
| NCIP        | 148,739,518             | -                           |                             | 148,739,518    | 1%   |
| Grand Total | 6,333,534,831           | 74,033,831                  | 20,881,555,430              | 27,289,124,092 | 100% |
| 2016        |                         |                             |                             |                |      |
| BIR         | 4,265,707,891           | 3,524,501                   | 7,757,069,809               | 12,026,302,201 | 44%  |
| BOC         | 549,033,367             | -                           |                             | 549,033,367    | 2%   |
| DOE         |                         |                             | 13,265,524,122              | 13,265,524,122 | 48%  |
| LGU         | 716,529,972             | 219,934                     |                             | 716,749,906    | 3%   |
| MGB         | 839,990,854             | -                           |                             | 839,990,854    | 3%   |
| NCIP        | 155,278,099             | -                           |                             | 155,278,099    | 1%   |
| Grand Total | 6,526,540,183           | 3,744,435                   | 21,022,593,931              | 27,552,878,549 |      |

### Major collecting agents

Table 125. Total revenue streams and other taxes per mineral sector

|       | Chromite  | Copper /<br>Gold /<br>Silver / Zinc | Nickel        | Other<br>metallic<br>mining<br>entities | Non-<br>metallic | Oil and gas    | Grand Total    |
|-------|-----------|-------------------------------------|---------------|---|------------------|----------------|----------------|
| 2015  |           |                                     |               |   |                  |                |                |
| BIR   | 811,268   | 1,112,845,670                       | 3,094,972,065 | 4,667                                   | 589,088          | 7,628,875,869  | 11,838,098,627 |
| BOC   | 147,498   | 435,936,273                         | 82,189,625    | -                                       | 57,514,531       | -              | 575,787,927    |
| DOE   | -         | -                                   | -             | -                                       | -                | 13,252,679,561 | 13,252,679,561 |
| LGU   | 658,091   | 190,365,661                         | 221,783,599   | 884,034                                 | 15,930,212       | -              | 429,621,597    |
| MGB   | 2,190,821 | -                                   | 1,042,006,041 | -                                       | -                |                | 1,044,196,862  |
| NCIP  | _         | 26,158,897                          | 122,580,621   |   |                  | -              | 148,739,518    |
| Total | 3,807,678 | 1,765,306,501                       | 4,563,531,951 | 888,701                                 | 74,033,831       | 20,881,555,430 | 27,289,124,092 |
| 2016  |           |                                     |               |   |                  |                |                |
| BIR   | 9,760,262 | 1,891,360,270                       | 2,364,587,359 | -                                       | 3,524,501        | 7,757,069,809  | 12,026,302,201 |
| BOC   | -         | 538,511,128                         | 10,522,239    | -                                       | -                |                | 549,033,367    |
| DOE   | <u> </u>  |                                     |               |   |                  | 13,265,524,122 | 13,265,524,122 |
| LGU   | 183,055   | 508,691,406                         | 207,655,511   | -                                       | 219,934          |                | 716,749,906    |
| MGB   | 4,203,330 | -                                   | 835,787,524   | -                                       | -                |                | 839,990,854    |

PH-EITI Report

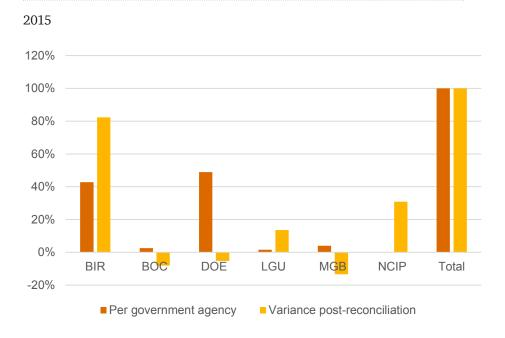
213

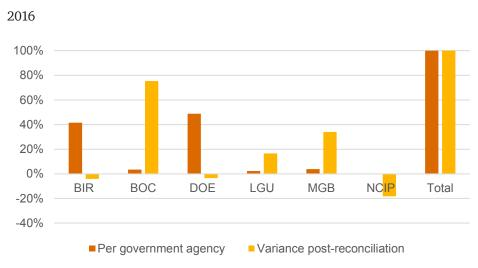
|       | Chromite   | Copper /<br>Gold /<br>Silver / Zinc | Nickel        | Other<br>metallic<br>mining<br>entities | Non-<br>metallic | Oil and gas    | Grand Total    |
|-------|------------|-------------------------------------|---------------|---|------------------|----------------|----------------|
| NCIP  | -          | 38,504,858                          | 116,773,241   | -                                       | -                |                | 155,278,099    |
| Total | 14,146,647 | 2,977,067,662                       | 3,535,325,874 | -                                       | 3,744,435        | 21,022,593,931 | 27,552,878,549 |

Similar to 2014, payments to the DOE and BIR are the most significant revenue streams, which account for approximately 92% or PH₱25bn and 91% or PH₱25bn in 2015 and 2016 (2014 - 94% or PH₱50bn), respectively, of total reconciled revenue streams and other payments, and represent 21% and 24% in 2015 and 2016, respectively, of reported sales of participating companies in (2014 - 29%). This observation was not expected to change this Report in the absence of any amendments to the fiscal regimes of both sectors. Consistently, revenue streams attributed to the said agencies in 2015 and 2016 are composed of government share in oil and gas operations (53% and 54%), corporate income tax (34% and 32%), withholding taxes (8%), and excise tax on minerals (5% and 6%).

# The four PH-EITI reports: In Hindsight

Figure 33. Percentage of unexplained variances to total reported collections or receipts



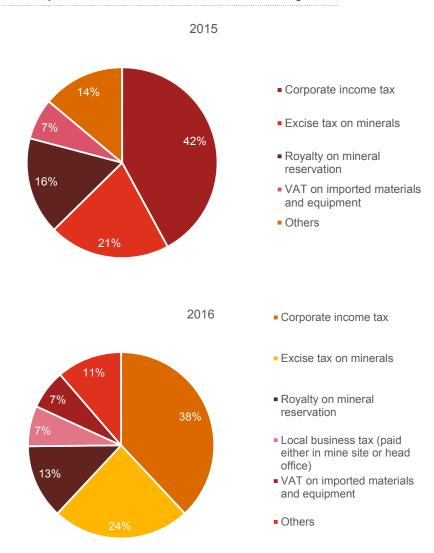


From the graphs presented for 2015 above, BIR and NCIP recorded the highest percentage of unreconciled variances with differences of PH₱323m or 82% and PH₱121m or 31% of total unreconciled variances, respectively (2014 - PH₱56.6m or 17.6% and PH₱117.1m or 38.6%, respectively). In 2016, BOC, MGB, and NCIP contributed PH₱424m or 75%, PH₱191m or 34%, and -PH₱103m or -18% to total unreconciled variances, respectively. As discussed in the 'Final output preview' subsection, the variance for BIR is mainly attributable to unreconciled corporate income tax disclosed by non-metallic companies without waivers in 2015. Note that this is only the pilot year for non-metallic companies. For NCIP, BOC, and MGB, the nature of the variance is consistent with the previous PH-EITI reports and is mainly driven by lack of supporting schedules and documents to validate reported tax collections.

In this year's PH EITI report, results of improvements and initiatives started by LGU in prior years were realized and is more evident in the 2016 reconciliation wherein the reported LGU reconciled amount increased from PHP452m in 2014 to PHP626m in 2016. These improvements and initiatives were spearheaded by the Bureau of Local Government Finance (BLGF) and included close monitoring and coordination activities and introduction of the ENRDMT to permit separate disclosure and presentation of receipts from extractive industries for expedient and accurate submissions. With ENRDMT only implemented starting September 2016, LGUs disclosed receipts from extractive industries in 2015 only amounted to only PHP425m, which approximates that of 2014.

#### Significant revenue streams per sector

Figure 34: Proportion of revenue streams for the metallic mining sector



PH-EITI Report

215

Reconciled BIR revenue streams of the mining sector for 2015 and 2016 amounted to PH₱4.2bn and PH₱4.3bn (2014 - PH₱7.5bn), respectively, with corporate income tax and excise tax on minerals as the main contributors with reported receipts of PH₱2.7bn in 2015 and PH₱2.5bn in 2016 and PH₱1.3bn in 2015 and PH₱1.6bn in 2016, respectively, or 63% and 62% of the total payments received in 2015 and 2016, respectively. The drop in the BIR revenue streams relative to the decrease in sales and production of the metallic mining sector as earlier noted in this section contributed to the overall decline of revenue streams and other taxes. Corporate income tax is calculated and paid based on taxable income which is directly related to a company's level of sales. On the other hand, excise tax on minerals is computed based on gross output. Despite the noted decline, significant portion of the reconciled BIR revenue streams remains to be the nickel operators contributing PH₱3bn or 74% and PH₱2.4bn or 55% of total BIR collections in 2015 and 2016, respectively. These include BIR payments of Rio Tuba Nickel Mining Corp. (2015 - PH₱755m; 2016 - PH₱612m), Taganito Mining Corporation (2015 - PH₱743m; 2016 - PH₱727m), Berong Nickel Corp. (2015 - PH₱480m; 2016 - PH₱168m), and Cagdianao Mining Corporation (2015 - PH₱315m; 2016 - PH₱236m).

Another factor in 2015 that contributed to the overall decline of revenue streams and other taxes pertains to the royalty on mineral reservation which decreased to PHP1bn and PHP0.8bn in 2015 and 2016, respectively, from PHP2bn in 2014. The decrease was again driven by nickel operators making up almost 100% of mines in government-declared mineral reservation areas in Zambales, Surigao del Norte, Surigao del Sur, and Dinagat Islands. The royalty on mineral reservation represents 5% of the market value of the total gross output produced.

Metallic mining sector for the fourth PH-EITI report is represented by a total of 16 Nickel operators, nine (9) miners of gold, copper, silver, or zinc (collectively referred to as non-nickel), two (2) chromite producers, and one (1) other metallic mining company. Refer to Table 125 for the distribution of revenue streams paid by metallic mining sector to the different government agencies.

The following additional information may be considered for better appreciation of reported payments by participating mining companies:

- As discussed earlier, there were six (6) metallic mining companies under ITH that did not report corporate income tax payments in accordance with their registration with the BOI. There were no similar fiscal incentives seen in the oil and gas sector. Additionally, no other ITH incentive was awarded in 2015 and 2016.
- Among the 28 metallic mining companies, OceanaGold and FCF Minerals (started commercial operations in 2016) are under the FTAA regime, but still did not report any revenue stream in the form of AGS as discussed in Section I, *The legal framework*, of Chapter 1, which is only due after the recovery period (i.e., at least five years from start of commercial operations).

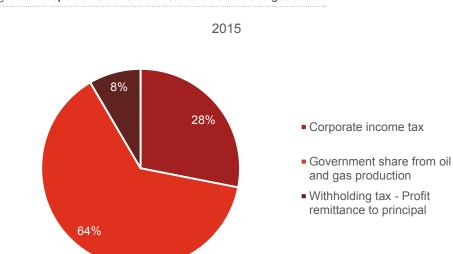
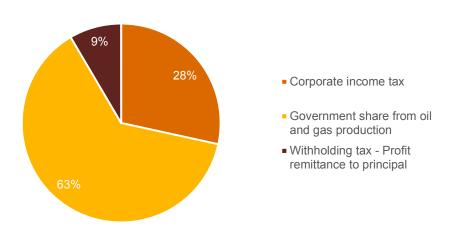


Figure 35. Proportion of revenue streams for the oil and gas sector



Similar to 2014, government share and corporate income tax were the highest contributors with 92% and 91% share in total revenue streams for the oil and gas sector in 2015 and 2016, respectively. Same with the results of metallic mining reconciliation, total revenue streams for the oil and gas sector suffered a drop due to low market prices and decline in production.

# Non-metallic mining in its pilot year of inclusion in the PH-EITI report

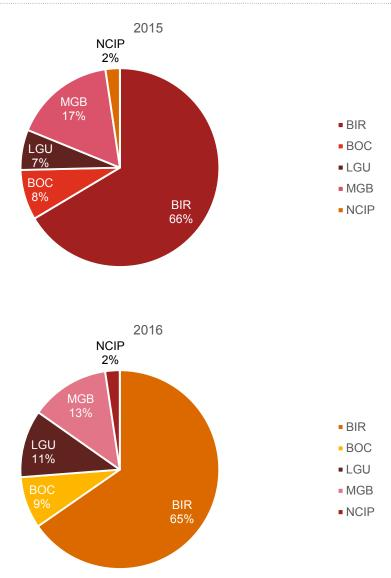
Table 126. Results of reconciliation of targeted non-metallic mining companies

| Non-metallic | Company amount | Government agency amount | Variance pre-<br>reconciliation | Reconciled amount | Variance post-<br>reconciliation |
|--------------|----------------|--------------------------|---------------------------------|-------------------|----------------------------------|
| 2015         |                |                          |                                 |                   |                                  |
| BIR          | 284,060,799    | -                        | (284,060,799)                   | 589,088           | (283,471,711)                    |
| BOC          | 107,192,871    | 98,962,636               | (8,230,235)                     | 57,514,531        | -                                |
| LGU          | 33,537,592     | 18,955,914               | (14,581,678)                    | 15,930,212        | (14,237,402)                     |
| MGB          | -              | -                        | -                               | -                 | -                                |
| NCIP         | -              | -                        | -                               | -                 | =                                |
| Total        | 424,791,262    | 117,918,550              | (306,872,712)                   | 74,033,831        | (297,709,113)                    |
| 2016         |                |                          |                                 |                   |                                  |
| BIR          | 9,723,469      | -                        | (9,723,469)                     | 3,524,501         | (6,198,968)                      |
| BOC          | -              | 369,379,233              | 369,379,233                     | -                 | 369,379,233                      |
| LGU          | 18,800,087     | 49,732,630               | 30,932,543                      | 219,934           | 31,220,694                       |
| MGB          | -              | -                        | -                               | -                 | -                                |
| NCIP         | -              | -                        | -                               | -                 | -                                |
| Total        | 28,523,556     | 419,111,863              | 390,588,307                     | 3,744,435         | 394,400,959                      |

In the first year of inclusion of the non-metallic sector in the Fourth PH-EITI report, total reconciled revenue streams amounted to PHP74m and PHP3.8m or 17% and 13% of company reported amounts in 2015 and 2016, respectively. These are attributable to the low response rate, delays in submission of reporting templates and supporting documents, and confidentiality restrictions. The overall results of reconciliation procedures over the five (5) targeted non-metallic projects were largely driven by the birth pains of their initial inclusion. Please refer to Table 105 for the list of participating non-metallic companies and Table 110 for their BIR waiver submissions.

# Distribution per region

Figure 36. Comparison of LGU collections to other national agencies in the metallic mining sector



For 2015 and 2016, PH₱430m and PH₱717m, respectively, (2014 - PH₱320.8m) were directly remitted to LGUs as hosts of the mining projects, respectively. This was in addition to the LGU's Share in national wealth as distributed by the DBM, which is discussed in Section IV, *LGU* in focus, of this chapter. These allocations, however, may not necessarily have come from reported sales of participating companies in 2015 and 2016 given the amount of time from actual collection to distribution as discussed in Section III, *Revenue allocations*, of Chapter 1.

Figure 35: Distribution of LGU receipts from the mining sector

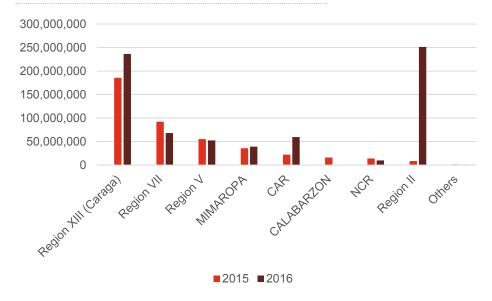


Table 127. Actual LGU receipts from participating mining companies per region

| Region               | 2015        | 2016        |
|----------------------|-------------|-------------|
| CAR                  | 21,867,988  | 59,353,202  |
| NCR                  | 13,873,437  | 9,676,374   |
| Region I             | 359,140     | 443,871     |
| Region II            | 8,464,245   | 251,302,187 |
| Region III           | 1,175       | 650         |
| CALABARZON           | 15,930,212  | 219,934     |
| MIMAROPA             | 35,483,689  | 38,997,702  |
| Region V             | 54,973,229  | 52,308,116  |
| Region VII           | 92,143,834  | 67,992,238  |
| Region VIII          | 925,190     | -           |
| Region XIII (Caraga) | 185,599,458 | 236,455,632 |
| Total                | 429,621,597 | 716,749,906 |

Of the total LGU receipts, Region XIII (Caraga), which hosts the most number of mines, continued to receive highest payment of local taxes at PH₱186m or almost 43% of total in 2015 (2014 - PH₱74m or 23%). The more significant contributors of local taxes in Region XIII (Caraga) in 2015 pertain to Taganito Mining Corporation (PH₱64m), SR Metals, Inc. (PH₱41m), Hinatuan Mining Corporation (PH₱35m), and Cagdianao Mining Corporation (PH₱28m).

In 2016, Region II reconciled the highest payment of local taxes at PH₱251m or 35% of the total collections. This is attributable to local business taxes paid by OceanaGold Philippines, Inc. (OGPI) to the municipalities of Cabarroguis, Kasibu, and Nagtipunan of PH₱162m following the end of OGPI's BOI exemption to pay such taxes on 15 December 2015. Further, OGPI paid a total of PH₱66.8m in real property taxes which contributed to the significant collection of Region II. In 2015, real property taxes of OGPI were held under escrow due to the dispute of claiming LGUs. The remaining portion of local taxes of Region II pertains to real property taxes of FCF Minerals Corporation, which started commercial operations in 2016.

#### Mandatory social and environmental expenditures

As in the previous PH-EITI reports, participating mining companies disclosed information on mandatory expenditures and funds that are mainly aimed to promote social development of host and neighboring communities and environmental protection and rehabilitation. Mandatory expenditures include Annual Environmental Protection and Enhancement Program (AEPEP), Annual Social Development Management Program (ASDMP), Annual Safety and Health Program, and Monitoring Trust Fund expenditures, which are discussed in detail under Section IV, *Social and environmental spending*, of Chapter 1.

Mandatory expenditures are not remitted to agencies and do not form part of government coffers, but are primarily incurred for the benefit of host communities and protection and preservation of impacted areas. These payments were also subjected to similar reconciliation procedures applied to other revenue streams, including inspection of supporting documents and discussions with management for variances noted.

The results of the reconciliation process for these payments are as follows:

Table 128. Summary of results for social and environmental expenditures

|   | Company<br>amount | Government agency amount | Variance pre-<br>reconciliation | Reconciled amount | Variance post-<br>reconciliation |
|---|-------------------|--------------------------|---------------------------------|-------------------|----------------------------------|
| 2015  |                   |                          |                                 |                   |                                  |
| Annual EPEP   | 1,977,496,175     | 1,150,506,331            | (826,989,844)                   | 1,209,218,781     | (384,711,850)                    |
| Environmental<br>Trust Fund - Actual<br>expenditure                                     | 2,400             | 2,081,405                | 2,079,005                       | -                 | 2,079,005                        |
| Final Mine<br>Rehabilitation and/<br>or Decommissioning<br>Fund - Actual<br>expenditure | 100               | -                        | (100)                           | 100               | -                                |
| Mine Wastes and<br>Tailing fees   | -                 | -                        | -                               | -                 | -                                |
| Monitoring Trust<br>Fund - Actual<br>expenditure  | 5,776,497         | 12,574,130               | 6,797,633                       | 2,462,516         | 9,260,149                        |
| Rehabilitation Cash Fund - Actual expenditure   | 60,942,924        | -                        | (60,942,924)                    | 57,518,571        | (3,424,353)                      |
| Safety and Health<br>Programs   | 197,047,555       | 115,387,996              | (81,659,559)                    | 32,926,457        | (65,485,306)                     |
| Annual SDMP   |                   |                          |                                 |                   |                                  |
| Social Development<br>and Management<br>(host and<br>neighboring<br>communities)        | 642,937,602       | 321,212,164              | (321,725,438)                   | 446,726,900       | (170,612,101)                    |
| Information,<br>Education and<br>Communication<br>(IEC)                                 | 106,796,312       | 66,027,334               | (40,768,978)                    | 77,360,613        | (28,806,200)                     |
| Mining Technology<br>and Geosciences<br>advancement                                     | 73,568,071        | 51,718,406               | (21,849,665)                    | 48,715,114        | (9,468,809)                      |

|  | Company<br>amount | Government agency amount | Variance pre-<br>reconciliation | Reconciled amount | Variance post-<br>reconciliation |
|--|-------------------|--------------------------|---------------------------------|-------------------|----------------------------------|
| Subtotal   | 823,301,985       | 438,957,904              | -384,344,081                    | 572,802,627       | -208,887,110                     |
| <b>Grand Total</b>   | 3,064,567,636     | 1,719,507,766            | (1,345,059,870)                 | 1,874,929,052     | (651,169,465)                    |
| 2016   |                   |                          |                                 |                   |                                  |
| Annual EPEP  | 2,060,407,720     | 1,574,186,642            | (198,030,857)                   | 1,862,376,863     | (39,784,297)                     |
| Environmental<br>Trust Fund - Actual<br>expenditure                              | 1,600             | -                        | (1,600)                         | -                 | (1,600)                          |
| Final Mine Rehabilitation and/ or Decommissioning Fund - Actual expenditure      | -                 | -                        | -                               | -                 | -                                |
| Mine Wastes and<br>Tailing fees  | 85,420,846        | -                        | (2,510,708)                     | 82,910,138        | (2,510,708)                      |
| Monitoring Trust<br>Fund - Actual<br>expenditure                                 | 3,569,237         | 2,288,987                | (2,436,756)                     | 1,132,481         | (196,217)                        |
| Rehabilitation<br>Cash Fund - Actual<br>expenditure                              | 78,559,674        | 77,631,731               | (74,336,517)                    | 4,223,157         | 2,159,145                        |
| Safety and Health<br>Programs  | 163,094,167       | 39,601,869               | (97,180,840)                    | 65,913,327        | (104,471,157)                    |
| Annual SDMP  |                   |                          |                                 |                   |                                  |
| Social Development<br>and Management<br>(host and<br>neighboring<br>communities) | 759,812,117       | 283,095,077              | (487,818,302)                   | 271,993,815       | (372,051,771)                    |
| Information,<br>Education and<br>Communication<br>(IEC)                          | 168,703,354       | 82,580,911               | (97,551,382)                    | 71,151,972        | (62,163,383)                     |
| Mining Technology<br>and Geosciences<br>advancement                              | 93,981,627        | 50,607,401               | (50,775,862)                    | 43,205,765        | (32,830,337)                     |
| Subtotal   | 1,022,497,098     | 416,283,389              | -636,145,546                    | 386,351,552       | -467,045,491                     |
| Grand Total  | 3,413,550,342     | 2,109,992,618            | (1,010,642,824)                 | 2,402,907,518     | (611,850,325)                    |

Total reconciled mandatory expenditures of participating mining companies, amounted to PH₱1.9bn and PH₱2.4bn in 2015 and 2016, respectively, (2014 – PH₱3.0bn), which is 29.4% and 37% of reconciled mining revenue streams in 2015 and 2016, respectively, (2014 – 28.5%). Initial comparison of disclosures made by MGB and participating mining companies presented a negative variance of PH₱1.3bn and PH₱1.0bn of reported expenditures by MGB in 2015 and 2016, respectively (2014 - PH₱192.4m). After the conduct of reconciliation procedures, total discrepancy resulted into a negative amount of PH₱651.2m and PH₱611.8m in 2015 and 2016, respectively, (2014 - PH₱23.1m) or only 10% and 9% of reconciled mining revenue amount in 2015 and 2016, respectively (2014 - 1.9%).

**Environmental protection.** Of the total mandatory expenditures incurred by participating mining companies, 64% or PH₱1.2bn and 78% PH₱1.9bn in 2015 and 2016, respectively, pertain to environmental protection and rehabilitation such as reforestation based on reported EPEP and disbursements from the Monitoring Trust Fund. Top miners are Philex, Carmen Copper, Taganito Mining, and Platinum Group Metals.

**Social development.** Total expenditures on social development amounted to PH₱573m or 31% and PH₱386m or 16% of total mandatory expenditures reported by the participating entities in 2015 and 2016, respectively. These represent activities undertaken as part of participating companies' SDMP, which must be equivalent to 1.5% of operating expenses as mandated by existing regulations. Any difference between required and actual expenditures in a given year may be carried forward to the succeeding period as long as it is within the five year program approved by the MGB. Consistent with the prior report, top miners are OceanaGold, Philex, Filminera, and Carmen Copper.

Similar to movement of revenue streams from 2014 to 2016, total social and environmental expenditures decreased since these are primarily based on operating expenditures. The rate of decrease, however, is lower compared to revenue streams that are based on sales such as excise taxes and business taxes, which may indicate that mining companies reported production costs that did not fluctuate in the same proportion as sales; hence may have resulted in decreasing margins. Correspondingly, the amount expended for social development and environmental protection did not materially decrease from 2014 to 2016 compared to revenue streams.

# III. Reconciliation results overview

Table 129. Summary of reconciliation results per industry and government agency

| 2015           | Per Participating<br>Company | Per Government<br>Agency | Variance Pre-<br>reconciliation | Reconciled Amount | Variance post-<br>reconciliation |
|----------------|------------------------------|--------------------------|---------------------------------|-------------------|----------------------------------|
| Metallic       |                              |                          |                                 |                   |                                  |
| Chromite       |                              |                          |                                 |                   |                                  |
| BIR            | 811,268                      | -                        | (811,268)                       | 811,268           | -                                |
| вос            | 147,498                      | 147,498                  | -                               | 147,498           | -                                |
| LGU            | 658,091                      | 4,012,012                | 3,353,921                       | 658,091           | 3,376,255                        |
| MGB            | 2,190,821                    | 2,190,821                | _                               | 2,190,821         | _                                |
| NCIP           | -                            | -                        | _                               | _                 | _                                |
| Subtotal       | 3,807,678                    | 6,350,331                | 2,542,653                       | 3,807,678         | 3,376,255                        |
| Copper / Gold  | / Silver / Zinc              |                          |                                 |                   |                                  |
| BIR            | 1,474,068,807                | 1,008,928,154            | (465,140,653)                   | 1,112,845,670     | (27,754,411)                     |
| вос            | 583,141,970                  | 480,818,269              | (102,323,701)                   | 435,936,273       | 12,100,195                       |
| LGU            | 247,298,102                  | 189,038,551              | (58,259,551)                    | 190,365,661       | (36,725,691)                     |
| MGB            | _                            | -                        | -                               | _                 | _                                |
| NCIP           | 59,795,570                   | 8,250,000                | (51,545,570)                    | 26,158,897        | (25,386,673)                     |
| Subtotal       | 2,364,304,449                | 1,687,034,974            | (677,269,475)                   | 1,765,306,501     | (77,766,580)                     |
| Nickel         |                              |                          |                                 |                   |                                  |
| BIR            | 3,172,038,596                | 2,977,025,287            | (195,013,309)                   | 3,094,972,065     | (33,609,009)                     |
| BOC            | 84,491,500                   | 78,207,476               | (6,284,024)                     | 82,189,625        | 597,541                          |
| LGU            | 283,007,298                  | 208,233,487              | (74,773,811)                    | 221,783,599       | (9,930,200)                      |
| MGB            | 1,061,087,237                | 1,093,898,722            | 32,811,485                      | 1,042,006,041     | 52,546,757                       |
| NCIP           | 262,185,285                  | 29,209,723               | (232,975,562)                   | 122,580,621       | (95,739,239)                     |
| Subtotal       | 4,862,809,916                | 4,386,574,695            | (476,235,221)                   | 4,563,531,951     | (86,134,150)                     |
| Other metallic | mining entities              |                          |                                 |                   |                                  |
| BIR            | 4,667                        | 21,684,770               | 21,680,103                      | 4,667             | 21,680,103                       |
| BOC            | -                            | 4,128,975                | 4,128,975                       | -                 | 4,128,975                        |
| LGU            | 1,034,749                    | 884,280                  | (150,469)                       | 884,034           | -                                |
| MGB            | -                            | -                        | -                               | -                 | -                                |
| NCIP           | -                            |                          | -                               | -                 |                                  |
| Subtotal       | 1,039,416                    | 26,698,025               | 25,658,609                      | 888,701           | 25,809,078                       |
| Total Metallic | 7,231,961,459                | 6,106,658,025            | (1,125,303,434)                 | 6,333,534,831     | (134,715,397)                    |

| 2015                   | Per Participating<br>Company | Per Government<br>Agency | Variance Pre-<br>reconciliation | Reconciled Amount | Variance post-<br>reconciliation |
|------------------------|------------------------------|--------------------------|---------------------------------|-------------------|----------------------------------|
| Non-metallic           | (Basalt / Limestone)         |                          |                                 |                   |                                  |
| BIR                    | 284,060,799                  | -                        | (284,060,799)                   | 589,088           | (283,471,711)                    |
| BOC                    | 107,192,871                  | 98,962,636               | (8,230,235)                     | 57,514,531        | -                                |
| LGU                    | 33,537,592                   | 18,955,914               | (14,581,678)                    | 15,930,212        | (14,237,402)                     |
| MGB                    | -                            | -                        | -                               | -                 | -                                |
| NCIP                   | -                            | -                        | -                               | -                 | -                                |
| Total Non-<br>metallic | 424,791,262                  | 117,918,550              | (306,872,712)                   | 74,033,831        | (297,709,113)                    |
| Oil and gas            |                              |                          |                                 |                   |                                  |
| BIR                    | 7,625,066,124                | 7,595,526,133            | (29,539,991)                    | 7,628,875,869     | -                                |
| DOE                    | 13,307,435,336               | 13,273,727,679           | (33,707,657)                    | 13,252,679,561    | 20,710,355                       |
| Total                  | 20,932,501,460               | 20,869,253,812           | (63,247,648)                    | 20,881,555,430    | 20,710,355                       |

| 2016           | Per Participating<br>Company | Per Government<br>Agency | Variance Pre-<br>reconciliation | Reconciled Amount | Variance post-<br>reconciliation |
|----------------|------------------------------|--------------------------|---------------------------------|-------------------|----------------------------------|
| Metallic       |                              |                          |                                 |                   |                                  |
| Chromite       |                              |                          |                                 |                   |                                  |
| BIR            | 9,760,262                    | 1,350,024                | (8,410,238)                     | 9,760,262         | -                                |
| BOC            | -                            | -                        | -                               | -                 | -                                |
| LGU            | 183,055                      | 285,737                  | 102,682                         | 183,055           | -                                |
| MGB            | 4,203,330                    | 4,203,330                | -                               | 4,203,330         | -                                |
| NCIP           | -                            | -                        | -                               | -                 | -                                |
| Subtotal       | 14,146,647                   | 5,839,091                | (8,307,556)                     | 14,146,647        | _                                |
| Copper / Gold  | / Silver / Zinc              |                          |                                 |                   |                                  |
| BIR            | 2,100,060,370                | 1,827,997,380            | (272,062,990)                   | 1,891,360,270     | 5,836,770                        |
| вос            | 625,183,021                  | 533,885,443              | (91,297,578)                    | 538,511,128       | 17,767,105                       |
| LGU            | 496,580,020                  | 318,601,627              | (177,978,393)                   | 508,691,406       | 164,695                          |
| MGB            | -                            | _                        | _                               | -                 | _                                |
| NCIP           | 38,504,858                   | _                        | (38,504,858)                    | 38,504,858        | -                                |
| Subtotal       | 3,260,328,269                | 2,680,484,450            | (579,843,819)                   | 2,977,067,662     | 23,768,570                       |
| Nickel         |                              |                          |                                 |                   |                                  |
| BIR            | 2,211,525,425                | 2,301,754,709            | 90,229,284                      | 2,364,587,359     | (25,947,479)                     |
| BOC            | 12,091,538                   | 37,317,053               | 25,225,515                      | 10,522,239        | 25,985,978                       |
| LGU            | 214,678,053                  | 231,858,275              | 17,180,222                      | 207,655,511       | 39,704,928                       |
| MGB            | 841,982,284                  | 1,058,531,848            | 216,549,564                     | 835,787,524       | 191,575,305                      |
| NCIP           | 227,676,718                  | 29,209,722               | (198,466,996)                   | 116,773,241       | (103,155,353)                    |
| Subtotal       | 3,507,954,018                | 3,658,671,607            | 150,717,589                     | 3,535,325,874     | 128,163,379                      |
| Other metallic | mining entities              |                          |                                 |                   |                                  |
| BIR            | -                            | 3,198,268                | 3,198,268                       | -                 | 3,198,268                        |
| BOC            | -                            | -                        | -                               | -                 | -                                |
| LGU            | -                            | -                        | -                               | -                 | -                                |
| MGB            | -                            | -                        | -                               | -                 | -                                |
| NCIP           | -                            | -                        | -                               | -                 | -                                |
| Subtotal       | -                            | 3,198,268                | 3,198,268                       | -                 | 3,198,268                        |
| Total Metallic | 6,782,428,934                | 6,348,193,416            | (434,235,518)                   | 6,526,540,183     | 155,130,217                      |

| 2016                   | Per Participating<br>Company | Per Government<br>Agency | Variance Pre-<br>reconciliation | Reconciled Amount | Variance post-<br>reconciliation |
|------------------------|------------------------------|--------------------------|---------------------------------|-------------------|----------------------------------|
| Non-metallic (B        | asalt / Limestone)           |                          |                                 |                   |                                  |
| BIR                    | 9,723,469                    | -                        | (9,723,469)                     | 3,524,501         | (6,198,968)                      |
| BOC                    | -                            | 369,379,233              | 369,379,233                     | -                 | 369,379,233                      |
| LGU                    | 18,800,087                   | 49,732,630               | 30,932,543                      | 219,934           | 31,220,694                       |
| MGB                    | -                            | -                        | -                               | -                 | -                                |
| NCIP                   | -                            | -                        | -                               | -                 | <u>-</u>                         |
| Total Non-<br>metallic | 28,523,556                   | 419,111,863              | 390,588,307                     | 3,744,435         | 394,400,959                      |
| Oil and gas            |                              |                          |                                 |                   |                                  |
| BIR                    | 7,757,069,809                | 7,757,069,809            | -                               | 7,757,069,809     | -                                |
| DOE                    | 13,285,619,301               | 13,290,465,188           | 4,845,887                       | 13,265,524,122    | 16,153,700                       |
| Total                  | 21,042,689,110               | 21,047,534,997           | 4,845,887                       | 21,022,593,931    | 16,153,700                       |

Table 130. Details of the reconciliation results per industry sector and revenue stream

| 2015   | Per Participating<br>Company | Per Government<br>Agency | Variance Pre-<br>reconciliation | Reconciled<br>Amount | Variance post-<br>reconciliation |
|--|------------------------------|--------------------------|---------------------------------|----------------------|----------------------------------|
| Metallic   |                              |                          |                                 |                      |                                  |
| Chromite   |                              |                          |                                 |                      |                                  |
| BIR  |                              |                          |                                 |                      |                                  |
| Corporate income tax                                     | -                            | -                        | -                               | -                    | -                                |
| Excise tax on minerals                                   | 811,268                      | _                        | (811,268)                       | 811,268              | -                                |
| Withholding<br>tax - Foreign<br>shareholder<br>dividends | _                            | _                        | <u>-</u>                        | _                    | <u>-</u>                         |
| Withholding tax -<br>Royalties to claim<br>owners        | -                            | -                        | -                               | -                    | -                                |
| Subtotal   | 811,268                      | -                        | (811,268)                       | 811,268              | -                                |
| BOC  |                              |                          |                                 |                      |                                  |
| Customs duties   | -                            | -                        | -                               | -                    | -                                |
| VAT on imported materials and equipment                  | 147,498                      | 147,498                  | -                               | 147,498              | -                                |
| Subtotal   | 147,498                      | 147,498                  | -                               | 147,498              | -                                |
| LGU  |                              |                          |                                 |                      |                                  |
| Local business tax                                       | 430,095                      | 3,806,350                | 3,376,255                       | 430,095              | 3,376,255                        |
| Real property tax - Basic                                | 113,998                      | 102,831                  | (11,167)                        | 113,998              | -                                |
| Real property tax -<br>Special Education<br>Fund (SEF)   | 113,998                      | 102,831                  | (11,167)                        | 113,998              | -                                |
| Subtotal   | 658,091                      | 4,012,012                | 3,353,921                       | 658,091              | 3,376,255                        |
| MGB  |                              |                          |                                 |                      |                                  |
| Royalty on mineral reservation                           | 2,190,821                    | 2,190,821                | -                               | 2,190,821            | -                                |
| NCIP   |                              |                          |                                 |                      |                                  |
| Royalty for IPs  | -                            | _                        | -                               | -                    | -                                |
| Total  | 3,807,678                    | 6,350,331                | 2,542,653                       | 3,807,678            | 3,376,255                        |

| 2015   | Per Participating<br>Company | Per Government<br>Agency | Variance Pre-<br>reconciliation | Reconciled<br>Amount | Variance post-<br>reconciliation |
|--|------------------------------|--------------------------|---------------------------------|----------------------|----------------------------------|
| Copper / Gold / Silve                                    | er / Zinc                    |                          |                                 |                      |                                  |
| BIR  |                              |                          |                                 |                      |                                  |
| Corporate income tax                                     | 459,191,760                  | 448,710,464              | (10,481,296)                    | 449,505,873          | -                                |
| Excise tax on minerals                                   | 955,453,986                  | 503,456,145              | (451,997,841)                   | 606,578,252          | (27,754,411)                     |
| Withholding<br>tax - Foreign<br>shareholder<br>dividends | 4,910,562                    | 2,206,546                | (2,704,016)                     | 2,206,546            | -                                |
| Withholding tax -<br>Royalties to claim<br>owners        | 54,512,499                   | 54,554,999               | 42,500                          | 54,554,999           | -                                |
| Subtotal   | 1,474,068,807                | 1,008,928,154            | (465,140,653)                   | 1,112,845,670        | (27,754,411)                     |
| BOC  |                              |                          |                                 |                      |                                  |
| Customs duties   | 93,242,736                   | 74,739,848               | (18,502,888)                    | 69,799,711           | 1,490,265                        |
| VAT on imported<br>materials and<br>equipment            | 489,899,234                  | 406,078,421              | (83,820,813)                    | 366,136,562          | 10,609,930                       |
| Subtotal   | 583,141,970                  | 480,818,269              | (102,323,701)                   | 435,936,273          | 12,100,195                       |
| LGU  |                              |                          |                                 |                      |                                  |
| Local business tax                                       | 177,218,087                  | 162,969,586              | (14,248,501)                    | 136,537,421          | (28,066,822)                     |
| Real property tax - Basic                                | 43,439,761                   | 13,092,673               | (30,347,088)                    | 29,812,691           | (7,486,526)                      |
| Real property tax -<br>Special Education<br>Fund (SEF)   | 26,640,254                   | 12,976,292               | (13,663,962)                    | 24,015,549           | (1,172,343)                      |
| Subtotal   | 247,298,102                  | 189,038,551              | (58,259,551)                    | 190,365,661          | (36,725,691)                     |
| MGB  |                              |                          |                                 |                      |                                  |
| Royalty on mineral reservation                           | _                            | _                        | -                               | _                    | _                                |
| NCIP   |                              |                          |                                 |                      |                                  |
| Royalty for IPs  | 59,795,570                   | 8,250,000                | (51,545,570)                    | 26,158,897           | (25,386,673)                     |
| Total  | 2,364,304,449                | 1,687,034,974            | (677,269,475)                   | 1,765,306,501        | (77,766,580)                     |
| Nickel   |                              |                          |                                 |                      |                                  |
| BIR  |                              |                          |                                 |                      |                                  |
| Corporate income tax                                     | 2,198,102,662                | 2,185,300,282            | (12,802,380)                    | 2,216,913,194        | -                                |
| Excise tax on minerals                                   | 717,163,987                  | 653,669,623              | (63,494,364)                    | 692,723,538          | 255,768                          |
| Withholding<br>tax - Foreign<br>shareholder<br>dividends | 129,257,100                  | 27,000,000               | (102,257,100)                   | 77,127,495           | -                                |
| Withholding tax -<br>Royalties to claim<br>owners        | 127,514,847                  | 111,055,382              | (16,459,465)                    | 108,207,838          | (33,864,777)                     |
| Subtotal   | 3,172,038,596                | 2,977,025,287            | (195,013,309)                   | 3,094,972,065        | (33,609,009)                     |
| BOC  |                              |                          |                                 |                      |                                  |
| Customs duties   | 10,400,831                   | 9,530,181                | (870,650)                       | 6,823,580            | (351,915)                        |
| VAT on imported<br>materials and<br>equipment            | 74,090,669                   | 68,677,295               | (5,413,374)                     | 75,366,045           | 949,456                          |
| Subtotal   | 84,491,500                   | 78,207,476               | (6,284,024)                     | 82,189,625           | 597,541                          |

| 2015   | Per Participating<br>Company | Per Government<br>Agency | Variance Pre-<br>reconciliation | Reconciled<br>Amount | Variance post-<br>reconciliation |
|--|------------------------------|--------------------------|---------------------------------|----------------------|----------------------------------|
| LGU  |                              |                          |                                 |                      |                                  |
| Local business tax                                       | 270,459,686                  | 187,433,571              | (83,026,115)                    | 210,743,372          | (11,308,982)                     |
| Real property tax - Basic                                | 7,112,701                    | 10,399,958               | 3,287,257                       | 5,570,746            | 453,372                          |
| Real property tax -<br>Special Education<br>Fund (SEF)   | 5,434,911                    | 10,399,958               | 4,965,047                       | 5,469,481            | 925,410                          |
| Subtotal   | 283,007,298                  | 208,233,487              | (74,773,811)                    | 221,783,599          | (9,930,200)                      |
| MGB  |                              |                          |                                 |                      |                                  |
| Royalty on mineral reservation                           | 1,061,087,237                | 1,093,898,722            | 32,811,485                      | 1,042,006,041        | 52,546,757                       |
| NCIP   |                              |                          |                                 |                      |                                  |
| Royalty for IPs  | 262,185,285                  | 29,209,723               | (232,975,562)                   | 122,580,621          | (95,739,239)                     |
| Total  | 4,862,809,916                | 4,386,574,695            | (476,235,221)                   | 4,563,531,951        | (86,134,150)                     |
| Other metallic minin                                     | g entities                   |                          |                                 |                      |                                  |
| BIR  |                              |                          |                                 |                      |                                  |
| Corporate income tax                                     | -                            | 17,033,669               | 17,033,669                      | -                    | 17,033,669                       |
| Excise tax on minerals                                   | -                            | 4,646,434                | 4,646,434                       | -                    | 4,646,434                        |
| Withholding<br>tax - Foreign<br>shareholder<br>dividends | -                            | -                        | -                               | -                    | -                                |
| Withholding tax -<br>Royalties to claim<br>owners        | 4,667                        | 4,667                    | -                               | 4,667                | -                                |
| Subtotal   | 4,667                        | 21,684,770               | 21,680,103                      | 4,667                | 21,680,103                       |
| BOC  |                              |                          |                                 |                      |                                  |
| Customs duties   | -                            | 547,073                  | 547,073                         | _                    | 547,073                          |
| VAT on imported materials and equipment                  | -                            | 3,581,902                | 3,581,902                       | -                    | 3,581,902                        |
| BOC Total  | -                            | 4,128,975                | 4,128,975                       | -                    | 4,128,975                        |
| LGU  |                              |                          |                                 |                      |                                  |
| Local business tax                                       | 1,033,995                    | 884,280                  | (149,715)                       | 883,280              | -                                |
| Real property tax - Basic                                | 377                          | -                        | (377)                           | 377                  | -                                |
| Real property tax -<br>Special Education<br>Fund (SEF)   | 377                          | <del>-</del>             | (377)                           | 377                  | <del>-</del>                     |
| Subtotal   | 1,034,749                    | 884,280                  | (150,469)                       | 884,034              | -                                |
| MGB  |                              |                          |                                 |                      |                                  |
| Royalty on mineral reservation                           | -                            | -                        | -                               | -                    | -                                |
| NCIP   |                              |                          |                                 |                      |                                  |
| Royalty for IPs  | -                            | -                        | _                               | -                    |                                  |
| Total  | 1,039,416                    | 26,698,025               | 25,658,609                      | 888,701              | 25,809,078                       |
| Total Metallic   | 7,231,961,459                | 6,106,658,025            | (1,125,303,434)                 | 6,333,534,831        | (134,715,397)                    |

| 2015   | Per Participating<br>Company | Per Government<br>Agency | Variance Pre-<br>reconciliation | Reconciled<br>Amount | Variance post-<br>reconciliation |
|--|------------------------------|--------------------------|---------------------------------|----------------------|----------------------------------|
| Non-metallic (Basalt                                     | : / Limestone)               |                          |                                 |                      |                                  |
| BIR  |                              |                          |                                 |                      |                                  |
| Corporate income tax                                     | 237,836,096                  | -                        | (237,836,096)                   | 589,088              | (237,247,008)                    |
| Excise tax on minerals                                   | 46,224,703                   | -                        | (46,224,703)                    | -                    | (46,224,703)                     |
| Withholding<br>tax - Foreign<br>shareholder<br>dividends | -                            | -                        | _                               | -                    | -                                |
| Withholding tax -<br>Royalties to claim<br>owners        | -                            | -                        | -                               | -                    | -                                |
| Subtotal   | 284,060,799                  | -                        | (284,060,799)                   | 589,088              | (283,471,711)                    |
| BOC  |                              |                          |                                 |                      |                                  |
| Customs duties   | 10,003,533                   | 10,129,030               | 125,497                         | 8,253,741            | -                                |
| VAT on imported<br>materials and<br>equipment            | 97,189,338                   | 88,833,606               | (8,355,732)                     | 49,260,790           | _                                |
| Subtotal   | 107,192,871                  | 98,962,636               | (8,230,235)                     | 57,514,531           | -                                |
| LGU  |                              |                          |                                 |                      |                                  |
| Local business tax                                       | 18,632,486                   | 8,465,922                | (10,166,564)                    | 8,597,132            | (9,889,010)                      |
| Real property tax - Basic                                | 7,452,553                    | 5,244,996                | (2,207,557)                     | 3,666,540            | (2,174,196)                      |
| Real property tax -<br>Special Education<br>Fund (SEF)   | 7,452,553                    | 5,244,996                | (2,207,557)                     | 3,666,540            | (2,174,196)                      |
| Subtotal   | 33,537,592                   | 18,955,914               | (14,581,678)                    | 15,930,212           | (14,237,402)                     |
| MGB  |                              |                          |                                 |                      |                                  |
| Royalty on mineral reservation                           | -                            | -                        | -                               | -                    | -                                |
| NCIP   |                              |                          |                                 |                      |                                  |
| Royalty for IPs  | -                            | -                        | -                               | -                    | -                                |
| Total Non-metallic                                       | 424,791,262                  | 117,918,550              | (306,872,712)                   | 74,033,831           | (297,709,113)                    |
| Oil and gas  |                              |                          |                                 |                      |                                  |
| BIR  |                              |                          |                                 |                      |                                  |
| Corporate income tax                                     | 5,859,458,881                | 5,855,716,899            | (3,741,982)                     | 5,863,268,626        | -                                |
| Withholding tax -<br>Profit remittance<br>to principal   | 1,765,607,243                | 1,739,809,234            | (25,798,009)                    | 1,765,607,243        | -                                |
| Subtotal   | 7,625,066,124                | 7,595,526,133            | (29,539,991)                    | 7,628,875,869        | -                                |
| DOE  |                              |                          |                                 |                      |                                  |
| Government share from oil and gas production             | 13,307,435,336               | 13,273,727,679           | (33,707,657)                    | 13,252,679,561       | 20,710,355                       |
| Total  | 20,932,501,460               | 20,869,253,812           | (63,247,648)                    | 20,881,555,430       | 20,710,355                       |

| Metallic   Chromite   Sire   Corporate income   1,350,024   1,35 |                          | r Participating<br>mpany | Per Government<br>Agency | Variance Pre-<br>reconciliation | Reconciled<br>Amount | Variance post-<br>reconciliation |
|--|--------------------------|--------------------------|--------------------------|---------------------------------|----------------------|----------------------------------|
| Second   | allic                    |                          |                          |                                 |                      |                                  |
| Corporate income tax   | omite                    |                          |                          |                                 |                      |                                  |
| Excise tax on 8,410,238 - (8,410,238) 8,410,238 minerals  Withholding  |                          |                          |                          |                                 |                      |                                  |
| Mithholding         -  |                          | 1,350,024                | 1,350,024                | -                               | 1,350,024            | _                                |
| tax - Foreign shareholder dividends  Withholding tax - Royalties to claim owners  Subtotal 9,760,262 1,350,024 (8,410,238) 9,760,262  BOC  Customs duties  |                          | 8,410,238                | -                        | (8,410,238)                     | 8,410,238            | -                                |
| Royalty on mineral   | x - Foreign<br>areholder | -                        | -                        | -                               | -                    | -                                |
| Customs duties   | oyalties to claim        | -                        | -                        | -                               | -                    | -                                |
| Customs duties   | ubtotal                  | 9,760,262                | 1,350,024                | (8,410,238)                     | 9,760,262            | -                                |
| VAT on imported materials and equipment   Subtotal   -   -   -     -   |                          |                          |                          |                                 |                      |                                  |
| materials and equipment           Subtotal         -   | ustoms duties            | -                        | -                        | -                               | -                    | -                                |
| LGU           Local business tax         183,055         285,737         102,682         183,055           Real property tax - Basic   | aterials and             | -                        | -                        | -                               | _                    | -                                |
| Local business tax   | ubtotal                  | -                        | -                        | -                               | -                    | -                                |
| Real property tax - Basic         - Basica         - Basica         - Basica         - Basica         - Basica         - Basica         - Basica <td>J</td> <td></td> <td></td> <td></td> <td></td> <td></td>  | J                        |                          |                          |                                 |                      |                                  |
| Real property tax -   Special Education Fund (SEF)   Subtotal   183,055   285,737   102,682   183,055   MGB   Subtotal   4,203,330   4,203,330   -   4,203,330   reservation   4,203,330   4,203,330   -   4,203,330   Reservation   Royalty for IPs   -   -   -   -     Total   14,146,647   5,839,091   (8,307,556)   14,146,647   Copper / Gold / Silver / Zinc     BIR   | ocal business tax        | 183,055                  | 285,737                  | 102,682                         | 183,055              | -                                |
| Special Education Fund (SEF)           Subtotal         183,055         285,737         102,682         183,055           MGB           Royalty on mineral reservation         4,203,330         4,203,330         - 4,203,330           NCIP           Royalty for IPs           -  |                          | -                        | -                        | -                               | -                    | -                                |
| MGB         Royalty on mineral reservation         4,203,330         4,203,330         -         4,203,330           NCIP           Royalty for IPs         -         -         -         -           Total         14,146,647         5,839,091         (8,307,556)         14,146,647           Copper / Gold / Silver / Zinc           BIR         Corporate income tax         867,418,485         885,269,879         17,851,394         876,430,190           Excise tax on minerals         1,098,857,368         830,951,634         (267,905,734)         938,874,698           Withholding tax - Foreign shareholder dividends         79,439,791         35,206,544         (44,233,247)         35,206,544           Withholding tax - Royalties to claim owners         54,344,726         76,569,323         22,224,597         40,848,838           Subtotal         2,100,060,370         1,827,997,380         (272,062,990)         1,891,360,270           BOC           Customs duties         157,234,466         141,763,154         (15,471,312)         101,069,104           VAT on imported         467,948,555         392,122,289         (75,826,266)         437,442,024   | pecial Education         | -                        | -                        | -                               | -                    | -                                |
| Royalty on mineral reservation         4,203,330         4,203,330         -         4,203,330           NCIP         Royalty for IPs         -  | ubtotal                  | 183,055                  | 285,737                  | 102,682                         | 183,055              | -                                |
| NCIP   Royalty for IPs   -   -   -   -     -   | В                        |                          |                          |                                 |                      |                                  |
| Royalty for IPs         -         -         -           Total         14,146,647         5,839,091         (8,307,556)         14,146,647           Copper / Gold / Silver / Zinc           BIR         867,418,485         885,269,879         17,851,394         876,430,190           Excise tax on minerals         1,098,857,368         830,951,634         (267,905,734)         938,874,698           Withholding tax - Foreign shareholder dividends         79,439,791         35,206,544         (44,233,247)         35,206,544           Withholding tax - Royalties to claim owners         54,344,726         76,569,323         22,224,597         40,848,838           BOC           Customs duties         157,234,466         141,763,154         (15,471,312)         101,069,104           VAT on imported         467,948,555         392,122,289         (75,826,266)         437,442,024   |                          | 4,203,330                | 4,203,330                | -                               | 4,203,330            | -                                |
| Total         14,146,647         5,839,091         (8,307,556)         14,146,647           Copper / Gold / Silver / Zinc           BIR           Corporate income tax         867,418,485         885,269,879         17,851,394         876,430,190           Excise tax on minerals         1,098,857,368         830,951,634         (267,905,734)         938,874,698           Withholding tax - Foreign shareholder dividends         79,439,791         35,206,544         (44,233,247)         35,206,544           Withholding tax - Royalties to claim owners         54,344,726         76,569,323         22,224,597         40,848,838           Subtotal         2,100,060,370         1,827,997,380         (272,062,990)         1,891,360,270           BOC           Customs duties         157,234,466         141,763,154         (15,471,312)         101,069,104           VAT on imported         467,948,555         392,122,289         (75,826,266)         437,442,024   | P                        |                          |                          |                                 |                      |                                  |
| Copper / Gold / Silver / Zinc           BIR         Corporate income tax         867,418,485         885,269,879         17,851,394         876,430,190           Excise tax on minerals         1,098,857,368         830,951,634         (267,905,734)         938,874,698           Withholding tax - Foreign shareholder dividends         79,439,791         35,206,544         (44,233,247)         35,206,544           Withholding tax - Royalties to claim owners         54,344,726         76,569,323         22,224,597         40,848,838           Subtotal         2,100,060,370         1,827,997,380         (272,062,990)         1,891,360,270           BOC           Customs duties         157,234,466         141,763,154         (15,471,312)         101,069,104           VAT on imported         467,948,555         392,122,289         (75,826,266)         437,442,024   | oyalty for IPs           | -                        | -                        | _                               | -                    | -                                |
| BIR         Corporate income tax         867,418,485         885,269,879         17,851,394         876,430,190           Excise tax on minerals         1,098,857,368         830,951,634         (267,905,734)         938,874,698           Withholding tax - Foreign shareholder dividends         79,439,791         35,206,544         (44,233,247)         35,206,544           Withholding tax - Royalties to claim owners         54,344,726         76,569,323         22,224,597         40,848,838           Subtotal         2,100,060,370         1,827,997,380         (272,062,990)         1,891,360,270           BOC           Customs duties         157,234,466         141,763,154         (15,471,312)         101,069,104           VAT on imported         467,948,555         392,122,289         (75,826,266)         437,442,024   | al                       | 14,146,647               | 5,839,091                | (8,307,556)                     | 14,146,647           | -                                |
| Corporate income tax         867,418,485         885,269,879         17,851,394         876,430,190           Excise tax on minerals         1,098,857,368         830,951,634         (267,905,734)         938,874,698           Withholding tax - Foreign shareholder dividends         79,439,791         35,206,544         (44,233,247)         35,206,544           Withholding tax - Royalties to claim owners         54,344,726         76,569,323         22,224,597         40,848,838           Subtotal         2,100,060,370         1,827,997,380         (272,062,990)         1,891,360,270           BOC           Customs duties         157,234,466         141,763,154         (15,471,312)         101,069,104           VAT on imported         467,948,555         392,122,289         (75,826,266)         437,442,024   | per / Gold / Silver / 2  | Zinc                     |                          |                                 |                      |                                  |
| tax  Excise tax on 1,098,857,368 830,951,634 (267,905,734) 938,874,698 minerals  Withholding 79,439,791 35,206,544 (44,233,247) 35,206,544 tax - Foreign shareholder dividends  Withholding tax - 54,344,726 76,569,323 22,224,597 40,848,838 Royalties to claim owners  Subtotal 2,100,060,370 1,827,997,380 (272,062,990) 1,891,360,270  BOC  Customs duties 157,234,466 141,763,154 (15,471,312) 101,069,104 VAT on imported 467,948,555 392,122,289 (75,826,266) 437,442,024   |                          |                          |                          |                                 |                      |                                  |
| minerals           Withholding tax - Foreign shareholder dividends         54,344,726         76,569,323         22,224,597         40,848,838           Withholding tax - Royalties to claim owners         2,100,060,370         1,827,997,380         (272,062,990)         1,891,360,270           BOC         Customs duties         157,234,466         141,763,154         (15,471,312)         101,069,104           VAT on imported         467,948,555         392,122,289         (75,826,266)         437,442,024  | •                        | 867,418,485              | 885,269,879              | 17,851,394                      | 876,430,190          | 8,839,689                        |
| tax - Foreign shareholder dividends  Withholding tax - 54,344,726 76,569,323 22,224,597 40,848,838 Royalties to claim owners  Subtotal 2,100,060,370 1,827,997,380 (272,062,990) 1,891,360,270 BOC  Customs duties 157,234,466 141,763,154 (15,471,312) 101,069,104 VAT on imported 467,948,555 392,122,289 (75,826,266) 437,442,024   |                          | 1,098,857,368            | 830,951,634              | (267,905,734)                   | 938,874,698          | (3,002,919)                      |
| Royalties to claim owners  Subtotal 2,100,060,370 1,827,997,380 (272,062,990) 1,891,360,270  BOC  Customs duties 157,234,466 141,763,154 (15,471,312) 101,069,104  VAT on imported 467,948,555 392,122,289 (75,826,266) 437,442,024  | x - Foreign<br>areholder | 79,439,791               | 35,206,544               | (44,233,247)                    | 35,206,544           | -                                |
| BOC           Customs duties         157,234,466         141,763,154         (15,471,312)         101,069,104           VAT on imported         467,948,555         392,122,289         (75,826,266)         437,442,024   | oyalties to claim        | 54,344,726               | 76,569,323               | 22,224,597                      | 40,848,838           | -                                |
| Customs duties         157,234,466         141,763,154         (15,471,312)         101,069,104           VAT on imported         467,948,555         392,122,289         (75,826,266)         437,442,024   | ubtotal                  | 2,100,060,370            | 1,827,997,380            | (272,062,990)                   | 1,891,360,270        | 5,836,770                        |
| VAT on imported 467,948,555 392,122,289 (75,826,266) 437,442,024   |                          |                          |                          |                                 |                      |                                  |
|  | ustoms duties            | 157,234,466              | 141,763,154              | (15,471,312)                    | 101,069,104          | 1,941,793                        |
| materials and equipment  | aterials and             | 467,948,555              | 392,122,289              | (75,826,266)                    | 437,442,024          | 15,825,312                       |
| Subtotal 625,183,021 533,885,443 (91,297,578) 538,511,128  | · ·                      | 625,183,021              | 533,885,443              | (91,297,578)                    | 538,511,128          | 17,767,105                       |

| 2016   | Per Participating<br>Company | Per Government<br>Agency | Variance Pre-<br>reconciliation | Reconciled<br>Amount | Variance post-<br>reconciliation |
|--|------------------------------|--------------------------|---------------------------------|----------------------|----------------------------------|
| LGU  |                              |                          |                                 |                      |                                  |
| Local business tax                                       | 301,109,116                  | 98,650,186               | (202,458,930)                   | 271,079,558          | (5,654,503)                      |
| Real property tax - Basic                                | 108,299,331                  | 107,537,857              | (761,474)                       | 125,508,252          | 2,450,225                        |
| Real property tax -<br>Special Education<br>Fund (SEF)   | 87,171,573                   | 112,413,584              | 25,242,011                      | 112,103,596          | 3,368,973                        |
| Subtotal   | 496,580,020                  | 318,601,627              | (177,978,393)                   | 508,691,406          | 164,695                          |
| MGB  |                              |                          |                                 |                      |                                  |
| Royalty on mineral reservation                           | -                            | -                        | -                               | _                    | -                                |
| NCIP   |                              |                          |                                 |                      |                                  |
| Royalty for IPs  | 38,504,858                   | _                        | (38,504,858)                    | 38,504,858           | -                                |
| Total  | 3,260,328,269                | 2,680,484,450            | (579,843,819)                   | 2,977,067,662        | 23,768,570                       |
| Nickel   |                              |                          |                                 |                      |                                  |
| BIR  |                              |                          |                                 |                      |                                  |
| Corporate income tax                                     | 1,477,489,623                | 1,613,805,780            | 136,316,157                     | 1,604,621,495        | 19,907,721                       |
| Excise tax on minerals                                   | 561,714,844                  | 590,115,633              | 28,400,789                      | 613,584,701          | 1,927,952                        |
| Withholding<br>tax - Foreign<br>shareholder<br>dividends | 81,053,204                   | 14,400,000               | (66,653,204)                    | 59,453,204           | -                                |
| Withholding tax -<br>Royalties to claim<br>owners        | 91,267,754                   | 83,433,296               | (7,834,458)                     | 86,927,959           | (47,783,152)                     |
| Subtotal   | 2,211,525,425                | 2,301,754,709            | 90,229,284                      | 2,364,587,359        | (25,947,479)                     |
| BOC  |                              |                          |                                 |                      |                                  |
| Customs duties   | 2,181,111                    | 2,949,585                | 768,474                         | 1,935,109            | 871,016                          |
| VAT on imported materials and equipment                  | 9,910,427                    | 34,367,468               | 24,457,041                      | 8,587,130            | 25,114,962                       |
| Subtotal   | 12,091,538                   | 37,317,053               | 25,225,515                      | 10,522,239           | 25,985,978                       |
| LGU  |                              |                          |                                 |                      |                                  |
| Local business tax                                       | 193,339,618                  | 182,005,618              | (11,334,000)                    | 187,170,999          | 37,165,275                       |
| Real property tax - Basic                                | 11,355,999                   | 29,457,664               | 18,101,665                      | 10,399,939           | 901,185                          |
| Real property tax -<br>Special Education<br>Fund (SEF)   | 9,982,436                    | 20,394,993               | 10,412,557                      | 10,084,573           | 1,638,468                        |
| Subtotal   | 214,678,053                  | 231,858,275              | 17,180,222                      | 207,655,511          | 39,704,928                       |
| MGB  |                              |                          |                                 |                      |                                  |
| Royalty on mineral reservation                           | 841,982,284                  | 1,058,531,848            | 216,549,564                     | 835,787,524          | 191,575,305                      |
| NCIP   |                              |                          |                                 |                      |                                  |
| Royalty for IPs  | 227,676,718                  | 29,209,722               | (198,466,996)                   | 116,773,241          | (103,155,353)                    |
| Total  | 3,507,954,018                | 3,658,671,607            | 150,717,589                     | 3,535,325,874        | 128,163,379                      |
| Other metallic minin                                     | g entities                   |                          |                                 |                      |                                  |
| BIR  |                              |                          |                                 |                      |                                  |
| Corporate income tax                                     | -                            | 1,038,871                | 1,038,871                       | -                    | 1,038,871                        |
| Excise tax on minerals                                   | -                            | 2,159,397                | 2,159,397                       | -                    | 2,159,397                        |

| 2016   | Per Participating<br>Company | Per Government<br>Agency | Variance Pre-<br>reconciliation | Reconciled<br>Amount | Variance post-<br>reconciliation |
|--|------------------------------|--------------------------|---------------------------------|----------------------|----------------------------------|
| Withholding<br>tax - Foreign<br>shareholder<br>dividends | -                            | -                        | -                               | -                    | -                                |
| Withholding tax -<br>Royalties to claim<br>owners        | -                            | -                        | -                               | -                    | -                                |
| Subtotal   | _                            | 3,198,268                | 3,198,268                       | -                    | 3,198,268                        |
| BOC  |                              |                          |                                 |                      |                                  |
| Customs duties   | -                            | -                        | _                               | -                    | _                                |
| VAT on imported materials and equipment                  | -                            | -                        | -                               | -                    | -                                |
| BOC Total  | -                            | -                        | -                               | -                    | -                                |
| LGU  |                              |                          |                                 |                      |                                  |
| Local business tax                                       | -                            | -                        | -                               | -                    | -                                |
| Real property tax<br>- Basic                             | -                            | -                        | -                               | -                    | -                                |
| Real property tax -<br>Special Education<br>Fund (SEF)   | -                            | -                        | -                               | -                    | -                                |
| Subtotal   | -                            | -                        | -                               | -                    | -                                |
| MGB  |                              |                          |                                 |                      |                                  |
| Royalty on mineral reservation                           | -                            | -                        | -                               | -                    | -                                |
| NCIP   |                              |                          |                                 |                      |                                  |
| Royalty for IPs  |                              | <del>-</del>             |                                 | _                    |                                  |
| Total  |                              | 3,198,268                | 3,198,268                       |                      | 3,198,268                        |
| Total Metallic   | 6,782,428,934                | 6,348,193,416            | (434,235,518)                   | 6,526,540,183        | 155,130,217                      |
| Non-metallic (Basalt                                     | / Limestone)                 |                          |                                 |                      |                                  |
| BIR  |                              |                          |                                 |                      |                                  |
| Corporate income tax                                     | 3,524,501                    | -                        | (3,524,501)                     | 3,524,501            | -                                |
| Excise tax on minerals                                   | 6,198,968                    | _                        | (6,198,968)                     | _                    | (6,198,968)                      |
| Withholding<br>tax - Foreign<br>shareholder<br>dividends | -                            | -                        | -                               | -                    | -                                |
| Withholding tax -<br>Royalties to claim<br>owners        | -                            | -                        | -                               | -                    | -                                |
| Subtotal   | 9,723,469                    | _                        | (9,723,469)                     | 3,524,501            | (6,198,968)                      |
| BOC  |                              |                          |                                 |                      |                                  |
| Customs duties   | -                            | 58,451,846               | 58,451,846                      | -                    | 58,451,846                       |
| VAT on imported materials and equipment                  | -                            | 310,927,387              | 310,927,387                     | -                    | 310,927,387                      |
| Subtotal   | -                            | 369,379,233              | 369,379,233                     | -                    | 369,379,233                      |
| LGU  |                              |                          |                                 |                      |                                  |
| Local business tax                                       | 11,127,611                   | 10,014,418               | (1,113,193)                     | 219,934              | (825,042)                        |
| Real property tax - Basic                                | 3,836,238                    | 19,859,106               | 16,022,868                      | _                    | 16,022,868                       |

| 2016   | Per Participating<br>Company | Per Government<br>Agency | Variance Pre-<br>reconciliation | Reconciled<br>Amount | Variance post-<br>reconciliation |
|--|------------------------------|--------------------------|---------------------------------|----------------------|----------------------------------|
| Real property tax -<br>Special Education<br>Fund (SEF) | 3,836,238                    | 19,859,106               | 16,022,868                      | -                    | 16,022,868                       |
| Subtotal   | 18,800,087                   | 49,732,630               | 30,932,543                      | 219,934              | 31,220,694                       |
| MGB  |                              |                          |                                 |                      |                                  |
| Royalty on mineral reservation                         | -                            | -                        | -                               | -                    | -                                |
| NCIP   |                              |                          |                                 |                      |                                  |
| Royalty for IPs  | -                            | -                        | -                               | -                    | -                                |
| Total Non-metallic                                     | 28,523,556                   | 419,111,863              | 390,588,307                     | 3,744,435            | 394,400,959                      |
| Oil and gas  |                              |                          |                                 |                      |                                  |
| BIR  |                              |                          |                                 |                      |                                  |
| Corporate income tax                                   | 5,978,583,364                | 5,978,583,364            | -                               | 5,978,583,364        | -                                |
| Withholding tax -<br>Profit remittance<br>to principal | 1,778,486,445                | 1,778,486,445            | -                               | 1,778,486,445        | -                                |
| Subtotal   | 7,757,069,809                | 7,757,069,809            | -                               | 7,757,069,809        | -                                |
| DOE  |                              |                          |                                 |                      |                                  |
| Government share from oil and gas production           | 13,285,619,301               | 13,290,465,188           | 4,845,887                       | 13,265,524,122       | 16,153,700                       |
| Total  | 21,042,689,110               | 21,047,534,997           | 4,845,887                       | 21,022,593,931       | 16,153,700                       |

Table 131. Summary of reconciliation results per entity

| 2015                                   | Per Participating<br>Company | Per Government<br>Agency | Variance Pre-<br>reconciliation | Reconciled Amount | Variance post-<br>reconciliation |
|--|------------------------------|--------------------------|---------------------------------|-------------------|----------------------------------|
| BIR                                    |                              |                          |                                 |                   |                                  |
| Metallic                               |                              |                          |                                 |                   |                                  |
| Chromite                               |                              |                          |                                 |                   |                                  |
| Cambayas<br>Mining Corp.               | -                            | -                        | -                               | -                 | -                                |
| Krominco,<br>Inc.                      | 811,268                      | -                        | (811,268)                       | 811,268           | -                                |
| Techiron<br>Resources,<br>Inc.         | -                            | -                        | -                               | -                 | -                                |
| Subtotal                               | 811,268                      | -                        | (811,268)                       | 811,268           | -                                |
| Copper / Gold /                        | Silver / Zinc                |                          |                                 |                   |                                  |
| Apex Mining<br>Company,<br>Inc.        | 59,991,605                   | 56,676,886               | (3,314,719)                     | 11,432,158        | (3,357,219)                      |
| Benguet<br>Corporation -<br>Acupan     | -                            | -                        | -                               | -                 | -                                |
| Carmen<br>Copper<br>Corporation        | 248,649,541                  | 224,252,349              | (24,397,192)                    | 36,830,750        | (24,397,192)                     |
| Filminera<br>Resources<br>Corporation  | 344,343,541                  | 261,550,160              | (82,793,381)                    | 344,343,541       | -                                |
| Greenstone<br>Resources<br>Corporation | 64,176,328                   | 2,251,721                | (61,924,607)                    | 54,490,441        | -                                |

| 2015   | Per Participating<br>Company | Per Government<br>Agency | Variance Pre-<br>reconciliation | Reconciled Amount | Variance post-<br>reconciliation |
|--|------------------------------|--------------------------|---------------------------------|-------------------|----------------------------------|
| Lepanto<br>Consolidated<br>Mining<br>Company   | 23,002,737                   | 23,002,737               | -                               | 23,002,737        | -                                |
| OceanaGold (Phils.), Inc.  | 260,921,814                  | -                        | (260,921,814)                   | 260,921,814       | -                                |
| Philex Mining<br>Corporation   | 472,186,250                  | 440,397,310              | (31,788,940)                    | 381,027,238       | -                                |
| Philsaga<br>Mining<br>Corporation  | 796,991                      | 796,991                  | -                               | 796,991           | -                                |
| Subtotal   | 1,474,068,807                | 1,008,928,154            | (465,140,653)                   | 1,112,845,670     | (27,754,411)                     |
| Nickel   |                              |                          |                                 |                   |                                  |
| AAM-Phil<br>Natural<br>Resources<br>Exploration<br>and<br>Development<br>Corporation | 4,674,757                    | 4,674,757                | -                               | 4,674,757         | -                                |
| Adnama<br>Mining<br>Resources<br>Incorporated  | -                            | -                        | -                               | -                 | -                                |
| Agata Mining<br>Ventures Inc.  | 19,718,536                   | -                        | (19,718,536)                    | 18,987,761        | (730,775)                        |
| BenguetCorp<br>Nickel Mines,<br>Inc.   | 140,538,445                  | 137,871,405              | (2,667,040)                     | 137,871,405       | -                                |
| Berong<br>Nickel Corp.   | 521,662,475                  | 480,389,246              | (41,273,229)                    | 480,389,246       | (30,624,251)                     |
| Cagdianao<br>Mining<br>Corporation   | 315,457,376                  | 315,578,330              | 120,954                         | 315,457,377       | -                                |
| Carrascal<br>Nickel<br>Corporation   | 61,488,938                   | 68,881,614               | 7,392,676                       | 68,881,614        | -                                |
| Century<br>Peak<br>Corporation -<br>Casiguran  | -                            | -                        | -                               | -                 | -                                |
| Century<br>Peak<br>Corporation -<br>Esperanza  | -                            | -                        | -                               | -                 | -                                |
| Citinickel<br>Mines and<br>Development<br>Corp.                                      | -                            | -                        | -                               | -                 | -                                |
| CTP Construction and Mining Corporation - Adlay                                      | <u>-</u>                     | _                        | _                               | -                 | <u>-</u>                         |
| CTP Construction and Mining Corporation - Dahican                                    | -                            | -                        | -                               | -                 | -                                |
| Eramen<br>Minerals, Inc.   | -                            | -                        | -                               | -                 | -                                |

| 2015  | Per Participating<br>Company | Per Government<br>Agency | Variance Pre-<br>reconciliation | Reconciled Amount | Variance post-<br>reconciliation |
|---|------------------------------|--------------------------|---------------------------------|-------------------|----------------------------------|
| Hinatuan<br>Mining<br>Corporation                       | 220,051,241                  | 220,051,241              | -                               | 220,051,241       | -                                |
| Libjo Mining<br>Corporation                             | 11,418,220                   | 9,164,237                | (2,253,983)                     | -                 | (2,253,983)                      |
| LNL<br>Archipelago<br>Minerals, Inc.                    | 54,402,905                   | 70,061,898               | 15,658,993                      | 73,104,421        | -                                |
| Marcventures Mining and Development Corporation         | 57,953,550                   | 62,582,262               | 4,628,712                       | 62,582,262        | -                                |
| Oriental<br>Synergy<br>Mining<br>Corporation            | -                            | -                        | _                               | -                 | -                                |
| Oriental<br>Vision Mining<br>Philippines<br>Corporation | -                            | -                        | _                               | -                 | -                                |
| Platinum<br>Group Metals<br>Corporation                 | 130,638,777                  | 120,481,895              | (10,156,882)                    | 120,481,894       | -                                |
| Rio Tuba<br>Nickel Mining<br>Corp.                      | 799,279,690                  | 731,553,922              | (67,725,768)                    | 755,401,341       | -                                |
| Sinosteel<br>Phils. H.<br>Y. Mining<br>Corporation      | 1,782,100                    | -                        | (1,782,100)                     | 1,782,100         | -                                |
| SR Metals,<br>Inc.                                      | 89,296,602                   | 58,534,496               | (30,762,106)                    | 89,761,267        | -                                |
| Taganito<br>Mining<br>Corporation                       | 740,820,101                  | 694,345,101              | (46,475,000)                    | 742,690,496       | -                                |
| Wellex Mining<br>Corporation                            | -                            | -                        | -                               | -                 | -                                |
| Westernshore<br>Nickel<br>Corporation                   | -                            | -                        | -                               | -                 | -                                |
| Zambales<br>Diversified<br>Metals<br>Corporation        | 2,854,883                    | 2,854,883                | -                               | 2,854,883         | -                                |
| Subtotal  | 3,172,038,596                | 2,977,025,287            | (195,013,309)                   | 3,094,972,065     | (33,609,009)                     |
| Other metallic mi                                       | ning entities                |                          |                                 |                   |                                  |
| Leyte<br>Ironsand<br>Corporation                        | 4,667                        | 4,667                    | -                               | 4,667             | -                                |
| Ore Asia<br>Mining &<br>Development<br>Corporation      | -                            | 5,931,831                | 5,931,831                       | -                 | 5,931,831                        |
| Philippine<br>Mining<br>Development<br>Corporation      | -                            | 15,748,272               | 15,748,272                      | -                 | 15,748,272                       |
| Subtotal  | 4,667                        | 21,684,770               | 21,680,103                      | 4,667             | 21,680,103                       |
|   |                              |                          |                                 |                   |                                  |

| 2015   | Per Participating<br>Company | Per Government<br>Agency | Variance Pre-<br>reconciliation | Reconciled Amount | Variance post-<br>reconciliation |
|--|------------------------------|--------------------------|---------------------------------|-------------------|----------------------------------|
| Non-metallic (B                                    | asalt / Limestone)           |                          |                                 |                   |                                  |
| Concrete<br>Aggregates<br>Corp.                    | 589,088                      | -                        | (589,088)                       | 589,088           | -                                |
| Eagle<br>Cement<br>Corporation                     | -                            | -                        | -                               | -                 | -                                |
| Holcim<br>Mining and<br>Development<br>Corporation | -                            | -                        | -                               | -                 | -                                |
| Lafarge<br>Holcim<br>Aggregates,<br>Inc.           | 156,123,009                  | -                        | (156,123,009)                   | -                 | (156,123,009)                    |
| Solid Cement<br>Corp.                              | 127,348,702                  | -                        | (127,348,702)                   | -                 | (127,348,702)                    |
| Total Non-<br>metallic                             | 284,060,799                  | -                        | (284,060,799)                   | 589,088           | (283,471,711)                    |
| вос  |                              |                          |                                 |                   |                                  |
| Metallic   |                              |                          |                                 |                   |                                  |
| Chromite   |                              |                          |                                 |                   |                                  |
| Cambayas<br>Mining Corp.                           | -                            | -                        | -                               | -                 | -                                |
| Krominco,<br>Inc.                                  | 147,498                      | 147,498                  | -                               | 147,498           | -                                |
| Techiron<br>Resources,<br>Inc.                     | -                            | -                        | -                               | -                 | -                                |
| Subtotal   | 147,498                      | 147,498                  | -                               | 147,498           | -                                |
| Copper / Gold /                                    | Silver / Zinc                |                          |                                 |                   |                                  |
| Apex Mining<br>Company,<br>Inc.                    | 103,241,238                  | 105,232,304              | 1,991,066                       | -                 | 1,991,066                        |
| Benguet<br>Corporation -<br>Acupan                 | -                            | -                        | -                               | -                 | -                                |
| Carmen<br>Copper<br>Corporation                    | 137,885,913                  | 139,187,248              | 1,301,335                       | 137,885,913       | -                                |
| Filminera<br>Resources<br>Corporation              | 52,593                       | 52,093                   | (500)                           | 52,593            | -                                |
| Greenstone<br>Resources<br>Corporation             | 26,790,182                   | 27,406,021               | 615,839                         | 26,304,119        | -                                |
| Lepanto<br>Consolidated<br>Mining<br>Company       | 32,545,295                   | 32,251,775               | (293,520)                       | 32,182,206        | -                                |
| OceanaGold<br>(Phils.), Inc.                       | 123,789,191                  | 122,397,428              | (1,391,763)                     | 123,738,068       | -                                |
| Philex Mining<br>Corporation                       | 114,655,287                  | -                        | (114,655,287)                   | 115,773,374       | -                                |
| Philsaga<br>Mining<br>Corporation                  | 44,182,271                   | 54,291,400               | 10,109,129                      | -                 | 10,109,129                       |
| Subtotal   | 583,141,970                  | 480,818,269              | (102,323,701)                   | 435,936,273       | 12,100,195                       |

| 2015   | Per Participating<br>Company | Per Government<br>Agency | Variance Pre-<br>reconciliation | Reconciled Amount | Variance post-<br>reconciliation |
|--|------------------------------|--------------------------|---------------------------------|-------------------|----------------------------------|
| Nickel   |                              |                          |                                 |                   |                                  |
| AAM-Phil Natural Resources Exploration and Development Corporation | -                            | -                        | _                               | -                 | -                                |
| Adnama<br>Mining<br>Resources<br>Incorporated                      | _                            | 949,456                  | 949,456                         | -                 | 949,456                          |
| Agata Mining<br>Ventures Inc.                                      | -                            | -                        | -                               | -                 | -                                |
| BenguetCorp<br>Nickel Mines,<br>Inc.                               | -                            | -                        | -                               | -                 | -                                |
| Berong<br>Nickel Corp.   | -                            | -                        | -                               | -                 | -                                |
| Cagdianao<br>Mining<br>Corporation                                 | 16,817,602                   | 16,490,969               | (326,633)                       | 17,070,771        | -                                |
| Carrascal<br>Nickel<br>Corporation                                 | -                            | -                        | -                               | -                 | -                                |
| Century<br>Peak<br>Corporation -<br>Casiguran                      | -                            | -                        | -                               | -                 | -                                |
| Century<br>Peak<br>Corporation -<br>Esperanza                      | -                            | -                        | -                               | -                 | -                                |
| Citinickel<br>Mines and<br>Development<br>Corp.                    | -                            | -                        | -                               | -                 | -                                |
| CTP Construction and Mining Corporation - Adlay                    | -                            | -                        | -                               | -                 | -                                |
| CTP Construction and Mining Corporation - Dahican                  | -                            | _                        | _                               | -                 | _                                |
| Eramen<br>Minerals, Inc.   | -                            | -                        | -                               | -                 | -                                |
| Hinatuan<br>Mining<br>Corporation                                  | 25,785,321                   | 25,795,396               | 10,075                          | 23,079,711        | -                                |
| Libjo Mining<br>Corporation  | -                            | -                        | -                               | -                 | -                                |
| LNL<br>Archipelago<br>Minerals, Inc.                               | -                            | -                        | -                               | -                 | -                                |
| Marcventures<br>Mining and<br>Development<br>Corporation           | 351,915                      | -                        | (351,915)                       | -                 | (351,915)                        |

| 2015   | Per Participating<br>Company | Per Government<br>Agency | Variance Pre-<br>reconciliation | Reconciled Amount | Variance post-<br>reconciliation |
|--|------------------------------|--------------------------|---------------------------------|-------------------|----------------------------------|
| Oriental<br>Synergy<br>Mining<br>Corporation       | -                            | -                        | -                               | -                 | -                                |
| Oriental Vision Mining Philippines Corporation     | -                            | -                        | -                               | -                 | -                                |
| Platinum<br>Group Metals<br>Corporation            | -                            | -                        | -                               | _                 | -                                |
| Rio Tuba<br>Nickel Mining<br>Corp.                 | 6,563,805                    | -                        | (6,563,805)                     | 7,067,488         | -                                |
| Sinosteel<br>Phils. H.<br>Y. Mining<br>Corporation | -                            | -                        | -                               | -                 | -                                |
| SR Metals,<br>Inc.                                 | -                            | -                        | -                               | -                 | -                                |
| Taganito<br>Mining<br>Corporation                  | 34,972,857                   | 34,971,655               | (1,202)                         | 34,971,655        | -                                |
| Wellex Mining<br>Corporation                       | -                            | -                        | -                               | -                 | -                                |
| Westernshore<br>Nickel<br>Corporation              | -                            | -                        | -                               | -                 | -                                |
| Zambales<br>Diversified<br>Metals<br>Corporation   | -                            | -                        | -                               | -                 | -                                |
| Subtotal   | 84,491,500                   | 78,207,476               | (6,284,024)                     | 82,189,625        | 597,541                          |
| Other metallic m                                   | ining entities               |                          |                                 |                   |                                  |
| Leyte<br>Ironsand<br>Corporation                   | -                            | -                        | -                               | -                 | -                                |
| Ore Asia<br>Mining &<br>Development<br>Corporation | -                            | 4,128,975                | 4,128,975                       | -                 | 4,128,975                        |
| Philippine<br>Mining<br>Development<br>Corporation | -                            | -                        | -                               | -                 | -                                |
| Subtotal   | -                            | 4,128,975                | 4,128,975                       | _                 | 4,128,975                        |
| Total Metallic                                     | 667,780,968                  | 563,302,218              | (104,478,750)                   | 518,273,396       | 16,826,711                       |
|  | asalt / Limestone)           |                          |                                 |                   |                                  |
| Concrete<br>Aggregates<br>Corp.                    | -                            | -                        | -                               | -                 | -                                |
| Eagle<br>Cement<br>Corporation                     |                              |                          | _                               |                   | _                                |
| Holcim<br>Mining and<br>Development<br>Corporation | -                            | -                        | -                               | -                 | -                                |

| 2015   | Per Participating<br>Company | Per Government<br>Agency | Variance Pre-<br>reconciliation | Reconciled Amount | Variance post-<br>reconciliation |
|--|------------------------------|--------------------------|---------------------------------|-------------------|----------------------------------|
| Lafarge<br>Holcim<br>Aggregates,<br>Inc.   | -                            | -                        | -                               | -                 | -                                |
| Solid Cement<br>Corp.  | 107,192,871                  | 98,962,636               | (8,230,235)                     | 57,514,531        | -                                |
| Total Non-<br>metallic   | 107,192,871                  | 98,962,636               | (8,230,235)                     | 57,514,531        | -                                |
| LGU  |                              |                          |                                 |                   |                                  |
| Metallic   |                              |                          |                                 |                   |                                  |
| Chromite   |                              |                          |                                 |                   |                                  |
| Cambayas<br>Mining Corp.   | -                            | 3,376,255                | 3,376,255                       | -                 | 3,376,255                        |
| Krominco,<br>Inc.  | 658,091                      | 635,757                  | (22,334)                        | 658,091           | -                                |
| Techiron<br>Resources,<br>Inc.   | -                            | -                        | -                               | -                 | -                                |
| Subtotal   | 658,091                      | 4,012,012                | 3,353,921                       | 658,091           | 3,376,255                        |
| Copper / Gold /  | Silver / Zinc                |                          |                                 |                   |                                  |
| Apex Mining<br>Company,<br>Inc.  | 29,976,698                   | 6,225,373                | (23,751,325)                    | -                 | (23,751,325)                     |
| Benguet<br>Corporation -<br>Acupan   | -                            | -                        | -                               | -                 | -                                |
| Carmen<br>Copper<br>Corporation  | 84,331,793                   | -                        | (84,331,793)                    | 92,143,834        | -                                |
| Filminera<br>Resources<br>Corporation  | 54,973,229                   | -                        | (54,973,229)                    | 54,973,229        | -                                |
| Greenstone<br>Resources<br>Corporation   | 3,565,590                    | 4,283,794                | 718,204                         | 3,516,040         | -                                |
| Lepanto<br>Consolidated<br>Mining<br>Company   | 9,564,013                    | -                        | (9,564,013)                     | -                 | (9,564,013)                      |
| OceanaGold<br>(Phils.), Inc.   | -                            | 76,500,000               | 76,500,000                      | 8,464,245         | -                                |
| Philex Mining<br>Corporation   | 32,340,155                   | 72,893,113               | 40,552,958                      | 31,268,313        | -                                |
| Philsaga<br>Mining<br>Corporation  | 32,546,624                   | 29,136,271               | (3,410,353)                     | -                 | (3,410,353)                      |
| Subtotal   | 247,298,102                  | 189,038,551              | (58,259,551)                    | 190,365,661       | (36,725,691)                     |
| Nickel   |                              |                          |                                 |                   |                                  |
| AAM-Phil<br>Natural<br>Resources<br>Exploration<br>and<br>Development<br>Corporation | 3,566,286                    | 2,787,646                | (778,640)                       | 3,566,286         | 29,758                           |

| 2015   | Per Participating<br>Company | Per Government<br>Agency | Variance Pre-<br>reconciliation | Reconciled Amount | Variance post-<br>reconciliation |
|--|------------------------------|--------------------------|---------------------------------|-------------------|----------------------------------|
| Adnama<br>Mining<br>Resources<br>Incorporated            | -                            | 85,877                   | 85,877                          | -                 | 85,877                           |
| Agata Mining<br>Ventures Inc.                            | 1,280,185                    | 1,286,685                | 6,500                           | 1,286,685         | -                                |
| BenguetCorp<br>Nickel Mines,<br>Inc.                     | 1,515,931                    | 3,175,160                | 1,659,229                       | -                 | 1,659,229                        |
| Berong<br>Nickel Corp.                                   | 13,063,819                   | -                        | (13,063,819)                    | -                 | (13,063,819)                     |
| Cagdianao<br>Mining<br>Corporation                       | 28,960,102                   | 28,052,133               | (907,969)                       | 28,946,902        | -                                |
| Carrascal<br>Nickel<br>Corporation                       | 33,650,462                   | 8,299,672                | (25,350,790)                    | 6,000,000         | 34,609                           |
| Century<br>Peak<br>Corporation -<br>Casiguran            | -                            | -                        | -                               | -                 | -                                |
| Century<br>Peak<br>Corporation -<br>Esperanza            | -                            | -                        | -                               | -                 | -                                |
| Citinickel<br>Mines and<br>Development<br>Corp.          | _                            | 843,538                  | 843,538                         | _                 | 843,538                          |
| CTP Construction and Mining Corporation - Adlay          | -                            | 8,236,510                | 8,236,510                       | -                 | 8,236,510                        |
| CTP Construction and Mining Corporation - Dahican        | -                            | -                        | -                               | -                 | -                                |
| Eramen<br>Minerals, Inc.                                 | -                            | -                        | -                               | -                 | -                                |
| Hinatuan<br>Mining<br>Corporation                        | 36,885,635                   | 35,583,534               | (1,302,101)                     | 35,383,074        | -                                |
| Libjo Mining<br>Corporation                              | 1,251,324                    | 3,212,152                | 1,960,828                       | 59,208            | 1,960,828                        |
| LNL<br>Archipelago<br>Minerals, Inc.                     | 675                          | -                        | (675)                           | 1,175             | -                                |
| Marcventures<br>Mining and<br>Development<br>Corporation | 9,950,029                    | 357,594                  | (9,592,435)                     | -                 | (9,592,435)                      |
| Oriental<br>Synergy<br>Mining<br>Corporation             | -                            | 1,000,000                | 1,000,000                       | -                 | 1,000,000                        |
| Oriental Vision Mining Philippines Corporation           | -                            | -                        | -                               | -                 | -                                |

| 2015   | Per Participating<br>Company | Per Government<br>Agency | Variance Pre-<br>reconciliation | Reconciled Amount | Variance post-<br>reconciliation |
|--|------------------------------|--------------------------|---------------------------------|-------------------|----------------------------------|
| Platinum<br>Group Metals<br>Corporation            | 1,091,230                    | 319,570                  | (771,660)                       | 303,444           | -                                |
| Rio Tuba<br>Nickel Mining<br>Corp.                 | 37,468,899                   | 8,983,012                | (28,485,887)                    | 37,418,123        | -                                |
| Sinosteel<br>Phils. H.<br>Y. Mining<br>Corporation | 1,680,604                    | 592,008                  | (1,088,596)                     | 1,698,227         | -                                |
| SR Metals,<br>Inc.                                 | 42,973,932                   | 31,840,763               | (11,133,169)                    | 40,845,053        | -                                |
| Taganito<br>Mining<br>Corporation                  | 65,901,574                   | 70,935,317               | 5,033,743                       | 66,275,422        | -                                |
| Wellex Mining<br>Corporation                       | -                            | 2,642,316                | 2,642,316                       | -                 | 2,642,316                        |
| Westernshore<br>Nickel<br>Corporation              | -                            | -                        | -                               | -                 | -                                |
| Zambales<br>Diversified<br>Metals<br>Corporation   | 3,766,611                    | -                        | (3,766,611)                     | -                 | (3,766,611)                      |
| Subtotal   | 283,007,298                  | 208,233,487              | (74,773,811)                    | 221,783,599       | (9,930,200)                      |
| Other metallic mi                                  | ning entities                |                          |                                 |                   |                                  |
| Leyte<br>Ironsand<br>Corporation                   | 1,034,749                    | 884,280                  | (150,469)                       | 884,034           | -                                |
| Ore Asia<br>Mining &<br>Development<br>Corporation | -                            | -                        | -                               | -                 | -                                |
| Philippine<br>Mining<br>Development<br>Corporation | -                            | -                        | -                               | -                 | -                                |
| Subtotal   | 1,034,749                    | 884,280                  | (150,469)                       | 884,034           | -                                |
| Total Metallic                                     | 531,998,240                  | 402,168,330              | (129,829,910)                   | 413,691,385       | (43,279,636)                     |
| Non-metallic (B                                    | asalt / Limestone)           |                          |                                 |                   |                                  |
| Concrete<br>Aggregates<br>Corp.                    | 3,114,254                    | 3,156,912                | 42,658                          | 131,210           | 320,212                          |
| Eagle<br>Cement<br>Corporation                     | -                            | -                        | -                               | -                 | -                                |
| Holcim<br>Mining and<br>Development<br>Corporation | -                            | -                        | -                               | -                 | -                                |
| Lafarge<br>Holcim<br>Aggregates,<br>Inc.           | 14,557,614                   | -                        | (14,557,614)                    | -                 | (14,557,614)                     |
| Solid Cement<br>Corp.                              | 15,865,724                   | 15,799,002               | (66,722)                        | 15,799,002        | -                                |
| Total Non-<br>metallic                             | 33,537,592                   | 18,955,914               | (14,581,678)                    | 15,930,212        | (14,237,402)                     |

| 2015   | Per Participating<br>Company | Per Government<br>Agency | Variance Pre-<br>reconciliation | Reconciled Amount | Variance post-<br>reconciliation |
|--|------------------------------|--------------------------|---------------------------------|-------------------|----------------------------------|
| MGB  |                              |                          |                                 |                   |                                  |
| Metallic   |                              |                          |                                 |                   |                                  |
| Chromite   |                              |                          |                                 |                   |                                  |
| Cambayas<br>Mining Corp.   | -                            | -                        | -                               | -                 | -                                |
| Krominco,<br>Inc.  | 2,190,821                    | 2,190,821                | -                               | 2,190,821         | _                                |
| Techiron<br>Resources,<br>Inc.   | -                            | -                        | -                               | -                 | -                                |
| Subtotal   | 2,190,821                    | 2,190,821                | -                               | 2,190,821         | -                                |
| Copper / Gold /  | Silver / Zinc                |                          |                                 |                   |                                  |
| Apex Mining<br>Company,<br>Inc.  | -                            | -                        | -                               | -                 | -                                |
| Benguet<br>Corporation -<br>Acupan   | -                            | -                        | -                               | -                 | -                                |
| Carmen<br>Copper<br>Corporation  | -                            | -                        | -                               | -                 | -                                |
| Filminera<br>Resources<br>Corporation  | -                            | -                        | _                               | -                 | -                                |
| Greenstone<br>Resources<br>Corporation   | -                            | -                        | -                               | -                 | -                                |
| Lepanto<br>Consolidated<br>Mining<br>Company   | -                            | -                        | -                               | -                 | -                                |
| OceanaGold<br>(Phils.), Inc.   | -                            | -                        | -                               | -                 | _                                |
| Philex Mining<br>Corporation   | -                            | -                        | -                               | -                 | -                                |
| Philsaga<br>Mining<br>Corporation  | -                            | -                        | -                               | -                 | -                                |
| Subtotal   | -                            | -                        | -                               | -                 | -                                |
| Nickel   |                              |                          |                                 |                   |                                  |
| AAM-Phil<br>Natural<br>Resources<br>Exploration<br>and<br>Development<br>Corporation | 10,052,275                   | 9,328,807                | (723,468)                       | 9,328,807         | _                                |
| Adnama<br>Mining<br>Resources<br>Incorporated  | -                            | 44,425,165               | 44,425,165                      | -                 | 44,425,165                       |
| Agata Mining<br>Ventures Inc.  | -                            | -                        | -                               | -                 | -                                |
| BenguetCorp<br>Nickel Mines,<br>Inc.   | 119,525,965                  | 118,698,774              | (827,191)                       | 118,698,774       | -                                |
| Berong<br>Nickel Corp.   | -                            | -                        | -                               | -                 | -                                |

241

| 2015  | Per Participating<br>Company | Per Government<br>Agency | Variance Pre-<br>reconciliation | Reconciled Amount | Variance post-<br>reconciliation |
|---|------------------------------|--------------------------|---------------------------------|-------------------|----------------------------------|
| Cagdianao<br>Mining<br>Corporation                          | 117,510,021                  | 117,109,704              | (400,317)                       | 117,510,021       | -                                |
| Carrascal<br>Nickel<br>Corporation                          | 103,782,826                  | 107,961,596              | 4,178,770                       | 107,961,596       | -                                |
| Century<br>Peak<br>Corporation -<br>Casiguran               | -                            | -                        | -                               | -                 | -                                |
| Century Peak Corporation - Esperanza                        | -                            | 8,553,503                | 8,553,503                       | -                 | 8,553,503                        |
| Citinickel<br>Mines and<br>Development<br>Corp.             | -                            | -                        | -                               | -                 | -                                |
| CTP<br>Construction<br>and Mining<br>Corporation -<br>Adlay | -                            | -                        | -                               | -                 | -                                |
| CTP Construction and Mining Corporation - Dahican           | -                            | -                        | -                               | -                 | -                                |
| Eramen<br>Minerals, Inc.                                    | -                            | -                        | -                               | -                 | -                                |
| Hinatuan<br>Mining<br>Corporation                           | 115,741,126                  | 110,920,612              | (4,820,514)                     | 110,255,462       | -                                |
| Libjo Mining<br>Corporation                                 | 15,152,363                   | 15,791,732               | 639,369                         | -                 | 639,369                          |
| LNL<br>Archipelago<br>Minerals, Inc.                        | -                            | -                        | -                               | -                 | -                                |
| Marcventures<br>Mining and<br>Development<br>Corporation    | -                            | -                        | -                               | -                 | -                                |
| Oriental<br>Synergy<br>Mining<br>Corporation                | -                            | -                        | -                               | -                 | -                                |
| Oriental<br>Vision Mining<br>Philippines<br>Corporation     | _                            | -                        | _                               | -                 | -                                |
| Platinum<br>Group Metals<br>Corporation                     | 322,681,666                  | 322,681,666              | -                               | 322,681,666       | -                                |
| Rio Tuba<br>Nickel Mining<br>Corp.                          | -                            | -                        | -                               | -                 | _                                |
| Sinosteel<br>Phils. H.<br>Y. Mining<br>Corporation          | 2,079,685                    | -                        | (2,079,685)                     | 2,079,685         | -                                |
| SR Metals,<br>Inc.  | -                            | -                        | -                               | -                 | -                                |

| 2015  | Per Participating<br>Company | Per Government<br>Agency | Variance Pre-<br>reconciliation | Reconciled Amount | Variance post-<br>reconciliation |
|---|------------------------------|--------------------------|---------------------------------|-------------------|----------------------------------|
| Taganito<br>Mining<br>Corporation   | 253,490,030                  | 238,427,163              | (15,062,867)                    | 253,490,030       | -                                |
| Wellex Mining<br>Corporation  | -                            | -                        | -                               | -                 | -                                |
| Westernshore<br>Nickel<br>Corporation   | -                            | -                        | -                               | -                 | -                                |
| Zambales<br>Diversified<br>Metals<br>Corporation  | 1,071,280                    | -                        | (1,071,280)                     | -                 | (1,071,280)                      |
| Subtotal  | 1,061,087,237                | 1,093,898,722            | 32,811,485                      | 1,042,006,041     | 52,546,757                       |
| Other metallic m  | ning entities                |                          |                                 |                   |                                  |
| Leyte<br>Ironsand<br>Corporation  | -                            | -                        | -                               | -                 | -                                |
| Ore Asia<br>Mining &<br>Development<br>Corporation  | -                            | -                        | -                               | -                 | -                                |
| Philippine<br>Mining<br>Development<br>Corporation  | -                            | -                        | -                               | -                 | -                                |
| Subtotal  |                              |                          |                                 |                   | <u>-</u>                         |
| Total Metallic  | 1,063,278,058                | 1,096,089,543            | 32,811,485                      | 1,044,196,862     | 52,546,757                       |
| Non-metallic (B   | asalt / Limestone)           |                          |                                 |                   |                                  |
| Concrete<br>Aggregates<br>Corp.   | -                            | -                        | -                               | -                 | -                                |
| Eagle<br>Cement<br>Corporation  | -                            | -                        | -                               | -                 | -                                |
| Holcim<br>Mining and<br>Development<br>Corporation  | -                            | -                        | -                               | -                 | -                                |
| Lafarge<br>Holcim<br>Aggregates,  | -                            | -                        | -                               | -                 | -                                |
| INC.  |                              |                          |                                 |                   |                                  |
| Inc. Solid Cement Corp.   | -                            | _                        | -                               | =                 | -                                |
| Solid Cement  | -                            | -                        | -                               | -                 | -                                |
| Solid Cement<br>Corp.   | -                            | -                        | -                               | -                 | -                                |
| Solid Cement<br>Corp.<br>Total Non-<br>metallic   | -                            | -                        | -                               | -                 | -                                |
| Solid Cement<br>Corp.<br>Total Non-<br>metallic   | -                            | -                        | -                               | -                 | -                                |
| Solid Cement<br>Corp.  Total Non-<br>metallic  NCIP  Metallic                                     | -                            | -                        | -                               | -                 | -                                |
| Solid Cement<br>Corp.  Total Non-<br>metallic  NCIP  Metallic  Chromite  Cambayas                 | -                            | -                        | -                               | -                 | -                                |
| Solid Cement Corp.  Total Nonmetallic  NCIP  Metallic  Chromite  Cambayas Mining Corp.  Krominco, | -<br>-<br>-                  | -<br>-                   | -                               | -                 | -                                |

| 2015   | Per Participating<br>Company | Per Government<br>Agency | Variance Pre-<br>reconciliation | Reconciled Amount | Variance post-<br>reconciliation |
|--|------------------------------|--------------------------|---------------------------------|-------------------|----------------------------------|
| Copper / Gold /  | Silver / Zinc                |                          |                                 |                   |                                  |
| Apex Mining<br>Company,<br>Inc.  | 7,839,606                    | 8,250,000                | 410,394                         | -                 | 410,394                          |
| Benguet<br>Corporation -<br>Acupan   | -                            | -                        | -                               | -                 | -                                |
| Carmen<br>Copper<br>Corporation  | -                            | _                        | -                               | -                 | -                                |
| Filminera<br>Resources<br>Corporation  | -                            | -                        | -                               | -                 | -                                |
| Greenstone<br>Resources<br>Corporation   | 26,158,897                   | -                        | (26,158,897)                    | 26,158,897        | -                                |
| Lepanto<br>Consolidated<br>Mining<br>Company   | _                            | _                        | -                               | -                 | -                                |
| OceanaGold<br>(Phils.), Inc.   | -                            | -                        | -                               | -                 | -                                |
| Philex Mining<br>Corporation   | 25,797,067                   | -                        | (25,797,067)                    | -                 | (25,797,067)                     |
| Philsaga<br>Mining<br>Corporation  | -                            | -                        | -                               | -                 | -                                |
| Subtotal   | 59,795,570                   | 8,250,000                | (51,545,570)                    | 26,158,897        | (25,386,673)                     |
| Nickel   |                              |                          |                                 |                   |                                  |
| AAM-Phil<br>Natural<br>Resources<br>Exploration<br>and<br>Development<br>Corporation | -                            | -                        | -                               | -                 | -                                |
| Adnama<br>Mining<br>Resources<br>Incorporated  | -                            | -                        | -                               | -                 | -                                |
| Agata Mining<br>Ventures Inc.  | 3,603,876                    | -                        | (3,603,876)                     | -                 | (3,603,876)                      |
| BenguetCorp<br>Nickel Mines,<br>Inc.   | -                            | -                        | -                               | -                 | -                                |
| Berong<br>Nickel Corp.   | 30,624,251                   | -                        | (30,624,251)                    | -                 | (30,624,251)                     |
| Cagdianao<br>Mining<br>Corporation   | -                            | -                        | -                               | -                 | -                                |
| Carrascal<br>Nickel<br>Corporation   | 38,424,592                   | -                        | (38,424,592)                    | _                 | (38,424,592)                     |
| Century<br>Peak<br>Corporation -<br>Casiguran  | -                            | -                        | -                               | -                 | -                                |
| Century<br>Peak<br>Corporation -<br>Esperanza  | -                            | -                        | -                               | -                 | -                                |

| 2015  | Per Participating<br>Company | Per Government<br>Agency | Variance Pre-<br>reconciliation | Reconciled Amount | Variance post-<br>reconciliation |
|---|------------------------------|--------------------------|---------------------------------|-------------------|----------------------------------|
| Citinickel<br>Mines and<br>Development<br>Corp.             | -                            | -                        | -                               | -                 | -                                |
| CTP<br>Construction<br>and Mining<br>Corporation -<br>Adlay | -                            | -                        | -                               | -                 | -                                |
| CTP Construction and Mining Corporation - Dahican           | -                            | -                        | -                               | -                 | -                                |
| Eramen<br>Minerals, Inc.                                    | -                            | -                        | -                               | -                 | -                                |
| Hinatuan<br>Mining<br>Corporation                           | -                            | -                        | -                               | -                 | -                                |
| Libjo Mining<br>Corporation                                 | -                            | -                        | _                               | _                 | -                                |
| LNL<br>Archipelago<br>Minerals, Inc.                        | -                            | -                        | -                               | -                 | -                                |
| Marcventures<br>Mining and<br>Development<br>Corporation    | 23,086,520                   | -                        | (23,086,520)                    | -                 | (23,086,520)                     |
| Oriental<br>Synergy<br>Mining<br>Corporation                | -                            | -                        | -                               | -                 | -                                |
| Oriental<br>Vision Mining<br>Philippines<br>Corporation     | -                            | -                        | -                               | -                 | -                                |
| Platinum<br>Group Metals<br>Corporation                     | 65,139,786                   | -                        | (65,139,786)                    | 59,262,653        | -                                |
| Rio Tuba<br>Nickel Mining<br>Corp.                          | 50,608,254                   | 13,029,935               | (37,578,319)                    | 12,619,962        | -                                |
| Sinosteel<br>Phils. H.<br>Y. Mining<br>Corporation          | -                            | -                        | -                               | -                 | -                                |
| SR Metals,<br>Inc.  | -                            | -                        | -                               | -                 | -                                |
| Taganito<br>Mining<br>Corporation                           | 50,698,006                   | 16,179,788               | (34,518,218)                    | 50,698,006        | -                                |
| Wellex Mining<br>Corporation                                | -                            | -                        | -                               | -                 | -                                |
| Westernshore<br>Nickel<br>Corporation                       | -                            | -                        | -                               | -                 | -                                |
| Zambales Diversified Metals Corporation                     | -                            | -                        | -                               | -                 | -                                |
| Subtotal  | 262,185,285                  | 29,209,723               | (232,975,562)                   | 122,580,621       | (95,739,239)                     |

| 2015  | Per Participating<br>Company | Per Government<br>Agency | Variance Pre-<br>reconciliation | Reconciled Amount | Variance post-<br>reconciliation |
|---|------------------------------|--------------------------|---------------------------------|-------------------|----------------------------------|
| Other metallic m  |                              |                          |                                 |                   |                                  |
| Leyte<br>Ironsand<br>Corporation  | -                            | -                        | -                               | -                 | -                                |
| Ore Asia<br>Mining &<br>Development<br>Corporation                        | -                            | -                        | -                               | -                 | -                                |
| Philippine<br>Mining<br>Development<br>Corporation                        | -                            | -                        | -                               | -                 | -                                |
| Subtotal  | -                            | -                        | -                               | -                 | -                                |
| Total Metallic  | -                            | -                        | -                               | -                 | -                                |
| Non-metallic (B   | asalt / Limestone)           |                          |                                 |                   |                                  |
| Concrete<br>Aggregates<br>Corp.   | -                            | -                        | -                               | -                 | -                                |
| Eagle<br>Cement<br>Corporation  |                              | -                        | -                               | -                 | -                                |
| Holcim<br>Mining and<br>Development<br>Corporation                        | -                            | -                        | -                               | -                 | -                                |
| Lafarge<br>Holcim<br>Aggregates,<br>Inc.                                  | -                            | -                        | -                               | -                 | -                                |
| Solid Cement<br>Corp.   | -                            | _                        | -                               | -                 | -                                |
| Total Non-<br>metallic  | -                            | _                        | -                               | -                 | -                                |
| Oil and gas   |                              |                          |                                 |                   |                                  |
| BIR   |                              |                          |                                 |                   |                                  |
| Chevron<br>Malampaya<br>LLC   | 3,672,851,458                | 3,649,832,92             | (23,018,538)                    | 3,675,630,929     | -                                |
| Cosco<br>Capital, Inc.<br>(formerly<br>Alcorn Gold<br>Resources<br>Corp.) | _                            | -                        | -                               | -                 | -                                |
| Forum Energy<br>Philippines<br>Corp.                                      | -                            | -                        | -                               | -                 | -                                |
| Galoc<br>Production<br>Company  | 29,563,892                   | 29,563,892               | -                               | 29,563,892        | -                                |
| Nido<br>Production<br>Galoc   | 10,364,196                   | 2,812,469                | (7,551,727)                     | 10,364,196        | _                                |
| Oriental<br>Petroleum<br>& Minerals<br>Corp.                              | _                            | _                        | -                               | -                 | _                                |

| 2015  | Per Participating<br>Company | Per Government<br>Agency | Variance Pre-<br>reconciliation | Reconciled Amount | Variance post-<br>reconciliation |
|---|------------------------------|--------------------------|---------------------------------|-------------------|----------------------------------|
| PNOC -<br>Exploration<br>Corporation                                      | 581,303,780                  | 582,334,054              | 1,030,274                       | 582,334,054       | -                                |
| Shell<br>Philippines<br>Exploration<br>B.V.                               | 3,330,982,798                | 3,330,982,798            | -                               | 3,330,982,798     | -                                |
| The Philodrill Corporation  | -                            | -                        | -                               | -                 | -                                |
| Total Oil and gas   | 7,625,066,124                | 7,595,526,133            | (29,539,991)                    | 7,628,875,869     | -                                |
| DOE   |                              |                          |                                 |                   |                                  |
| Chevron<br>Malampaya<br>LLC   | -                            | -                        | -                               | -                 | -                                |
| Cosco<br>Capital, Inc.<br>(formerly<br>Alcorn Gold<br>Resources<br>Corp.) | -                            | -                        | -                               | -                 | -                                |
| Forum Energy<br>Philippines<br>Corp.                                      | -                            | 104,048                  | 104,048                         | -                 | 104,048                          |
| Galoc<br>Production<br>Company  | 353,299,730                  | 353,299,730              | -                               | 353,299,730       | -                                |
| Nido<br>Production<br>Galoc   | 110,555,227                  | -                        | (110,555,227)                   | -                 | -                                |
| Oriental Petroleum & Minerals Corp.                                       | -                            | -                        | -                               | -                 | -                                |
| PNOC -<br>Exploration<br>Corporation                                      | -                            | -                        | -                               | -                 | -                                |
| Shell Philippines Exploration B.V.  | 12,843,580,379               | 12,899,717,594           | 56,137,215                      | 12,899,379,831    | -                                |
| The Philodrill<br>Corporation   | -                            | 20,606,307               | 20,606,307                      | -                 | 20,606,307                       |
| Total Oil and gas   | 13,307,435,336               | 13,273,727,679           | (33,707,657)                    | 13,252,679,561    | 20,710,355                       |

| 2016                                     | Per Participating<br>Company | Per Government<br>Agency | Variance Pre-<br>reconciliation | Reconciled Amount | Variance post-<br>reconciliation |
|--|------------------------------|--------------------------|---------------------------------|-------------------|----------------------------------|
| BIR                                      |                              |                          |                                 |                   |                                  |
| Metallic                                 |                              |                          |                                 |                   |                                  |
| Chromite                                 |                              |                          |                                 |                   |                                  |
| Emir Mineral<br>Resources<br>Corporation | 7,727,869                    | 1,263,829                | (6,464,040)                     | 7,727,869         |                                  |

| 2016   | Per Participating<br>Company | Per Government<br>Agency | Variance Pre-<br>reconciliation | Reconciled Amount | Variance post-<br>reconciliation |
|--|------------------------------|--------------------------|---------------------------------|-------------------|----------------------------------|
| Krominco,<br>Inc.  | 2,032,393                    | 86,195                   | (1,946,198)                     | 2,032,393         | -                                |
| Techiron<br>Resources,<br>Inc.                                     | -                            | -                        | -                               | -                 | -                                |
| Subtotal   | 9,760,262                    | 1,350,024                | (8,410,238)                     | 9,760,262         | -                                |
| Copper / Gold /  | Silver / Zinc                |                          |                                 |                   |                                  |
| Apex Mining<br>Company,<br>Inc.                                    | 86,757,697                   | 83,638,400               | (3,119,297)                     | 16,967,819        | (3,119,298)                      |
| Benguet<br>Corporation -<br>Acupan                                 | -                            | 8,956,068                | 8,956,068                       | -                 | 8,956,068                        |
| Carmen<br>Copper<br>Corporation                                    | 268,746,768                  | 268,746,768              | -                               | 268,746,768       | -                                |
| FCF Minerals<br>Corporation  | 7,362,745                    | -                        | (7,362,745)                     | 7,362,745         | -                                |
| Filminera<br>Resources<br>Corporation                              | 317,131,535                  | 145,540,341              | (171,591,194)                   | 317,131,535       | -                                |
| Greenstone<br>Resources<br>Corporation                             | 175,319,007                  | 142,116,877              | (33,202,130)                    | 200,676,604       | -                                |
| Lepanto<br>Consolidated<br>Mining<br>Company                       | 28,712,967                   | 28,737,966               | 24,999                          | 28,737,966        | -                                |
| OceanaGold<br>(Phils.), Inc.                                       | 272,503,945                  | 272,503,945              | -                               | 272,503,945       | -                                |
| Philex Mining<br>Corporation                                       | 902,603,724                  | 830,931,829              | (71,671,895)                    | 732,407,702       | -                                |
| Philsaga<br>Mining<br>Corporation                                  | 40,921,982                   | 46,825,186               | 5,903,204                       | 46,825,186        | -                                |
| Subtotal   | 2,100,060,370                | 1,827,997,380            | (272,062,990)                   | 1,891,360,270     | 5,836,770                        |
| Nickel   |                              |                          |                                 |                   |                                  |
| AAM-Phil Natural Resources Exploration and Development Corporation | 6,837,799                    | 6,837,799                | -                               | 6,837,799         | -                                |
| Adnama<br>Mining<br>Resources<br>Incorporated                      | -                            | -                        | -                               | -                 | -                                |
| Agata Mining<br>Ventures Inc.                                      | 64,572,566                   | -                        | (64,572,566)                    | 64,572,566        | -                                |
| BenguetCorp<br>Nickel Mines,<br>Inc.                               | 26,476,591                   | 28,584,715               | 2,108,124                       | 28,584,715        | -                                |
| Berong<br>Nickel Corp.   | -                            | 168,212,164              | 168,212,164                     | 168,212,164       | -                                |

| 2016  | Per Participating<br>Company | Per Government<br>Agency | Variance Pre-<br>reconciliation | Reconciled Amount | Variance post-<br>reconciliation |
|---|------------------------------|--------------------------|---------------------------------|-------------------|----------------------------------|
| Cagdianao<br>Mining<br>Corporation                          | 235,712,665                  | 235,940,354              | 227,689                         | 235,712,668       | -                                |
| Carrascal<br>Nickel<br>Corporation                          | 53,038,639                   | 84,261,123               | 31,222,484                      | 84,261,123        | -                                |
| Century<br>Peak<br>Corporation -<br>Casiguran               | -                            | -                        | -                               | -                 | -                                |
| Century<br>Peak<br>Corporation -<br>Esperanza               | -                            | -                        | -                               | -                 | -                                |
| Citinickel<br>Mines and<br>Development<br>Corp.             | -                            | -                        | -                               | -                 | -                                |
| CTP<br>Construction<br>and Mining<br>Corporation -<br>Adlay | -                            | 19,907,721               | 19,907,721                      | -                 | 19,907,721                       |
| CTP Construction and Mining Corporation - Dahican           | -                            | -                        | -                               | -                 | -                                |
| Eramen<br>Minerals, Inc.                                    | -                            | -                        | -                               | -                 | -                                |
| Hinatuan<br>Mining<br>Corporation                           | 153,556,773                  | 161,138,626              | 7,581,853                       | 157,150,567       | -                                |
| Libjo Mining<br>Corporation                                 | 64,987,816                   | 17,204,664               | (47,783,152)                    | 17,204,664        | (47,783,152)                     |
| LNL<br>Archipelago<br>Minerals, Inc.                        | -                            | -                        | -                               | -                 | -                                |
| Marcventures<br>Mining and<br>Development<br>Corporation    | 79,161,632                   | 85,026,676               | 5,865,044                       | 85,026,676        | -                                |
| Oriental<br>Synergy<br>Mining<br>Corporation                | _                            | _                        | _                               | _                 | _                                |
| Oriental Vision Mining Philippines Corporation              | -                            | -                        | -                               | -                 | -                                |
| Platinum<br>Group Metals<br>Corporation                     | 110,147,691                  | 110,148,691              | 1,000                           | 110,148,691       | -                                |
| Rio Tuba<br>Nickel Mining<br>Corp.                          | 624,888,571                  | 631,342,655              | 6,454,084                       | 611,571,849       | -                                |
| Sinosteel<br>Phils. H.<br>Y. Mining<br>Corporation          | 370,819                      | 5,115                    | (365,704)                       | 370,819           | -                                |
| SR Metals,<br>Inc.  | 63,432,413                   | 67,562,503               | 4,130,090                       | 67,414,061        | -                                |

| 2016   | Per Participating<br>Company | Per Government<br>Agency | Variance Pre-<br>reconciliation | Reconciled Amount | Variance post-<br>reconciliation |
|--|------------------------------|--------------------------|---------------------------------|-------------------|----------------------------------|
| Taganito<br>Mining<br>Corporation                        | 727,221,939                  | 682,534,439              | (44,687,500)                    | 727,221,939       | -                                |
| Wellex Mining<br>Corporation                             | -                            | -                        | -                               | -                 | -                                |
| Westernshore<br>Nickel<br>Corporation                    | -                            | -                        | -                               | -                 | -                                |
| Zambales<br>Diversified<br>Metals<br>Corporation         | 1,119,511                    | 3,047,464                | 1,927,953                       | 297,058           | 1,927,952                        |
| Subtotal   | 2,211,525,425                | 2,301,754,709            | 90,229,284                      | 2,364,587,359     | (25,947,479)                     |
| Other metallic mi  | ning entities                |                          |                                 |                   |                                  |
| Ore Asia<br>Mining &<br>Development<br>Corporation       | _                            | 2,159,397                | 2,159,397                       | _                 | 2,159,397                        |
| Philippine<br>Mining<br>Development<br>Corporation       | -                            | 1,038,871                | 1,038,871                       | -                 | 1,038,871                        |
| Subtotal   | -                            | 3,198,268                | 3,198,268                       | -                 | 3,198,268                        |
| Total Metallic   | 4,321,346,057                | 4,134,300,381            | (187,045,676)                   | 4,265,707,891     | (16,912,441)                     |
| Non-metallic (Ba   | asalt / Limestone)           |                          |                                 |                   |                                  |
| Concrete<br>Aggregates<br>Corp.                          | 3,524,501                    | -                        | (3,524,501)                     | 3,524,501         | -                                |
| Eagle<br>Cement<br>Corporation                           | -                            | -                        | -                               | -                 | -                                |
| Holcim<br>Mining and<br>Development<br>Corporation       | -                            | -                        | -                               | -                 | -                                |
| Lafarge<br>Holcim<br>Aggregates,<br>Inc.                 | 6,198,968                    | -                        | (6,198,968)                     | -                 | (6,198,968)                      |
| Republic<br>Cement and<br>Building<br>Materials,<br>Inc. | -                            | -                        | -                               | -                 | -                                |
| Total Non-<br>metallic                                   | 9,723,469                    | -                        | (9,723,469)                     | 3,524,501         | (6,198,968)                      |
| вос  |                              |                          |                                 |                   |                                  |
| Metallic   |                              |                          |                                 |                   |                                  |
| Chromite   |                              |                          |                                 |                   |                                  |
| Emir Mineral<br>Resources<br>Corporation                 | -                            | -                        | -                               | -                 | -                                |
| Krominco,<br>Inc.  | -                            | -                        | -                               | -                 | -                                |
| Techiron<br>Resources,                                   | -                            | -                        | -                               | -                 | -                                |
| Inc.   |                              |                          |                                 |                   |                                  |

| 2016   | Per Participating<br>Company | Per Government<br>Agency | Variance Pre-<br>reconciliation | Reconciled Amount | Variance post-<br>reconciliation |
|--|------------------------------|--------------------------|---------------------------------|-------------------|----------------------------------|
| Copper / Gold /  | Silver / Zinc                |                          |                                 |                   |                                  |
| Apex Mining<br>Company,<br>Inc.  | 46,619,725                   | 44,322,490               | (2,297,235)                     | -                 | (2,297,235                       |
| Benguet<br>Corporation -<br>Acupan   | -                            | _                        | _                               | -                 |                                  |
| Carmen<br>Copper<br>Corporation  | 131,238,772                  | 131,184,637              | (54,135)                        | 131,005,513       |                                  |
| FCF Minerals<br>Corporation  | 13,787,887                   | -                        | (13,787,887)                    | 13,787,887        |                                  |
| Filminera<br>Resources<br>Corporation  | 7,703,552                    | 7,656,873                | (46,679)                        | 7,658,115         |                                  |
| Greenstone<br>Resources<br>Corporation   | 44,514,305                   | 45,958,966               | 1,444,661                       | 43,562,099        |                                  |
| Lepanto<br>Consolidated<br>Mining<br>Company   | 13,372,758                   | 13,344,699               | (28,059)                        | 13,372,070        |                                  |
| OceanaGold (Phils.), Inc.  | 234,119,995                  | 234,446,327              | 326,332                         | 234,446,327       |                                  |
| Philex Mining<br>Corporation   | 96,918,916                   | -                        | (96,918,916)                    | 94,679,117        |                                  |
| Philex Mining<br>Corporation   | 36,907,111                   | 56,971,451               | 20,064,340                      | -                 | 20,064,34                        |
| Subtotal   | 625,183,021                  | 533,885,443              | (91,297,578)                    | 538,511,128       | 17,767,10                        |
| Nickel   |                              |                          |                                 |                   |                                  |
| AAM-Phil<br>Natural<br>Resources<br>Exploration<br>and<br>Development<br>Corporation | -                            | -                        | -                               | -                 |                                  |
| Adnama<br>Mining<br>Resources<br>Incorporated  | -                            | 4,921,262                | 4,921,262                       | -                 | 4,921,26                         |
| Agata Mining<br>Ventures Inc.  | -                            | -                        | -                               | -                 |                                  |
| BenguetCorp<br>Nickel Mines,<br>Inc.   | -                            | -                        | -                               | -                 |                                  |
| Berong<br>Nickel Corp.   | -                            | -                        | -                               | -                 |                                  |
| Cagdianao<br>Mining<br>Corporation   | 333,063                      | 79,893                   | (253,170)                       | 79,893            |                                  |
| Carrascal<br>Nickel<br>Corporation   | -                            | -                        | -                               | -                 |                                  |
| Century<br>Peak<br>Corporation -<br>Casiguran  | -                            | 10,602,708               | 10,602,708                      | -                 | 10,602,70                        |

| 2016  | Per Participating Company | Per Government<br>Agency | Variance Pre-<br>reconciliation | Reconciled Amount | Variance post-<br>reconciliation |
|---|---------------------------|--------------------------|---------------------------------|-------------------|----------------------------------|
| Century<br>Peak<br>Corporation -<br>Esperanza               | -                         | 10,602,708               | 10,602,708                      | -                 | 10,602,708                       |
| Citinickel<br>Mines and<br>Development<br>Corp.             | -                         | -                        | -                               | -                 | -                                |
| CTP<br>Construction<br>and Mining<br>Corporation -<br>Adlay | -                         | -                        | -                               | -                 | -                                |
| CTP Construction and Mining Corporation - Dahican           | -                         | -                        | -                               | -                 | -                                |
| Eramen<br>Minerals, Inc.                                    | -                         | -                        | -                               | -                 | -                                |
| Hinatuan<br>Mining<br>Corporation                           | 1,846,025                 | 2,491,171                | 645,146                         | 1,846,025         | -                                |
| Libjo Mining<br>Corporation                                 | -                         | -                        | -                               | -                 | -                                |
| LNL<br>Archipelago<br>Minerals, Inc.                        | -                         | -                        | -                               | -                 | -                                |
| Marcventures<br>Mining and<br>Development<br>Corporation    | 140,700                   | -                        | (140,700)                       | -                 | (140,700)                        |
| Oriental<br>Synergy<br>Mining<br>Corporation                | -                         | -                        | -                               | -                 | -                                |
| Oriental Vision Mining Philippines Corporation              | -                         | -                        | -                               | -                 | -                                |
| Platinum<br>Group Metals<br>Corporation                     | -                         | -                        | -                               | -                 | -                                |
| Rio Tuba<br>Nickel Mining<br>Corp.                          | 2,622,459                 | 1,470,020                | (1,152,439)                     | 1,447,030         | -                                |
| Sinosteel<br>Phils. H.<br>Y. Mining<br>Corporation          | -                         | -                        | -                               | -                 | -                                |
| SR Metals,<br>Inc.  | -                         | -                        | -                               | -                 | -                                |
| Taganito<br>Mining<br>Corporation                           | 7,149,291                 | 7,149,291                | -                               | 7,149,291         | -                                |
| Wellex Mining<br>Corporation                                | -                         | -                        | -                               | -                 | -                                |
| Westernshore<br>Nickel<br>Corporation                       | -                         | -                        | -                               | -                 | -                                |

| 2016   | Per Participating<br>Company | Per Government<br>Agency | Variance Pre-<br>reconciliation | Reconciled Amount | Variance post-<br>reconciliation |
|--|------------------------------|--------------------------|---------------------------------|-------------------|----------------------------------|
| Zambales<br>Diversified<br>Metals<br>Corporation         | -                            | -                        | -                               | -                 | -                                |
| Subtotal   | 12,091,538                   | 37,317,053               | 25,225,515                      | 10,522,239        | 25,985,978                       |
| Other metallic m   | ining entities               |                          |                                 |                   |                                  |
| Ore Asia<br>Mining &<br>Development<br>Corporation       | -                            | -                        | -                               | -                 | -                                |
| Philippine<br>Mining<br>Development<br>Corporation       | -                            | -                        | -                               | -                 | -                                |
| Subtotal   | -                            | -                        |                                 |                   |                                  |
| Total Metallic   | 637,274,559                  | 571,202,496              | (66,072,063)                    | 549,033,367       | 43,753,083                       |
| Non-metallic (B  | asalt / Limestone)           |                          |                                 |                   |                                  |
| Concrete<br>Aggregates<br>Corp.                          | -                            | -                        | -                               | -                 | -                                |
| Eagle<br>Cement<br>Corporation                           | _                            | _                        | -                               | _                 | _                                |
| Holcim Mining and Development Corporation                | -                            | -                        | -                               | -                 | -                                |
| Lafarge<br>Holcim<br>Aggregates,<br>Inc.                 | -                            | -                        | -                               | -                 | -                                |
| Republic<br>Cement and<br>Building<br>Materials,<br>Inc. | _                            | 369,379,233              | 369,379,233                     | -                 | 369,379,233                      |
| Total Non-<br>metallic                                   | -                            | 369,379,233              | 369,379,233                     | -                 | 369,379,233                      |
| LGU  |                              |                          |                                 |                   |                                  |
| Metallic   |                              |                          |                                 |                   |                                  |
| Chromite   |                              |                          |                                 |                   |                                  |
| Emir Mineral<br>Resources<br>Corporation                 | -                            | -                        | -                               | -                 | -                                |
| Krominco,<br>Inc.  | 183,055                      | 285,737                  | 102,682                         | 183,055           | -                                |
| Techiron<br>Resources,<br>Inc.                           | -                            | -                        | -                               | _                 | -                                |
| Subtotal   | 183,055                      | 285,737                  | 102,682                         | 183,055           | _                                |
| Copper / Gold /  | Silver / Zinc                |                          |                                 |                   |                                  |
| Apex Mining<br>Company,<br>Inc.                          | 2,555,535                    | 1,487,664                | (1,067,871)                     | -                 | (1,067,871)                      |
| Benguet<br>Corporation -<br>Acupan                       | -                            | -                        | -                               | -                 | -                                |

| 2016   | Per Participating<br>Company | Per Government<br>Agency | Variance Pre-<br>reconciliation | Reconciled Amount | Variance post-<br>reconciliation |
|--|------------------------------|--------------------------|---------------------------------|-------------------|----------------------------------|
| Carmen<br>Copper<br>Corporation                                    | 67,994,823                   | -                        | (67,994,823)                    | 67,992,238        | -                                |
| FCF Minerals<br>Corporation  | 22,468,686                   | -                        | (22,468,686)                    | 22,468,686        | -                                |
| Filminera<br>Resources<br>Corporation                              | 52,308,116                   | -                        | (52,308,116)                    | 52,308,116        | -                                |
| Greenstone<br>Resources<br>Corporation                             | 70,217,900                   | 60,475,556               | (9,742,344)                     | 70,217,467        | -                                |
| Lepanto<br>Consolidated<br>Mining<br>Company                       | 11,454,444                   | -                        | (11,454,444)                    | 8,829,344         | (2,625,100)                      |
| OceanaGold<br>(Phils.), Inc.                                       | 172,563,912                  | 172,030,515              | (533,397)                       | 228,833,501       | -                                |
| Philex Mining<br>Corporation                                       | 60,564,586                   | 44,298,208               | (16,266,378)                    | 58,042,054        | -                                |
| Philsaga<br>Mining<br>Corporation                                  | 36,452,018                   | 40,309,684               | 3,857,666                       | -                 | 3,857,666                        |
| Subtotal   | 496,580,020                  | 318,601,627              | (177,978,393)                   | 508,691,406       | 164,695                          |
| Nickel   |                              |                          |                                 |                   |                                  |
| AAM-Phil Natural Resources Exploration and Development Corporation | 6,950,518                    | 6,690,792                | (259,726)                       | 6,714,935         | -                                |
| Adnama<br>Mining<br>Resources<br>Incorporated                      | -                            | 6,516,290                | 6,516,290                       | -                 | 6,516,290                        |
| Agata Mining<br>Ventures Inc.                                      | 6,510,575                    | 4,882,925                | (1,627,650)                     | 6,510,575         | -                                |
| BenguetCorp<br>Nickel Mines,<br>Inc.                               | 1,048,404                    | 998,749                  | (49,655)                        | -                 | (49,655)                         |
| Berong<br>Nickel Corp.   | -                            | 20,408                   | 20,408                          | -                 | 20,408                           |
| Cagdianao<br>Mining<br>Corporation                                 | 19,295,503                   | 18,642,468               | (653,035)                       | 19,295,503        | -                                |
| Carrascal<br>Nickel<br>Corporation                                 | 29,958,160                   | 6,299,672                | (23,658,488)                    | 29,662,322        | 23,084                           |
| Century<br>Peak<br>Corporation -<br>Casiguran                      | -                            | 2,031,830                | 2,031,830                       | -                 | 2,031,830                        |
| Century<br>Peak<br>Corporation -<br>Esperanza                      | -                            | -                        | -                               | -                 | -                                |
| Citinickel<br>Mines and<br>Development<br>Corp.                    | -                            | 8,975,316                | 8,975,316                       | -                 | 8,975,316                        |

| 2016  | Per Participating<br>Company | Per Government<br>Agency | Variance Pre-<br>reconciliation | Reconciled Amount | Variance post-<br>reconciliation |
|---|------------------------------|--------------------------|---------------------------------|-------------------|----------------------------------|
| CTP<br>Construction<br>and Mining<br>Corporation -<br>Adlay | -                            | 8,236,510                | 8,236,510                       | -                 | 8,236,510                        |
| CTP Construction and Mining Corporation - Dahican           | -                            | -                        | -                               | -                 | -                                |
| Eramen<br>Minerals, Inc.                                    | -                            | -                        | -                               | -                 | -                                |
| Hinatuan<br>Mining<br>Corporation                           | 17,619,586                   | 16,310,573               | (1,309,013)                     | 16,257,982        | -                                |
| Libjo Mining<br>Corporation                                 | 896,392                      | 3,354,422                | 2,458,030                       | 69,654            | 2,458,028                        |
| LNL<br>Archipelago<br>Minerals, Inc.                        | 650                          | -                        | (650)                           | 650               | -                                |
| Marcventures<br>Mining and<br>Development<br>Corporation    | 4,410,667                    | 8,582,360                | 4,171,693                       | -                 | 4,171,693                        |
| Oriental<br>Synergy<br>Mining<br>Corporation                | -                            | 7,777,061                | 7,777,061                       | -                 | 7,777,061                        |
| Oriental<br>Vision Mining<br>Philippines<br>Corporation     | -                            | -                        | -                               | -                 | -                                |
| Platinum<br>Group Metals<br>Corporation                     | 12,655,530                   | 34,885,372               | 22,229,842                      | 13,000,214        | -                                |
| Rio Tuba<br>Nickel Mining<br>Corp.                          | 37,039,357                   | 25,602,833               | (11,436,524)                    | 38,997,702        | -                                |
| Sinosteel<br>Phils. H.<br>Y. Mining<br>Corporation          | 660,232                      | 582,312                  | (77,920)                        | 640,232           | -                                |
| SR Metals,<br>Inc.  | 29,472,342                   | 20,442,623               | (9,029,719)                     | 29,495,811        | -                                |
| Taganito<br>Mining<br>Corporation                           | 47,041,360                   | 50,362,619               | 3,321,259                       | 47,009,931        | -                                |
| Wellex Mining<br>Corporation                                | -                            | -                        | -                               | _                 | -                                |
| Westernshore<br>Nickel<br>Corporation                       | -                            | -                        | -                               | -                 | -                                |
| Zambales Diversified Metals Corporation                     | 1,118,777                    | 663,140                  | (455,637)                       | -                 | (455,637)                        |
| Subtotal  | 214,678,053                  | 231,858,275              | 17,180,222                      | 207,655,511       | 39,704,928                       |

| 2016   | Per Participating<br>Company | Per Government<br>Agency | Variance Pre-<br>reconciliation | Reconciled Amount | Variance post-<br>reconciliation |
|--|------------------------------|--------------------------|---------------------------------|-------------------|----------------------------------|
| Other metallic m   | ining entities               |                          |                                 |                   |                                  |
| Ore Asia<br>Mining &<br>Development<br>Corporation       | -                            | -                        | -                               | -                 | -                                |
| Philippine<br>Mining<br>Development<br>Corporation       | -                            | -                        | -                               | -                 | -                                |
| Subtotal   | -                            | -                        | -                               | -                 | _                                |
| Total Metallic   | 711,441,128                  | 550,745,639              | (160,695,489)                   | 716,529,972       | 39,869,623                       |
| Non-metallic (B  | asalt / Limestone)           |                          |                                 |                   |                                  |
| Concrete<br>Aggregates<br>Corp.                          | 3,752,833                    | _                        | (3,752,833)                     | 219,934           | (3,464,682)                      |
| Eagle<br>Cement<br>Corporation                           | -                            | _                        | -                               | _                 | -                                |
| Holcim<br>Mining and<br>Development<br>Corporation       | -                            | -                        | -                               | -                 | -                                |
| Lafarge<br>Holcim<br>Aggregates,<br>Inc.                 | 15,047,254                   | -                        | (15,047,254)                    | -                 | (15,047,254)                     |
| Republic<br>Cement and<br>Building<br>Materials,<br>Inc. | -                            | 49,732,630               | 49,732,630                      | -                 | 49,732,630                       |
| Total Non-<br>metallic                                   | 18,800,087                   | 49,732,630               | 30,932,543                      | 219,934           | 31,220,694                       |
|  |                              |                          |                                 |                   |                                  |
| MGB  |                              |                          |                                 |                   |                                  |
| Metallic   |                              |                          |                                 |                   |                                  |
| Chromite   |                              |                          |                                 |                   |                                  |
| Emir Mineral<br>Resources<br>Corporation                 | -                            | -                        | -                               | -                 | -                                |
| Krominco,<br>Inc.  | 4,203,330                    | 4,203,330                | -                               | 4,203,330         | -                                |
| Techiron<br>Resources,<br>Inc.                           | -                            | -                        | -                               | -                 | -                                |
| Subtotal   | 4,203,330                    | 4,203,330                | -                               | 4,203,330         | -                                |
| Copper / Gold /  | Silver / Zinc                |                          |                                 |                   |                                  |
| Apex Mining<br>Company,<br>Inc.                          | -                            | -                        | -                               | -                 | -                                |
| Benguet<br>Corporation -<br>Acupan                       | -                            | -                        | -                               | -                 | -                                |
| Carmen<br>Copper<br>Corporation                          | -                            | -                        | -                               | -                 | -                                |
| FCF Minerals<br>Corporation                              | _                            | -                        | -                               | _                 | -                                |

| 2016   | Per Participating<br>Company | Per Government<br>Agency | Variance Pre-<br>reconciliation | Reconciled Amount | Variance post-<br>reconciliation |
|--|------------------------------|--------------------------|---------------------------------|-------------------|----------------------------------|
| Filminera<br>Resources<br>Corporation  | -                            | -                        | -                               | -                 | _                                |
| Greenstone<br>Resources<br>Corporation   | _                            | _                        | _                               | -                 | -                                |
| Lepanto<br>Consolidated<br>Mining<br>Company   | -                            | -                        | -                               | -                 | -                                |
| OceanaGold<br>(Phils.), Inc.   | -                            | -                        | -                               | -                 | -                                |
| Philex Mining<br>Corporation   | <del>-</del>                 | _                        | -                               | -                 | <del>-</del>                     |
| Philsaga<br>Mining<br>Corporation  | -                            | -                        | -                               | -                 | -                                |
| Subtotal   | -                            | _                        | -                               | -                 | -                                |
| Nickel   |                              |                          |                                 |                   |                                  |
| AAM-Phil<br>Natural<br>Resources<br>Exploration<br>and<br>Development<br>Corporation | 13,997,488                   | 13,997,488               | -                               | 13,997,488        | -                                |
| Adnama<br>Mining<br>Resources<br>Incorporated  | -                            | 22,772,302               | 22,772,302                      | -                 | 22,772,302                       |
| Agata Mining<br>Ventures Inc.  | -                            | -                        | -                               | -                 | -                                |
| BenguetCorp<br>Nickel Mines,<br>Inc.   | 40,507,427                   | 45,777,739               | 5,270,312                       | 45,777,739        | -                                |
| Berong<br>Nickel Corp.   | -                            | -                        | -                               | -                 | -                                |
| Cagdianao<br>Mining<br>Corporation   | 106,584,591                  | 111,090,072              | 4,505,481                       | 106,584,591       | -                                |
| Carrascal<br>Nickel<br>Corporation   | 95,485,421                   | 108,694,485              | 13,209,064                      | 108,694,485       | -                                |
| Century Peak Corporation - Casiguran   | -                            | 2,288,930                | 2,288,930                       | -                 | 2,288,930                        |
| Century<br>Peak<br>Corporation -<br>Esperanza  | -                            | 14,848,245               | 14,848,245                      | -                 | 14,848,245                       |
| Citinickel<br>Mines and<br>Development<br>Corp.                                      | -                            | -                        | -                               | -                 | -                                |
| CTP Construction and Mining Corporation - Adlay                                      | -                            | 62,635,646               | 62,635,646                      | -                 | 62,635,646                       |

| 2016   | Per Participating<br>Company | Per Government<br>Agency | Variance Pre-<br>reconciliation | Reconciled Amount | Variance post-<br>reconciliation |
|--|------------------------------|--------------------------|---------------------------------|-------------------|----------------------------------|
| CTP Construction and Mining Corporation - Dahican        | -                            | 87,495,296               | 87,495,296                      | -                 | 87,495,296                       |
| Eramen<br>Minerals, Inc.                                 | -                            | -                        | -                               | -                 | -                                |
| Hinatuan<br>Mining<br>Corporation                        | 105,660,045                  | 111,090,072              | 5,430,027                       | 111,090,072       | -                                |
| Libjo Mining<br>Corporation                              | 29,725,726                   | 24,264,606               | (5,461,120)                     | -                 | (5,461,120)                      |
| LNL<br>Archipelago<br>Minerals, Inc.                     | -                            | -                        | -                               | -                 | -                                |
| Marcventures<br>Mining and<br>Development<br>Corporation | -                            | _                        | -                               | -                 | -                                |
| Oriental<br>Synergy<br>Mining<br>Corporation             | -                            | 7,374,443                | 7,374,443                       | -                 | 7,374,443                        |
| Oriental Vision Mining Philippines Corporation           | -                            | -                        | -                               | -                 | -                                |
| Platinum<br>Group Metals<br>Corporation                  | 197,879,009                  | 197,879,009              | -                               | 197,879,009       | -                                |
| Rio Tuba<br>Nickel Mining<br>Corp.                       | -                            | -                        | -                               | -                 | -                                |
| Sinosteel<br>Phils. H.<br>Y. Mining<br>Corporation       | -                            | -                        | -                               | -                 | -                                |
| SR Metals,<br>Inc.                                       | -                            | -                        | -                               | -                 | -                                |
| Taganito<br>Mining<br>Corporation                        | 251,764,140                  | 248,323,515              | (3,440,625)                     | 251,764,140       | -                                |
| Wellex Mining<br>Corporation                             | -                            | -                        | -                               | -                 | -                                |
| Westernshore<br>Nickel<br>Corporation                    | -                            | -                        | -                               | -                 | -                                |
| Zambales<br>Diversified<br>Metals<br>Corporation         | 378,437                      | -                        | (378,437)                       | -                 | (378,437)                        |
| Subtotal   | 841,982,284                  | 1,058,531,848            | 216,549,564                     | 835,787,524       | 191,575,305                      |
| Other metallic m   | ining entities               |                          |                                 |                   |                                  |
| Ore Asia<br>Mining &<br>Development<br>Corporation       | _                            | _                        | _                               | -                 | -                                |

| 2016   | Per Participating<br>Company | Per Government<br>Agency | Variance Pre-<br>reconciliation | Reconciled Amount | Variance post-<br>reconciliation |
|--|------------------------------|--------------------------|---------------------------------|-------------------|----------------------------------|
| Philippine<br>Mining<br>Development<br>Corporation       | -                            | -                        | -                               | -                 | -                                |
| Subtotal   |                              |                          |                                 |                   | -                                |
| Total Metallic   | 846,185,614                  | 1,062,735,178            | 216,549,564                     | 839,990,854       | 191,575,305                      |
| Non-metallic (B  | asalt / Limestone)           |                          |                                 |                   |                                  |
| Concrete<br>Aggregates<br>Corp.                          | -                            | -                        | -                               | -                 | -                                |
| Eagle<br>Cement<br>Corporation                           | -                            | -                        | -                               | -                 | -                                |
| Holcim<br>Mining and<br>Development<br>Corporation       | _                            | -                        | -                               | -                 | -                                |
| Lafarge<br>Holcim<br>Aggregates,<br>Inc.                 | -                            | -                        | -                               | -                 | -                                |
| Republic<br>Cement and<br>Building<br>Materials,<br>Inc. | _                            | _                        | _                               | _                 | _                                |
| Total Non-<br>metallic                                   | -                            | -                        | -                               | -                 | -                                |
| NCIP   |                              |                          |                                 |                   |                                  |
| Metallic   |                              |                          |                                 |                   |                                  |
| Chromite   |                              |                          |                                 |                   |                                  |
| Emir Mineral<br>Resources<br>Corporation                 | -                            | -                        | -                               | -                 | -                                |
| Krominco,<br>Inc.  | -                            | -                        | -                               | -                 | -                                |
| Techiron<br>Resources,<br>Inc.                           | -                            | -                        | -                               | -                 | -                                |
| Subtotal   | -                            | -                        | -                               | -                 | -                                |
| Copper / Gold /  | Silver / Zinc                |                          |                                 |                   |                                  |
| Apex Mining<br>Company,<br>Inc.                          | -                            | -                        | -                               | -                 | -                                |
| Benguet<br>Corporation -<br>Acupan                       | -                            | -                        | -                               | -                 | -                                |
| Carmen<br>Copper<br>Corporation                          | -                            | -                        | -                               | -                 | -                                |
| FCF Minerals<br>Corporation                              | -                            | -                        | -                               | -                 | -                                |
| Filminera<br>Resources<br>Corporation                    | -                            | -                        | -                               | -                 | -                                |
| Greenstone<br>Resources<br>Corporation                   | 38,504,858                   | -                        | (38,504,858)                    | 38,504,858        | -                                |

| 2016   | Per Participating<br>Company | Per Government<br>Agency | Variance Pre-<br>reconciliation | Reconciled Amount | Variance post-<br>reconciliation |
|--|------------------------------|--------------------------|---------------------------------|-------------------|----------------------------------|
| Lepanto<br>Consolidated<br>Mining<br>Company   | -                            | -                        | -                               | -                 | -                                |
| OceanaGold<br>(Phils.), Inc.   | -                            | -                        | -                               | -                 | -                                |
| Philex Mining Corporation  | -                            | -                        | -                               | -                 | -                                |
| Philsaga<br>Mining<br>Corporation  | -                            | -                        | -                               | -                 | -                                |
| Subtotal   | 38,504,858                   | -                        | (38,504,858)                    | 38,504,858        | _                                |
| Nickel   |                              |                          |                                 |                   |                                  |
| AAM-Phil<br>Natural<br>Resources<br>Exploration<br>and<br>Development<br>Corporation | -                            | -                        | -                               | -                 | -                                |
| Adnama<br>Mining<br>Resources<br>Incorporated  | -                            | -                        | -                               | -                 | -                                |
| Agata Mining<br>Ventures Inc.  | 26,672,378                   | -                        | (26,672,378)                    | -                 | (26,672,378)                     |
| BenguetCorp<br>Nickel Mines,<br>Inc.   | -                            | -                        | -                               | -                 | -                                |
| Berong<br>Nickel Corp.   | -                            | -                        | -                               | -                 | -                                |
| Cagdianao<br>Mining<br>Corporation   | -                            | -                        | -                               | -                 | -                                |
| Carrascal<br>Nickel<br>Corporation   | 19,112,420                   | -                        | (19,112,420)                    | -                 | (19,112,420)                     |
| Century<br>Peak<br>Corporation -<br>Casiguran  | -                            | -                        | -                               | -                 | -                                |
| Century<br>Peak<br>Corporation -<br>Esperanza  | -                            | -                        | -                               | -                 | -                                |
| Citinickel<br>Mines and<br>Development<br>Corp.                                      | -                            | -                        | -                               | -                 | -                                |
| CTP<br>Construction<br>and Mining<br>Corporation -<br>Adlay                          | -                            | -                        | -                               | -                 | -                                |
| CTP Construction and Mining Corporation - Dahican                                    | -                            | -                        | -                               | -                 | -                                |
| Eramen<br>Minerals, Inc.   | -                            | -                        | -                               | -                 | -                                |

| 2016   | Per Participating<br>Company | Per Government<br>Agency | Variance Pre-<br>reconciliation | Reconciled Amount | Variance post-<br>reconciliation |
|--|------------------------------|--------------------------|---------------------------------|-------------------|----------------------------------|
| Hinatuan<br>Mining<br>Corporation                        | -                            | -                        | -                               | -                 | -                                |
| Libjo Mining<br>Corporation                              | -                            | -                        | -                               | -                 | -                                |
| LNL<br>Archipelago<br>Minerals, Inc.                     | -                            | -                        | -                               | -                 | -                                |
| Marcventures<br>Mining and<br>Development<br>Corporation | 19,107,355                   | -                        | (19,107,355)                    | -                 | (19,107,355)                     |
| Oriental<br>Synergy<br>Mining<br>Corporation             | -                            | -                        | -                               | -                 | -                                |
| Oriental<br>Vision Mining<br>Philippines<br>Corporation  | -                            | -                        | -                               | -                 | -                                |
| Platinum<br>Group Metals<br>Corporation                  | 32,895,898                   | -                        | (32,895,898)                    | 25,147,774        | -                                |
| Rio Tuba<br>Nickel Mining<br>Corp.                       | 41,272,639                   | 13,029,935               | (28,242,704)                    | 41,272,639        | -                                |
| Sinosteel<br>Phils. H.<br>Y. Mining<br>Corporation       | -                            | -                        | -                               | -                 | -                                |
| SR Metals,<br>Inc.                                       | 38,263,200                   | -                        | (38,263,200)                    | -                 | (38,263,200)                     |
| Taganito<br>Mining<br>Corporation                        | 50,352,828                   | 16,179,787               | (34,173,041)                    | 50,352,828        | -                                |
| Wellex Mining<br>Corporation                             | -                            | -                        | -                               | -                 | -                                |
| Westernshore<br>Nickel<br>Corporation                    | -                            | -                        | -                               | -                 | -                                |
| Zambales<br>Diversified<br>Metals<br>Corporation         | -                            | -                        | -                               | -                 | -                                |
| Subtotal   | 227,676,718                  | 29,209,722               | (198,466,996)                   | 116,773,241       | (103,155,353)                    |
| Other metallic mi  | ning entities                |                          |                                 |                   |                                  |
| Ore Asia<br>Mining &<br>Development<br>Corporation       | -                            | _                        | -                               | -                 | -                                |
| Philippine<br>Mining<br>Development<br>Corporation       | -                            | -                        | -                               | -                 | -                                |
| Subtotal   |                              | -                        | -                               | -                 | -                                |
| Total Metallic   | 266,181,576                  | 29,209,722               | (236,971,854)                   | 155,278,099       | (103,155,353)                    |

| 2016  | Per Participating<br>Company | Per Government<br>Agency | Variance Pre-<br>reconciliation | Reconciled Amount | Variance post-<br>reconciliation |
|---|------------------------------|--------------------------|---------------------------------|-------------------|----------------------------------|
| Non-metallic (B   | Basalt / Limestone)          |                          |                                 |                   |                                  |
| Concrete<br>Aggregates<br>Corp.   | -                            | -                        |                                 | -                 | -                                |
| Eagle<br>Cement<br>Corporation  | -                            | -                        |                                 | -                 | -                                |
| Holcim<br>Mining and<br>Development<br>Corporation                        | -                            | -                        |                                 | -                 | -                                |
| Lafarge<br>Holcim<br>Aggregates,<br>Inc.                                  | -                            | -                        |                                 | -                 | -                                |
| Republic<br>Cement and<br>Building<br>Materials,<br>Inc.                  | -                            | -                        |                                 | -                 | -                                |
| Total Non-<br>metallic  | -                            | -                        |                                 | -                 | -                                |
| Oil and gas   |                              |                          |                                 |                   |                                  |
| BIR   |                              |                          |                                 |                   |                                  |
| Chevron<br>Malampaya<br>LLC   | 3,749,114,752                | 3,749,114,752            |                                 | - 3,749,114,752   | -                                |
| Cosco<br>Capital, Inc.<br>(formerly<br>Alcorn Gold<br>Resources<br>Corp.) | -                            | -                        |                                 | -                 |                                  |
| Forum Energy<br>Philippines<br>Corp.                                      | -                            | -                        |                                 | -                 | -                                |
| Galoc<br>Production<br>Company  | 63,735,701                   | 63,735,701               |                                 | - 63,735,701      | -                                |
| Nido<br>Production<br>Galoc   | 26,821,716                   | 26,821,716               |                                 | - 26,821,716      | -                                |
| Oriental Petroleum & Minerals Corp.                                       | -                            | -                        | -                               | -                 | -                                |
| PNOC -<br>Exploration<br>Corporation                                      | 588,802,596                  | 588,802,596              |                                 | - 588,802,596     | -                                |
| Shell<br>Philippines<br>Exploration<br>B.V.                               | 3,328,595,044                | 3,328,595,044            |                                 | 3,328,595,044     | -                                |
| The Philodrill<br>Corporation   | _                            | _                        |                                 | _                 | _                                |
| Total Oil and gas   | 7,757,069,809                | 7,757,069,809            |                                 | - 7,757,069,809   | -                                |

| 2016  | Per Participating<br>Company | Per Government<br>Agency | Variance Pre-<br>reconciliation | Reconciled Amount | Variance post-<br>reconciliation |
|---|------------------------------|--------------------------|---------------------------------|-------------------|----------------------------------|
| DOE   |                              |                          |                                 |                   |                                  |
| Chevron<br>Malampaya<br>LLC   | -                            | -                        | -                               | -                 | -                                |
| Cosco<br>Capital, Inc.<br>(formerly<br>Alcorn Gold<br>Resources<br>Corp.) | -                            | -                        | -                               | -                 | -                                |
| Forum Energy<br>Philippines<br>Corp.                                      | -                            | -                        | -                               | -                 | -                                |
| Galoc<br>Production<br>Company  | 287,803,027                  | 287,803,027              | -                               | 287,803,027       | -                                |
| Nido<br>Production<br>Galoc   | 35,214,870                   | -                        | (35,214,870)                    | -                 | -                                |
| Oriental<br>Petroleum<br>& Minerals<br>Corp.                              | -                            | -                        | -                               | -                 | -                                |
| PNOC -<br>Exploration<br>Corporation                                      | -                            | -                        | -                               | -                 | -                                |
| Shell<br>Philippines<br>Exploration<br>B.V.                               | 12,962,601,404               | 12,986,508,461           | 23,907,057                      | 12,977,721,095    | -                                |
| The Philodrill<br>Corporation   | -                            | 16,153,700               | 16,153,700                      | -                 | 16,153,700                       |
| Total Oil and gas   | 13,285,619,301               | 13,290,465,188           | 4,845,887                       | 13,265,524,122    | 16,153,700                       |

Table 132. Detailed reconciliation results for each company and in scope revenue streams and other taxes

| 2015  | Per Participating Company | Per Government<br>Agency | Variance Pre-<br>reconciliation | Reconciled<br>Amount | Variance post-<br>reconciliation |
|---|---------------------------|--------------------------|---------------------------------|----------------------|----------------------------------|
| BIR   |                           |                          |                                 |                      |                                  |
| Metallic  |                           |                          |                                 |                      |                                  |
| Chromite  |                           |                          |                                 |                      | ,                                |
| Cambayas Mining Corp.                             |                           |                          |                                 |                      |                                  |
| Corporate income tax                              | _                         | -                        |                                 | _                    | -                                |
| Excise tax on minerals                            | _                         | -                        |                                 | _                    | -                                |
| Withholding tax - Foreign shareholder dividends   | -                         | _                        |                                 | -                    | -                                |
| Withholding tax -<br>Royalties to claim<br>owners | _                         | =                        |                                 | _                    | _                                |
| Subtotal  | -                         | -                        |                                 | -                    |                                  |
| Krominco, Inc.                                    |                           |                          |                                 |                      |                                  |
| Corporate income tax                              | _                         | -                        |                                 | _                    |                                  |
| Excise tax on minerals                            | 811,268                   | -                        | (811,2                          | 268) 811             | ,268 -                           |
| Withholding tax - Foreign shareholder dividends   | -                         | -                        |                                 | -                    |                                  |

| 2015  | Per Participating<br>Company | Per Government<br>Agency | Variance Pre-<br>reconciliation | Reconciled<br>Amount | Variance post-<br>reconciliation |
|---|------------------------------|--------------------------|---------------------------------|----------------------|----------------------------------|
| Withholding tax -<br>Royalties to claim<br>owners | -                            | -                        | -                               | -                    | -                                |
| Subtotal  | 811,268                      | -                        | (811,268)                       | 811,268              | -                                |
| Techiron Resources, Inc.                          |                              |                          |                                 |                      |                                  |
| Corporate income tax                              | -                            | -                        | -                               | -                    | -                                |
| Excise tax on minerals                            | -                            | -                        | -                               | -                    | -                                |
| Withholding tax - Foreign shareholder dividends   | -                            | -                        | -                               | -                    | -                                |
| Withholding tax -<br>Royalties to claim<br>owners | -                            | -                        | -                               | -                    | -                                |
| Subtotal  | -                            | -                        | -                               | _                    | -                                |
| Subtotal Chromite                                 | 3,666,151                    | 2,854,883                | (811,268)                       | 3,666,151            |                                  |
| Copper / Gold / Silver / Zinc                     |                              |                          |                                 |                      |                                  |
| Apex Mining Company, Inc.                         |                              |                          |                                 |                      |                                  |
| Corporate income tax                              | 11,389,658                   | 11,389,658               | _                               | 11,389,658           | _                                |
| Excise tax on minerals                            | 48,601,947                   | 45,244,728               | (3,357,219)                     | _                    | (3,357,219)                      |
| Withholding tax - Foreign shareholder dividends   | -                            | -                        | -                               | -                    | -                                |
| Withholding tax -<br>Royalties to claim<br>owners | -                            | 42,500                   | 42,500                          | 42,500               | -                                |
| Subtotal  | 59,991,605                   | 56,676,886               | (3,314,719)                     | 11,432,158           | (3,357,219)                      |
| Benguet Corporation - Acup                        | an                           |                          |                                 |                      |                                  |
| Corporate income tax                              | -                            | -                        | -                               | -                    | -                                |
| Excise tax on minerals                            |                              |                          |                                 | -                    |                                  |
| Withholding tax - Foreign shareholder dividends   | -                            | -                        | -                               | -                    | -                                |
| Withholding tax -<br>Royalties to claim<br>owners | -                            | -                        | -                               | -                    | -                                |
| Subtotal  | -                            | -                        | -                               | -                    | -                                |
| Carmen Copper Corporation                         | 1                            |                          |                                 |                      |                                  |
| Corporate income tax                              | 36,830,750                   | 36,830,750               | -                               | 36,830,750           | -                                |
| Excise tax on minerals                            | 211,818,791                  | 187,421,599              | (24,397,192)                    | _                    | (24,397,192)                     |
| Withholding tax - Foreign shareholder dividends   | -                            | -                        | -                               | -                    | -                                |
| Withholding tax -<br>Royalties to claim<br>owners | -                            | -                        | -                               | -                    | -                                |
| Subtotal  | 248,649,541                  | 224,252,349              | (24,397,192)                    | 36,830,750           | (24,397,192)                     |
| Filminera Resources Corpor                        | ation                        |                          |                                 |                      |                                  |
| Corporate income tax                              | 152,080,055                  | 152,080,055              | -                               | 152,080,055          |                                  |
| Excise tax on minerals                            | 192,263,486                  | 109,470,105              | (82,793,381)                    | 192,263,486          |                                  |
| Withholding tax - Foreign shareholder dividends   | -                            | _                        | -                               | -                    | -                                |
| Withholding tax -<br>Royalties to claim<br>owners | -                            | -                        | -                               | -                    | -                                |
|   |                              |                          |                                 |                      |                                  |

| Corporate Income tax  | 2015                        | Per Participating<br>Company | Per Government<br>Agency | Variance Pre-<br>reconciliation | Reconciled<br>Amount | Variance post-<br>reconciliation |
|---|-----------------------------|------------------------------|--------------------------|---------------------------------|----------------------|----------------------------------|
| Excise tax on minerals 52,238,720 - (52,238,720) 52,238,720 Withholding tax - Foreign shareholder dividends Withholding tax - Reveign shareholder dividends Subtotal 64,176,328 2,251,721 (61,924,607) 54,490,441 Lepanto Consolidated Mining Company Corporate income tax 22,928,337 22,928,337 - 22,928,337 Withholding tax - Foreign shareholder dividends Withholding tax - Foreign shareholder dividends Withholding tax - Foreign shareholder dividends Subtotal 23,002,737 23,002,737 - 23,002,737 CoeanaGold (Phils.), Inc. Corporate income tax 795,409 - (795,409) 735,409 Excise tax on minerals 260,126,405 - (260,126,405) 260,126,405 Withholding tax - Foreign shareholder dividends Withholding tax - Foreign | Greenstone Resources Corp   |                              | •                        |                                 |                      |                                  |
| Withholding tax - Foreign shareholder dividends Withholding Company Corporate income tax  | Corporate income tax        | 11,937,608                   | 2,251,721                | (9,685,887)                     | 2,251,721            |                                  |
| shareholder dividends Withholding tax - Royallies to claim owners Subtotal 64,176,328 2,251,721 (61,924,607) 54,490,441  Lepanto Consolidated Mining Company Corporate income tax   | Excise tax on minerals      | 52,238,720                   | -                        | (52,238,720)                    | 52,238,720           | •                                |
| Royalties to claim owners   Subtotal   64,176,328   2,251,721   (61,924,607)   54,490,441   | 0 0                         | -                            | -                        | -                               | -                    |                                  |
| Lepanto Consolidated Mining Company Corporate income tax  | Royalties to claim          | -                            | -                        | -                               | -                    |                                  |
| Excise tax on minerals   22,928,337   22,928,337   22,928,337   22,928,337   22,928,337   22,928,337   22,928,337   22,928,337   22,928,337   22,928,337   22,928,337   22,928,337   22,928,337   23,002,737   23,   | Subtotal                    | 64,176,328                   | 2,251,721                | (61,924,607)                    | 54,490,441           |                                  |
| Excise tax on minerals 22,928,337 22,928,337 - 22,928,337 Withholding tax - Foreign shareholder dividends Withholding tax - 74,400 74,400 - 74,400 Withholding tax - 74,400 74,400 - 74,400 Royalties to claim owners  Subtotal 23,002,737 23,002,737 - 23,002,737  CoeanaGold (Phils.), Inc.  Corporate income tax 795,409 - (795,409) 795,409 Excise tax on minerals 260,126,405 - (260,126,405) 260,126,405 Withholding tax - Foreign shareholder dividends Withholding tax - 1 - (260,921,814) 260,921,814 Withholding tax - 1 - (260,921,814) 260,921,814 Philex Mining Corporation  Corporate income tax 245,361,289 245,361,289 - 245,361,289 Excise tax on minerals 167,476,300 138,391,376 (29,084,924) 79,021,304 Withholding tax - Foreign shareholder dividends Withholding tax - Foreign 4,910,562 2,206,546 (2,704,016) 2,206,546 Shareholder dividends Withholding tax - 54,438,099 54,438,099 - 54,438,099 Royalties to claim owners  Subtotal 472,186,250 440,397,310 (31,788,940) 381,027,238 Philsaga Mining Corporation  Corporate income tax 796,991 796,991 - 796,991 Excise tax on minerals  | Lepanto Consolidated Minin  | g Company                    |                          |                                 |                      |                                  |
| Withholding tax - Foreign shareholder dividends         -   | Corporate income tax        | _                            | _                        | _                               | _                    |                                  |
| Shareholder dividends   Withholding tax -   74,400   74  | Excise tax on minerals      | 22,928,337                   | 22,928,337               | _                               | 22,928,337           |                                  |
| Royalties to claim owners   | o o                         | _                            | -                        | -                               | _                    |                                  |
| OceanaGold (Philis.), Inc.         Corporate income tax         795,409         -         (795,409)         795,409           Excise tax on minerals         260,126,405         -         (260,126,405)         260,126,405           Withholding tax - Foreign shareholder dividends         -         -         -         -           Withholding tax - Royalties to claim owners         -         -         -         -           Subtotal         260,921,814         -         (260,921,814)         260,921,814           Philex Mining Corporation         -         -         245,361,289         -         245,361,289           Excise tax on minerals         167,476,300         138,391,376         (29,084,924)         79,021,304           Withholding tax - Foreign shareholder dividends         4,910,562         2,206,546         (2,704,016)         2,206,546           Withholding tax - Foreign shareholder dividends         4,910,562         2,438,099         -         54,438,099           Withholding tax - Foreign shareholder dividends         472,186,250         440,397,310         (31,788,940)         381,027,238           Philsaga Mining Corporation         Corporate income tax         796,991         796,991         -         796,991           Excise tax on minerals         -         - </td <td>Royalties to claim</td> <td>74,400</td> <td>74,400</td> <td>-</td> <td>74,400</td> <td></td>  | Royalties to claim          | 74,400                       | 74,400                   | -                               | 74,400               |                                  |
| Corporate income tax  | Subtotal                    | 23,002,737                   | 23,002,737               | =                               | 23,002,737           |                                  |
| Excise tax on minerals 260,126,405 - (260,126,405) 260,126,405  Withholding tax - Foreign shareholder dividends  Withholding tax - Foreign shareholder dividends  Withholding tax - Footel share shareholder dividends  Withholding tax - Footel share shareholder dividends  Subtotal 260,921,814 - (260,921,814) 260,921,814  Philex Mining Corporation  Corporate income tax 245,361,289 245,361,289 - 245,361,289  Excise tax on minerals 167,476,300 138,391,376 (29,084,924) 79,021,304  Withholding tax - Foreign shareholder dividends  Withholding tax - Foreign 4,910,562 2,206,546 (2,704,016) 2,206,546  Shareholder dividends  Withholding tax - 54,438,099 54,438,099 - 54,438,099  Philisaga Mining Corporation  Corporate income tax 796,991 796,991 - 796,991  Excise tax on minerals - 796,991 796,991 - 796,991  Excise tax on minerals - 796,991 796,991 - 796,991  Withholding tax - Foreign shareholder dividends  Withholding tax - Foreign  | OceanaGold (Phils.), Inc.   |                              |                          |                                 |                      |                                  |
| Withholding tax - Foreign shareholder dividends         -   | Corporate income tax        | 795,409                      | -                        | (795,409)                       | 795,409              |                                  |
| Subtotal 260,921,814 - (260,921,814) 260,921,814 - (260,921,814) 260,921,814 Philex Mining Corporation  Corporate income tax 245,361,289 245,361,289 - 245,361,289 Excise tax on minerals 167,476,300 138,391,376 (29,084,924) 79,021,304 Withholding tax - Foreign shareholder dividends  Withholding tax - 54,438,099 54,438,099 - 54,438,099 - 54,438,099 Fovalties to claim owners  Subtotal 472,186,250 440,397,310 (31,788,940) 381,027,238 Philisaga Mining Corporation  Corporate income tax 796,991 796,991 - 796,991  Excise tax on minerals - 796,991 796,991 - 796,991  Excise tax on minerals - 796,991 796,991 - 796,991  Excise tax on dinerals - 796,991 796,991 - 796,991  Subtotal Opper / Gold / 1,474,068,807 1,008,928,154 (465,140,653) 1,112,845,670 (27,754,41 Carporate income tax 1,448,809 1,448,809 - 1,448,809 - 1,448,809   | Excise tax on minerals      | 260,126,405                  | -                        | (260,126,405)                   | 260,126,405          |                                  |
| Royalties to claim owners  Subtotal 260,921,814 - (260,921,814) 260,921,814  Philex Mining Corporation  Corporate income tax 245,361,289 245,361,289 - 245,361,289  Excise tax on minerals 167,476,300 138,391,376 (29,084,924) 79,021,304  Withholding tax - Foreign shareholder dividends  Withholding tax - S4,438,099 54,438,099 - 54,438,099  Royalties to claim owners  Subtotal 472,186,250 440,397,310 (31,788,940) 381,027,238  Philsaga Mining Corporation  Corporate income tax 796,991 796,991 - 796,991  Excise tax on minerals Royalties to claim owners  Withholding tax - Foreign Royalties to claim owners  Withholding tax - Foreign Royalties to claim owners  Withholding tax - Foreign   |                             | -                            | -                        | -                               | -                    |                                  |
| Philex Mining Corporation   | Royalties to claim          | -                            | -                        | -                               | -                    |                                  |
| Corporate income tax   245,361,289   245,361,289   - 245,361,289  | Subtotal                    | 260,921,814                  | -                        | (260,921,814)                   | 260,921,814          |                                  |
| Excise tax on minerals 167,476,300 138,391,376 (29,084,924) 79,021,304  Withholding tax - Foreign shareholder dividends  Withholding tax - S4,438,099 54,438,099 - 54,438,099  Royalties to claim owners  Subtotal 472,186,250 440,397,310 (31,788,940) 381,027,238  Philsaga Mining Corporation  Corporate income tax 796,991 796,991 - 796,991  Excise tax on minerals Withholding tax - Foreign shareholder dividends  Withholding tax - Foreign Royalties to claim owners  Subtotal 796,991 796,991 - 796,991  Subtotal Copper / Gold / 1,474,068,807 1,008,928,154 (465,140,653) 1,112,845,670 (27,754,41 Silver / Zinc  Nickel  AAM-Phil Natural Resources Exploration and Development Corporation  Corporate income tax 1,448,809 1,448,809 - 1,448,809  | Philex Mining Corporation   |                              |                          |                                 |                      |                                  |
| Withholding tax - Foreign shareholder dividends         4,910,562         2,206,546         (2,704,016)         2,206,546           Withholding tax - Royalties to claim owners         54,438,099         54,438,099         - 54,438,099           Subtotal         472,186,250         440,397,310         (31,788,940)         381,027,238           Philsaga Mining Corporation         Corporate income tax         796,991         796,991         - 796,991           Excise tax on minerals             Withholding tax - Foreign shareholder dividends  | Corporate income tax        | 245,361,289                  | 245,361,289              |                                 | 245,361,289          |                                  |
| Subtotal   | Excise tax on minerals      | 167,476,300                  | 138,391,376              | (29,084,924)                    | 79,021,304           |                                  |
| Royalties to claim owners   | o o                         | 4,910,562                    | 2,206,546                | (2,704,016)                     | 2,206,546            |                                  |
| Philsaga Mining Corporation   | Royalties to claim          | 54,438,099                   | 54,438,099               | -                               | 54,438,099           |                                  |
| Corporate income tax 796,991 796,991 - 796,991  Excise tax on minerals  | Subtotal                    | 472,186,250                  | 440,397,310              | (31,788,940)                    | 381,027,238          |                                  |
| Excise tax on minerals  | Philsaga Mining Corporation | 1                            |                          |                                 |                      |                                  |
| Withholding tax - Foreign shareholder dividends       -       <   | Corporate income tax        | 796,991                      | 796,991                  | -                               | 796,991              |                                  |
| shareholder dividends         Withholding tax -   | Excise tax on minerals      | -                            | -                        | -                               | -                    |                                  |
| Royalties to claim owners  Subtotal 796,991 796,991 - 796,991  Subtotal Copper / Gold / 1,474,068,807 1,008,928,154 (465,140,653) 1,112,845,670 (27,754,41 Silver / Zinc  Nickel  AAM-Phil Natural Resources Exploration and Development Corporation  Corporate income tax 1,448,809 1,448,809 - 1,448,809  |                             | -                            | -                        | -                               | -                    | •                                |
| Subtotal Copper / Gold / 1,474,068,807 1,008,928,154 (465,140,653) 1,112,845,670 (27,754,41 Silver / Zinc         Nickel         AAM-Phil Natural Resources Exploration and Development Corporation         Corporate income tax       1,448,809 1,448,809 - 1,448,809  | Royalties to claim          | -                            | -                        | -                               | -                    |                                  |
| Silver / Zinc  Nickel  AAM-Phil Natural Resources Exploration and Development Corporation  Corporate income tax 1,448,809 1,448,809 - 1,448,809   | Subtotal                    | 796,991                      | 796,991                  |                                 | 796,991              |                                  |
| AAM-Phil Natural Resources Exploration and Development Corporation  Corporate income tax 1,448,809 1,448,809 - 1,448,809  |                             | 1,474,068,807                | 1,008,928,154            | (465,140,653)                   | 1,112,845,670        | (27,754,411                      |
| Corporate income tax 1,448,809 - 1,448,809 - 1,448,809  | Nickel                      |                              |                          |                                 |                      |                                  |
| · · · · · · · · · · · · · · · · · · ·   | AAM-Phil Natural Resources  | Exploration and Dev          | elopment Corporation     | 1                               |                      |                                  |
| Excise tax on minerals 3,225,948 3,225,948 - 3,225,948  | Corporate income tax        | 1,448,809                    | 1,448,809                | -                               | 1,448,809            |                                  |
|   | Excise tax on minerals      | 3,225,948                    | 3,225,948                | -                               | 3,225,948            |                                  |

| 2015  | Per Participating Company | Per Government<br>Agency | Variance Pre-<br>reconciliation | Reconciled<br>Amount | Variance post-<br>reconciliation |
|---|---------------------------|--------------------------|---------------------------------|----------------------|----------------------------------|
| Withholding tax - Foreign shareholder dividends   | -                         | -                        | -                               | -                    | -                                |
| Withholding tax -<br>Royalties to claim<br>owners | -                         | -                        | -                               | -                    | -                                |
| Subtotal  | 4,674,757                 | 4,674,757                | -                               | 4,674,757            | -                                |
| Adnama Mining Resources In                        | ncorporated               |                          |                                 |                      |                                  |
| Corporate income tax                              | -                         | -                        | -                               | -                    | -                                |
| Excise tax on minerals                            | -                         | _                        | -                               | -                    | -                                |
| Withholding tax - Foreign shareholder dividends   | -                         | _                        | _                               | _                    | -                                |
| Withholding tax -<br>Royalties to claim<br>owners | -                         | -                        | -                               | -                    | -                                |
| Subtotal  | -                         | _                        | -                               | -                    | _                                |
| Agata Mining Ventures Inc.                        |                           |                          |                                 |                      |                                  |
| Corporate income tax                              | 386,141                   | -                        | (386,141)                       | 386,141              |                                  |
| Excise tax on minerals                            | 18,601,620                | -                        | (18,601,620)                    | 18,601,620           | -                                |
| Withholding tax - Foreign shareholder dividends   | -                         | -                        | -                               | -                    | -                                |
| Withholding tax -<br>Royalties to claim<br>owners | 730,775                   | -                        | (730,775)                       | -                    | (730,775)                        |
| Subtotal  | 19,718,536                | -                        | (19,718,536)                    | 18,987,761           | (730,775)                        |
| BenguetCorp Nickel Mines, I                       | nc.                       |                          |                                 |                      |                                  |
| Corporate income tax                              | 92,728,059                | 92,728,059               | -                               | 92,728,059           | -                                |
| Excise tax on minerals                            | 47,810,386                | 45,143,346               | (2,667,040)                     | 45,143,346           | -                                |
| Withholding tax - Foreign shareholder dividends   | -                         | -                        | -                               | -                    | -                                |
| Withholding tax -<br>Royalties to claim<br>owners | -                         | -                        | -                               | -                    | -                                |
| Subtotal  | 140,538,445               | 137,871,405              | (2,667,040)                     | 137,871,405          | -                                |
| Berong Nickel Corp.                               |                           |                          |                                 |                      |                                  |
| Corporate income tax                              | 429,789,721               | 429,789,721              | -                               | 429,789,721          | -                                |
| Excise tax on minerals                            | 61,248,503                | 50,599,525               | (10,648,978)                    | 50,599,525           | -                                |
| Withholding tax - Foreign shareholder dividends   | -                         | -                        | -                               | -                    | -                                |
| Withholding tax -<br>Royalties to claim<br>owners | 30,624,251                | -                        | (30,624,251)                    | -                    | (30,624,251)                     |
| Subtotal  | 521,662,475               | 480,389,246              | (41,273,229)                    | 480,389,246          | (30,624,251)                     |
| Cagdianao Mining Corporation                      |                           |                          | ,                               |                      | ,                                |
| Corporate income tax                              | 197,324,859               | 197,324,860              | 1                               | 197,324,860          | -                                |
| Excise tax on minerals                            | 47,004,008                | 47,124,961               | 120,953                         | 47,004,008           | _                                |
| Withholding tax - Foreign shareholder dividends   | -                         | -                        | -                               | -                    | -                                |
| Withholding tax -<br>Royalties to claim<br>owners | 71,128,509                | 71,128,509               | -                               | 71,128,509           | -                                |
| Subtotal  | 315,457,376               | 315,578,330              | 120,954                         | 315,457,377          |                                  |

| 2015  | Per Participating<br>Company | Per Government<br>Agency | Variance Pre-<br>reconciliation | Reconciled<br>Amount | Variance post-<br>reconciliation |
|---|------------------------------|--------------------------|---------------------------------|----------------------|----------------------------------|
| Carrascal Nickel Corporation                      |                              |                          |                                 |                      |                                  |
| Corporate income tax                              | 1,938,300                    | 2,047,315                | 109,015                         | 2,047,315            | -                                |
| Excise tax on minerals                            | 41,550,638                   | 41,550,638               | -                               | 41,550,638           | -                                |
| Withholding tax - Foreign shareholder dividends   | 18,000,000                   | 18,000,000               | -                               | 18,000,000           | -                                |
| Withholding tax -<br>Royalties to claim<br>owners | -                            | 7,283,661                | 7,283,661                       | 7,283,661            | -                                |
| Subtotal  | 61,488,938                   | 68,881,614               | 7,392,676                       | 68,881,614           | -                                |
| Century Peak Corporation -                        | Casiguran                    |                          |                                 |                      |                                  |
| Corporate income tax                              | -                            | -                        | -                               | -                    | -                                |
| Excise tax on minerals                            | -                            | -                        | -                               | -                    | -                                |
| Withholding tax - Foreign shareholder dividends   | -                            | -                        | -                               | -                    | -                                |
| Withholding tax -<br>Royalties to claim<br>owners | -                            | -                        | -                               | -                    | -                                |
| Subtotal  | -                            | -                        | -                               | -                    | -                                |
| Century Peak Corporation -                        | Esperanza                    |                          |                                 |                      |                                  |
| Corporate income tax                              | -                            | -                        | -                               | -                    | -                                |
| Excise tax on minerals                            | -                            | -                        | -                               | -                    | -                                |
| Withholding tax - Foreign shareholder dividends   | -                            | -                        | -                               | -                    | _                                |
| Withholding tax -<br>Royalties to claim<br>owners | -                            | -                        | -                               | -                    | -                                |
| Subtotal  | -                            | -                        | -                               | -                    | -                                |
| Citinickel Mines and Develop                      | oment Corp.                  |                          |                                 |                      |                                  |
| Corporate income tax                              | -                            | -                        | -                               | -                    | -                                |
| Excise tax on minerals                            | _                            | -                        | -                               | -                    | -                                |
| Withholding tax - Foreign shareholder dividends   | -                            | -                        | -                               | -                    | -                                |
| Withholding tax -<br>Royalties to claim<br>owners | -                            | -                        | -                               | -                    | -                                |
| Subtotal  | -                            | -                        | -                               | -                    | -                                |
| CTP Construction and Minin                        | g Corporation - Adlay        | ,                        |                                 |                      |                                  |
| Corporate income tax                              | -                            | -                        | -                               | -                    | -                                |
| Excise tax on minerals                            | -                            | _                        | _                               | _                    | _                                |
| Withholding tax - Foreign shareholder dividends   | -                            | -                        | -                               | -                    | -                                |
| Withholding tax -<br>Royalties to claim<br>owners | -                            | -                        | -                               | -                    | -                                |
| Subtotal  | -                            | -                        | -                               | -                    | -                                |
| CTP Construction and Minin                        | g Corporation - Dahio        | ean                      |                                 |                      |                                  |
| Corporate income tax                              | -                            | -                        | -                               | -                    | -                                |
| Excise tax on minerals                            | -                            | -                        | -                               | -                    | -                                |
| Withholding tax - Foreign shareholder dividends   | -                            | -                        | -                               | -                    | -                                |
| Withholding tax -<br>Royalties to claim<br>owners | -                            | -                        | -                               | -                    | -                                |
| Subtotal  |                              |                          |                                 |                      |                                  |

| 2015  | Per Participating<br>Company | Per Government<br>Agency | Variance Pre-<br>reconciliation | Reconciled<br>Amount | Variance post-<br>reconciliation |
|---|------------------------------|--------------------------|---------------------------------|----------------------|----------------------------------|
| Eramen Minerals, Inc.                             |                              |                          |                                 |                      |                                  |
| Corporate income tax                              | -                            | -                        | -                               | -                    | -                                |
| Excise tax on minerals                            | _                            | _                        | -                               | -                    | _                                |
| Withholding tax - Foreign shareholder dividends   | -                            | -                        | -                               | -                    | -                                |
| Withholding tax -<br>Royalties to claim<br>owners | -                            | -                        | -                               | -                    | -                                |
| Subtotal  |                              | _                        | _                               |                      |                                  |
| Hinatuan Mining Corporation                       |                              |                          |                                 |                      |                                  |
| Corporate income tax                              | 173,752,791                  | 173,752,791              |                                 | 173,752,791          |                                  |
| Excise tax on minerals                            | 46,298,450                   | 46,298,450               | _                               | 46,298,450           | _                                |
| Withholding tax - Foreign shareholder dividends   | 40,290,430                   | 40,290,430               | -                               | 40,290,430           |                                  |
| Withholding tax - Royalties to claim owners       | -                            | -                        | -                               | -                    | -                                |
| Subtotal  | 220,051,241                  | 220,051,241              | -                               | 220,051,241          | _                                |
| Libjo Mining Corporation                          |                              |                          |                                 |                      |                                  |
| Corporate income tax                              | -                            | -                        | -                               | -                    | -                                |
| Excise tax on minerals                            | 6,060,925                    | 6,316,693                | 255,768                         | _                    | 255,768                          |
| Withholding tax - Foreign shareholder dividends   |                              | -                        | _                               | -                    | _                                |
| Withholding tax -<br>Royalties to claim<br>owners | 5,357,295                    | 2,847,544                | (2,509,751)                     | -                    | (2,509,751)                      |
| Subtotal  | 11,418,220                   | 9,164,237                | (2,253,983)                     | -                    | (2,253,983)                      |
| LNL Archipelago Minerals, Ir                      | nc.                          |                          |                                 |                      |                                  |
| Corporate income tax                              | 29,226,987                   | 47,928,503               | 18,701,516                      | 47,928,503           | -                                |
| Excise tax on minerals                            | 15,577,245                   | 12,534,722               | (3,042,523)                     | 15,577,245           | -                                |
| Withholding tax - Foreign shareholder dividends   | -                            | -                        | -                               | -                    | -                                |
| Withholding tax -<br>Royalties to claim<br>owners | 9,598,673                    | 9,598,673                | -                               | 9,598,673            | -                                |
| Subtotal  | 54,402,905                   | 70,061,898               | 15,658,993                      | 73,104,421           | -                                |
| Marcventures Mining and De                        | evelopment Corporati         | on                       |                                 |                      |                                  |
| Corporate income tax                              | 19,199,421                   | 19,199,421               | -                               | 19,199,421           | -                                |
| Excise tax on minerals                            | 38,754,129                   | 43,382,841               | 4,628,712                       | 43,382,841           | -                                |
| Withholding tax - Foreign shareholder dividends   | -                            | -                        | -                               | -                    | -                                |
| Withholding tax -<br>Royalties to claim<br>owners | =                            | =                        | =                               | _                    | -                                |
| Subtotal  | 57,953,550                   | 62,582,262               | 4,628,712                       | 62,582,262           | -                                |
| Oriental Synergy Mining Cor                       | poration                     |                          |                                 |                      |                                  |
| Corporate income tax                              | -                            | -                        | -                               | -                    | -                                |
| Excise tax on minerals                            | -                            | -                        | -                               | -                    | -                                |
| Withholding tax - Foreign shareholder dividends   | -                            | -                        | -                               | -                    | -                                |
| Withholding tax -<br>Royalties to claim<br>owners | -                            | -                        | -                               | -                    | -                                |
| Subtotal  | _                            | -                        |                                 | -                    | _                                |

| 2015  | Per Participating<br>Company | Per Government<br>Agency | Variance Pre-<br>reconciliation | Reconciled<br>Amount | Variance post-<br>reconciliation |
|---|------------------------------|--------------------------|---------------------------------|----------------------|----------------------------------|
| Oriental Vision Mining Philipp                    | pines Corporation            |                          |                                 |                      |                                  |
| Corporate income tax                              | -                            | -                        | -                               | -                    |                                  |
| Excise tax on minerals                            | -                            | -                        | -                               | -                    |                                  |
| Withholding tax - Foreign shareholder dividends   | -                            | -                        | -                               | -                    |                                  |
| Withholding tax -<br>Royalties to claim<br>owners | -                            | -                        | -                               | -                    |                                  |
| Subtotal  | -                            | -                        | -                               | -                    |                                  |
| Platinum Group Metals Corp                        | oration                      |                          |                                 |                      |                                  |
| Corporate income tax                              | 1,574,128                    | 1,574,128                | -                               | 1,574,128            |                                  |
| Excise tax on minerals                            | 129,064,649                  | 118,907,767              | (10,156,882)                    | 118,907,766          |                                  |
| Withholding tax - Foreign shareholder dividends   | -                            | -                        | -                               | -                    |                                  |
| Withholding tax -<br>Royalties to claim<br>owners | -                            | -                        | -                               | -                    |                                  |
| Subtotal  | 130,638,777                  | 120,481,895              | (10,156,882)                    | 120,481,894          |                                  |
| Rio Tuba Nickel Mining Corp                       | ).                           |                          |                                 |                      |                                  |
| Corporate income tax                              | 635,063,182                  | 635,063,182              | -                               | 635,063,182          |                                  |
| Excise tax on minerals                            | 101,216,508                  | 77,369,089               | (23,847,419)                    | 101,216,508          |                                  |
| Withholding tax - Foreign shareholder dividends   | 63,000,000                   | 9,000,000                | (54,000,000)                    | 9,000,000            |                                  |
| Withholding tax -<br>Royalties to claim<br>owners | -                            | 10,121,651               | 10,121,651                      | 10,121,651           |                                  |
| Subtotal  | 799,279,690                  | 731,553,922              | (67,725,768)                    | 755,401,341          |                                  |
| Sinosteel Phils. H. Y. Mining                     | Corporation                  |                          |                                 |                      |                                  |
| Corporate income tax                              | -                            | -                        | -                               | -                    |                                  |
| Excise tax on minerals                            | -                            | -                        | -                               | -                    |                                  |
| Withholding tax - Foreign shareholder dividends   | 1,782,100                    | -                        | (1,782,100)                     | 1,782,100            |                                  |
| Withholding tax -<br>Royalties to claim<br>owners | -                            | -                        | -                               | -                    |                                  |
| Subtotal  | 1,782,100                    | -                        | (1,782,100)                     | 1,782,100            |                                  |
| SR Metals, Inc.                                   |                              |                          |                                 |                      |                                  |
| Corporate income tax                              | 31,226,771                   | -                        | (31,226,771)                    | 31,226,771           |                                  |
| Excise tax on minerals                            | 58,069,831                   | 58,534,496               | 464,665                         | 58,534,496           |                                  |
| Withholding tax - Foreign shareholder dividends   | -                            | -                        | -                               | -                    |                                  |
| Withholding tax -<br>Royalties to claim<br>owners | -                            | -                        |                                 | -                    |                                  |
| Subtotal  | 89,296,602                   | 58,534,496               | (30,762,106)                    | 89,761,267           |                                  |
| Taganito Mining Corporation                       |                              |                          |                                 |                      |                                  |
| Corporate income tax                              | 583,088,001                  | 583,088,001              | -                               | 583,088,001          |                                  |
| Excise tax on minerals                            | 101,396,012                  | 101,396,012              | -                               | 101,396,012          |                                  |
| Withholding tax - Foreign shareholder dividends   | 46,475,000                   | -                        | (46,475,000)                    | 48,345,395           |                                  |
| Withholding tax -<br>Royalties to claim<br>owners | 9,861,088                    | 9,861,088                | -                               | 9,861,088            |                                  |
| Subtotal  | 740,820,101                  | 694,345,101              | (46,475,000)                    | 742,690,496          |                                  |

| 2015  | Per Participating<br>Company | Per Government<br>Agency | Variance Pre-<br>reconciliation | Reconciled<br>Amount | Variance post-<br>reconciliation |
|---|------------------------------|--------------------------|---------------------------------|----------------------|----------------------------------|
| Wellex Mining Corporation                         |                              |                          |                                 |                      |                                  |
| Corporate income tax                              | -                            | -                        | -                               | -                    | -                                |
| Excise tax on minerals                            | -                            | -                        | -                               | _                    | -                                |
| Withholding tax - Foreign shareholder dividends   | -                            | -                        | -                               | -                    | -                                |
| Withholding tax -<br>Royalties to claim<br>owners | -                            | -                        | -                               | -                    | -                                |
| Subtotal  | -                            | -                        | -                               | -                    | -                                |
| Westernshore Nickel Corpor                        | ation                        |                          |                                 |                      |                                  |
| Corporate income tax                              | -                            | -                        | -                               | -                    | -                                |
| Excise tax on minerals                            | -                            | -                        | -                               | -                    | -                                |
| Withholding tax - Foreign shareholder dividends   | -                            | -                        | -                               | -                    | -                                |
| Withholding tax -<br>Royalties to claim<br>owners | -                            | -                        | -                               | -                    | _                                |
| Subtotal  | -                            | -                        | -                               |                      | -                                |
| Zambales Diversified Metals                       | Corporation                  |                          |                                 |                      |                                  |
| Corporate income tax                              | 1,355,492                    | 1,355,492                | -                               | 1,355,492            | -                                |
| Excise tax on minerals                            | 1,285,135                    | 1,285,135                | _                               | 1,285,135            | -                                |
| Withholding tax - Foreign shareholder dividends   | -                            | -                        | -                               | -                    | -                                |
| Withholding tax -<br>Royalties to claim<br>owners | 214,256                      | 214,256                  | -                               | 214,256              | -                                |
| Subtotal  | 2,854,883                    | 2,854,883                | -                               | 2,854,883            | -                                |
| Subtotal Nickel                                   | 3,172,038,596                | 2,977,025,287            | (195,013,309)                   | 3,094,972,065        | (33,609,009)                     |
| Other metallic mining entities                    | S                            |                          |                                 |                      |                                  |
| Leyte Ironsand Corporation                        |                              |                          |                                 |                      |                                  |
| Corporate income tax                              | -                            | -                        | -                               | -                    | -                                |
| Excise tax on minerals                            | -                            | -                        | -                               | -                    | -                                |
| Withholding tax - Foreign shareholder dividends   | -                            | -                        | -                               | -                    | -                                |
| Withholding tax -<br>Royalties to claim<br>owners | 4,667                        | 4,667                    | -                               | 4,667                | =                                |
| Subtotal  | 4,667                        | 4,667                    | -                               | 4,667                | -                                |
| Ore Asia Mining & Developm                        | ent Corporation              |                          |                                 |                      |                                  |
| Corporate income tax                              | -                            | 1,285,397                | 1,285,397                       | -                    | 1,285,397                        |
| Excise tax on minerals                            | -                            | 4,646,434                | 4,646,434                       | -                    | 4,646,434                        |
| Withholding tax - Foreign shareholder dividends   | -                            | -                        | -                               | -                    | -                                |
| Withholding tax -<br>Royalties to claim<br>owners | -                            | -                        | -                               | -                    | -                                |
| Subtotal  | -                            | 5,931,831                | 5,931,831                       | -                    | 5,931,831                        |
| Philippine Mining Developme                       | ent Corporation              |                          |                                 |                      |                                  |
| Corporate income tax                              | -                            | 15,748,272               | 15,748,272                      | -                    | 15,748,272                       |
| Excise tax on minerals                            | -                            | -                        | -                               | -                    | -                                |
|   |                              |                          |                                 |                      |                                  |

| 2015  | Per Participating<br>Company | Per Government<br>Agency | Variance Pre-<br>reconciliation | Reconciled<br>Amount | Variance post-<br>reconciliation        |
|---|------------------------------|--------------------------|---------------------------------|----------------------|---|
| Withholding tax -<br>Royalties to claim<br>owners | -                            | -                        | -                               | -                    | -                                       |
| Subtotal  | _                            | 15,748,272               | 15,748,272                      | -                    | 15,748,272                              |
| Subtotal Other metallic mining entities           | 4,667                        | 21,684,770               | 21,680,103                      | 4,667                | 21,680,103                              |
| Total Metallic                                    | 4,646,923,338                | 4,007,638,211            | (639,285,127)                   | 4,208,633,670        | (39,683,317)                            |
| Non-metallic (Basalt / Lim                        | , , ,                        | . ,,                     | (111)                           | , , , .              | (************************************** |
| Concrete Aggregates Corp.                         | ·                            |                          |                                 |                      |   |
| Corporate income tax                              | 589,088                      |                          | (589,088)                       | 589,088              |   |
| Excise tax on minerals                            | _                            | _                        | _                               | _                    | _                                       |
| Withholding tax - Foreign shareholder dividends   | -                            | -                        | -                               | -                    | -                                       |
| Withholding tax -<br>Royalties to claim<br>owners | -                            | -                        | -                               | -                    | -                                       |
| Subtotal  | 589,088                      | -                        | (589,088)                       | 589,088              | -                                       |
| Eagle Cement Corporation                          |                              |                          |                                 |                      |   |
| Corporate income tax                              | _                            | -                        | -                               | -                    | -                                       |
| Excise tax on minerals                            | _                            | -                        | -                               | -                    | _                                       |
| Withholding tax - Foreign shareholder dividends   | -                            | -                        | -                               | -                    | _                                       |
| Withholding tax -<br>Royalties to claim<br>owners | -                            | -                        | -                               | -                    | -                                       |
| Subtotal  | -                            | -                        | -                               | -                    | -                                       |
| Holcim Mining and Develop                         | ment Corporation             |                          |                                 |                      |   |
| Corporate income tax                              | -                            | -                        | -                               | -                    | -                                       |
| Excise tax on minerals                            | _                            | -                        | -                               | -                    | _                                       |
| Withholding tax - Foreign shareholder dividends   | -                            | -                        | -                               | -                    | -                                       |
| Withholding tax -<br>Royalties to claim<br>owners | -                            | -                        | -                               | -                    | -                                       |
| Subtotal  | -                            | -                        | -                               | -                    | -                                       |
| Lafarge Holcim Aggregates,                        | Inc.                         |                          |                                 |                      |   |
| Corporate income tax                              | 120,997,401                  | -                        | (120,997,401)                   | -                    | (120,997,401)                           |
| Excise tax on minerals                            | 35,125,608                   | -                        | (35,125,608)                    | -                    | (35,125,608)                            |
| Withholding tax - Foreign shareholder dividends   | -                            | -                        | -                               | -                    | -                                       |
| Withholding tax -<br>Royalties to claim<br>owners | -                            | -                        | -                               | -                    | -                                       |
| Subtotal  | 156,123,009                  | -                        | (156,123,009)                   | -                    | (156,123,009)                           |
| Solid Cement Corp.                                |                              |                          |                                 |                      |   |
| Corporate income tax                              | 116,249,607                  | -                        | (116,249,607)                   | -                    | (116,249,607)                           |
| Excise tax on minerals                            | 11,099,095                   | -                        | (11,099,095)                    | -                    | (11,099,095)                            |
| Withholding tax - Foreign shareholder dividends   | -                            | -                        | -                               | -                    | _                                       |
| Withholding tax -<br>Royalties to claim<br>owners | -                            | -                        | -                               | -                    | _                                       |
| Subtotal  | 127,348,702                  | -                        | (127,348,702)                   | -                    | (127,348,702)                           |
| Total Non-metallic                                | 284,060,799                  | _                        | (284,060,799)                   | 589,088              | (283,471,711)                           |

| 2015                                    | Per Participating<br>Company | Per Government<br>Agency | Variance Pre-<br>reconciliation | Reconciled<br>Amount | Variance post-<br>reconciliation |
|---|------------------------------|--------------------------|---------------------------------|----------------------|----------------------------------|
| BOC                                     |                              |                          |                                 |                      |                                  |
| Metallic                                |                              |                          |                                 |                      |                                  |
| Chromite                                |                              |                          |                                 |                      |                                  |
| Cambayas Mining Corp.                   |                              |                          |                                 |                      |                                  |
| Customs duties                          | -                            | -                        | -                               | -                    | -                                |
| VAT on imported materials and equipment | -                            | -                        | -                               | -                    | -                                |
| Subtotal                                | -                            | _                        | -                               |                      | _                                |
| Krominco, Inc.                          |                              |                          | -                               |                      |                                  |
| Customs duties                          | _                            | _                        | _                               | _                    | _                                |
| VAT on imported materials and equipment | 147,498                      | 147,498                  | -                               | 147,498              | -                                |
| Subtotal                                | 147,498                      | 147,498                  | -                               | 147,498              | -                                |
| Techiron Resources, Inc.                |                              |                          |                                 |                      | _                                |
| Customs duties                          | _                            | _                        | _                               | _                    | _                                |
| VAT on imported materials and equipment | -                            | -                        | -                               | -                    | -                                |
| Subtotal                                | -                            | -                        | -                               | _                    | -                                |
| Subtotal Chromite                       | 147,498                      | 147,498                  | -                               | 147,498              | -                                |
| Copper / Gold / Silver / Zinc           |                              |                          |                                 |                      |                                  |
| Apex Mining Company, Inc.               |                              |                          |                                 |                      |                                  |
| Customs duties                          | 13,260,586                   | 13,343,116               | 82,530                          | _                    | 82,530                           |
| VAT on imported materials and equipment | 89,980,652                   | 91,889,188               | 1,908,536                       | -                    | 1,908,536                        |
| Subtotal                                | 103,241,238                  | 105,232,304              | 1,991,066                       | _                    | 1,991,066                        |
| Benguet Corporation - Acup              | an                           |                          |                                 |                      |                                  |
| Customs duties                          | _                            | _                        |                                 | _                    | _                                |
| VAT on imported materials and equipment | -                            | -                        | -                               | -                    | -                                |
| Subtotal                                | -                            | -                        | -                               | _                    | -                                |
| Carmen Copper Corporation               | 1                            |                          |                                 |                      |                                  |
| Customs duties                          | 7,789,051                    | 7,988,498                | 199,447                         | 7,789,051            | -                                |
| VAT on imported materials and equipment | 130,096,862                  | 131,198,750              | 1,101,888                       | 130,096,862          | -                                |
| Subtotal                                | 137,885,913                  | 139,187,248              | 1,301,335                       | 137,885,913          | -                                |
| Filminera Resources Corpora             | ation                        |                          |                                 |                      |                                  |
| Customs duties                          | 4,412                        | 3,912                    | (500)                           | 4,412                |                                  |
| VAT on imported materials and equipment | 48,181                       | 48,181                   | -                               | 48,181               | -                                |
| Subtotal                                | 52,593                       | 52,093                   | (500)                           | 52,593               | -                                |
| Greenstone Resources Corp               | oration                      |                          |                                 |                      |                                  |
| Customs duties                          | 2,065,079                    | 1,688,932                | (376,147)                       | 1,555,331            |                                  |
| VAT on imported materials and equipment | 24,725,103                   | 25,717,089               | 991,986                         | 24,748,788           | -                                |
| Subtotal                                | 26,790,182                   | 27,406,021               | 615,839                         | 26,304,119           |                                  |
| Lepanto Consolidated Mining             | g Company                    |                          |                                 |                      |                                  |
| Customs duties                          | 6,198,403                    | 5,940,729                | (257,674)                       | 5,875,128            |                                  |
| VAT on imported materials and equipment | 26,346,892                   | 26,311,046               | (35,846)                        | 26,307,078           | -                                |
| Subtotal                                | 32,545,295                   | 32,251,775               | (293,520)                       | 32,182,206           | -                                |

| 2015                                      | Per Participating<br>Company | Per Government<br>Agency | Variance Pre-<br>reconciliation | Reconciled<br>Amount | Variance post-<br>reconciliation |
|---|------------------------------|--------------------------|---------------------------------|----------------------|----------------------------------|
| OceanaGold (Phils.), Inc.                 |                              |                          |                                 |                      |                                  |
| Customs duties                            | 35,869,980                   | 35,562,784               | (307,196)                       | 35,204,821           | -                                |
| VAT on imported materials and equipment   | 87,919,211                   | 86,834,644               | (1,084,567)                     | 88,533,247           | -                                |
| Subtotal                                  | 123,789,191                  | 122,397,428              | (1,391,763)                     | 123,738,068          | -                                |
| Philex Mining Corporation                 |                              |                          |                                 |                      |                                  |
| Customs duties                            | 19,251,083                   | -                        | (19,251,083)                    | 19,370,968           | -                                |
| VAT on imported materials and equipment   | 95,404,204                   | -                        | (95,404,204)                    | 96,402,406           | -                                |
| Subtotal                                  | 114,655,287                  | -                        | (114,655,287)                   | 115,773,374          | _                                |
| Philsaga Mining Corporation               |                              |                          |                                 |                      |                                  |
| Customs duties                            | 8,804,142                    | 10,211,877               | 1,407,735                       | -                    | 1,407,735                        |
| VAT on imported materials and equipment   | 35,378,129                   | 44,079,523               | 8,701,394                       | -                    | 8,701,394                        |
| Subtotal                                  | 44,182,271                   | 54,291,400               | 10,109,129                      | -                    | 10,109,129                       |
| Subtotal Copper / Gold /<br>Silver / Zinc | 583,141,970                  | 480,818,269              | (102,323,701)                   | 435,936,273          | 12,100,195                       |
| Nickel                                    |                              |                          |                                 |                      |                                  |
| AAM-Phil Natural Resources                | Exploration and Dev          | elopment Corporation     | 1                               |                      |                                  |
| Customs duties                            | -                            | -                        | -                               | -                    | -                                |
| VAT on imported materials and equipment   | -                            | _                        | _                               | -                    | _                                |
| Subtotal                                  | -                            | -                        | -                               | -                    | -                                |
| Adnama Mining Resources II                | ncorporated                  |                          |                                 |                      |                                  |
| Customs duties                            | -                            | -                        | -                               | -                    | -                                |
| VAT on imported materials and equipment   | -                            | 949,456                  | 949,456                         | -                    | 949,456                          |
| Subtotal                                  | -                            | 949,456                  | 949,456                         |                      | 949,456                          |
| Agata Mining Ventures Inc.                |                              |                          |                                 |                      |                                  |
| Customs duties                            | _                            | -                        | -                               | _                    | -                                |
| VAT on imported materials and equipment   | -                            | -                        | -                               | -                    | -                                |
| Subtotal                                  | -                            | -                        | -                               | -                    | -                                |
| BenguetCorp Nickel Mines, I               | nc.                          |                          |                                 |                      |                                  |
| Customs duties                            | _                            | _                        | _                               | _                    | _                                |
| VAT on imported materials and equipment   | -                            | -                        | -                               | -                    | -                                |
| Subtotal                                  | -                            | _                        |                                 |                      |                                  |
| Berong Nickel Corp.                       |                              |                          |                                 |                      |                                  |
| Customs duties                            | _                            | _                        | _                               | _                    | _                                |
| VAT on imported materials and equipment   | -                            | -                        | -                               | -                    | -                                |
| Subtotal                                  | -                            | -                        | -                               | -                    | _                                |
| Cagdianao Mining Corporation              | on                           |                          |                                 |                      |                                  |
| Customs duties                            | 2,737,518                    | 2,847,745                | 110,227                         | 2,842,819            | _                                |
| VAT on imported materials and equipment   | 14,080,084                   | 13,643,224               | (436,860)                       | 14,227,952           |                                  |
| Subtotal                                  | 16,817,602                   | 16,490,969               | (326,633)                       | 17,070,771           | -                                |

| 2015                                    | Per Participating<br>Company | Per Government<br>Agency | Variance Pre-<br>reconciliation | Reconciled<br>Amount | Variance post-<br>reconciliation |
|---|------------------------------|--------------------------|---------------------------------|----------------------|----------------------------------|
| Carrascal Nickel Corporation            |                              |                          |                                 |                      |                                  |
| Customs duties                          | -                            | -                        | -                               | -                    | -                                |
| VAT on imported materials and equipment | -                            | -                        | _                               | -                    | -                                |
| Subtotal                                | -                            | -                        | -                               | -                    | -                                |
| Century Peak Corporation - 0            | Casiguran                    |                          |                                 |                      |                                  |
| Customs duties                          | -                            | -                        | _                               | -                    | -                                |
| VAT on imported materials and equipment | -                            | -                        | _                               | -                    | -                                |
| Subtotal                                | -                            | _                        | -                               | -                    | -                                |
| Century Peak Corporation - I            | Esperanza                    |                          |                                 |                      |                                  |
| Customs duties                          | -                            | _                        | _                               | _                    | _                                |
| VAT on imported materials and equipment | -                            | -                        | -                               | -                    | -                                |
| Subtotal                                | -                            | _                        | -                               | -                    | -                                |
| Citinickel Mines and Develop            | ment Corp.                   |                          |                                 |                      |                                  |
| Customs duties                          | _                            | _                        | _                               | _                    | _                                |
| VAT on imported materials and equipment | -                            | -                        | -                               | -                    | -                                |
| Subtotal                                | -                            | _                        | -                               | -                    | -                                |
| CTP Construction and Mining             | g Corporation - Adlay        | /                        |                                 |                      |                                  |
| Customs duties                          | -                            | _                        |                                 |                      | -                                |
| VAT on imported materials and equipment | -                            | -                        | -                               | -                    | -                                |
| Subtotal                                | -                            | -                        | -                               | -                    | -                                |
| CTP Construction and Mining             | g Corporation - Dahid        | can                      |                                 |                      |                                  |
| Customs duties                          | -                            | -                        | -                               | -                    | -                                |
| VAT on imported materials and equipment | -                            | -                        | _                               | -                    | -                                |
| Subtotal                                | -                            | -                        | -                               | -                    | -                                |
| Eramen Minerals, Inc.                   |                              |                          |                                 |                      |                                  |
| Customs duties                          | -                            | -                        | -                               | -                    | -                                |
| VAT on imported materials and equipment | -                            | -                        | _                               | _                    | -                                |
| Subtotal                                | -                            | _                        | -                               | -                    | -                                |
| Hinatuan Mining Corporation             | 1                            |                          |                                 |                      |                                  |
| Customs duties                          | 4,771,674                    | 4,781,751                | 10,077                          | 2,066,066            | -                                |
| VAT on imported materials and equipment | 21,013,647                   | 21,013,645               | (2)                             | 21,013,645           | -                                |
| Subtotal                                | 25,785,321                   | 25,795,396               | 10,075                          | 23,079,711           | -                                |
| Libjo Mining Corporation                |                              |                          |                                 |                      |                                  |
| Customs duties                          | -                            |                          | -                               | -                    | -                                |
| VAT on imported materials and equipment | -                            | -                        | -                               | -                    | -                                |
| Subtotal                                | -                            | -                        | -                               | -                    | -                                |
| LNL Archipelago Minerals, In            | c.                           |                          |                                 |                      |                                  |
| Customs duties                          | -                            |                          |                                 |                      | -                                |
| VAT on imported materials and equipment | -                            | -                        | _                               | -                    | _                                |
| Subtotal                                | -                            | -                        | -                               | -                    | -                                |

| 2015                                    | Per Participating<br>Company | Per Government<br>Agency | Variance Pre-<br>reconciliation | Reconciled<br>Amount | Variance post-<br>reconciliation |
|---|------------------------------|--------------------------|---------------------------------|----------------------|----------------------------------|
| Marcventures Mining and De              |                              |                          |                                 |                      |                                  |
| Customs duties                          | 351,915                      | -                        | (351,915)                       | -                    | (351,915)                        |
| VAT on imported materials and equipment | -                            | -                        | -                               | -                    | -                                |
| Subtotal                                | 351,915                      | -                        | (351,915)                       | -                    | (351,915)                        |
| Oriental Synergy Mining Cor             | poration                     |                          |                                 |                      |                                  |
| Customs duties                          | -                            | -                        | -                               | -                    | -                                |
| VAT on imported materials and equipment | -                            | -                        | -                               | -                    | -                                |
| Subtotal                                |                              |                          |                                 | _                    | _                                |
| Oriental Vision Mining Philip           | pines Corporation            |                          |                                 |                      |                                  |
| Customs duties                          | _                            | _                        | _                               | _                    | _                                |
| VAT on imported materials and equipment | -                            | -                        | -                               | -                    | -                                |
| Subtotal                                |                              |                          |                                 | _                    | _                                |
| Platinum Group Metals Corp              | ooration                     |                          |                                 |                      |                                  |
| Customs duties                          | _                            |                          | -                               | _                    |                                  |
| VAT on imported materials and equipment | -                            | -                        | -                               | -                    | -                                |
| Subtotal                                | -                            | -                        | -                               | -                    | -                                |
| Rio Tuba Nickel Mining Corp             | ).                           |                          |                                 |                      |                                  |
| Customs duties                          | 639,039                      |                          | (639,039)                       | 14,010               |                                  |
| VAT on imported materials and equipment | 5,924,766                    | -                        | (5,924,766)                     | 7,053,478            | -                                |
| Subtotal                                | 6,563,805                    | -                        | (6,563,805)                     | 7,067,488            | -                                |
| Sinosteel Phils. H. Y. Mining           | Corporation                  |                          |                                 |                      |                                  |
| Customs duties                          | -                            | -                        | -                               | -                    | -                                |
| VAT on imported materials and equipment | -                            | -                        | -                               | -                    | -                                |
| Subtotal                                | -                            | -                        | -                               | -                    | -                                |
| SR Metals, Inc.                         |                              |                          |                                 |                      |                                  |
| Customs duties                          | _                            |                          | _                               | _                    | _                                |
| VAT on imported materials and equipment | -                            | -                        | -                               | -                    | -                                |
| Subtotal                                | -                            | _                        | _                               | _                    | -                                |
| Taganito Mining Corporation             | 1                            |                          |                                 |                      |                                  |
| Customs duties                          | 1,900,685                    | 1,900,685                | -                               | 1,900,685            | -                                |
| VAT on imported materials and equipment | 33,072,172                   | 33,070,970               | (1,202)                         | 33,070,970           | -                                |
| Subtotal                                | 34,972,857                   | 34,971,655               | (1,202)                         | 34,971,655           | -                                |
| Wellex Mining Corporation               |                              |                          |                                 |                      |                                  |
| Customs duties                          | -                            |                          | -                               | -                    | -                                |
| VAT on imported materials and equipment | -                            | -                        | -                               | -                    | -                                |
| Subtotal                                | -                            | -                        | -                               | -                    | -                                |
| Westernshore Nickel Corpor              | ation                        |                          |                                 |                      |                                  |
| Customs duties                          | -                            | _                        | -                               | -                    | -                                |
| VAT on imported materials and equipment | _                            | _                        | <del>-</del>                    | _                    | <del>-</del>                     |
| Subtotal                                |                              | -                        | -                               | -                    | _                                |

| 2015                                    | Per Participating<br>Company | Per Government<br>Agency | Variance Pre-<br>reconciliation | Reconciled<br>Amount | Variance post-<br>reconciliation |
|---|------------------------------|--------------------------|---------------------------------|----------------------|----------------------------------|
| Zambales Diversified Metals             | s Corporation                |                          |                                 |                      |                                  |
| Customs duties                          | -                            | -                        | -                               | -                    | -                                |
| VAT on imported materials and equipment | -                            | -                        | -                               | -                    | -                                |
| Subtotal                                | -                            | -                        | -                               | -                    | -                                |
| Subtotal Nickel                         | 84,491,500                   | 78,207,476               | (6,284,024)                     | 82,189,625           | 597,541                          |
| Other metallic mining entitie           | es                           |                          |                                 |                      |                                  |
| Leyte Ironsand Corporation              |                              |                          |                                 |                      |                                  |
| Customs duties                          | -                            | -                        | -                               | -                    | -                                |
| VAT on imported materials and equipment | -                            | -                        | -                               | -                    | -                                |
| Subtotal                                | -                            | -                        | -                               | -                    | -                                |
| Ore Asia Mining & Developr              | nent Corporation             |                          |                                 |                      |                                  |
| Customs duties                          | _                            | 547,073                  | 547,073                         | -                    | 547,073                          |
| VAT on imported materials and equipment | -                            | 3,581,902                | 3,581,902                       | -                    | 3,581,902                        |
| Subtotal                                | -                            | 4,128,975                | 4,128,975                       | -                    | 4,128,975                        |
| Philippine Mining Developm              | ent Corporation              |                          |                                 |                      |                                  |
| Customs duties                          | -                            | -                        | -                               | -                    | -                                |
| VAT on imported materials and equipment | -                            | -                        | -                               | -                    | -                                |
| Subtotal                                | -                            | -                        | -                               | -                    | -                                |
| Subtotal Other metallic mining entities | -                            | 4,128,975                | 4,128,975                       | -                    | 4,128,975                        |
| Total Metallic                          | 667,780,968                  | 563,302,218              | (104,478,750)                   | 518,273,396          | 16,826,711                       |
| Non-metallic (Basalt / Lim              | estone)                      |                          |                                 |                      |                                  |
| Concrete Aggregates Corp.               |                              |                          |                                 |                      |                                  |
| Customs duties                          | -                            | -                        | -                               | -                    | -                                |
| VAT on imported materials and equipment | -                            | -                        | -                               | -                    | -                                |
| Subtotal                                | -                            | -                        | -                               | -                    | -                                |
| Eagle Cement Corporation                |                              |                          |                                 |                      |                                  |
| Customs duties                          | -                            | -                        | -                               | -                    | -                                |
| VAT on imported materials and equipment | -                            | -                        | -                               | -                    | -                                |
| Subtotal                                | -                            | -                        | -                               | -                    | -                                |
| Holcim Mining and Develop               | ment Corporation             |                          |                                 |                      |                                  |
| Customs duties                          | -                            | -                        | -                               | -                    | -                                |
| VAT on imported materials and equipment | -                            | -                        | -                               | -                    | -                                |
| Subtotal                                | -                            | -                        | -                               | -                    | -                                |
| Lafarge Holcim Aggregates,              | , Inc.                       |                          |                                 |                      |                                  |
| Customs duties                          | -                            | -                        | -                               | -                    | -                                |
| VAT on imported materials and equipment | -                            | -                        | -                               | -                    | -                                |
| Subtotal                                | -                            | -                        | -                               | -                    | -                                |
| Solid Cement Corp.                      |                              |                          |                                 |                      |                                  |
| Corporate income tax                    | 10,003,533                   | 10,129,030               | 125,497                         | 8,253,741            | -                                |
| Excise tax on minerals                  | 97,189,338                   | 88,833,606               | (8,355,732)                     | 49,260,790           |                                  |
| Subtotal                                | 107,192,871                  | 98,962,636               | (8,230,235)                     | 57,514,531           | -                                |
| Total Non-metallic                      | 107,192,871                  | 98,962,636               | (8,230,235)                     | 57,514,531           | -                                |

|  | Per Participating<br>Company | Per Government<br>Agency | Variance Pre-<br>reconciliation | Reconciled<br>Amount | Variance post-<br>reconciliation |
|--|------------------------------|--------------------------|---------------------------------|----------------------|----------------------------------|
| LGU  |                              |                          |                                 |                      |                                  |
| Metallic   |                              |                          |                                 |                      |                                  |
| Chromite   |                              |                          |                                 |                      |                                  |
| Cambayas Mining Corp.                                  |                              |                          |                                 |                      |                                  |
| Local business tax                                     | -                            | 3,376,255                | 3,376,255                       | -                    | 3,376,255                        |
| Real property tax - Basic                              | -                            | -                        | -                               | -                    | -                                |
| Real property tax -<br>Special Education Fund<br>(SEF) | -                            | -                        | -                               | -                    | -                                |
| Subtotal   | -                            | 3,376,255                | 3,376,255                       | -                    | 3,376,255                        |
| Krominco, Inc.   |                              |                          |                                 |                      |                                  |
| Local business tax                                     | 430,095                      | 430,095                  | -                               | 430,095              | -                                |
| Real property tax - Basic                              | 113,998                      | 102,831                  | (11,167)                        | 113,998              | -                                |
| Real property tax -<br>Special Education Fund<br>(SEF) | 113,998                      | 102,831                  | (11,167)                        | 113,998              | -                                |
| Subtotal   | 658,091                      | 635,757                  | (22,334)                        | 658,091              | -                                |
| Techiron Resources, Inc.                               |                              |                          |                                 |                      |                                  |
| Local business tax                                     | -                            | -                        | -                               | -                    | -                                |
| Real property tax - Basic                              | -                            | -                        | -                               | -                    | -                                |
| Real property tax -<br>Special Education Fund<br>(SEF) | -                            | -                        | -                               | -                    | -                                |
| Subtotal   | -                            | -                        | -                               | -                    | _                                |
| Subtotal Chromite                                      | 658,091                      | 4,012,012                | 3,353,921                       | 658,091              | 3,376,255                        |
| Copper / Gold / Silver / Zinc                          |                              |                          |                                 |                      |                                  |
| Apex Mining Company, Inc.                              |                              |                          |                                 |                      |                                  |
| Local business tax                                     | 27,794,370                   | 6,225,373                | (21,568,997)                    | -                    | (21,568,997)                     |
| Real property tax - Basic                              | 1,091,164                    | -                        | (1,091,164)                     | -                    | (1,091,164)                      |
| Real property tax -<br>Special Education Fund<br>(SEF) | 1,091,164                    | -                        | (1,091,164)                     | -                    | (1,091,164)                      |
| Subtotal   | 29,976,698                   | 6,225,373                | (23,751,325)                    | -                    | (23,751,325)                     |
| Benguet Corporation - Acupa                            | n                            |                          |                                 |                      |                                  |
| Local business tax                                     | -                            | -                        | -                               | -                    | -                                |
| Real property tax - Basic                              | -                            | -                        | -                               | -                    | -                                |
| Real property tax -<br>Special Education Fund<br>(SEF) | -                            | -                        | -                               | -                    | -                                |
| Subtotal   | -                            | -                        | -                               | -                    | -                                |
| Carmen Copper Corporation                              |                              |                          |                                 |                      |                                  |
| Local business tax                                     | 76,495,647                   |                          | (76,495,647)                    | 76,471,541           | -                                |
| Real property tax - Basic                              | 7,836,146                    | -                        | (7,836,146)                     | 10,448,195           | -                                |
| Real property tax -<br>Special Education Fund<br>(SEF) | -                            | -                        | -                               | 5,224,098            | -                                |
| Subtotal   | 84,331,793                   | -                        | (84,331,793)                    | 92,143,834           | -                                |
| Filminera Resources Corporat                           | tion                         |                          |                                 |                      |                                  |
| Local business tax                                     | 28,648,795                   | -                        | (28,648,795)                    | 28,648,795           | -                                |
| Real property tax - Basic                              | 13,162,217                   | -                        | (13,162,217)                    | 13,162,217           | -                                |

| 2015   | Per Participating<br>Company | Per Government<br>Agency | Variance Pre-<br>reconciliation | Reconciled<br>Amount | Variance post-<br>reconciliation |
|--|------------------------------|--------------------------|---------------------------------|----------------------|----------------------------------|
| Real property tax -<br>Special Education Fund<br>(SEF) | 13,162,217                   | -                        | (13,162,217)                    | 13,162,217           | -                                |
| Subtotal   | 54,973,229                   | -                        | (54,973,229)                    | 54,973,229           | -                                |
| Greenstone Resources Corp                              | ooration                     |                          |                                 |                      |                                  |
| Local business tax                                     | 1,556,825                    | 1,390,104                | (166,721)                       | 1,556,825            | _                                |
| Real property tax - Basic                              | 2,008,765                    | 1,448,918                | (559,847)                       | 981,653              | -                                |
| Real property tax -<br>Special Education Fund<br>(SEF) | -                            | 1,444,772                | 1,444,772                       | 977,562              | -                                |
| Subtotal   | 3,565,590                    | 4,283,794                | 718,204                         | 3,516,040            | -                                |
| Lepanto Consolidated Minir                             | ng Company                   |                          |                                 |                      |                                  |
| Local business tax                                     | 3,249,830                    |                          | (3,249,830)                     | _                    | (3,249,830)                      |
| Real property tax - Basic                              | 6,314,183                    |                          | (6,314,183)                     | -                    | (6,314,183)                      |
| Real property tax -<br>Special Education Fund<br>(SEF) | -                            | -                        | -                               | -                    | -                                |
| Subtotal   | 9,564,013                    | -                        | (9,564,013)                     | -                    | (9,564,013)                      |
| OceanaGold (Phils.), Inc.                              |                              |                          |                                 |                      |                                  |
| Local business tax                                     | -                            | 76,500,000               | 76,500,000                      | 8,464,245            | -                                |
| Real property tax - Basic                              | -                            | _                        | _                               | -                    | -                                |
| Real property tax -<br>Special Education Fund<br>(SEF) | -                            | -                        | -                               | -                    | -                                |
| Subtotal   | -                            | 76,500,000               | 76,500,000                      | 8,464,245            | -                                |
| Philex Mining Corporation                              |                              |                          |                                 |                      |                                  |
| Local business tax                                     | 22,110,560                   | 64,740,044               | 42,629,484                      | 21,396,015           | -                                |
| Real property tax - Basic                              | 5,435,004                    | 4,132,652                | (1,302,352)                     | 5,220,626            | _                                |
| Real property tax -<br>Special Education Fund<br>(SEF) | 4,794,591                    | 4,020,417                | (774,174)                       | 4,651,672            | -                                |
| Subtotal   | 32,340,155                   | 72,893,113               | 40,552,958                      | 31,268,313           | -                                |
| Philsaga Mining Corporation                            | า                            |                          |                                 |                      |                                  |
| Local business tax                                     | 17,362,060                   | 14,114,065               | (3,247,995)                     | -                    | (3,247,995)                      |
| Real property tax - Basic                              | 7,592,282                    | 7,511,103                | (81,179)                        | -                    | (81,179)                         |
| Real property tax -<br>Special Education Fund<br>(SEF) | 7,592,282                    | 7,511,103                | (81,179)                        | -                    | (81,179)                         |
| Subtotal   | 32,546,624                   | 29,136,271               | (3,410,353)                     | -                    | (3,410,353)                      |
| Subtotal Copper / Gold /<br>Silver / Zinc              | 247,298,102                  | 189,038,551              | (58,259,551)                    | 190,365,661          | (36,725,691)                     |
| Nickel   |                              |                          |                                 |                      |                                  |
| AAM-Phil Natural Resources                             | s Exploration and Deve       | elopment Corporation     | l                               |                      |                                  |
| Local business tax                                     | 3,566,286                    | 2,757,888                | (808,398)                       | 3,566,286            |                                  |
| Real property tax - Basic                              | _                            | 14,879                   | 14,879                          | -                    | 14,879                           |
| Real property tax -<br>Special Education Fund<br>(SEF) | -                            | 14,879                   | 14,879                          | -                    | 14,879                           |
| Subtotal   | 3,566,286                    | 2,787,646                | (778,640)                       | 3,566,286            | 29,758                           |
| Adnama Mining Resources                                | Incorporated                 |                          |                                 |                      |                                  |
| Local business tax                                     | -                            | 2,129                    | 2,129                           | _                    | 2,129                            |
| Real property tax - Basic                              | _                            | 41,874                   | 41,874                          | _                    | 41,874                           |

| 2015   | Per Participating Company | Per Government<br>Agency | Variance Pre-<br>reconciliation | Reconciled<br>Amount | Variance post-<br>reconciliation |
|--|---------------------------|--------------------------|---------------------------------|----------------------|----------------------------------|
| Real property tax -<br>Special Education Fund<br>(SEF) | -                         | 41,874                   | 41,874                          | -                    | 41,874                           |
| Subtotal   | -                         | 85,877                   | 85,877                          | -                    | 85,877                           |
| Agata Mining Ventures Inc.                             |                           |                          |                                 |                      |                                  |
| Local business tax                                     | 1,280,185                 | 1,286,685                | 6,500                           | 1,286,685            | -                                |
| Real property tax - Basic                              | -                         | _                        | _                               | -                    | _                                |
| Real property tax -<br>Special Education Fund<br>(SEF) | -                         | -                        | -                               | -                    | -                                |
| Subtotal   | 1,280,185                 | 1,286,685                | 6,500                           | 1,286,685            | -                                |
| BenguetCorp Nickel Mines,                              | Inc.                      |                          |                                 |                      |                                  |
| Local business tax                                     | 1,515,931                 | 3,175,160                | 1,659,229                       | -                    | 1,659,229                        |
| Real property tax - Basic                              | -                         | -                        | -                               | -                    | _                                |
| Real property tax -<br>Special Education Fund<br>(SEF) | -                         | -                        | -                               | -                    | _                                |
| Subtotal   | 1,515,931                 | 3,175,160                | 1,659,229                       | -                    | 1,659,229                        |
| Berong Nickel Corp.                                    |                           |                          |                                 |                      |                                  |
| Local business tax                                     | 13,063,330                | -                        | (13,063,330)                    | -                    | (13,063,330)                     |
| Real property tax - Basic                              | 489                       | -                        | (489)                           | -                    | (489)                            |
| Real property tax -<br>Special Education Fund<br>(SEF) | -                         | -                        | -                               | -                    | -                                |
| Subtotal   | 13,063,819                | -                        | (13,063,819)                    | -                    | (13,063,819)                     |
| Cagdianao Mining Corporati                             | on                        |                          |                                 |                      |                                  |
| Local business tax                                     | 28,572,511                | 27,685,147               | (887,364)                       | 28,559,311           | -                                |
| Real property tax - Basic                              | 195,856                   | 183,493                  | (12,363)                        | 195,856              | _                                |
| Real property tax -<br>Special Education Fund<br>(SEF) | 191,735                   | 183,493                  | (8,242)                         | 191,735              | -                                |
| Subtotal   | 28,960,102                | 28,052,133               | (907,969)                       | 28,946,902           | -                                |
| Carrascal Nickel Corporation                           | 1                         |                          |                                 |                      |                                  |
| Local business tax                                     | 33,385,399                | 8,000,000                | (25,385,399)                    | 6,000,000            | -                                |
| Real property tax - Basic                              | 265,063                   | 149,836                  | (115,227)                       | -                    | (115,227)                        |
| Real property tax -<br>Special Education Fund<br>(SEF) | -                         | 149,836                  | 149,836                         | -                    | 149,836                          |
| Subtotal   | 33,650,462                | 8,299,672                | (25,350,790)                    | 6,000,000            | 34,609                           |
| Century Peak Corporation -                             | Casiguran                 |                          |                                 |                      |                                  |
| Local business tax                                     | -                         | -                        | -                               | -                    | -                                |
| Real property tax - Basic                              | -                         | -                        | -                               | -                    | -                                |
| Real property tax -<br>Special Education Fund<br>(SEF) | -                         | -                        | -                               | -                    | -                                |
| Subtotal   | -                         | -                        | -                               | -                    |                                  |
| Century Peak Corporation -                             | Esperanza                 |                          |                                 |                      |                                  |
| Local business tax                                     | -                         | -                        | -                               | -                    | -                                |
| Real property tax - Basic                              | -                         | -                        | -                               | -                    | _                                |
| Real property tax -<br>Special Education Fund<br>(SEF) | -                         | -                        | -                               | -                    | -                                |
| Subtotal   |                           |                          |                                 | _                    |                                  |

| 2015   | Per Participating Company | Per Government<br>Agency | Variance Pre-<br>reconciliation | Reconciled<br>Amount | Variance post-<br>reconciliation |
|--|---------------------------|--------------------------|---------------------------------|----------------------|----------------------------------|
| Citinickel Mines and Develop                           |                           |                          |                                 |                      |                                  |
| Local business tax                                     | -                         | -                        | -                               | -                    | -                                |
| Real property tax - Basic                              | -                         | 421,769                  | 421,769                         | -                    | 421,769                          |
| Real property tax -<br>Special Education Fund<br>(SEF) | -                         | 421,769                  | 421,769                         | -                    | 421,769                          |
| Subtotal   | -                         | 843,538                  | 843,538                         | -                    | 843,538                          |
| CTP Construction and Mining                            | g Corporation - Adlay     | /                        |                                 |                      |                                  |
| Local business tax                                     | -                         | 8,000,000                | 8,000,000                       | -                    | 8,000,000                        |
| Real property tax - Basic                              | -                         | 118,255                  | 118,255                         | -                    | 118,255                          |
| Real property tax -<br>Special Education Fund<br>(SEF) | -                         | 118,255                  | 118,255                         | -                    | 118,255                          |
| Subtotal   | -                         | 8,236,510                | 8,236,510                       |                      | 8,236,510                        |
| CTP Construction and Mining                            | g Corporation - Dahid     | can                      |                                 |                      |                                  |
| Local business tax                                     | -                         | -                        | -                               | _                    | _                                |
| Real property tax - Basic                              | -                         | _                        | _                               |                      | _                                |
| Real property tax -<br>Special Education Fund<br>(SEF) | -                         | -                        | -                               | -                    | -                                |
| Subtotal   | -                         | -                        | -                               | -                    | -                                |
| Eramen Minerals, Inc.                                  |                           |                          |                                 |                      |                                  |
| Local business tax                                     | -                         | -                        | -                               | -                    | -                                |
| Real property tax - Basic                              | -                         | -                        | -                               | -                    | -                                |
| Real property tax -<br>Special Education Fund<br>(SEF) | _                         | -                        | -                               | -                    | -                                |
| Subtotal   | -                         | -                        | -                               | -                    | -                                |
| Hinatuan Mining Corporation                            |                           |                          |                                 |                      |                                  |
| Local business tax                                     | 36,727,241                | 35,341,918               | (1,385,323)                     | 35,341,918           | -                                |
| Real property tax - Basic                              | 79,197                    | 120,808                  | 41,611                          | 20,578               | -                                |
| Real property tax -<br>Special Education Fund<br>(SEF) | 79,197                    | 120,808                  | 41,611                          | 20,578               | -                                |
| Subtotal   | 36,885,635                | 35,583,534               | (1,302,101)                     | 35,383,074           | -                                |
| Libjo Mining Corporation                               |                           |                          |                                 |                      |                                  |
| Local business tax                                     | 1,192,116                 | 3,152,944                | 1,960,828                       | -                    | 1,960,828                        |
| Real property tax - Basic                              | 29,604                    | 29,604                   | -                               | 29,604               | -                                |
| Real property tax -<br>Special Education Fund<br>(SEF) | 29,604                    | 29,604                   | -                               | 29,604               | -                                |
| Subtotal   | 1,251,324                 | 3,212,152                | 1,960,828                       | 59,208               | 1,960,828                        |
| LNL Archipelago Minerals, In                           | c.                        |                          |                                 |                      |                                  |
| Local business tax                                     | 675                       | -                        | (675)                           | 1,175                | -                                |
| Real property tax - Basic                              | -                         | -                        | -                               | -                    | -                                |
| Real property tax -<br>Special Education Fund<br>(SEF) | -                         | -                        | -                               | -                    | -                                |
| Subtotal   | 675                       | -                        | (675)                           | 1,175                | -                                |
| Marcventures Mining and De                             | velopment Corporati       | on                       |                                 |                      |                                  |
| Local business tax                                     | 9,743,543                 |                          | (9,743,543)                     |                      | (9,743,543)                      |
| Real property tax - Basic                              | 206,486                   | 178,797                  | (27,689)                        | -                    | (27,689)                         |

| 2015   | Per Participating<br>Company | Per Government<br>Agency | Variance Pre-<br>reconciliation | Reconciled<br>Amount | Variance post-<br>reconciliation |
|--|------------------------------|--------------------------|---------------------------------|----------------------|----------------------------------|
| Real property tax -<br>Special Education Fund<br>(SEF) | -                            | 178,797                  | 178,797                         | -                    | 178,797                          |
| Subtotal   | 9,950,029                    | 357,594                  | (9,592,435)                     | -                    | (9,592,435)                      |
| Oriental Synergy Mining Cor                            | poration                     |                          |                                 |                      |                                  |
| Local business tax                                     | _                            | 1,000,000                | 1,000,000                       | -                    | 1,000,000                        |
| Real property tax - Basic                              | -                            | -                        | -                               | -                    | -                                |
| Real property tax -<br>Special Education Fund<br>(SEF) | -                            | -                        | -                               | -                    | -                                |
| Subtotal   | -                            | 1,000,000                | 1,000,000                       | -                    | 1,000,000                        |
| Oriental Vision Mining Philip                          | pines Corporation            |                          |                                 |                      |                                  |
| Local business tax                                     | -                            | -                        | -                               | -                    | -                                |
| Real property tax - Basic                              | _                            | -                        | -                               | -                    | _                                |
| Real property tax -<br>Special Education Fund<br>(SEF) | -                            | -                        | -                               | -                    | -                                |
| Subtotal   | _                            | -                        | -                               | -                    | -                                |
| Platinum Group Metals Corp                             | ooration                     |                          |                                 |                      |                                  |
| Local business tax                                     | 21,535                       | -                        | (21,535)                        | -                    | -                                |
| Real property tax - Basic                              | 899,999                      | 159,785                  | (740,214)                       | 151,722              | -                                |
| Real property tax -<br>Special Education Fund<br>(SEF) | 169,696                      | 159,785                  | (9,911)                         | 151,722              | -                                |
| Subtotal   | 1,091,230                    | 319,570                  | (771,660)                       | 303,444              | -                                |
| Rio Tuba Nickel Mining Corp                            | ).                           |                          |                                 |                      |                                  |
| Local business tax                                     | 29,707,747                   | -                        | (29,707,747)                    | 29,656,971           | -                                |
| Real property tax - Basic                              | 3,900,543                    | 4,491,506                | 590,963                         | 3,900,543            | -                                |
| Real property tax -<br>Special Education Fund<br>(SEF) | 3,860,609                    | 4,491,506                | 630,897                         | 3,860,609            | -                                |
| Subtotal   | 37,468,899                   | 8,983,012                | (28,485,887)                    | 37,418,123           | -                                |
| Sinosteel Phils. H. Y. Mining                          | Corporation                  |                          |                                 |                      |                                  |
| Local business tax                                     | 1,627,566                    | 525,710                  | (1,101,856)                     | 1,645,189            | -                                |
| Real property tax - Basic                              | 26,519                       | 33,149                   | 6,630                           | 26,519               |                                  |
| Real property tax -<br>Special Education Fund<br>(SEF) | 26,519                       | 33,149                   | 6,630                           | 26,519               | -                                |
| Subtotal   | 1,680,604                    | 592,008                  | (1,088,596)                     | 1,698,227            | -<br>-                           |
| SR Metals, Inc.  |                              |                          |                                 |                      |                                  |
| Local business tax                                     | 42,554,360                   | 31,743,463               | (10,810,897)                    | 40,577,339           | -                                |
| Real property tax - Basic                              | 419,572                      | 48,650                   | (370,922)                       | 156,551              | _                                |
| Real property tax -<br>Special Education Fund<br>(SEF) | -                            | 48,650                   | 48,650                          | 111,163              | -                                |
| Subtotal   | 42,973,932                   | 31,840,763               | (11,133,169)                    | 40,845,053           |                                  |
| Taganito Mining Corporation                            |                              |                          | ,                               |                      |                                  |
| Local business tax                                     | 63,734,650                   | 62,120,211               | (1,614,439)                     | 64,108,498           | -                                |
| Real property tax - Basic                              | 1,089,373                    | 4,407,553                | 3,318,180                       | 1,089,373            | _                                |
| Real property tax -<br>Special Education Fund<br>(SEF) | 1,077,551                    | 4,407,553                | 3,330,002                       | 1,077,551            | _                                |
| Subtotal   | 65,901,574                   | 70,935,317               | 5,033,743                       | 66,275,422           |                                  |

| 2015   | Per Participating<br>Company | Per Government<br>Agency | Variance Pre-<br>reconciliation | Reconciled<br>Amount | Variance post-<br>reconciliation |
|--|------------------------------|--------------------------|---------------------------------|----------------------|----------------------------------|
| Wellex Mining Corporation                              |                              |                          |                                 |                      |                                  |
| Local business tax                                     | -                            | 2,642,316                | 2,642,316                       | -                    | 2,642,316                        |
| Real property tax - Basic                              | -                            | -                        | -                               | -                    | -                                |
| Real property tax -<br>Special Education Fund<br>(SEF) | -                            | -                        | -                               | -                    | -                                |
| Subtotal   |                              | 2,642,316                | 2,642,316                       | _                    | 2,642,316                        |
| Westernshore Nickel Corpo                              | ration                       |                          |                                 |                      |                                  |
| Local business tax                                     | -                            | _                        | _                               | _                    | _                                |
| Real property tax - Basic                              | -                            | _                        |                                 |                      | _                                |
| Real property tax -<br>Special Education Fund<br>(SEF) | -                            | -                        | -                               | -                    | -                                |
| Subtotal   | -                            | -                        | -                               | -                    | -                                |
| Zambales Diversified Metals                            | Corporation                  |                          |                                 |                      |                                  |
| Local business tax                                     | 3,766,611                    | -                        | (3,766,611)                     | -                    | (3,766,611)                      |
| Real property tax - Basic                              | -                            | -                        | -                               | -                    | -                                |
| Real property tax -<br>Special Education Fund<br>(SEF) | -                            | -                        | -                               | -                    | -                                |
| Subtotal   | 3,766,611                    | -                        | (3,766,611)                     | -                    | (3,766,611)                      |
| Subtotal Nickel  | 283,007,298                  | 208,233,487              | (74,773,811)                    | 221,783,599          | (9,930,200)                      |
| Other metallic mining entitie                          | es                           |                          |                                 |                      |                                  |
| Leyte Ironsand Corporation                             |                              |                          |                                 |                      |                                  |
| Local business tax                                     | 1,033,995                    | 884,280                  | (149,715)                       | 883,280              | -                                |
| Real property tax - Basic                              | 377                          | -                        | (377)                           | 377                  | -                                |
| Real property tax -<br>Special Education Fund<br>(SEF) | 377                          | -                        | (377)                           | 377                  | -                                |
| Subtotal   | 1,034,749                    | 884,280                  | (150,469)                       | 884,034              |                                  |
| Ore Asia Mining & Developn                             | nent Corporation             |                          |                                 |                      |                                  |
| Local business tax                                     | -                            | _                        | _                               |                      | _                                |
| Real property tax - Basic                              | -                            | _                        | _                               | _                    | _                                |
| Real property tax -<br>Special Education Fund<br>(SEF) | -                            | -                        | -                               | -                    | -                                |
| Subtotal   | -                            | -                        | -                               | -                    | -                                |
| Philippine Mining Developm                             | ent Corporation              |                          |                                 |                      |                                  |
| Local business tax                                     | -                            |                          |                                 |                      |                                  |
| Real property tax - Basic                              | -                            | -                        | -                               | -                    | -                                |
| Real property tax -<br>Special Education Fund<br>(SEF) | -                            | -                        | -                               | _                    | -                                |
| Subtotal   | -                            |                          | -                               | -                    | -                                |
| Subtotal Other metallic mining entities                | 1,034,749                    | 884,280                  | (150,469)                       | 884,034              | -                                |
| Total Metallic   | 531,998,240                  | 402,168,330              | (129,829,910)                   | 413,691,385          | (43,279,636)                     |
| Non-metallic (Basalt / Lim                             | estone)                      |                          |                                 |                      |                                  |
| Concrete Aggregates Corp.                              |                              |                          |                                 |                      |                                  |
| Local business tax                                     | 277,554                      | -                        | (277,554)                       | 131,210              | -                                |
| Real property tax - Basic                              | 1,418,350                    | 1,578,456                | 160,106                         | _                    | 160,106                          |

| 2015   | Per Participating<br>Company | Per Government<br>Agency | Variance Pre-<br>reconciliation | Reconciled<br>Amount | Variance post-<br>reconciliation |
|--|------------------------------|--------------------------|---------------------------------|----------------------|----------------------------------|
| Real property tax -<br>Special Education Fund<br>(SEF) | 1,418,350                    | 1,578,456                | 160,106                         | -                    | 160,106                          |
| Subtotal   | 3,114,254                    | 3,156,912                | 42,658                          | 131,210              | 320,212                          |
| Eagle Cement Corporation                               | -, , -                       |                          | ,                               |                      |                                  |
| Local business tax                                     |                              |                          |                                 | -                    | -                                |
| Real property tax - Basic                              | _                            | _                        | _                               | _                    | _                                |
| Real property tax -<br>Special Education Fund<br>(SEF) | -                            | -                        | -                               | -                    | -                                |
| Subtotal   | -                            | _                        | _                               | -                    | -                                |
| Holcim Mining and Developr                             | ment Corporation             |                          |                                 |                      |                                  |
| Local business tax                                     | -                            | -                        | -                               | -                    | -                                |
| Real property tax - Basic                              | -                            | -                        | -                               | -                    | -                                |
| Real property tax -<br>Special Education Fund<br>(SEF) | -                            | -                        | -                               | -                    | -                                |
| Subtotal   | -                            |                          | _                               | -                    | -                                |
| Lafarge Holcim Aggregates,                             | Inc.                         |                          |                                 |                      |                                  |
| Local business tax                                     | 9,889,010                    | -                        | (9,889,010)                     | -                    | (9,889,010)                      |
| Real property tax - Basic                              | 2,334,302                    | -                        | (2,334,302)                     | -                    | (2,334,302)                      |
| Real property tax -<br>Special Education Fund<br>(SEF) | 2,334,302                    | -                        | (2,334,302)                     | -                    | (2,334,302)                      |
| Subtotal   | 14,557,614                   | -                        | (14,557,614)                    | -                    | (14,557,614)                     |
| Solid Cement Corp.                                     |                              |                          |                                 |                      |                                  |
| Local business tax                                     | 8,465,922                    | 8,465,922                | -                               | 8,465,922            | -                                |
| Real property tax - Basic                              | 3,699,901                    | 3,666,540                | (33,361)                        | 3,666,540            | -                                |
| Real property tax -<br>Special Education Fund<br>(SEF) | 3,699,901                    | 3,666,540                | (33,361)                        | 3,666,540            | -                                |
| Subtotal   | 15,865,724                   | 15,799,002               | (66,722)                        | 15,799,002           | -                                |
| Total Non-metallic                                     | 33,537,592                   | 18,955,914               | (14,581,678)                    | 15,930,212           | (14,237,402)                     |
| MGB  |                              |                          |                                 |                      |                                  |
| Metallic   |                              |                          |                                 |                      |                                  |
| Chromite   |                              |                          |                                 |                      |                                  |
| Cambayas Mining Corp.                                  |                              |                          |                                 |                      |                                  |
| Royalty on mineral reservation                         | -                            | -                        | -                               | -                    |                                  |
| Krominco, Inc.   |                              |                          |                                 |                      |                                  |
| Royalty on mineral reservation                         | 2,190,821                    | 2,190,821                | -                               | 2,190,821            |                                  |
| Techiron Resources, Inc.                               |                              |                          |                                 |                      |                                  |
| Royalty on mineral reservation                         | -                            |                          | -                               | -                    |                                  |
| Subtotal Chromite                                      | 2,190,821                    | 2,190,821                | -                               | 2,190,821            | -                                |
| Copper / Gold / Silver / Zinc                          |                              |                          |                                 |                      |                                  |
| Apex Mining Company, Inc.                              |                              |                          |                                 |                      |                                  |
| Royalty on mineral reservation                         | -                            | -                        | -                               | -                    | -                                |

| 2015                                   | Per Participating<br>Company | Per Government<br>Agency | Variance Pre-<br>reconciliation | Reconciled<br>Amount | Variance post-<br>reconciliation |
|--|------------------------------|--------------------------|---------------------------------|----------------------|----------------------------------|
| Benguet Corporation - Acu              | ıpan                         |                          |                                 |                      |                                  |
| Royalty on mineral reservation         | -                            | -                        | -                               | -                    |                                  |
| Carmen Copper Corporation              | on                           |                          |                                 |                      |                                  |
| Royalty on mineral reservation         | -                            | -                        | -                               | -                    |                                  |
| Filminera Resources Corpo              | oration                      |                          |                                 |                      |                                  |
| Royalty on mineral reservation         | -                            | -                        | -                               | -                    |                                  |
| Greenstone Resources Co                | rporation                    |                          |                                 |                      |                                  |
| Royalty on mineral reservation         | -                            | -                        | -                               | -                    |                                  |
| Lepanto Consolidated Min               | ing Company                  |                          |                                 |                      |                                  |
| Royalty on mineral reservation         | -                            | -                        | -                               | -                    |                                  |
| OceanaGold (Phils.), Inc.              |                              |                          |                                 |                      |                                  |
| Royalty on mineral reservation         | -                            | _                        | -                               | -                    |                                  |
| Philex Mining Corporation              |                              |                          |                                 |                      |                                  |
| Royalty on mineral reservation         | -                            | _                        | -                               | -                    |                                  |
| Philsaga Mining Corporation            | on                           |                          |                                 |                      |                                  |
| Royalty on mineral reservation         | -                            | -                        | -                               | -                    |                                  |
| Subtotal Copper / Gold / Silver / Zinc | -                            | -                        | -                               | -                    |                                  |
| Nickel                                 |                              |                          |                                 |                      |                                  |
| AAM-Phil Natural Resource              | es Exploration and Dev       | relopment Corporation    | n                               |                      |                                  |
| Royalty on mineral reservation         | 10,052,275                   | 9,328,807                | (723,468)                       | 9,328,807            |                                  |
| Adnama Mining Resources                | s Incorporated               |                          |                                 |                      |                                  |
| Royalty on mineral reservation         | -                            | 44,425,165               | 44,425,165                      | -                    | 44,425,165                       |
| Agata Mining Ventures Inc.             | •                            |                          |                                 |                      |                                  |
| Royalty on mineral reservation         | -                            | _                        | -                               | -                    |                                  |
| BenguetCorp Nickel Mines               | s, Inc.                      |                          |                                 |                      |                                  |
| Royalty on mineral reservation         | 119,525,965                  | 118,698,774              | (827,191)                       | 118,698,774          |                                  |
| Berong Nickel Corp.                    |                              |                          |                                 | -                    |                                  |
| Royalty on mineral reservation         |                              | _                        | -                               | -                    |                                  |
| Cagdianao Mining Corpora               | ation                        |                          |                                 |                      | -                                |
| Royalty on mineral reservation         | 117,510,021                  | 117,109,704              | (400,317)                       | 117,510,021          |                                  |
| Carrascal Nickel Corporati             |                              |                          |                                 |                      |                                  |
| Royalty on mineral reservation         | 103,782,826                  | 107,961,596              | 4,178,770                       | 107,961,596          |                                  |
| Century Peak Corporation               | - Casiguran                  |                          |                                 |                      |                                  |
| Royalty on mineral reservation         | -                            | -                        | -                               | -                    |                                  |

| 2015  | Per Participating<br>Company | Per Government<br>Agency | Variance Pre-<br>reconciliation | Reconciled<br>Amount | Variance post-<br>reconciliation |
|---|------------------------------|--------------------------|---------------------------------|----------------------|----------------------------------|
| Century Peak Corporation                      | - Esperanza                  |                          |                                 |                      |                                  |
| Royalty on mineral reservation                | _                            | 8,553,503                | 8,553,503                       | -                    | 8,553,503                        |
| Citinickel Mines and Develo                   | opment Corp.                 |                          |                                 |                      |                                  |
| Royalty on mineral reservation                | -                            | -                        | -                               | -                    | -                                |
| CTP Construction and Min                      | ing Corporation - Adlay      |                          |                                 |                      |                                  |
| Royalty on mineral reservation                | -                            | -                        | -                               | -                    | -                                |
| CTP Construction and Min                      | ing Corporation - Dahic      | an                       |                                 |                      |                                  |
| Royalty on mineral reservation                | -                            | -                        | -                               | -                    | -                                |
| Eramen Minerals, Inc.                         |                              |                          |                                 |                      |                                  |
| Royalty on mineral reservation                | -                            | -                        | -                               | -                    | -                                |
| Hinatuan Mining Corporation                   | on                           |                          |                                 |                      |                                  |
| Royalty on mineral reservation                | 115,741,126                  | 110,920,612              | (4,820,514)                     | 110,255,462          | -                                |
| Libjo Mining Corporation                      |                              |                          |                                 | •                    | -                                |
| Royalty on mineral reservation                | 15,152,363                   | 15,791,732               | 639,369                         | -                    | 639,369                          |
| LNL Archipelago Minerals,                     | Inc.                         |                          |                                 |                      |                                  |
| Royalty on mineral reservation                | -                            | -                        | -                               | -                    | -                                |
| Marcventures Mining and I                     | Development Corporation      | on                       |                                 |                      |                                  |
| Royalty on mineral reservation                | -                            | -                        | -                               | -                    | -                                |
| Oriental Synergy Mining Co                    | orporation                   |                          |                                 |                      |                                  |
| Royalty on mineral reservation                | -                            | -                        | -                               | -                    | -                                |
| Oriental Vision Mining Phili                  | ppines Corporation           |                          |                                 |                      |                                  |
| Royalty on mineral reservation                | -                            | _                        | _                               | -                    |                                  |
| Platinum Group Metals Co                      | rporation                    |                          |                                 |                      |                                  |
| Royalty on mineral reservation                | 322,681,666                  | 322,681,666              | -                               | 322,681,666          | _                                |
| Rio Tuba Nickel Mining Co                     | rp.                          |                          |                                 | •                    |                                  |
| Royalty on mineral reservation                | -                            | -                        | -                               | -                    | _                                |
| Sinosteel Phils. H. Y. Minin                  | g Corporation                |                          |                                 |                      |                                  |
| Royalty on mineral reservation                | 2,079,685                    | -                        | (2,079,685)                     | 2,079,685            | _                                |
| SR Metals, Inc.                               |                              |                          |                                 |                      |                                  |
| Royalty on mineral reservation                | -                            | -                        | -                               | -                    | _                                |
| Taganito Mining Corporation                   |                              |                          |                                 |                      |                                  |
| Royalty on mineral reservation                | 253,490,030                  | 238,427,163              | (15,062,867)                    | 253,490,030          | _                                |
| Wellex Mining Corporation  Royalty on mineral |                              | _                        |                                 |                      |                                  |
| reservation                                   |                              |                          |                                 |                      |                                  |

285

| 2015                                    | Per Participating<br>Company | Per Government<br>Agency | Variance Pre-<br>reconciliation | Reconciled<br>Amount | Variance post-<br>reconciliation |
|---|------------------------------|--------------------------|---------------------------------|----------------------|----------------------------------|
| Westernshore Nickel Corpor              | ration                       |                          |                                 |                      |                                  |
| Royalty on mineral reservation          | -                            | -                        | -                               | _                    | _                                |
| Zambales Diversified Metals             | Corporation                  |                          |                                 |                      |                                  |
| Royalty on mineral reservation          | 1,071,280                    | -                        | (1,071,280)                     | -                    | (1,071,280)                      |
| Subtotal Nickel                         | 1,061,087,237                | 1,093,898,722            | 32,811,485                      | 1,042,006,041        | 52,546,757                       |
| Other metallic mining entitie           | S                            |                          |                                 |                      |                                  |
| Leyte Ironsand Corporation              |                              |                          |                                 |                      |                                  |
| Royalty on mineral reservation          | -                            | -                        | -                               | -                    | -                                |
| Ore Asia Mining & Developm              | nent Corporation             |                          |                                 |                      |                                  |
| Royalty on mineral reservation          | -                            | -                        | -                               | -                    | -                                |
| Philippine Mining Developm              | ent Corporation              |                          |                                 |                      |                                  |
| Royalty on mineral reservation          | -                            | -                        | -                               | -                    | -                                |
| Subtotal Other metallic mining entities | -                            | -                        | -                               | -                    | -                                |
| Total Metallic                          | 1,063,278,058                | 1,096,089,543            | 32,811,485                      | 1,044,196,862        | 52,546,757                       |
| Non-metallic (Basalt / Lime             | estone)                      |                          |                                 |                      |                                  |
| Concrete Aggregates Corp.               |                              |                          |                                 | 4                    |                                  |
| Royalty on mineral reservation          | -                            | -                        | -                               | -                    | -                                |
| Eagle Cement Corporation                |                              |                          |                                 | •                    |                                  |
| Royalty on mineral reservation          | -                            | -                        | -                               | -                    | -                                |
| Holcim Mining and Develop               | ment Corporation             |                          | -                               | •                    |                                  |
| Royalty on mineral reservation          | -                            | -                        | -                               | -                    | -                                |
| Lafarge Holcim Aggregates,              | Inc.                         |                          |                                 |                      |                                  |
| Royalty on mineral reservation          | -                            | -                        | -                               | -                    | -                                |
| Solid Cement Corp.                      |                              |                          |                                 |                      |                                  |
| Royalty on mineral reservation          | -                            | -                        | -                               | -                    | -                                |
| Total Non-metallic                      | -                            | -                        | -                               | -                    | -                                |
| NCIP                                    |                              |                          |                                 |                      |                                  |
| Metallic                                |                              |                          |                                 |                      |                                  |
| Chromite                                |                              |                          |                                 |                      |                                  |
| Cambayas Mining Corp.                   |                              |                          |                                 |                      |                                  |
| Royalty for IPs                         | _                            | _                        |                                 | _                    | <u>-</u>                         |
| Krominco, Inc.                          |                              |                          |                                 |                      |                                  |
| Royalty for IPs                         | _                            | _                        |                                 | _                    |                                  |
| Techiron Resources, Inc.                | -                            |                          | -                               |                      |                                  |
| Royalty for IPs                         | <u>-</u>                     | -                        |                                 | -                    | ·                                |
| Subtotal Chromite                       | -                            | -                        | -                               | -                    |                                  |
| Copper / Gold / Silver / Zinc           |                              |                          |                                 |                      |                                  |
| Apex Mining Company, Inc.               | ••••••                       |                          |                                 | -                    |                                  |
| Royalty for IPs                         | 7,839,606                    | 8,250,000                | 410,394                         | <u>-</u>             | 410,394                          |

| 2015                                      | Per Participating<br>Company | Per Government<br>Agency | Variance Pre-<br>reconciliation | Reconciled<br>Amount | Variance post-<br>reconciliation |
|---|------------------------------|--------------------------|---------------------------------|----------------------|----------------------------------|
| Benguet Corporation - Acup                |                              |                          |                                 |                      |                                  |
| Royalty for IPs                           | _                            | _                        |                                 |                      |                                  |
| Carmen Copper Corporation                 | n                            |                          |                                 |                      |                                  |
| Royalty for IPs                           | _                            | _                        | _                               | _                    | _                                |
| Filminera Resources Corpor                | ration                       |                          |                                 |                      |                                  |
| Royalty for IPs                           | -                            | -                        | _                               | -                    | -                                |
| Greenstone Resources Corp                 | ooration                     |                          |                                 |                      |                                  |
| Royalty for IPs                           | 26,158,897                   | -                        | (26,158,897)                    | 26,158,897           | -                                |
| Lepanto Consolidated Minin                | ng Company                   |                          |                                 |                      |                                  |
| Royalty for IPs                           | -                            | -                        | -                               | -                    | -                                |
| OceanaGold (Phils.), Inc.                 |                              |                          |                                 |                      |                                  |
| Royalty for IPs                           | _                            | -                        | _                               | -                    | -                                |
| Philex Mining Corporation                 |                              |                          |                                 |                      |                                  |
| Royalty for IPs                           | 25,797,067                   |                          | (25,797,067)                    |                      | (25,797,067)                     |
| Philsaga Mining Corporation               | า                            |                          |                                 |                      |                                  |
| Royalty for IPs                           | -                            | -                        | -                               | -                    | -                                |
| Subtotal Copper / Gold /<br>Silver / Zinc | 59,795,570                   | 8,250,000                | (51,545,570)                    | 26,158,897           | (25,386,673)                     |
| Nickel                                    |                              |                          |                                 |                      |                                  |
| AAM-Phil Natural Resources                | s Exploration and Dev        | elopment Corporation     |                                 |                      |                                  |
| Royalty for IPs                           | -                            | -                        | -                               | -                    | -                                |
| Adnama Mining Resources I                 | Incorporated                 |                          |                                 |                      |                                  |
| Royalty for IPs                           | -                            | -                        | -                               | -                    | -                                |
| Agata Mining Ventures Inc.                |                              |                          |                                 |                      |                                  |
| Royalty for IPs                           | 3,603,876                    | -                        | (3,603,876)                     | -                    | (3,603,876)                      |
| BenguetCorp Nickel Mines,                 | Inc.                         |                          |                                 |                      |                                  |
| Royalty for IPs                           | -                            | -                        | -                               | -                    | -                                |
| Berong Nickel Corp.                       |                              |                          |                                 |                      |                                  |
| Royalty for IPs                           | 30,624,251                   | -                        | (30,624,251)                    | -                    | (30,624,251)                     |
| Cagdianao Mining Corporat                 | ion                          |                          |                                 |                      | -                                |
| Royalty for IPs                           | _                            | -                        | _                               | -                    | -                                |
| Carrascal Nickel Corporation              | n                            |                          |                                 |                      | -                                |
| Royalty for IPs                           | 38,424,592                   | -                        | (38,424,592)                    | -                    | (38,424,592)                     |
| Century Peak Corporation -                | Casiguran                    |                          |                                 |                      |                                  |
| Royalty for IPs                           | -                            | -                        | -                               | -                    | -                                |
| Century Peak Corporation -                | Esperanza                    |                          |                                 |                      |                                  |
| Royalty for IPs                           | -                            | -                        | -                               | -                    | -                                |
| Citinickel Mines and Develo               | pment Corp.                  |                          |                                 |                      |                                  |
| Royalty for IPs                           | -                            | _                        | -                               |                      | -                                |
| CTP Construction and Minir                | ng Corporation - Adlay       |                          |                                 |                      |                                  |
| Royalty for IPs                           | _                            | -                        | _                               | -                    | -                                |
| CTP Construction and Minir                | ng Corporation - Dahic       | an                       |                                 |                      |                                  |
| Royalty for IPs                           | _                            | _                        | _                               |                      |                                  |
| Eramen Minerals, Inc.                     |                              |                          |                                 |                      |                                  |
| Royalty for IPs                           |                              |                          |                                 |                      |                                  |
| Hinatuan Mining Corporation               | n                            |                          |                                 |                      |                                  |
| Royalty for IPs                           | _                            | -                        | -                               | _                    | -                                |

287

| 2015                                    | Per Participating<br>Company | Per Government<br>Agency | Variance Pre-<br>reconciliation | Reconciled<br>Amount | Variance post-<br>reconciliation |
|---|------------------------------|--------------------------|---------------------------------|----------------------|----------------------------------|
| Libjo Mining Corporation                |                              |                          |                                 |                      |                                  |
| Royalty for IPs                         | -                            | -                        | -                               | -                    | -                                |
| LNL Archipelago Minerals,               | Inc.                         |                          |                                 |                      |                                  |
| Royalty for IPs                         | -                            | -                        | -                               | -                    | -                                |
| Marcventures Mining and D               | evelopment Corporati         | on                       |                                 |                      |                                  |
| Royalty for IPs                         | 23,086,520                   | -                        | (23,086,520)                    | -                    | (23,086,520)                     |
| Oriental Synergy Mining Co              | rporation                    |                          |                                 |                      |                                  |
| Royalty for IPs                         | -                            | -                        | _                               | -                    | _                                |
| Oriental Vision Mining Philip           | opines Corporation           |                          |                                 |                      |                                  |
| Royalty for IPs                         | -                            | -                        | -                               | -                    | -                                |
| Platinum Group Metals Cor               | poration                     |                          |                                 |                      |                                  |
| Royalty for IPs                         | 65,139,786                   | -                        | (65,139,786)                    | 59,262,653           | -                                |
| Rio Tuba Nickel Mining Cor              | p.                           |                          |                                 |                      |                                  |
| Royalty for IPs                         | 50,608,254                   | 13,029,935               | (37,578,319)                    | 12,619,962           | -                                |
| Sinosteel Phils. H. Y. Mining           | g Corporation                |                          |                                 |                      |                                  |
| Royalty for IPs                         | -                            | _                        | _                               | _                    | -                                |
| SR Metals, Inc.                         |                              |                          |                                 |                      |                                  |
| Royalty for IPs                         | -                            | -                        | -                               | -                    | -                                |
| Taganito Mining Corporatio              | n                            |                          |                                 |                      |                                  |
| Royalty for IPs                         | 50,698,006                   | 16,179,788               | (34,518,218)                    | 50,698,006           | -                                |
| Wellex Mining Corporation               |                              |                          |                                 |                      |                                  |
| Royalty for IPs                         | -                            | -                        | -                               | -                    | -                                |
| Westernshore Nickel Corpo               | pration                      |                          |                                 |                      |                                  |
| Royalty for IPs                         | -                            | -                        | -                               | -                    | -                                |
| Zambales Diversified Metal              | s Corporation                |                          |                                 |                      |                                  |
| Royalty for IPs                         | -                            | -                        | -                               | -                    | -                                |
| Subtotal Nickel                         | 262,185,285                  | 29,209,723               | (232,975,562)                   | 122,580,621          | (95,739,239)                     |
| Other metallic mining entitie           | es                           |                          |                                 |                      |                                  |
| Leyte Ironsand Corporation              | 1                            |                          |                                 |                      |                                  |
| Royalty for IPs                         | -                            | -                        | -                               | -                    | -                                |
| Ore Asia Mining & Develop               | ment Corporation             |                          |                                 |                      |                                  |
| Royalty for IPs                         | -                            | -                        | _                               | -                    | -                                |
| Philippine Mining Developm              | nent Corporation             |                          |                                 |                      |                                  |
| Royalty for IPs                         | -                            | _                        | _                               | _                    | -                                |
| Subtotal Other metallic mining entities | -                            | -                        | -                               | -                    | -                                |
| Total Metallic                          | 321,980,855                  | 37,459,723               | (284,521,132)                   | 148,739,518          | (121,125,912)                    |
| Non-metallic (Basalt / Lim              | nestone)                     |                          |                                 |                      |                                  |
| Concrete Aggregates Corp.               |                              |                          |                                 |                      |                                  |
| Royalty for IPs                         | -                            | -                        | -                               | -                    | -                                |
| Eagle Cement Corporation                |                              |                          |                                 |                      |                                  |
| Royalty for IPs                         | -                            | -                        | -                               | -                    | -                                |
| Holcim Mining and Develop               | ment Corporation             |                          |                                 |                      |                                  |
| Royalty for IPs                         | -                            | _                        | _                               | -                    | -                                |
| Lafarge Holcim Aggregates               | , Inc.                       |                          |                                 |                      |                                  |
|   |                              |                          |                                 |                      |                                  |

| 2015   | Per Participating<br>Company | Per Government<br>Agency | Variance Pre-<br>reconciliation | Reconciled<br>Amount | Variance post-<br>reconciliation |
|--|------------------------------|--------------------------|---------------------------------|----------------------|----------------------------------|
| Solid Cement Corp.                               |                              |                          |                                 |                      |                                  |
| Royalty for IPs                                  | -                            | _                        | _                               | -                    |                                  |
| Total Non-metallic                               | -                            | -                        | -                               | -                    |                                  |
| Oil and gas                                      |                              |                          |                                 |                      |                                  |
| BIR  |                              |                          |                                 |                      |                                  |
| Chevron Malampaya LLC                            |                              |                          |                                 |                      |                                  |
| Corporate income tax                             | 2,601,594,490                | 2,604,373,961            | 2,779,471                       | 2,604,373,961        |                                  |
| Withholding tax - Profit remittance to principal | 1,071,256,968                | 1,045,458,959            | (25,798,009)                    | 1,071,256,968        |                                  |
| Subtotal   | 3,672,851,458                | 3,649,832,920            | (23,018,538)                    | 3,675,630,929        |                                  |
| Cosco Capital, Inc. (formerl                     | y Alcorn Gold Resourd        | ces Corp.)               |                                 |                      |                                  |
| Corporate income tax                             | -                            | -                        | -                               | -                    |                                  |
| Withholding tax - Profit remittance to principal | -                            | -                        | -                               | -                    |                                  |
| Subtotal   | -                            | -                        | -                               | -                    |                                  |
| Forum Energy Philippines C                       | Corp.                        |                          |                                 |                      |                                  |
| Corporate income tax                             | -                            | -                        | -                               | -                    |                                  |
| Withholding tax - Profit remittance to principal | -                            | -                        | -                               | -                    |                                  |
| Subtotal   | -                            | -                        | -                               | -                    |                                  |
| Galoc Production Company                         | ,                            |                          |                                 |                      |                                  |
| Corporate income tax                             | 29,563,892                   | 29,563,892               | -                               | 29,563,892           |                                  |
| Withholding tax - Profit remittance to principal | -                            | -                        | -                               | -                    |                                  |
| Subtotal   | 29,563,892                   | 29,563,892               | -                               | 29,563,892           |                                  |
| Nido Production Galoc                            |                              |                          |                                 |                      |                                  |
| Corporate income tax                             | 10,364,196                   | 2,812,469                | (7,551,727)                     | 10,364,196           |                                  |
| Withholding tax - Profit remittance to principal | -                            | -                        | -                               | -                    |                                  |
| Subtotal   | 10,364,196                   | 2,812,469                | (7,551,727)                     | 10,364,196           |                                  |
| Oriental Petroleum & Minera                      | als Corp.                    |                          |                                 |                      |                                  |
| Corporate income tax                             | -                            | _                        | -                               | -                    |                                  |
| Withholding tax - Profit remittance to principal | -                            | -                        | -                               | -                    |                                  |
| Subtotal   | -                            | -                        | -                               | -                    |                                  |
| PNOC - Exploration Corpor                        | ation                        |                          |                                 |                      |                                  |
| Corporate income tax                             | 581,303,780                  | 582,334,054              | 1,030,274                       | 582,334,054          |                                  |
| Withholding tax - Profit remittance to principal | -                            | -                        | -                               | -                    |                                  |
| Subtotal   | 581,303,780                  | 582,334,054              | 1,030,274                       | 582,334,054          |                                  |
| Shell Philippines Exploration                    | n B.V.                       |                          |                                 |                      |                                  |
| Corporate income tax                             | 2,636,632,523                | 2,636,632,523            | -                               | 2,636,632,523        |                                  |
| Withholding tax - Profit remittance to principal | 694,350,275                  | 694,350,275              | _                               | 694,350,275          |                                  |
| Subtotal   | 3,330,982,798                | 3,330,982,798            | -                               | 3,330,982,798        |                                  |
| The Philodrill Corporation                       |                              |                          |                                 |                      |                                  |
| Corporate income tax                             | -                            | -                        | _                               | -                    |                                  |
| Withholding tax - Profit remittance to principal | -                            | -                        | -                               | -                    |                                  |
| Subtotal   | -                            | -                        | -                               | -                    |                                  |
| Total  | 7,625,066,124                | 7,595,526,133            | (29,539,991)                    | 7,628,875,869        |                                  |

| 2015   | Per Participating<br>Company | Per Government<br>Agency | Variance Pre-<br>reconciliation | Reconciled<br>Amount | Variance post-<br>reconciliation |
|--|------------------------------|--------------------------|---------------------------------|----------------------|----------------------------------|
| DOE  |                              |                          |                                 |                      |                                  |
| Chevron Malampaya LLC  |                              |                          |                                 |                      |                                  |
| Government share from oil and gas production   | -                            | -                        | -                               | -                    | -                                |
| Cosco Capital, Inc. (formerly  | / Alcorn Gold Resourd        | es Corp.)                |                                 |                      |                                  |
| Government share from oil and gas production   | -                            | -                        | -                               | -                    | -                                |
| Forum Energy Philippines C   | orp.                         |                          |                                 |                      |                                  |
| Government share from oil and gas production   | -                            | 104,048                  | 104,048                         | -                    | 104,048                          |
| Galoc Production Company   |                              |                          |                                 |                      |                                  |
| Government share from oil and gas production   | 353,299,730                  | 353,299,730              | -                               | 353,299,730          | -                                |
| Nido Production Galoc  |                              |                          |                                 |                      |                                  |
| Government share from oil and gas production   | 110,555,227                  | -                        | (110,555,227)                   | -                    | -                                |
| Oriental Petroleum & Minera  | lls Corp.                    |                          |                                 |                      |                                  |
| Government share from oil and gas production   | -                            | _                        | -                               | -                    | -                                |
| PNOC - Exploration Corpora   | ation                        |                          |                                 |                      |                                  |
| Government share from oil and gas production   | -                            | -                        | -                               | -                    | _                                |
| Shell Philippines Exploration  | n B.V.                       |                          |                                 |                      |                                  |
| Government share from oil and gas production   | 12,843,580,379               | 12,899,717,594           | 56,137,215                      | 12,899,379,831       | _                                |
| The Philodrill Corporation   |                              |                          |                                 |                      |                                  |
| Government share from oil and gas production   | -                            | 20,606,307               | 20,606,307                      | -                    | 20,606,307                       |
| Total  | 13,307,435,336               | 13,273,727,679           | (33,707,657)                    | 13,252,679,561       | 20,710,355                       |
|  |                              |                          |                                 |                      |                                  |
| 2016   | Per Participating<br>Company | Per Government<br>Agency | Variance Pre-<br>reconciliation | Reconciled<br>Amount | Variance post-<br>reconciliation |
| BIR  |                              |                          |                                 |                      |                                  |
| Metallic   |                              |                          |                                 |                      |                                  |
| Chromite   |                              |                          |                                 |                      |                                  |
| Emir Mineral Resources Cor   | poration                     |                          |                                 |                      |                                  |
| Corporate income tax   | 1,263,829                    | 1,263,829                | -                               | 1,263,829            | -                                |
| Excise tax on minerals   | 6,464,040                    | _                        | (6,464,040)                     | 6,464,040            |                                  |
| Withholding tax - Foreign shareholder dividends                                      | -                            | -                        | -                               | -                    | _                                |
| Withholding tax -<br>Royalties to claim<br>owners                                    | -                            | -                        | -                               | -                    | -                                |
| Cubtotal   |                              |                          |                                 |                      |                                  |
| Subtotal   | 7,727,869                    | 1,263,829                | (6,464,040)                     | 7,727,869            | -                                |
| Krominco, Inc.   | 7,727,869                    | 1,263,829                | (6,464,040)                     | 7,727,869            | -                                |
|  | 7,727,869                    | 1,263,829                | (6,464,040)                     | 7,727,869<br>86,195  | -                                |
| Krominco, Inc.   |                              |                          | (6,464,040)<br>-<br>(1,946,198) |                      | -                                |
| Krominco, Inc.  Corporate income tax   | 86,195                       |                          | -                               | 86,195               | -<br>-<br>-                      |
| Krominco, Inc. Corporate income tax Excise tax on minerals Withholding tax - Foreign | 86,195                       |                          | -                               | 86,195               | -<br>-<br>-                      |

|   | Per Participating<br>Company | Per Government<br>Agency | Variance Pre-<br>reconciliation | Reconciled<br>Amount | Variance post-<br>reconciliation |
|---|------------------------------|--------------------------|---------------------------------|----------------------|----------------------------------|
| Techiron Resources, Inc.                          |                              |                          |                                 |                      |                                  |
| Corporate income tax                              | -                            | -                        | -                               | -                    | -                                |
| Excise tax on minerals                            | -                            | -                        | -                               | -                    | -                                |
| Withholding tax - Foreign shareholder dividends   | -                            | -                        | -                               | -                    | -                                |
| Withholding tax -<br>Royalties to claim<br>owners | -                            | -                        | -                               | -                    | -                                |
| Subtotal  | -                            | -                        | -                               | -                    | _                                |
| Subtotal chromite                                 | 9,760,262                    | 1,350,024                | (8,410,238)                     | 9,760,262            | -                                |
| Copper / Gold / Silver / Zinc                     |                              |                          |                                 |                      |                                  |
| Apex Mining Company, Inc.                         |                              |                          |                                 |                      |                                  |
| Corporate income tax                              | 16,967,818                   | 16,967,819               | 1                               | 16,967,819           | -                                |
| Excise tax on minerals                            | 69,789,879                   | 66,670,581               | (3,119,298)                     | -                    | (3,119,298)                      |
| Withholding tax - Foreign shareholder dividends   | -                            | -                        | -                               | -                    | _                                |
| Withholding tax -<br>Royalties to claim<br>owners | -                            | -                        | -                               | -                    | -                                |
| Subtotal  | 86,757,697                   | 83,638,400               | (3,119,297)                     | 16,967,819           | (3,119,298)                      |
| Benguet Corporation - Acupai                      | n                            |                          |                                 |                      |                                  |
| Corporate income tax                              | -                            | 8,839,689                | 8,839,689                       | -                    | 8,839,689                        |
| Excise tax on minerals                            | -                            | 116,379                  | 116,379                         | -                    | 116,379                          |
| Withholding tax - Foreign shareholder dividends   | -                            | -                        | -                               | -                    | -                                |
| Withholding tax -<br>Royalties to claim<br>owners | _                            | -                        | -                               | -                    | _                                |
| Subtotal  | -                            | 8,956,068                | 8,956,068                       | -                    | 8,956,068                        |
| Carmen Copper Corporation                         |                              |                          |                                 |                      |                                  |
| Corporate income tax                              | 52,010,276                   | 52,010,276               | -                               | 52,010,276           | -                                |
| Excise tax on minerals                            | 216,736,492                  | 216,736,492              | -                               | 216,736,492          | _                                |
| Withholding tax - Foreign shareholder dividends   | -                            | -                        | -                               | -                    | -                                |
| Withholding tax -<br>Royalties to claim<br>owners | -                            | -                        | -                               | -                    | -                                |
| Subtotal  | 268,746,768                  | 268,746,768              | _                               | 268,746,768          | _                                |
| FCF Minerals Corporation                          |                              |                          |                                 |                      |                                  |
| Corporate income tax                              | -                            | -                        | -                               | -                    | -                                |
| Excise tax on minerals                            | 7,362,745                    | -                        | (7,362,745)                     | 7,362,745            | -                                |
| Withholding tax - Foreign shareholder dividends   | -                            | -                        | -                               | -                    | -                                |
| Withholding tax -<br>Royalties to claim<br>owners | -                            | -                        | -                               | -                    | -                                |
| Subtotal  | 7,362,745                    | -                        | (7,362,745)                     | 7,362,745            | -                                |
| Filminera Resources Corporat                      | ion                          |                          |                                 |                      |                                  |
| Corporate income tax                              | 71,637,642                   | 71,637,642               | -                               | 71,637,642           |                                  |
| Excise tax on minerals                            | 245,493,893                  | 73,902,699               | (171,591,194)                   | 245,493,893          | _                                |
| Withholding tax - Foreign shareholder dividends   | _                            | -                        | -                               | _                    | _                                |

| 2016  | Per Participating<br>Company | Per Government<br>Agency | Variance Pre-<br>reconciliation | Reconciled<br>Amount | Variance post-<br>reconciliation |
|---|------------------------------|--------------------------|---------------------------------|----------------------|----------------------------------|
| Withholding tax -<br>Royalties to claim<br>owners | -                            | -                        | -                               | -                    | -                                |
| Subtotal  | 317,131,535                  | 145,540,341              | (171,591,194)                   | 317,131,535          | -                                |
| Greenstone Resources Corp                         | oration                      |                          |                                 |                      |                                  |
| Corporate income tax                              | 99,428,486                   | 108,440,190              | 9,011,704                       | 108,440,190          | -                                |
| Excise tax on minerals                            | 75,890,521                   | 17,430,794               | (58,459,727)                    | 75,990,521           | _                                |
| Withholding tax - Foreign shareholder dividends   | -                            | -                        | -                               | -                    | -                                |
| Withholding tax -<br>Royalties to claim<br>owners | _                            | 16,245,893               | 16,245,893                      | 16,245,893           | -                                |
| Subtotal  | 175,319,007                  | 142,116,877              | (33,202,130)                    | 200,676,604          | _                                |
| Lepanto Consolidated Minin                        | g Company                    |                          |                                 |                      |                                  |
| Corporate income tax                              | _                            | _                        | _                               | _                    | _                                |
| Excise tax on minerals                            | 28,638,567                   | 28,663,566               | 24,999                          | 28,663,566           | _                                |
| Withholding tax - Foreign shareholder dividends   | _                            | _                        | _                               | _                    | _                                |
| Withholding tax -<br>Royalties to claim<br>owners | 74,400                       | 74,400                   | -                               | 74,400               | -                                |
| Subtotal  | 28,712,967                   | 28,737,966               | 24,999                          | 28,737,966           | -                                |
| OceanaGold (Phils.), Inc.                         |                              |                          |                                 |                      |                                  |
| Corporate income tax                              | 215,552                      | 215,552                  | _                               | 215,552              | _                                |
| Excise tax on minerals                            | 272,288,393                  | 272,288,393              | _                               | 272,288,393          | _                                |
| Withholding tax - Foreign shareholder dividends   | -                            | -                        | -                               | -                    | -                                |
| Withholding tax -<br>Royalties to claim<br>owners | -                            | -                        | -                               | -                    | -                                |
| Subtotal  | 272,503,945                  | 272,503,945              | -                               | 272,503,945          | -                                |
| Philex Mining Corporation                         |                              |                          |                                 |                      |                                  |
| Corporate income tax                              | 586,236,729                  | 586,236,729              | _                               | 586,236,729          |                                  |
| Excise tax on minerals                            | 182,656,878                  | 155,141,730              | (27,515,148)                    | 92,338,088           |                                  |
| Withholding tax - Foreign shareholder dividends   | 79,439,791                   | 35,206,544               | (44,233,247)                    | 35,206,544           | _                                |
| Withholding tax -<br>Royalties to claim<br>owners | 54,270,326                   | 54,346,826               | 76,500                          | 18,626,341           | -                                |
| Subtotal  | 902,603,724                  | 830,931,829              | (71,671,895)                    | 732,407,702          | -                                |
| Philsaga Mining Corporation                       | 1                            |                          |                                 |                      |                                  |
| Corporate income tax                              | 40,921,982                   | 40,921,982               | _                               | 40,921,982           | _                                |
| Excise tax on minerals                            | _                            | 1,000                    | 1,000                           | 1,000                | _                                |
| Withholding tax - Foreign shareholder dividends   | _                            | _                        | _                               | _                    | _                                |
| Withholding tax -<br>Royalties to claim<br>owners |                              | 5,902,204                | 5,902,204                       | 5,902,204            | -                                |
| Subtotal  | 40,921,982                   | 46,825,186               | 5,903,204                       | 46,825,186           | -                                |
| Subtotal Copper / Gold /<br>Silver / Zinc         | 2,100,060,370                | 1,827,997,380            | (272,062,990)                   | 1,891,360,270        | 5,836,770                        |

| 2016  | Per Participating<br>Company | Per Government<br>Agency | Variance Pre-<br>reconciliation | Reconciled<br>Amount | Variance post-<br>reconciliation |
|---|------------------------------|--------------------------|---------------------------------|----------------------|----------------------------------|
| Nickel  | - Оптрану                    | -Agency-                 |                                 | -Amount              | - reconciliation                 |
| AAM-Phil Natural Resources                        | Exploration and Dev          | elopment Corporation     |                                 |                      |                                  |
| Corporate income tax                              | 1,238,804                    | 1,238,804                | -                               | 1,238,804            |                                  |
| Excise tax on minerals                            | 5,598,995                    | 5,598,995                | -                               | 5,598,995            | -                                |
| Withholding tax - Foreign shareholder dividends   | -                            | -                        | -                               | -                    |                                  |
| Withholding tax -<br>Royalties to claim<br>owners | -                            | -                        | -                               | _                    |                                  |
| Subtotal  | 6,837,799                    | 6,837,799                | _                               | 6,837,799            |                                  |
| Adnama Mining Resources Ir                        | corporated                   |                          |                                 |                      |                                  |
| Corporate income tax                              | -                            | -                        | -                               | -                    |                                  |
| Excise tax on minerals                            | -                            | -                        | -                               | -                    |                                  |
| Withholding tax - Foreign shareholder dividends   | -                            | -                        | -                               | -                    |                                  |
| Withholding tax -<br>Royalties to claim<br>owners | -                            | -                        | -                               | -                    |                                  |
| Subtotal  | -                            | -                        | -                               | -                    |                                  |
| Agata Mining Ventures Inc.                        |                              |                          |                                 |                      |                                  |
| Corporate income tax                              | 10,871,878                   | -                        | (10,871,878)                    | 10,871,878           |                                  |
| Excise tax on minerals                            | 50,206,025                   | -                        | (50,206,025)                    | 50,206,025           |                                  |
| Withholding tax - Foreign shareholder dividends   | -                            | -                        | -                               | -                    |                                  |
| Withholding tax -<br>Royalties to claim<br>owners | 3,494,663                    | -                        | (3,494,663)                     | 3,494,663            |                                  |
| Subtotal  | 64,572,566                   | -                        | (64,572,566)                    | 64,572,566           |                                  |
| BenguetCorp Nickel Mines, I                       | nc.                          |                          |                                 |                      |                                  |
| Corporate income tax                              | 10,273,620                   | 10,273,620               | -                               | 10,273,620           |                                  |
| Excise tax on minerals                            | 16,202,971                   | 18,311,095               | 2,108,124                       | 18,311,095           |                                  |
| Withholding tax - Foreign shareholder dividends   | -                            | -                        | -                               | -                    |                                  |
| Withholding tax -<br>Royalties to claim<br>owners | -                            | -                        | -                               | -                    |                                  |
| Subtotal  | 26,476,591                   | 28,584,715               | 2,108,124                       | 28,584,715           |                                  |
| Berong Nickel Corp.                               |                              |                          |                                 |                      |                                  |
| Corporate income tax                              | -                            | 123,538,077              | 123,538,077                     | 123,538,077          |                                  |
| Excise tax on minerals                            | -                            | 44,674,087               | 44,674,087                      | 44,674,087           |                                  |
| Withholding tax - Foreign shareholder dividends   | -                            | -                        | -                               | -                    |                                  |
| Withholding tax -<br>Royalties to claim<br>owners | -                            | -                        | _                               | -                    |                                  |
| Subtotal  | -                            | 168,212,164              | 168,212,164                     | 168,212,164          |                                  |
| Cagdianao Mining Corporation                      | on                           |                          |                                 |                      |                                  |
| Corporate income tax                              | 163,235,142                  | 163,235,142              | -                               | 163,235,142          |                                  |
| Excise tax on minerals                            | 42,633,837                   | 42,861,523               | 227,686                         | 42,633,837           |                                  |
| Withholding tax - Foreign shareholder dividends   | _                            | -                        | -                               | <del>-</del>         |                                  |

| 2016  | Per Participating<br>Company | Per Government<br>Agency | Variance Pre-<br>reconciliation | Reconciled<br>Amount | Variance post-<br>reconciliation |
|---|------------------------------|--------------------------|---------------------------------|----------------------|----------------------------------|
| Withholding tax -<br>Royalties to claim<br>owners | 29,843,686                   | 29,843,689               | 3                               | 29,843,689           |                                  |
| Subtotal  | 235,712,665                  | 235,940,354              | 227,689                         | 235,712,668          |                                  |
| Carrascal Nickel Corporation                      | า                            |                          |                                 |                      |                                  |
| Corporate income tax                              | 4,013,800                    | 4,013,800                | -                               | 4,013,800            |                                  |
| Excise tax on minerals                            | 38,224,839                   | 38,224,839               | _                               | 38,224,839           | •                                |
| Withholding tax - Foreign shareholder dividends   | 10,800,000                   | 10,800,000               | -                               | 10,800,000           |                                  |
| Withholding tax -<br>Royalties to claim<br>owners | -                            | 31,222,484               | 31,222,484                      | 31,222,484           |                                  |
| Subtotal  | 53,038,639                   | 84,261,123               | 31,222,484                      | 84,261,123           |                                  |
| Century Peak Corporation -                        | Casiguran                    |                          |                                 |                      |                                  |
| Corporate income tax                              | -                            | -                        | -                               | -                    |                                  |
| Excise tax on minerals                            | -                            | -                        | -                               | -                    |                                  |
| Withholding tax - Foreign shareholder dividends   | -                            | -                        | -                               | -                    |                                  |
| Withholding tax -<br>Royalties to claim<br>owners | -                            | -                        | -                               | -                    |                                  |
| Subtotal  | -                            | -                        | -                               | -                    |                                  |
| Century Peak Corporation -                        | Esperanza                    |                          |                                 |                      |                                  |
| Corporate income tax                              | -                            | -                        | -                               | -                    |                                  |
| Excise tax on minerals                            | -                            | -                        | -                               | -                    |                                  |
| Withholding tax - Foreign shareholder dividends   | -                            | -                        | -                               | -                    |                                  |
| Withholding tax -<br>Royalties to claim<br>owners | -                            | -                        | -                               | -                    |                                  |
| Subtotal  | -                            | -                        | -                               | -                    |                                  |
| Citinickel Mines and Develop                      | oment Corp.                  |                          |                                 |                      |                                  |
| Corporate income tax                              | -                            | -                        | -                               | -                    |                                  |
| Excise tax on minerals                            | -                            | -                        | -                               | -                    |                                  |
| Withholding tax - Foreign shareholder dividends   | -                            | -                        | -                               | -                    |                                  |
| Withholding tax -<br>Royalties to claim<br>owners | -                            | -                        | -                               | -                    |                                  |
| Subtotal  |                              |                          |                                 | _                    |                                  |
| CTP Construction and Minin                        | g Corporation - Adlay        | '                        |                                 |                      |                                  |
| Corporate income tax                              | _                            | 19,907,721               | 19,907,721                      | _                    | 19,907,72                        |
| Excise tax on minerals                            |                              |                          |                                 | _                    |                                  |
| Withholding tax - Foreign shareholder dividends   | -                            | -                        | -                               | -                    |                                  |
| Withholding tax -<br>Royalties to claim<br>owners |                              |                          |                                 |                      |                                  |
| Subtotal  |                              | 19,907,721               | 19,907,721                      | -                    | 19,907,72                        |
| CTP Construction and Minin                        | g Corporation - Dahio        | ean                      |                                 |                      |                                  |
| Corporate income tax                              | -                            | -                        | -                               | -                    |                                  |
| Excise tax on minerals                            | -                            | -                        | -                               | -                    |                                  |
|   | •                            |                          | -                               |                      | •                                |

| 2016  | Per Participating Company | Per Government<br>Agency | Variance Pre-<br>reconciliation | Reconciled<br>Amount | Variance post-<br>reconciliation |
|---|---------------------------|--------------------------|---------------------------------|----------------------|----------------------------------|
| Withholding tax - Foreign shareholder dividends   | -                         | -                        | -                               | -                    | -                                |
| Withholding tax -<br>Royalties to claim<br>owners | -                         | -                        | -                               | -                    | -                                |
| Subtotal  | -                         | -                        | -                               | -                    | -                                |
| Eramen Minerals, Inc.                             |                           |                          |                                 |                      |                                  |
| Corporate income tax                              | -                         | _                        | _                               | -                    | _                                |
| Excise tax on minerals                            | -                         | _                        | _                               | -                    |                                  |
| Withholding tax - Foreign shareholder dividends   | -                         | -                        | -                               | -                    | -                                |
| Withholding tax -<br>Royalties to claim<br>owners | -                         | -                        | -                               | -                    | -                                |
| Subtotal  | -                         | -                        | -                               | -                    | _                                |
| Hinatuan Mining Corporation                       | l                         |                          |                                 |                      |                                  |
| Corporate income tax                              | 111,941,958               | 115,535,753              | 3,593,795                       | 115,535,753          |                                  |
| Excise tax on minerals                            | 41,614,815                | 45,602,873               | 3,988,058                       | 41,614,814           | _                                |
| Withholding tax - Foreign shareholder dividends   | -                         | -                        | -                               | -                    | -                                |
| Withholding tax -<br>Royalties to claim<br>owners | -                         | -                        | -                               | -                    | -                                |
| Subtotal  | 153,556,773               | 161,138,626              | 7,581,853                       | 157,150,567          | -                                |
| Libjo Mining Corporation                          |                           |                          |                                 |                      |                                  |
| Corporate income tax                              | 5,314,374                 | 5,314,374                | -                               | 5,314,374            | -                                |
| Excise tax on minerals                            | 11,890,290                | 11,890,290               | -                               | 11,890,290           | -                                |
| Withholding tax - Foreign shareholder dividends   | -                         | -                        | -                               | -                    | -                                |
| Withholding tax -<br>Royalties to claim<br>owners | 47,783,152                | -                        | (47,783,152)                    | -                    | (47,783,152)                     |
| Subtotal  | 64,987,816                | 17,204,664               | (47,783,152)                    | 17,204,664           | (47,783,152)                     |
| LNL Archipelago Minerals, In                      | C.                        |                          |                                 |                      |                                  |
| Corporate income tax                              | -                         | -                        | -                               | -                    | -                                |
| Excise tax on minerals                            | -                         | -                        | -                               | -                    | -                                |
| Withholding tax - Foreign shareholder dividends   | -                         | -                        | -                               | -                    | -                                |
| Withholding tax -<br>Royalties to claim<br>owners | -                         | -                        | -                               | -                    | -                                |
| Subtotal  | -                         |                          | -                               | _                    | -                                |
| Marcventures Mining and De                        | velopment Corporation     | on                       |                                 |                      |                                  |
| Corporate income tax                              | 39,500,820                | 39,500,820               | -                               | 39,500,820           | -                                |
| Excise tax on minerals                            | 39,660,812                | 45,525,856               | 5,865,044                       | 45,525,856           | _                                |
| Withholding tax - Foreign shareholder dividends   | -                         | _                        | -                               | -                    | -                                |
| Withholding tax -<br>Royalties to claim<br>owners | -                         | -                        | -                               | -                    | -                                |
| Subtotal  | 79,161,632                | 85,026,676               | 5,865,044                       | 85,026,676           |                                  |

| 2016  | Per Participating<br>Company | Per Government<br>Agency | Variance Pre-<br>reconciliation | Reconciled<br>Amount | Variance post-<br>reconciliation |
|---|------------------------------|--------------------------|---------------------------------|----------------------|----------------------------------|
| Oriental Synergy Mining Corp                      | ooration                     |                          |                                 |                      |                                  |
| Corporate income tax                              | -                            | -                        | -                               | -                    |                                  |
| Excise tax on minerals                            | -                            | -                        | -                               | -                    | •                                |
| Withholding tax - Foreign shareholder dividends   | _                            | _                        | -                               | _                    |                                  |
| Withholding tax -<br>Royalties to claim<br>owners | -                            | -                        | -                               | -                    |                                  |
| Subtotal  | -                            | -                        | -                               | _                    |                                  |
| Oriental Vision Mining Philipp                    | ines Corporation             |                          |                                 |                      |                                  |
| Corporate income tax                              | -                            | -                        | _                               |                      |                                  |
| Excise tax on minerals                            | -                            | -                        | _                               |                      |                                  |
| Withholding tax - Foreign shareholder dividends   | -                            | -                        | -                               | -                    |                                  |
| Withholding tax -<br>Royalties to claim<br>owners | -                            | -                        | -                               | -                    |                                  |
| Subtotal  | -                            | -                        | -                               | -                    |                                  |
| Platinum Group Metals Corp                        | oration                      |                          |                                 |                      |                                  |
| Corporate income tax                              | 30,977,221                   | 30,977,221               | _                               | 30,977,221           |                                  |
| Excise tax on minerals                            | 79,170,470                   | 79,171,470               | 1,000                           | 79,171,470           |                                  |
| Withholding tax - Foreign shareholder dividends   | -                            | -                        | -                               | -                    |                                  |
| Withholding tax -<br>Royalties to claim<br>owners | -                            | -                        | -                               | -                    |                                  |
| Subtotal  | 110,147,691                  | 110,148,691              | 1,000                           | 110,148,691          |                                  |
| Rio Tuba Nickel Mining Corp                       |                              |                          |                                 |                      |                                  |
| Corporate income tax                              | 517,143,293                  | 517,143,293              | -                               | 517,143,293          |                                  |
| Excise tax on minerals                            | 82,545,278                   | 102,360,141              | 19,814,863                      | 82,589,335           |                                  |
| Withholding tax - Foreign shareholder dividends   | 25,200,000                   | 3,600,000                | (21,600,000)                    | 3,600,000            |                                  |
| Withholding tax -<br>Royalties to claim<br>owners | -                            | 8,239,221                | 8,239,221                       | 8,239,221            |                                  |
| Subtotal  | 624,888,571                  | 631,342,655              | 6,454,084                       | 611,571,849          |                                  |
| Sinosteel Phils. H. Y. Mining                     | Corporation                  |                          |                                 |                      |                                  |
| Corporate income tax                              | 5,115                        | 5,115                    | _                               | 5,115                | _                                |
| Excise tax on minerals                            | -                            | _                        | _                               | _                    |                                  |
| Withholding tax - Foreign shareholder dividends   | 365,704                      | -                        | (365,704)                       | 365,704              |                                  |
| Withholding tax -<br>Royalties to claim<br>owners | -                            | -                        | -                               | -                    |                                  |
| Subtotal  | 370,819                      | 5,115                    | (365,704)                       | 370,819              |                                  |
| SR Metals, Inc.                                   |                              |                          |                                 |                      |                                  |
| Corporate income tax                              | 10,994,011                   | 11,142,453               | 148,442                         | 10,994,011           |                                  |
| Excise tax on minerals                            | 52,438,402                   | 52,438,402               | -                               | 52,438,402           |                                  |
| Withholding tax - Foreign shareholder dividends   | -                            | -                        | -                               | -                    |                                  |

| 2016  | Per Participating<br>Company | Per Government<br>Agency | Variance Pre-<br>reconciliation | Reconciled<br>Amount | Variance post-<br>reconciliation |
|---|------------------------------|--------------------------|---------------------------------|----------------------|----------------------------------|
| Withholding tax -<br>Royalties to claim<br>owners | -                            | 3,981,648                | 3,981,648                       | 3,981,648            | -                                |
| Subtotal  | 63,432,413                   | 67,562,503               | 4,130,090                       | 67,414,061           | -                                |
| Taganito Mining Corporation                       |                              |                          |                                 |                      |                                  |
| Corporate income tax                              | 571,758,217                  | 571,758,217              | -                               | 571,758,217          | -                                |
| Excise tax on minerals                            | 100,705,656                  | 100,705,656              | -                               | 100,705,656          | -                                |
| Withholding tax - Foreign shareholder dividends   | 44,687,500                   | -                        | (44,687,500)                    | 44,687,500           | -                                |
| Withholding tax -<br>Royalties to claim<br>owners | 10,070,566                   | 10,070,566               | -                               | 10,070,566           | -                                |
| Subtotal  | 727,221,939                  | 682,534,439              | (44,687,500)                    | 727,221,939          | -                                |
| Wellex Mining Corporation                         |                              |                          |                                 |                      |                                  |
| Corporate income tax                              | _                            |                          | _                               | _                    | _                                |
| Excise tax on minerals                            | _                            | _                        | _                               | _                    | _                                |
| Withholding tax - Foreign shareholder dividends   | -                            | -                        | -                               | -                    | -                                |
| Withholding tax -<br>Royalties to claim<br>owners | -                            | -                        | -                               | -                    | -                                |
| Subtotal  | -                            | -                        | -                               | -                    | -                                |
| Westernshore Nickel Corpor                        | ation                        |                          |                                 |                      |                                  |
| Corporate income tax                              | -                            | -                        | -                               | -                    | -                                |
| Excise tax on minerals                            | -                            | -                        | -                               | -                    | -                                |
| Withholding tax - Foreign shareholder dividends   | -                            | -                        | -                               | -                    | -                                |
| Withholding tax -<br>Royalties to claim<br>owners | -                            | -                        | -                               | -                    | -                                |
| Subtotal  | -                            | -                        | _                               | -                    | -                                |
| Zambales Diversified Metals                       | Corporation                  |                          |                                 |                      |                                  |
| Corporate income tax                              | 221,370                      | 221,370                  | -                               | 221,370              | -                                |
| Excise tax on minerals                            | 822,454                      | 2,750,406                | 1,927,952                       | _                    | 1,927,952                        |
| Withholding tax - Foreign shareholder dividends   | -                            | -                        | -                               | -                    | -                                |
| Withholding tax -<br>Royalties to claim<br>owners | 75,687                       | 75,688                   | 1                               | 75,688               | -                                |
| Subtotal  | 1,119,511                    | 3,047,464                | 1,927,953                       | 297,058              | 1,927,952                        |
| Subtotal Nickel                                   | 2,211,525,425                | 2,301,754,709            | 90,229,284                      | 2,364,587,359        | (25,947,479)                     |
| Other metallic mining entities                    | S                            |                          |                                 |                      |                                  |
| Ore Asia Mining & Developm                        | ent Corporation              |                          |                                 |                      |                                  |
| Corporate income tax                              | _                            | _                        | _                               | _                    | _                                |
| Excise tax on minerals                            | -                            | 2,159,397                | 2,159,397                       | -                    | 2,159,397                        |
| Withholding tax - Foreign shareholder dividends   | -                            | -                        | -                               | _                    | _                                |
| Withholding tax -<br>Royalties to claim<br>owners | -                            | -                        | -                               | -                    | -                                |
|   |                              |                          |                                 |                      |                                  |

| 2016  | Per Participating Company | Per Government<br>Agency | Variance Pre-<br>reconciliation | Reconciled<br>Amount | Variance post-<br>reconciliation |
|---|---------------------------|--------------------------|---------------------------------|----------------------|----------------------------------|
| Philippine Mining Developme                       | ent Corporation           |                          |                                 |                      |                                  |
| Corporate income tax                              | -                         | 1,038,871                | 1,038,871                       | -                    | 1,038,871                        |
| Excise tax on minerals                            | -                         | -                        | -                               | -                    | -                                |
| Withholding tax - Foreign shareholder dividends   | -                         | -                        | -                               | -                    | -                                |
| Withholding tax -<br>Royalties to claim<br>owners | -                         | -                        | -                               | -                    | -                                |
| Subtotal  |                           | 1,038,871                | 1,038,871                       |                      | 1,038,871                        |
| Subtotal Other metallic mining entities           | -                         | 3,198,268                | 3,198,268                       | -                    | 3,198,268                        |
| Total Metallic                                    | 4,321,346,057             | 4,134,300,381            | (187,045,676)                   | 4,265,707,891        | (16,912,441)                     |
| Non-metallic (Basalt / Lime                       | estone)                   |                          |                                 |                      |                                  |
| Concrete Aggregates Corp.                         |                           |                          |                                 |                      |                                  |
| Corporate income tax                              | 3,524,501                 | _                        | (3,524,501)                     | 3,524,501            | -                                |
| Excise tax on minerals                            | -                         | _                        | _                               |                      | -                                |
| Withholding tax - Foreign shareholder dividends   | -                         | -                        | -                               | -                    | -                                |
| Withholding tax -<br>Royalties to claim<br>owners | -                         | -                        | -                               | -                    | -                                |
| Subtotal  | 3,524,501                 | -                        | (3,524,501)                     | 3,524,501            | -                                |
| Eagle Cement Corporation                          |                           |                          |                                 |                      |                                  |
| Corporate income tax                              | -                         | -                        | -                               | -                    | -                                |
| Excise tax on minerals                            | -                         | -                        | -                               | -                    | -                                |
| Withholding tax - Foreign shareholder dividends   | -                         | -                        | -                               | -                    | -                                |
| Withholding tax -<br>Royalties to claim<br>owners | -                         | -                        | -                               | -                    | -                                |
| Subtotal  | -                         | -                        | -                               | -                    | -                                |
| Holcim Mining and Developr                        | nent Corporation          |                          |                                 |                      |                                  |
| Corporate income tax                              | -                         | -                        | -                               | -                    | -                                |
| Excise tax on minerals                            | -                         |                          |                                 |                      | -                                |
| Withholding tax - Foreign shareholder dividends   | -                         | -                        | -                               | -                    | -                                |
| Withholding tax -<br>Royalties to claim<br>owners | -                         | -                        | -                               | -                    | -                                |
| Subtotal  | -                         | -                        | -                               | -                    | -                                |
| Lafarge Holcim Aggregates,                        | Inc.                      |                          |                                 |                      |                                  |
| Corporate income tax                              | -                         | _                        | _                               | -                    | -                                |
| Excise tax on minerals                            | 6,198,968                 | _                        | (6,198,968)                     | -                    | (6,198,968)                      |
| Withholding tax - Foreign shareholder dividends   | -                         | -                        | -                               | -                    | -                                |
| Withholding tax -<br>Royalties to claim<br>owners | -                         | -                        | -                               | -                    | -                                |
| Subtotal  | 6,198,968                 | -                        | (6,198,968)                     | -                    | (6,198,968)                      |
|   | ng Materials, Inc.        |                          |                                 |                      | ,                                |

| 2016  | Per Participating<br>Company | Per Government<br>Agency | Variance Pre-<br>reconciliation | Reconciled<br>Amount | Variance post-<br>reconciliation |
|---|------------------------------|--------------------------|---------------------------------|----------------------|----------------------------------|
| Excise tax on minerals                            | -                            | -                        | -                               | -                    | -                                |
| Withholding tax - Foreign shareholder dividends   | -                            | -                        | -                               | -                    | -                                |
| Withholding tax -<br>Royalties to claim<br>owners | -                            | -                        | -                               | -                    | -                                |
| Subtotal  | -                            | -                        | -                               | -                    | -                                |
| Total Non-metallic                                | 9,723,469                    |                          | (9,723,469)                     | 3,524,501            | (6,198,968)                      |
| ВОС   |                              |                          |                                 |                      |                                  |
| Metallic  |                              |                          |                                 |                      |                                  |
| Chromite  |                              |                          |                                 |                      |                                  |
| Emir Mineral Resources Corp                       | poration                     |                          |                                 |                      |                                  |
| Customs duties                                    | -                            | _                        | -                               | _                    | _                                |
| VAT on imported materials and equipment           | -                            | -                        | -                               | -                    | _                                |
| Subtotal  | -                            | -                        | -                               | -                    | -                                |
| Krominco, Inc.                                    |                              |                          |                                 |                      | ,                                |
| Customs duties                                    | -                            | -                        | -                               | -                    | -                                |
| VAT on imported materials and equipment           | -                            | -                        | -                               | -                    | -                                |
| Subtotal  | -                            | -                        | -                               | -                    | _                                |
| Techiron Resources, Inc.                          |                              |                          |                                 |                      |                                  |
| Customs duties                                    | -                            | _                        | -                               | _                    | -                                |
| VAT on imported materials and equipment           | -                            | _                        | -                               | -                    | -                                |
| Subtotal  | -                            | -                        | -                               | -                    | _                                |
| Subtotal Chromite                                 | -                            | -                        | -                               | -                    | -                                |
| Copper / Gold / Silver / Zinc                     |                              |                          |                                 |                      |                                  |
| Apex Mining Company, Inc.                         |                              |                          |                                 |                      |                                  |
| Customs duties                                    | 46,619,725                   | 44,284,640               | (2,335,085)                     | -                    | (2,335,085)                      |
| VAT on imported materials and equipment           | -                            | 37,850                   | 37,850                          | -                    | 37,850                           |
| Subtotal  | 46,619,725                   | 44,322,490               | (2,297,235)                     | -                    | (2,297,235)                      |
| Benguet Corporation - Acup                        | an                           |                          |                                 |                      |                                  |
| Customs duties                                    | -                            | -                        | -                               | -                    | -                                |
| VAT on imported materials and equipment           | -                            | -                        | -                               | -                    | _                                |
| Subtotal  | -                            | -                        | -                               | -                    | _                                |
| Carmen Copper Corporation                         | 1                            |                          |                                 |                      |                                  |
| Customs duties                                    | 9,190,852                    | 8,810,573                | (380,279)                       | 8,866,781            | -                                |
| VAT on imported materials and equipment           | 122,047,920                  | 122,374,064              | 326,144                         | 122,138,732          | _                                |
| Subtotal  | 131,238,772                  | 131,184,637              | (54,135)                        | 131,005,513          | -                                |
| FCF Minerals Corporation                          |                              |                          |                                 |                      |                                  |
| Customs duties                                    | 1,657,494                    | -                        | (1,657,494)                     | 1,657,494            | -                                |
| VAT on imported materials and equipment           | 12,130,393                   | -                        | (12,130,393)                    | 12,130,393           | -                                |
| Subtotal  | 13,787,887                   |                          | (13,787,887)                    | 13,787,887           | _                                |

| 2016                                      | Per Participating<br>Company | Per Government<br>Agency | Variance Pre-<br>reconciliation | Reconciled<br>Amount | Variance post-<br>reconciliation |
|---|------------------------------|--------------------------|---------------------------------|----------------------|----------------------------------|
| Filminera Resources Corpor                | ration                       |                          |                                 |                      |                                  |
| Customs duties                            | 681,578                      | 639,629                  | (41,949)                        | 662,199              | -                                |
| VAT on imported materials and equipment   | 7,021,974                    | 7,017,244                | (4,730)                         | 6,995,916            | -                                |
| Subtotal                                  | 7,703,552                    | 7,656,873                | (46,679)                        | 7,658,115            | -                                |
| Greenstone Resources Corp                 | ooration                     |                          |                                 |                      |                                  |
| Customs duties                            | 4,847,829                    | 3,923,432                | (924,397)                       | 3,921,721            | -                                |
| VAT on imported materials and equipment   | 39,666,476                   | 42,035,534               | 2,369,058                       | 39,640,378           | -                                |
| Subtotal                                  | 44,514,305                   | 45,958,966               | 1,444,661                       | 43,562,099           | -                                |
| Lepanto Consolidated Minir                | ng Company                   |                          |                                 | ,                    |                                  |
| Customs duties                            | 1,710,059                    | 1,708,012                | (2,047)                         | 1,710,059            | -                                |
| VAT on imported materials and equipment   | 11,662,699                   | 11,636,687               | (26,012)                        | 11,662,011           | -                                |
| Subtotal                                  | 13,372,758                   | 13,344,699               | (28,059)                        | 13,372,070           | -                                |
| OceanaGold (Phils.), Inc.                 |                              |                          |                                 |                      |                                  |
| Customs duties                            | 71,608,764                   | 70,731,169               | (877,595)                       | 70,731,169           | _                                |
| VAT on imported materials and equipment   | 162,511,231                  | 163,715,158              | 1,203,927                       | 163,715,158          | -                                |
| Subtotal                                  | 234,119,995                  | 234,446,327              | 326,332                         | 234,446,327          | -                                |
| Philex Mining Corporation                 |                              |                          |                                 |                      |                                  |
| Customs duties                            | 13,529,344                   | _                        | (13,529,344)                    | 13,519,681           | _                                |
| VAT on imported materials and equipment   | 83,389,572                   | -                        | (83,389,572)                    | 81,159,436           | -                                |
| Subtotal                                  | 96,918,916                   | -                        | (96,918,916)                    | 94,679,117           | -                                |
| Philsaga Mining Corporation               | า                            |                          |                                 |                      |                                  |
| Customs duties                            | 7,388,821                    | 11,665,699               | 4,276,878                       | -                    | 4,276,878                        |
| VAT on imported materials and equipment   | 29,518,290                   | 45,305,752               | 15,787,462                      | -                    | 15,787,462                       |
| Subtotal                                  | 36,907,111                   | 56,971,451               | 20,064,340                      | -                    | 20,064,340                       |
| Subtotal Copper / Gold /<br>Silver / Zinc | 625,183,021                  | 533,885,443              | (91,297,578)                    | 538,511,128          | 17,767,105                       |
| Nickel                                    |                              |                          |                                 |                      |                                  |
| AAM-Phil Natural Resources                | s Exploration and Dev        | elopment Corporation     | 1                               |                      |                                  |
| Customs duties                            | -                            | -                        | -                               | -                    | -                                |
| VAT on imported materials and equipment   | -                            | -                        | -                               | -                    | -                                |
| Subtotal                                  | -                            | -                        | -                               | _                    | -                                |
| Adnama Mining Resources                   | Incorporated                 |                          |                                 |                      |                                  |
| Customs duties                            |                              | 164,310                  | 164,310                         | _                    | 164,310                          |
| VAT on imported materials and equipment   | -                            | 4,756,952                | 4,756,952                       | -                    | 4,756,952                        |
| Subtotal                                  | -                            | 4,921,262                | 4,921,262                       | -                    | 4,921,262                        |
| Agata Mining Ventures Inc.                |                              |                          |                                 |                      |                                  |
| Customs duties                            | -                            | -                        | -                               | -                    | -                                |
| VAT on imported materials and equipment   | -                            | -                        | <del>-</del>                    | -                    | -                                |
| Subtotal                                  |                              |                          | -                               | _                    | -                                |

| 2016                                    | Per Participating<br>Company | Per Government<br>Agency | Variance Pre-<br>reconciliation | Reconciled<br>Amount | Variance post-<br>reconciliation |
|---|------------------------------|--------------------------|---------------------------------|----------------------|----------------------------------|
| BenguetCorp Nickel Mines,               |                              | 3 <b>.</b>               |                                 |                      |                                  |
| Customs duties                          | -                            | -                        | -                               | -                    | -                                |
| VAT on imported materials and equipment | -                            | -                        | -                               | -                    | -                                |
| Subtotal                                | -                            | -                        | -                               | -                    | -                                |
| Berong Nickel Corp.                     |                              |                          |                                 |                      |                                  |
| Customs duties                          | -                            | -                        | -                               | -                    | -                                |
| VAT on imported materials and equipment | _                            | -                        | -                               | -                    | -                                |
| Subtotal                                | -                            | -                        | -                               | -                    | -                                |
| Cagdianao Mining Corporati              | ion                          |                          |                                 |                      |                                  |
| Customs duties                          | 124,703                      | 19,401                   | (105,302)                       | 19,401               | _                                |
| VAT on imported materials and equipment | 208,360                      | 60,492                   | (147,868)                       | 60,492               | -                                |
| Subtotal                                | 333,063                      | 79,893                   | (253,170)                       | 79,893               | -                                |
| Carrascal Nickel Corporation            | n                            |                          |                                 |                      |                                  |
| Customs duties                          | _                            | _                        | _                               | _                    | _                                |
| VAT on imported materials and equipment | -                            | -                        | -                               | -                    | -                                |
| Subtotal                                | -                            |                          |                                 | -                    |                                  |
| Century Peak Corporation -              | Casiguran                    |                          |                                 |                      |                                  |
| Customs duties                          | _                            | 423,703                  | 423,703                         | _                    | 423,703                          |
| VAT on imported materials and equipment | -                            | 10,179,005               | 10,179,005                      | -                    | 10,179,005                       |
| Subtotal                                | -                            | 10,602,708               | 10,602,708                      | -                    | 10,602,708                       |
| Century Peak Corporation -              | Esperanza                    |                          |                                 |                      |                                  |
| Customs duties                          | _                            | 423,703                  | 423,703                         | _                    | 423,703                          |
| VAT on imported materials and equipment | -                            | 10,179,005               | 10,179,005                      | -                    | 10,179,005                       |
| Subtotal                                | -                            | 10,602,708               | 10,602,708                      | -                    | 10,602,708                       |
| Citinickel Mines and Develop            | pment Corp.                  |                          |                                 |                      |                                  |
| Customs duties                          | _                            | -                        | _                               | _                    | _                                |
| VAT on imported materials and equipment | -                            | -                        | -                               | -                    | -                                |
| Subtotal                                | -                            | _                        | _                               | -                    | _                                |
| CTP Construction and Minin              | ng Corporation - Adlay       | ,                        |                                 |                      |                                  |
| Customs duties                          | _                            | _                        | _                               | _                    |                                  |
| VAT on imported materials and equipment | -                            | -                        | -                               | -                    | _                                |
| Subtotal                                | -                            | _                        | -                               | -                    | _                                |
| CTP Construction and Minin              | ng Corporation - Dahic       | ean                      |                                 |                      |                                  |
| Customs duties                          | _                            | _                        | _                               | _                    |                                  |
| VAT on imported materials and equipment | -                            | -                        | -                               | -                    | -                                |
| Subtotal                                | -                            |                          | _                               | _                    | _                                |
| Eramen Minerals, Inc.                   |                              |                          |                                 |                      |                                  |
| Customs duties                          | _                            | _                        | _                               | _                    | _                                |
| VAT on imported materials and equipment | -                            | -                        |                                 |                      |                                  |
| Subtotal                                | -                            | _                        | -                               | -                    | -                                |

| 2016                                    | Per Participating<br>Company | Per Government<br>Agency | Variance Pre-<br>reconciliation | Reconciled<br>Amount | Variance post-<br>reconciliation |
|---|------------------------------|--------------------------|---------------------------------|----------------------|----------------------------------|
| Hinatuan Mining Corporation             | า                            |                          |                                 |                      |                                  |
| Customs duties                          | 946,711                      | 946,711                  | -                               | 946,711              | -                                |
| VAT on imported materials and equipment | 899,314                      | 1,544,460                | 645,146                         | 899,314              | -                                |
| Subtotal                                | 1,846,025                    | 2,491,171                | 645,146                         | 1,846,025            | _                                |
| Libjo Mining Corporation                |                              |                          |                                 |                      |                                  |
| Customs duties                          | -                            | -                        | -                               | -                    | -                                |
| VAT on imported materials and equipment | -                            | -                        | -                               | -                    | -                                |
| Subtotal                                | -                            | -                        | -                               | -                    | -                                |
| LNL Archipelago Minerals, Ir            | nc.                          |                          |                                 |                      |                                  |
| Customs duties                          |                              | _                        | _                               | _                    | _                                |
| VAT on imported materials and equipment | -                            | -                        | -                               | -                    | -                                |
| Subtotal                                |                              | -                        | _                               | -                    |                                  |
| Marcventures Mining and De              | evelopment Corporation       | on                       |                                 |                      |                                  |
| Customs duties                          | 140,700                      | _                        | (140,700)                       | _                    | (140,700)                        |
| VAT on imported materials and equipment | -                            | -                        | -                               | -                    | -                                |
| Subtotal                                | 140,700                      | -                        | (140,700)                       | -                    | (140,700)                        |
| Oriental Synergy Mining Cor             | poration                     |                          |                                 |                      |                                  |
| Customs duties                          | -                            | _                        | _                               |                      | _                                |
| VAT on imported materials and equipment | -                            | -                        | -                               | -                    | -                                |
| Subtotal                                | -                            | -                        | -                               | -                    | -                                |
| Oriental Vision Mining Philip           | pines Corporation            |                          |                                 |                      |                                  |
| Customs duties                          | -                            | -                        | -                               | -                    | -                                |
| VAT on imported materials and equipment | -                            | -                        | -                               | -                    | -                                |
| Subtotal                                | -                            | -                        | -                               | -                    | -                                |
| Platinum Group Metals Corp              | oration                      |                          |                                 |                      |                                  |
| Customs duties                          | -                            | -                        | _                               | -                    | -                                |
| VAT on imported materials and equipment | -                            | -                        | -                               | -                    | -                                |
| Subtotal                                | -                            | -                        | -                               | -                    | -                                |
| Rio Tuba Nickel Mining Corp             | ).                           |                          |                                 |                      |                                  |
| Customs duties                          | 398,486                      | 401,246                  | 2,760                           | 398,486              | -                                |
| VAT on imported materials and equipment | 2,223,973                    | 1,068,774                | (1,155,199)                     | 1,048,544            | -                                |
| Subtotal                                | 2,622,459                    | 1,470,020                | (1,152,439)                     | 1,447,030            | -                                |
| Sinosteel Phils. H. Y. Mining           | Corporation                  |                          |                                 |                      |                                  |
| Customs duties                          | -                            | -                        | -                               | -                    | -                                |
| VAT on imported materials and equipment | -                            | -                        | -                               | -                    | -                                |
| Subtotal                                |                              |                          | -                               | -                    |                                  |
| SR Metals, Inc.                         |                              |                          |                                 |                      |                                  |
| Customs duties                          | -                            | -                        | -                               |                      | -                                |
| VAT on imported materials and equipment | -                            | -                        | -                               | -                    | -                                |
| Subtotal                                | -                            | -                        | -                               | -                    | -                                |

| 2016                                    | Per Participating<br>Company | Per Government<br>Agency | Variance Pre-<br>reconciliation | Reconciled<br>Amount | Variance post-<br>reconciliation |
|---|------------------------------|--------------------------|---------------------------------|----------------------|----------------------------------|
| Taganito Mining Corporation             |                              |                          |                                 |                      |                                  |
| Customs duties                          | 570,511                      | 570,511                  | -                               | 570,511              | -                                |
| VAT on imported materials and equipment | 6,578,780                    | 6,578,780                | _                               | 6,578,780            | -                                |
| Subtotal                                | 7,149,291                    | 7,149,291                | -                               | 7,149,291            | -                                |
| Wellex Mining Corporation               |                              |                          |                                 |                      |                                  |
| Customs duties                          | -                            | -                        | -                               | -                    | -                                |
| VAT on imported materials and equipment | -                            | -                        | -                               | -                    | -                                |
| Subtotal                                | -                            | -                        | -                               | -                    | -                                |
| Westernshore Nickel Corpor              | ation                        |                          |                                 |                      |                                  |
| Customs duties                          | _                            | _                        | _                               | _                    | _                                |
| VAT on imported materials and equipment | -                            | -                        | -                               | -                    | -                                |
| Subtotal                                | -                            | -                        | -                               | -                    | -                                |
| Zambales Diversified Metals             | Corporation                  | ,                        |                                 |                      | ,                                |
| Customs duties                          | -                            | -                        | -                               | -                    | -                                |
| VAT on imported materials and equipment | -                            | -                        | -                               | -                    | -                                |
| Subtotal                                | -                            | -                        | -                               | _                    | _                                |
| Subtotal Nickel                         | 12,091,538                   | 37,317,053               | 25,225,515                      | 10,522,239           | 25,985,978                       |
| Other metallic mining entities          | S                            |                          |                                 |                      |                                  |
| Ore Asia Mining & Developm              | nent Corporation             | -                        |                                 | -                    |                                  |
| Customs duties                          | _                            | -                        | -                               | _                    |                                  |
| VAT on imported materials and equipment | -                            | -                        | -                               | -                    | -                                |
| Subtotal                                | -                            | _                        | _                               | -                    |                                  |
| Philippine Mining Developme             | ent Corporation              |                          |                                 |                      |                                  |
| Customs duties                          | _                            | -                        | -                               | _                    |                                  |
| VAT on imported materials and equipment | -                            | -                        | -                               | -                    | -                                |
| Subtotal                                |                              |                          | -                               |                      |                                  |
| Subtotal Other metallic mining entities | -                            | -                        | -                               | -                    | -                                |
| Total Metallic                          | 637,274,559                  | 571,202,496              | (66,072,063)                    | 549,033,367          | 43,753,083                       |
| Non-metallic (Basalt / Lime             | estone)                      |                          |                                 |                      |                                  |
| Concrete Aggregates Corp.               |                              |                          |                                 |                      |                                  |
| Customs duties                          | _                            | -                        | -                               | _                    | -                                |
| VAT on imported materials and equipment | -                            | -                        | -                               | -                    | -                                |
| Subtotal                                | -                            | -                        | -                               | -                    | -                                |
| Eagle Cement Corporation                |                              |                          |                                 |                      |                                  |
| Customs duties                          | _                            | -                        | -                               | _                    | -                                |
| VAT on imported materials and equipment | -                            | <del>-</del>             | <del>-</del>                    | <del>-</del>         | -                                |
| Subtotal                                |                              |                          |                                 |                      |                                  |

| 2016   | Per Participating<br>Company | Per Government<br>Agency | Variance Pre-<br>reconciliation | Reconciled<br>Amount | Variance post-<br>reconciliation |
|--|------------------------------|--------------------------|---------------------------------|----------------------|----------------------------------|
| Holcim Mining and Developr                             | ment Corporation             |                          |                                 |                      |                                  |
| Customs duties   | -                            | -                        | -                               | -                    | -                                |
| VAT on imported materials and equipment                | -                            | -                        | -                               | -                    | -                                |
| Subtotal   | -                            | -                        | -                               | -                    | -                                |
| Lafarge Holcim Aggregates,                             | Inc.                         |                          |                                 |                      |                                  |
| Customs duties   | -                            | -                        | -                               | -                    | -                                |
| VAT on imported materials and equipment                | -                            | -                        | -                               | -                    | -                                |
| Subtotal   | -                            | -                        | -                               | -                    | -                                |
| Republic Cement and Buildi                             | ng Materials, Inc.           |                          |                                 |                      |                                  |
| Corporate income tax                                   | -                            | 58,451,846               | 58,451,846                      | -                    | 58,451,846                       |
| Excise tax on minerals                                 | -                            | 310,927,387              | 310,927,387                     | -                    | 310,927,387                      |
| Subtotal   | -                            | 369,379,233              | 369,379,233                     | -                    | 369,379,233                      |
| Total Non-metallic                                     | -                            | 369,379,233              | 369,379,233                     | -                    | 369,379,233                      |
| LGU  |                              |                          |                                 |                      |                                  |
| Metallic   |                              |                          |                                 |                      |                                  |
| Chromite   |                              |                          |                                 |                      |                                  |
| Emir Mineral Resources Cor                             | poration                     |                          |                                 |                      |                                  |
| Local business tax                                     | -                            | -                        | -                               | -                    | -                                |
| Real property tax - Basic                              | -                            | -                        | -                               | -                    | -                                |
| Real property tax -<br>Special Education Fund<br>(SEF) | -                            | -                        | -                               | -                    | -                                |
| Subtotal   | -                            | -                        | -                               | -                    | -                                |
| Krominco, Inc.   |                              |                          |                                 |                      |                                  |
| Local business tax                                     | 183,055                      | 285,737                  | 102,682                         | 183,055              | -                                |
| Real property tax - Basic                              | -                            | -                        | -                               | -                    | -                                |
| Real property tax -<br>Special Education Fund<br>(SEF) | -                            | -                        | -                               | -                    | -                                |
| Subtotal   | 183,055                      | 285,737                  | 102,682                         | 183,055              | -                                |
| Techiron Resources, Inc.                               |                              |                          |                                 |                      |                                  |
| Local business tax                                     | -                            | -                        | -                               | -                    | -                                |
| Real property tax - Basic                              | -                            | -                        | -                               | -                    | -                                |
| Real property tax -<br>Special Education Fund<br>(SEF) | -                            | -                        | -                               | -                    | -                                |
| Subtotal   | -                            | -                        | -                               | -                    | -                                |
| Subtotal Chromite                                      | 183,055                      | 285,737                  | 102,682                         | 183,055              | -                                |
| Copper / Gold / Silver / Zinc                          | :                            |                          |                                 |                      |                                  |
| Apex Mining Company, Inc.                              |                              |                          |                                 |                      |                                  |
| Local business tax                                     | 1,207,455                    | 545,382                  | (662,073)                       | -                    | (662,073)                        |
| Real property tax - Basic                              | 1,207,455                    | 545,182                  | (662,273)                       | -                    | (662,273)                        |
| Real property tax -<br>Special Education Fund<br>(SEF) | 140,625                      | 397,100                  | 256,475                         | -                    | 256,475                          |
| Subtotal   | 2,555,535                    | 1,487,664                | (1,067,871)                     | -                    | (1,067,871)                      |
|  |                              |                          | , , , ,                         |                      | ,                                |

| 2016   | Per Participating<br>Company | Per Government<br>Agency | Variance Pre-<br>reconciliation | Reconciled<br>Amount | Variance post-<br>reconciliation |
|--|------------------------------|--------------------------|---------------------------------|----------------------|----------------------------------|
| Benguet Corporation - Acup                             | oan                          |                          |                                 |                      |                                  |
| Local business tax                                     | -                            | -                        | -                               | -                    | -                                |
| Real property tax - Basic                              | _                            | -                        | _                               | _                    | -                                |
| Real property tax -<br>Special Education Fund<br>(SEF) | -                            | -                        | -                               | -                    | -                                |
| Subtotal   | -                            | -                        | -                               | -                    | -                                |
| Carmen Copper Corporation                              | า                            |                          |                                 |                      |                                  |
| Local business tax                                     | 54,790,222                   | -                        | (54,790,222)                    | 54,787,637           | -                                |
| Real property tax - Basic                              | 13,204,601                   | -                        | (13,204,601)                    | 8,803,067            | -                                |
| Real property tax -<br>Special Education Fund<br>(SEF) | -                            | -                        | -                               | 4,401,534            | -                                |
| Subtotal   | 67,994,823                   | -                        | (67,994,823)                    | 67,992,238           | -                                |
| FCF Minerals Corporation                               |                              |                          |                                 |                      |                                  |
| Local business tax                                     |                              |                          | -                               | -                    | -                                |
| Real property tax - Basic                              | 11,234,343                   | _                        | (11,234,343)                    | 11,234,343           | -                                |
| Real property tax -<br>Special Education Fund<br>(SEF) | 11,234,343                   | -                        | (11,234,343)                    | 11,234,343           | -                                |
| Subtotal   | 22,468,686                   | -                        | (22,468,686)                    | 22,468,686           | -                                |
| Filminera Resources Corpor                             | ation                        |                          |                                 |                      |                                  |
| Local business tax                                     | 25,983,682                   | -                        | (25,983,682)                    | 25,983,682           | -                                |
| Real property tax - Basic                              | 13,162,217                   | -                        | (13,162,217)                    | 13,162,217           | -                                |
| Real property tax -<br>Special Education Fund<br>(SEF) | 13,162,217                   | -                        | (13,162,217)                    | 13,162,217           | -                                |
| Subtotal   | 52,308,116                   | -                        | (52,308,116)                    | 52,308,116           | -                                |
| Greenstone Resources Corp                              | ooration                     |                          |                                 |                      |                                  |
| Local business tax                                     | 8,495,917                    | -                        | (8,495,917)                     | 8,495,917            | -                                |
| Real property tax - Basic                              | 30,862,387                   | 30,239,782               | (622,605)                       | 30,862,171           | -                                |
| Real property tax -<br>Special Education Fund<br>(SEF) | 30,859,596                   | 30,235,774               | (623,822)                       | 30,859,379           | -                                |
| Subtotal   | 70,217,900                   | 60,475,556               | (9,742,344)                     | 70,217,467           | -                                |
| Lepanto Consolidated Minir                             | ng Company                   |                          |                                 |                      |                                  |
| Local business tax                                     | 2,625,100                    | -                        | (2,625,100)                     | -                    | (2,625,100)                      |
| Real property tax - Basic                              | 8,829,344                    | -                        | (8,829,344)                     | 8,829,344            | -                                |
| Real property tax -<br>Special Education Fund<br>(SEF) | -                            | _                        | -                               | -                    | -                                |
| Subtotal   | 11,454,444                   | -                        | (11,454,444)                    | 8,829,344            | (2,625,100)                      |
| OceanaGold (Phils.), Inc.                              |                              |                          |                                 |                      |                                  |
| Local business tax                                     | 170,482,410                  | 76,500,000               | (93,982,410)                    | 162,018,165          | -                                |
| Real property tax - Basic                              | 1,040,751                    | 45,251,349               | 44,210,598                      | 33,407,668           | -                                |
| Real property tax -<br>Special Education Fund<br>(SEF) | 1,040,751                    | 50,279,166               | 49,238,415                      | 33,407,668           | -                                |
| Subtotal   | 172,563,912                  | 172,030,515              | (533,397)                       | 228,833,501          |                                  |

| 2016   | Per Participating<br>Company | Per Government<br>Agency | Variance Pre-<br>reconciliation | Reconciled<br>Amount | Variance post-<br>reconciliation |
|--|------------------------------|--------------------------|---------------------------------|----------------------|----------------------------------|
| Philex Mining Corporation                              |                              |                          |                                 |                      |                                  |
| Local business tax                                     | 20,157,000                   | 6,604,804                | (13,552,196)                    | 19,794,157           | -                                |
| Real property tax - Basic                              | 19,215,889                   | 18,846,702               | (369,187)                       | 19,209,442           | -                                |
| Real property tax -<br>Special Education Fund<br>(SEF) | 21,191,697                   | 18,846,702               | (2,344,995)                     | 19,038,455           | -                                |
| Subtotal   | 60,564,586                   | 44,298,208               | (16,266,378)                    | 58,042,054           | -                                |
| Philsaga Mining Corporation                            |                              |                          |                                 |                      |                                  |
| Local business tax                                     | 17,367,330                   | 15,000,000               | (2,367,330)                     | -                    | (2,367,330)                      |
| Real property tax - Basic                              | 9,542,344                    | 12,654,842               | 3,112,498                       | -                    | 3,112,498                        |
| Real property tax -<br>Special Education Fund<br>(SEF) | 9,542,344                    | 12,654,842               | 3,112,498                       | -                    | 3,112,498                        |
| Subtotal   | 36,452,018                   | 40,309,684               | 3,857,666                       | -                    | 3,857,666                        |
| Subtotal Copper / Gold /<br>Silver / Zinc              | 496,580,020                  | 318,601,627              | (177,978,393)                   | 508,691,406          | 164,695                          |
| Nickel   |                              |                          |                                 |                      |                                  |
| AAM-Phil Natural Resources                             | Exploration and Dev          | elopment Corporation     | 1                               |                      |                                  |
| Local business tax                                     | 6,882,516                    | 6,643,948                | (238,568)                       | 6,643,958            | -                                |
| Real property tax - Basic                              | 68,002                       | 23,422                   | (44,580)                        | 56,098               | -                                |
| Real property tax -<br>Special Education Fund<br>(SEF) | -                            | 23,422                   | 23,422                          | 14,879               | -                                |
| Subtotal   | 6,950,518                    | 6,690,792                | (259,726)                       | 6,714,935            | -                                |
| Adnama Mining Resources In                             | ncorporated                  |                          |                                 |                      |                                  |
| Local business tax                                     | -                            | 6,417,468                | 6,417,468                       | -                    | 6,417,468                        |
| Real property tax - Basic                              | _                            | 49,411                   | 49,411                          | _                    | 49,411                           |
| Real property tax -<br>Special Education Fund<br>(SEF) | -                            | 49,411                   | 49,411                          | -                    | 49,411                           |
| Subtotal   | -                            | 6,516,290                | 6,516,290                       | -                    | 6,516,290                        |
| Agata Mining Ventures Inc.                             |                              |                          |                                 |                      |                                  |
| Local business tax                                     | 6,510,575                    | 4,882,925                | (1,627,650)                     | 6,510,575            | -                                |
| Real property tax - Basic                              | -                            | -                        | -                               | -                    | -                                |
| Real property tax -<br>Special Education Fund<br>(SEF) | -                            | -                        | -                               | -                    | -                                |
| Subtotal   | 6,510,575                    | 4,882,925                | (1,627,650)                     | 6,510,575            | -                                |
| BenguetCorp Nickel Mines, I                            | nc.                          |                          |                                 |                      |                                  |
| Local business tax                                     | 1,048,404                    | 998,749                  | (49,655)                        | -                    | (49,655)                         |
| Real property tax - Basic                              | -                            | -                        | -                               | -                    | -                                |
| Real property tax -<br>Special Education Fund<br>(SEF) | -                            | -                        | -                               | -                    | -                                |
| Subtotal   | 1,048,404                    | 998,749                  | (49,655)                        | -                    | (49,655)                         |
| Berong Nickel Corp.                                    |                              |                          |                                 |                      |                                  |
| Local business tax                                     | -                            | 20,408                   | 20,408                          | -                    | 20,408                           |
| Real property tax - Basic                              | -                            |                          | _                               |                      |                                  |
| Real property tax -<br>Special Education Fund<br>(SEF) | -                            | -                        | -                               | -                    | -                                |
| Subtotal   | _                            | 20,408                   | 20,408                          |                      | 20,408                           |

| 2016   | Per Participating<br>Company | Per Government<br>Agency | Variance Pre-<br>reconciliation | Reconciled<br>Amount | Variance post-<br>reconciliation |
|--|------------------------------|--------------------------|---------------------------------|----------------------|----------------------------------|
| Cagdianao Mining Corporati                             | on                           |                          |                                 |                      |                                  |
| Local business tax                                     | 18,790,456                   | 18,158,026               | (632,430)                       | 18,790,456           | -                                |
| Real property tax - Basic                              | 254,584                      | 242,221                  | (12,363)                        | 254,584              | -                                |
| Real property tax -<br>Special Education Fund<br>(SEF) | 250,463                      | 242,221                  | (8,242)                         | 250,463              | _                                |
| Subtotal   | 19,295,503                   | 18,642,468               | (653,035)                       | 19,295,503           | -                                |
| Carrascal Nickel Corporation                           | า                            |                          |                                 |                      |                                  |
| Local business tax                                     | 29,681,572                   | 6,000,000                | (23,681,572)                    | 29,662,322           |                                  |
| Real property tax - Basic                              | 276,588                      | 149,836                  | (126,752)                       | -                    | (126,752)                        |
| Real property tax -<br>Special Education Fund<br>(SEF) | -                            | 149,836                  | 149,836                         | -                    | 149,836                          |
| Subtotal   | 29,958,160                   | 6,299,672                | (23,658,488)                    | 29,662,322           | 23,084                           |
| Century Peak Corporation -                             | Casiguran                    |                          |                                 |                      |                                  |
| Local business tax                                     | -                            | 2,000,000                | 2,000,000                       | -                    | 2,000,000                        |
| Real property tax - Basic                              | -                            | 15,915                   | 15,915                          | -                    | 15,915                           |
| Real property tax -<br>Special Education Fund<br>(SEF) | -                            | 15,915                   | 15,915                          | -                    | 15,915                           |
| Subtotal   | -                            | 2,031,830                | 2,031,830                       | -                    | 2,031,830                        |
| Century Peak Corporation -                             | Esperanza                    | ,                        | ,                               |                      | ,                                |
| Local business tax                                     |                              | -                        | -                               | -                    | -                                |
| Real property tax - Basic                              | -                            | -                        | -                               | -                    | -                                |
| Real property tax -<br>Special Education Fund<br>(SEF) | -                            | -                        | -                               | -                    | -                                |
| Subtotal   | -                            | -                        | -                               | -                    | -                                |
| Citinickel Mines and Develop                           | oment Corp.                  |                          |                                 |                      |                                  |
| Local business tax                                     | -                            | 6,981,448                | 6,981,448                       | -                    | 6,981,448                        |
| Real property tax - Basic                              | _                            | 996,934                  | 996,934                         | _                    | 996,934                          |
| Real property tax -<br>Special Education Fund<br>(SEF) | -                            | 996,934                  | 996,934                         | -                    | 996,934                          |
| Subtotal   | -                            | 8,975,316                | 8,975,316                       | -                    | 8,975,316                        |
| CTP Construction and Minin                             | g Corporation - Adlay        | ,                        |                                 |                      |                                  |
| Local business tax                                     | -                            | 8,000,000                | 8,000,000                       | -                    | 8,000,000                        |
| Real property tax - Basic                              | _                            | 118,255                  | 118,255                         | _                    | 118,255                          |
| Real property tax -<br>Special Education Fund<br>(SEF) | -                            | 118,255                  | 118,255                         | -                    | 118,255                          |
| Subtotal   | -                            | 8,236,510                | 8,236,510                       | -                    | 8,236,510                        |
| CTP Construction and Minin                             | g Corporation - Dahio        | ean                      |                                 |                      |                                  |
| Local business tax                                     | -                            | -                        | -                               | -                    | -                                |
| Real property tax - Basic                              | -                            | -                        | -                               | -                    | -                                |
| Real property tax -<br>Special Education Fund<br>(SEF) | -                            | -                        | -                               | -                    | -                                |
| Subtotal   |                              |                          |                                 | _                    |                                  |

| 2016   | Per Participating<br>Company | Per Government<br>Agency | Variance Pre-<br>reconciliation | Reconciled<br>Amount | Variance post-<br>reconciliation |
|--|------------------------------|--------------------------|---------------------------------|----------------------|----------------------------------|
| Eramen Minerals, Inc.                                  |                              |                          |                                 |                      |                                  |
| Local business tax                                     | -                            | -                        | -                               | -                    | -                                |
| Real property tax - Basic                              | -                            | -                        | _                               | -                    | -                                |
| Real property tax -<br>Special Education Fund<br>(SEF) | _                            | -                        | -                               | -                    | _                                |
| Subtotal   | -                            | -                        | -                               | -                    | -                                |
| Hinatuan Mining Corporation                            |                              |                          |                                 |                      |                                  |
| Local business tax                                     | 17,294,578                   | 16,230,035               | (1,064,543)                     | 16,203,758           | -                                |
| Real property tax - Basic                              | 289,984                      | 40,269                   | (249,715)                       | 27,112               | -                                |
| Real property tax -<br>Special Education Fund<br>(SEF) | 35,024                       | 40,269                   | 5,245                           | 27,112               | _                                |
| Subtotal   | 17,619,586                   | 16,310,573               | (1,309,013)                     | 16,257,982           | -                                |
| Libjo Mining Corporation                               |                              |                          |                                 |                      |                                  |
| Local business tax                                     | 826,740                      | 3,284,768                | 2,458,028                       | -                    | 2,458,028                        |
| Real property tax - Basic                              | 34,826                       | 34,827                   | 1                               | 34,827               | -                                |
| Real property tax -<br>Special Education Fund<br>(SEF) | 34,826                       | 34,827                   | 1                               | 34,827               | -                                |
| Subtotal   | 896,392                      | 3,354,422                | 2,458,030                       | 69,654               | 2,458,028                        |
| LNL Archipelago Minerals, In                           | c.                           |                          |                                 |                      |                                  |
| Local business tax                                     | 650                          | -                        | (650)                           | 650                  | -                                |
| Real property tax - Basic                              | -                            | _                        | -                               | _                    | _                                |
| Real property tax -<br>Special Education Fund<br>(SEF) | -                            | -                        | -                               | -                    | -                                |
| Subtotal   | 650                          | -                        | (650)                           | 650                  | -                                |
| Marcventures Mining and De                             | velopment Corporati          | on                       |                                 |                      |                                  |
| Local business tax                                     | 4,028,738                    | 8,000,000                | 3,971,262                       | -                    | 3,971,262                        |
| Real property tax - Basic                              | 381,929                      | 291,180                  | (90,749)                        | -                    | (90,749)                         |
| Real property tax -<br>Special Education Fund<br>(SEF) | -                            | 291,180                  | 291,180                         | -                    | 291,180                          |
| Subtotal   | 4,410,667                    | 8,582,360                | 4,171,693                       | -                    | 4,171,693                        |
| Oriental Synergy Mining Corp                           | ooration                     |                          |                                 |                      |                                  |
| Local business tax                                     | -                            | 7,741,264                | 7,741,264                       | -                    | 7,741,264                        |
| Real property tax - Basic                              | -                            | 18,860                   | 18,860                          | -                    | 18,860                           |
| Real property tax -<br>Special Education Fund<br>(SEF) | -                            | 16,937                   | 16,937                          | -                    | 16,937                           |
| Subtotal   | -                            | 7,777,061                | 7,777,061                       | -                    | 7,777,061                        |
| Oriental Vision Mining Philipp                         | ines Corporation             |                          |                                 |                      |                                  |
| Local business tax                                     | -                            | -                        | -                               | -                    | -                                |
| Real property tax - Basic                              | -                            | -                        | -                               | -                    | -                                |
| Real property tax -<br>Special Education Fund<br>(SEF) | -                            | -                        | -                               | -                    | -                                |
| Subtotal   | -                            | -                        | -                               | _                    |                                  |

|  | Per Participating<br>Company | Per Government<br>Agency | Variance Pre-<br>reconciliation | Reconciled<br>Amount | Variance post-<br>reconciliation |
|--|------------------------------|--------------------------|---------------------------------|----------------------|----------------------------------|
| Platinum Group Metals Corpo                            | ration                       |                          |                                 |                      |                                  |
| Local business tax                                     | 10,000,000                   | 19,925,870               | 9,925,870                       | 10,218,025           |                                  |
| Real property tax - Basic                              | 1,327,765                    | 7,177,569                | 5,849,804                       | 1,475,943            |                                  |
| Real property tax -<br>Special Education Fund<br>(SEF) | 1,327,765                    | 7,781,933                | 6,454,168                       | 1,306,246            |                                  |
| Subtotal   | 12,655,530                   | 34,885,372               | 22,229,842                      | 13,000,214           |                                  |
| Rio Tuba Nickel Mining Corp.                           |                              |                          |                                 |                      |                                  |
| Local business tax                                     | 29,231,787                   | 7,722,375                | (21,509,412)                    | 31,190,132           |                                  |
| Real property tax - Basic                              | 3,915,263                    | 13,772,785               | 9,857,522                       | 3,915,263            |                                  |
| Real property tax -<br>Special Education Fund<br>(SEF) | 3,892,307                    | 4,107,673                | 215,366                         | 3,892,307            |                                  |
| Subtotal   | 37,039,357                   | 25,602,833               | (11,436,524)                    | 38,997,702           |                                  |
| Sinosteel Phils. H. Y. Mining C                        | orporation                   |                          |                                 |                      |                                  |
| Local business tax                                     | 602,312                      | 582,312                  | (20,000)                        | 582,312              |                                  |
| Real property tax - Basic                              | 28,960                       | _                        | (28,960)                        | 28,960               |                                  |
| Real property tax -<br>Special Education Fund<br>(SEF) | 28,960                       | -                        | (28,960)                        | 28,960               |                                  |
| Subtotal   | 660,232                      | 582,312                  | (77,920)                        | 640,232              |                                  |
| SR Metals, Inc.  |                              |                          |                                 |                      |                                  |
| Local business tax                                     | 29,192,288                   | 20,324,441               | (8,867,847)                     | 29,165,317           |                                  |
| Real property tax - Basic                              | 276,275                      | 59,091                   | (217,184)                       | 200,397              |                                  |
| Real property tax -<br>Special Education Fund<br>(SEF) | 3,779                        | 59,091                   | 55,312                          | 130,097              |                                  |
| Subtotal   | 29,472,342                   | 20,442,623               | (9,029,719)                     | 29,495,811           |                                  |
| Taganito Mining Corporation                            |                              |                          |                                 |                      |                                  |
| Local business tax                                     | 38,210,914                   | 37,428,441               | (782,473)                       | 38,203,494           |                                  |
| Real property tax - Basic                              | 4,421,134                    | 6,467,089                | 2,045,955                       | 4,406,755            |                                  |
| Real property tax -<br>Special Education Fund<br>(SEF) | 4,409,312                    | 6,467,089                | 2,057,777                       | 4,399,682            |                                  |
| Subtotal   | 47,041,360                   | 50,362,619               | 3,321,259                       | 47,009,931           |                                  |
| Wellex Mining Corporation                              |                              |                          |                                 |                      |                                  |
| Local business tax                                     | -                            | -                        | -                               | -                    |                                  |
| Real property tax - Basic                              | _                            | -                        | -                               | -                    |                                  |
| Real property tax -<br>Special Education Fund<br>(SEF) | -                            | -                        | -                               | _                    |                                  |
| Subtotal   | -                            | -                        | -                               | -                    |                                  |
| Westernshore Nickel Corporat                           | ion                          |                          |                                 |                      |                                  |
| Local business tax                                     | _                            | _                        | _                               |                      |                                  |
| Real property tax - Basic                              | -                            | _                        | _                               | -                    |                                  |
| Real property tax -<br>Special Education Fund<br>(SEF) | -                            | -                        | -                               | -                    |                                  |
| Subtotal   | -                            | -                        | -                               | -                    |                                  |

| 2016   | Per Participating<br>Company | Per Government<br>Agency | Variance Pre-<br>reconciliation | Reconciled<br>Amount | Variance post-<br>reconciliation |
|--|------------------------------|--------------------------|---------------------------------|----------------------|----------------------------------|
| Zambales Diversified Metals                            | Corporation                  |                          |                                 |                      |                                  |
| Local business tax                                     | 1,038,088                    | 663,140                  | (374,948)                       | -                    | (374,948)                        |
| Real property tax - Basic                              | 80,689                       | _                        | (80,689)                        | -                    | (80,689)                         |
| Real property tax -<br>Special Education Fund<br>(SEF) | -                            | -                        | -                               | _                    | -                                |
| Subtotal   | 1,118,777                    | 663,140                  | (455,637)                       | -                    | (455,637)                        |
| Subtotal Nickel  | 214,678,053                  | 231,858,275              | 17,180,222                      | 207,655,511          | 39,704,928                       |
| Other metallic mining entitie                          | S                            |                          |                                 |                      |                                  |
| Ore Asia Mining & Developm                             | nent Corporation             |                          |                                 |                      |                                  |
| Local business tax                                     | -                            | -                        | -                               | -                    | -                                |
| Real property tax - Basic                              | -                            | _                        | -                               | -                    | -                                |
| Real property tax -<br>Special Education Fund<br>(SEF) | -                            | -                        | -                               | _                    | -                                |
| Subtotal   | -                            | -                        | -                               | -                    | -                                |
| Philippine Mining Developm                             | ent Corporation              |                          |                                 |                      |                                  |
| Local business tax                                     | -                            | -                        | -                               | -                    | -                                |
| Real property tax - Basic                              | -                            | -                        | -                               | -                    | -                                |
| Real property tax -<br>Special Education Fund<br>(SEF) | -                            | -                        | -                               | -                    | -                                |
| Subtotal   | -                            | -                        | -                               | -                    | -                                |
| Subtotal Other metallic mining entities                | -                            | -                        | -                               | -                    | -                                |
| Total Metallic   | 711,441,128                  | 550,745,639              | (160,695,489)                   | 716,529,972          | 39,869,623                       |
| Non-metallic (Basalt / Lime                            | estone)                      |                          |                                 |                      |                                  |
| Concrete Aggregates Corp.                              |                              |                          |                                 |                      |                                  |
| Local business tax                                     | 288,151                      | -                        | (288,151)                       | 219,934              | -                                |
| Real property tax - Basic                              | 1,732,341                    | -                        | (1,732,341)                     | -                    | (1,732,341)                      |
| Real property tax -<br>Special Education Fund<br>(SEF) | 1,732,341                    | -                        | (1,732,341)                     | -                    | (1,732,341)                      |
| Subtotal   | 3,752,833                    | -                        | (3,752,833)                     | 219,934              | (3,464,682)                      |
| Eagle Cement Corporation                               | ,                            |                          |                                 |                      |                                  |
| Local business tax                                     | _                            | _                        | _                               | _                    | _                                |
| Real property tax - Basic                              | -                            | -                        | -                               | -                    | -                                |
| Real property tax -<br>Special Education Fund<br>(SEF) | -                            | -                        | -                               | -                    | -                                |
| Subtotal   | -                            | -                        | -                               | -                    | -                                |
| Holcim Mining and Develop                              | ment Corporation             |                          |                                 |                      |                                  |
| Local business tax                                     | -                            | -                        | _                               | -                    | -                                |
| Real property tax - Basic                              | -                            | -                        | -                               | -                    | -                                |
| Real property tax -<br>Special Education Fund<br>(SEF) | -                            | -                        | -                               | -                    | -                                |
| Subtotal   |                              |                          |                                 |                      |                                  |

| 2016   | Per Participating<br>Company | Per Government<br>Agency | Variance Pre-<br>reconciliation | Reconciled<br>Amount | Variance post-<br>reconciliation |
|--|------------------------------|--------------------------|---------------------------------|----------------------|----------------------------------|
| Lafarge Holcim Aggregates,                             |                              |                          |                                 |                      |                                  |
| Local business tax                                     | 10,839,460                   | -                        | (10,839,460)                    | -                    | (10,839,460)                     |
| Real property tax - Basic                              | 2,103,897                    | -                        | (2,103,897)                     | -                    | (2,103,897)                      |
| Real property tax -<br>Special Education Fund<br>(SEF) | 2,103,897                    | -                        | (2,103,897)                     | -                    | (2,103,897)                      |
| Subtotal   | 15,047,254                   | _                        | (15,047,254)                    | -                    | (15,047,254)                     |
| Republic Cement and Buildi                             | ng Materials, Inc.           |                          |                                 |                      |                                  |
| Local business tax                                     |                              | 10,014,418               | 10,014,418                      |                      | 10,014,418                       |
| Real property tax - Basic                              | _                            | 19,859,106               | 19,859,106                      | _                    | 19,859,106                       |
| Real property tax -<br>Special Education Fund<br>(SEF) | -                            | 19,859,106               | 19,859,106                      | -                    | 19,859,106                       |
| Subtotal   | _                            | 49,732,630               | 49,732,630                      | -                    | 49,732,630                       |
| Total Non-metallic                                     | 18,800,087                   | 49,732,630               | 30,932,543                      | 219,934              | 31,220,694                       |
| MGB  |                              |                          |                                 |                      |                                  |
| Metallic   |                              |                          |                                 |                      |                                  |
| Chromite   |                              |                          |                                 |                      |                                  |
| Emir Mineral Resources Cor                             | poration                     |                          |                                 |                      |                                  |
| Royalty on mineral reservation                         | -                            | _                        | -                               | -                    | -                                |
| Krominco, Inc.   |                              |                          |                                 |                      |                                  |
| Royalty on mineral reservation                         | 4,203,330                    | 4,203,330                | -                               | 4,203,330            | -                                |
| Techiron Resources, Inc.                               |                              |                          |                                 |                      |                                  |
| Royalty on mineral reservation                         | -                            | -                        | -                               | -                    | -                                |
| Subtotal Chromite                                      | 4,203,330                    | 4,203,330                | -                               | 4,203,330            | -                                |
| Copper / Gold / Silver / Zinc                          | ;                            |                          |                                 |                      |                                  |
| Apex Mining Company, Inc.                              |                              |                          |                                 |                      |                                  |
| Royalty on mineral reservation                         | -                            | <del>-</del>             | <u>-</u>                        | <u>-</u>             | <del>-</del>                     |
| Benguet Corporation - Acup                             | oan                          |                          |                                 |                      |                                  |
| Royalty on mineral reservation                         | -                            | <del>-</del>             | -                               | -                    | _                                |
| Carmen Copper Corporation                              | า                            | -                        |                                 | -                    | -                                |
| Royalty on mineral reservation                         | -                            | -                        | -                               | -                    | <del>-</del>                     |
| Filminera Resources Corpor                             | ation                        |                          |                                 |                      |                                  |
| Royalty on mineral reservation                         | -                            | <del>-</del>             | -                               | -                    | <del>-</del>                     |
| Greenstone Resources Corp                              | ooration                     |                          |                                 |                      |                                  |
| Royalty on mineral reservation                         | -                            | -                        | -                               | -                    | -                                |
| Lepanto Consolidated Minin                             | ng Company                   |                          |                                 |                      |                                  |
| Royalty on mineral reservation                         | -                            | -                        | _                               | -                    | -                                |
| OceanaGold (Phils.), Inc.                              |                              |                          |                                 |                      |                                  |
| Royalty on mineral reservation                         | -                            | _                        | -                               | -                    | _                                |
| Philex Mining Corporation                              |                              |                          |                                 |                      |                                  |
| Royalty on mineral reservation                         |                              |                          |                                 |                      |                                  |

| 2016                                      | Per Participating<br>Company | Per Government<br>Agency | Variance Pre-<br>reconciliation | Reconciled<br>Amount | Variance post-<br>reconciliation |
|---|------------------------------|--------------------------|---------------------------------|----------------------|----------------------------------|
| Philsaga Mining Corporation               |                              |                          |                                 |                      |                                  |
| Royalty on mineral reservation            | -                            | -                        | -                               | -                    | -                                |
| Subtotal Copper / Gold /<br>Silver / Zinc | -                            | -                        | -                               | -                    | -                                |
| Nickel                                    |                              |                          |                                 |                      |                                  |
| AAM-Phil Natural Resources                | Exploration and Dev          | elopment Corporation     |                                 |                      |                                  |
| Royalty on mineral reservation            | 13,997,488                   | 13,997,488               | -                               | 13,997,488           | -                                |
| Adnama Mining Resources In                | ncorporated                  |                          |                                 |                      |                                  |
| Royalty on mineral reservation            | -                            | 22,772,302               | 22,772,302                      | -                    | 22,772,302                       |
| Agata Mining Ventures Inc.                |                              |                          |                                 |                      |                                  |
| Royalty on mineral reservation            | -                            | -                        | -                               | -                    | -                                |
| BenguetCorp Nickel Mines,                 | Inc.                         |                          |                                 |                      |                                  |
| Royalty on mineral reservation            | 40,507,427                   | 45,777,739               | 5,270,312                       | 45,777,739           | -                                |
| Berong Nickel Corp.                       |                              |                          |                                 |                      |                                  |
| Royalty on mineral reservation            | -                            | -                        | -                               | -                    | -                                |
| Cagdianao Mining Corporati                | on                           |                          |                                 |                      |                                  |
| Royalty on mineral reservation            | 106,584,591                  | 111,090,072              | 4,505,481                       | 106,584,591          | -                                |
| Carrascal Nickel Corporation              | ]                            |                          |                                 |                      |                                  |
| Royalty on mineral reservation            | 95,485,421                   | 108,694,485              | 13,209,064                      | 108,694,485          | -                                |
| Century Peak Corporation -                | Casiguran                    |                          |                                 |                      |                                  |
| Royalty on mineral reservation            | -                            | 2,288,930                | 2,288,930                       | -                    | 2,288,930                        |
| Century Peak Corporation -                | Esperanza                    |                          |                                 |                      |                                  |
| Royalty on mineral reservation            | -                            | 14,848,245               | 14,848,245                      | -                    | 14,848,245                       |
| Citinickel Mines and Develop              | oment Corp.                  |                          |                                 |                      |                                  |
| Royalty on mineral reservation            | -                            | -                        | -                               | -                    | -                                |
| CTP Construction and Minin                | g Corporation - Adlay        | <i>'</i>                 |                                 |                      |                                  |
| Royalty on mineral reservation            | -                            | 62,635,646               | 62,635,646                      | -                    | 62,635,646                       |
| CTP Construction and Minin                | g Corporation - Dahio        | can                      |                                 |                      |                                  |
| Royalty on mineral reservation            | -                            | 87,495,296               | 87,495,296                      | _                    | 87,495,296                       |
| Eramen Minerals, Inc.                     |                              |                          | •                               |                      |                                  |
| Royalty on mineral reservation            | -                            | -                        | -                               | -                    | -                                |
| Hinatuan Mining Corporation               | 1                            |                          |                                 |                      |                                  |
| Royalty on mineral reservation            | 105,660,045                  | 111,090,072              | 5,430,027                       | 111,090,072          | -                                |
| Libjo Mining Corporation                  |                              |                          |                                 |                      |                                  |
| Royalty on mineral reservation            | 29,725,726                   | 24,264,606               | (5,461,120)                     | -                    | (5,461,120)                      |
| LNL Archipelago Minerals, Ir              | nc.                          |                          |                                 |                      |                                  |
| Royalty on mineral reservation            | -                            | -                        | -                               | -                    | -                                |

| 2016                                    | Per Participating<br>Company | Per Government<br>Agency | Variance Pre-<br>reconciliation | Reconciled<br>Amount | Variance post-<br>reconciliation |
|---|------------------------------|--------------------------|---------------------------------|----------------------|----------------------------------|
| Marcventures Mining and De              | evelopment Corporati         | on                       |                                 |                      |                                  |
| Royalty on mineral reservation          | -                            | -                        | -                               | _                    | _                                |
| Oriental Synergy Mining Cor             | poration                     |                          |                                 |                      |                                  |
| Royalty on mineral reservation          | -                            | 7,374,443                | 7,374,443                       | _                    | 7,374,443                        |
| Oriental Vision Mining Philip           | pines Corporation            |                          |                                 |                      |                                  |
| Royalty on mineral reservation          | -                            | -                        | -                               | -                    | -                                |
| Platinum Group Metals Corp              | ooration)                    |                          |                                 |                      |                                  |
| Royalty on mineral reservation          | 197,879,009                  | 197,879,009              | -                               | 197,879,009          | -                                |
| Rio Tuba Nickel Mining Corp             | ).                           |                          |                                 |                      |                                  |
| Royalty on mineral reservation          | -                            | -                        | -                               | -                    | -                                |
| Sinosteel Phils. H. Y. Mining           | Corporation                  |                          |                                 |                      |                                  |
| Royalty on mineral reservation          | -                            | -                        | -                               | -                    | -                                |
| SR Metals, Inc.                         |                              | •                        |                                 |                      |                                  |
| Royalty on mineral reservation          | -                            | -                        | -                               | -                    | _                                |
| Taganito Mining Corporation             | 1                            |                          | •                               |                      |                                  |
| Royalty on mineral reservation          | 251,764,140                  | 248,323,515              | (3,440,625)                     | 251,764,140          | _                                |
| Wellex Mining Corporation               |                              |                          |                                 |                      |                                  |
| Royalty on mineral reservation          | -                            | -                        | -                               | <del>-</del>         | -                                |
| Westernshore Nickel Corpor              | ration                       |                          |                                 |                      |                                  |
| Royalty on mineral reservation          | -                            | -                        | -                               | -                    | -                                |
| Zambales Diversified Metals             | Corporation                  |                          |                                 |                      |                                  |
| Royalty on mineral reservation          | 378,437                      | -                        | (378,437)                       | -                    | (378,437)                        |
| Subtotal Nickel                         | 841,982,284                  | 1,058,531,848            | 216,549,564                     | 835,787,524          | 191,575,305                      |
| Other metallic mining entitie           | S                            |                          |                                 |                      |                                  |
| Ore Asia Mining & Developm              | nent Corporation             |                          |                                 |                      |                                  |
| Royalty on mineral reservation          | -                            | -                        | -                               | -                    | -                                |
| Philippine Mining Developm              | ent Corporation              |                          |                                 |                      |                                  |
| Royalty on mineral reservation          | _                            | -                        | _                               | _                    | _                                |
| Subtotal Other metallic mining entities | -                            | -                        | -                               | -                    | -                                |
| Total Metallic                          | 846,185,614                  | 1,062,735,178            | 216,549,564                     | 839,990,854          | 191,575,305                      |
| Non-metallic (Basalt / Lime             | estone)                      |                          |                                 |                      |                                  |
| Concrete Aggregates Corp.               |                              |                          |                                 |                      |                                  |
| Royalty on mineral reservation          | <u>-</u>                     | -                        | <u>-</u>                        | _                    | -                                |
| Eagle Cement Corporation                |                              |                          |                                 |                      |                                  |
| Royalty on mineral reservation          | -                            | -                        | -                               | -                    | -                                |

| 2016                                      | Per Participating<br>Company | Per Government<br>Agency | Variance Pre-<br>reconciliation | Reconciled<br>Amount | Variance post-<br>reconciliation |
|---|------------------------------|--------------------------|---------------------------------|----------------------|----------------------------------|
| Holcim Mining and Develop                 | ment Corporation             |                          |                                 |                      |                                  |
| Royalty on mineral reservation            | -                            | -                        |                                 | -                    |                                  |
| Lafarge Holcim Aggregates,                | Inc.                         |                          |                                 |                      |                                  |
| Royalty on mineral reservation            | -                            | _                        |                                 | _                    |                                  |
| Republic Cement and Buildi                | ng Materials, Inc.           |                          |                                 |                      |                                  |
| Royalty on mineral reservation            | -                            | -                        |                                 |                      |                                  |
| Total Non-metallic                        | -                            | -                        |                                 | -                    |                                  |
| NCIP                                      |                              |                          |                                 |                      |                                  |
| Metallic                                  |                              |                          |                                 |                      |                                  |
| Chromite                                  |                              |                          |                                 |                      |                                  |
| Emir Mineral Resources Cor                | poration                     |                          |                                 |                      |                                  |
| Royalty for IPs                           | -                            | _                        |                                 |                      |                                  |
| Krominco, Inc.                            |                              |                          |                                 |                      |                                  |
| Royalty for IPs                           |                              | -                        |                                 |                      |                                  |
| Techiron Resources, Inc.                  |                              |                          |                                 |                      |                                  |
| Royalty for IPs                           | _                            |                          |                                 |                      |                                  |
| Subtotal Chromite                         | _                            | -                        |                                 | -                    |                                  |
| Copper / Gold / Silver / Zinc             |                              |                          |                                 |                      |                                  |
| Apex Mining Company, Inc.                 |                              |                          |                                 |                      |                                  |
| Royalty for IPs                           | -                            |                          |                                 |                      |                                  |
| Benguet Corporation - Acup                | oan                          |                          |                                 |                      |                                  |
| Royalty for IPs                           | -                            | -                        |                                 |                      |                                  |
| Carmen Copper Corporation                 | า                            |                          |                                 |                      |                                  |
| Royalty for IPs                           | _                            | -                        |                                 |                      |                                  |
| FCF Minerals Corporation                  |                              |                          |                                 |                      |                                  |
| Royalty for IPs                           | -                            | -                        |                                 |                      |                                  |
| Filminera Resources Corpor                | ation                        |                          |                                 |                      |                                  |
| Royalty for IPs                           | -                            |                          |                                 |                      |                                  |
| Greenstone Resources Corp                 | oration                      |                          |                                 |                      |                                  |
| Royalty for IPs                           | 38,504,858                   | -                        | (38,504,858                     | ) 38,504,858         |                                  |
| Lepanto Consolidated Minin                |                              |                          | (00,001,000                     | , 30,001,000         |                                  |
| Royalty for IPs                           | -<br>                        |                          |                                 |                      |                                  |
| OceanaGold (Phils.), Inc.                 | ,                            |                          |                                 |                      |                                  |
| Royalty for IPs                           | <u> </u>                     |                          |                                 |                      |                                  |
| Philex Mining Corporation                 |                              |                          |                                 |                      |                                  |
| Royalty for IPs                           |                              |                          |                                 |                      |                                  |
| Philsaga Mining Corporation               |                              |                          |                                 |                      |                                  |
| Royalty for IPs                           | -                            |                          |                                 |                      |                                  |
| Subtotal Copper / Gold /<br>Silver / Zinc | 38,504,858                   | _                        | (38,504,858                     | 38,504,858           |                                  |
| Nickel                                    |                              |                          |                                 |                      |                                  |
| AAM-Phil Natural Resources                | Exploration and Dev          | velopment Corporation    | <br>n                           |                      |                                  |
| Royalty for IPs                           |                              |                          | <u>-</u>                        |                      |                                  |
| Adnama Mining Resources I                 |                              |                          |                                 |                      |                                  |
| , which is in in the interest of          |                              |                          |                                 |                      |                                  |

| 2016                          | Per Participating<br>Company | Per Government<br>Agency | Variance Pre-<br>reconciliation | Reconciled<br>Amount | Variance post-<br>reconciliation |
|-------------------------------|------------------------------|--------------------------|---------------------------------|----------------------|----------------------------------|
| Agata Mining Ventures Inc.    |                              |                          |                                 |                      |                                  |
| Royalty for IPs               | 26,672,378                   |                          | (26,672,378)                    | _                    | (26,672,378)                     |
| BenguetCorp Nickel Mines,     |                              |                          |                                 |                      |                                  |
| Royalty for IPs               | -                            | -                        | _                               |                      | _                                |
| Berong Nickel Corp.           |                              |                          |                                 |                      |                                  |
| Royalty for IPs               | _                            |                          |                                 | _                    |                                  |
| Cagdianao Mining Corporat     | tion                         |                          |                                 |                      |                                  |
| Royalty for IPs               | _                            | _                        | =                               |                      | =                                |
| Carrascal Nickel Corporation  | n                            |                          |                                 |                      |                                  |
| Royalty for IPs               | 19,112,420                   |                          | (19,112,420)                    | _                    | (19,112,420)                     |
| Century Peak Corporation -    |                              |                          |                                 |                      |                                  |
| Royalty for IPs               | -                            | -                        | _                               | _                    | _                                |
| Century Peak Corporation -    | Esperanza                    |                          |                                 |                      |                                  |
| Royalty for IPs               |                              | -                        |                                 |                      | -                                |
| Citinickel Mines and Develo   | pment Corp.                  |                          |                                 |                      |                                  |
| Royalty for IPs               | -                            | -                        | -                               |                      | -                                |
| CTP Construction and Minir    | ng Corporation - Adlay       | V                        |                                 |                      |                                  |
| Royalty for IPs               | -                            | -                        | -                               | -                    | -                                |
| CTP Construction and Minir    | ng Corporation - Dahid       | can                      |                                 |                      |                                  |
| Royalty for IPs               | -                            | -                        | _                               | -                    | -                                |
| Eramen Minerals, Inc.         |                              |                          |                                 |                      |                                  |
| Royalty for IPs               | -                            | -                        | -                               | -                    | -                                |
| Hinatuan Mining Corporatio    | n                            |                          |                                 |                      |                                  |
| Royalty for IPs               | -                            | -                        | -                               | -                    | -                                |
| Libjo Mining Corporation      |                              |                          |                                 |                      |                                  |
| Royalty for IPs               | -                            | -                        | -                               | -                    | -                                |
| LNL Archipelago Minerals, I   | nc.                          | _                        |                                 |                      |                                  |
| Royalty for IPs               | -                            | -                        | -                               | -                    | -                                |
| Marcventures Mining and D     | evelopment Corporati         | ion                      |                                 |                      |                                  |
| Royalty for IPs               | 19,107,355                   |                          | (19,107,355)                    |                      | (19,107,355)                     |
| Oriental Synergy Mining Co    |                              |                          | (10,107,000)                    |                      | (10,107,000)                     |
| Royalty for IPs               | -                            |                          |                                 |                      |                                  |
| Oriental Vision Mining Philip | onines Corporation           |                          |                                 |                      |                                  |
| Royalty for IPs               | -                            |                          |                                 | -                    |                                  |
| Platinum Group Metals Cor     | poration)                    |                          | ,                               |                      |                                  |
| Royalty for IPs               | 32,895,898                   |                          | (32,895,898)                    | 25,147,774           |                                  |
| Rio Tuba Nickel Mining Cor    |                              |                          | (02,000,000)                    | 20,111,111           |                                  |
| Royalty for IPs               | 41,272,639                   | 13,029,935               | (28,242,704)                    | 41,272,639           |                                  |
| Sinosteel Phils. H. Y. Mining |                              | 10,020,000               | (20,242,104)                    | 41,272,000           |                                  |
| Royalty for IPs               | -                            |                          |                                 |                      |                                  |
| SR Metals, Inc.               |                              |                          |                                 |                      |                                  |
| Royalty for IPs               | 38,263,200                   |                          | (38,263,200)                    |                      | (38,263,200)                     |
| Taganito Mining Corporation   |                              |                          | (00,200,200)                    |                      | (00,200,200)                     |
| Royalty for IPs               | 50,352,828                   | 16,179,787               | (34,173,041)                    | 50,352,828           |                                  |
| Wellex Mining Corporation     | 50,502,020                   | 10,110,101               | (07,770,041)                    | 00,002,020           |                                  |
| Royalty for IPs               |                              |                          |                                 |                      |                                  |
| Westernshore Nickel Corpo     | ration                       |                          |                                 |                      |                                  |
| Royalty for IPs               | 141011                       |                          |                                 |                      |                                  |

| 2016   | Per Participating<br>Company | Per Government<br>Agency | Variance Pre-<br>reconciliation | Reconciled<br>Amount | Variance post-<br>reconciliation |
|--|------------------------------|--------------------------|---------------------------------|----------------------|----------------------------------|
| Zambales Diversified Metal                       | ls Corporation               |                          |                                 |                      |                                  |
| Royalty for IPs                                  | -                            | -                        | -                               | -                    | -                                |
| Subtotal Nickel                                  | 227,676,718                  | 29,209,722               | (198,466,996)                   | 116,773,241          | (103,155,353)                    |
| Other metallic mining entition                   | es                           |                          |                                 |                      |                                  |
| Ore Asia Mining & Develop                        | ment Corporation             |                          |                                 |                      |                                  |
| Royalty for IPs                                  | -                            | _                        | _                               | -                    | _                                |
| Philippine Mining Developn                       | nent Corporation             |                          |                                 |                      |                                  |
| Royalty for IPs                                  | -                            | -                        | -                               | -                    | -                                |
| Subtotal Other metallic mining entities          | -                            | -                        | -                               | -                    | -                                |
| Total Metallic                                   | 266,181,576                  | 29,209,722               | (236,971,854)                   | 155,278,099          | (103,155,353)                    |
| Non-metallic (Basalt / Lin                       | nestone)                     |                          |                                 |                      |                                  |
| Concrete Aggregates Corp                         |                              |                          |                                 |                      |                                  |
| Royalty for IPs                                  | -                            | -                        | -                               | -                    | _                                |
| Eagle Cement Corporation                         |                              |                          |                                 |                      |                                  |
| Royalty for IPs                                  |                              |                          |                                 |                      |                                  |
| Holcim Mining and Develop                        | oment Corporation            |                          |                                 |                      |                                  |
| Royalty for IPs                                  | -                            | -                        | -                               | -                    | -                                |
| Lafarge Holcim Aggregates                        | s, Inc.                      |                          |                                 |                      |                                  |
| Royalty for IPs                                  | -                            | _                        | _                               | -                    | -                                |
| Republic Cement and Build                        | ding Materials, Inc.         |                          |                                 |                      |                                  |
| Royalty for IPs                                  | -                            | -                        | -                               | -                    | -                                |
| Total Non-metallic                               | -                            | -                        | -                               | -                    | -                                |
| Oil and gas                                      |                              |                          |                                 |                      |                                  |
| BIR  |                              |                          |                                 |                      |                                  |
| Chevron Malampaya LLC                            |                              |                          |                                 |                      |                                  |
| Corporate income tax                             | 2,655,610,453                | 2,655,610,453            | -                               | 2,655,610,453        | -                                |
| Withholding tax - Profit remittance to principal | 1,093,504,299                | 1,093,504,299            | -                               | 1,093,504,299        | -                                |
| Subtotal   | 3,749,114,752                | 3,749,114,752            | -                               | 3,749,114,752        | -                                |
| Cosco Capital, Inc. (former                      | ly Alcorn Gold Resourc       | es Corp.)                |                                 |                      |                                  |
| Corporate income tax                             | _                            | -                        | -                               | -                    | -                                |
| Withholding tax - Profit remittance to principal | -                            | -                        | -                               | -                    | _                                |
| Subtotal   | -                            | -                        | -                               | -                    | -                                |
| Forum Energy Philippines (                       | Corp.                        |                          |                                 |                      |                                  |
| Corporate income tax                             | -                            | -                        | -                               | -                    | -                                |
| Withholding tax - Profit remittance to principal | _                            | _                        | _                               | _                    | _                                |
| Subtotal   | -                            | -                        | -                               | -                    | -                                |
| Galoc Production Company                         | у                            |                          |                                 | -                    |                                  |
| Corporate income tax                             | 63,735,701                   | 63,735,701               | -                               | 63,735,701           | -                                |
| Withholding tax - Profit remittance to principal | -                            | -                        | -                               | -                    | _                                |
| Subtotal   | 63,735,701                   | 63,735,701               | -                               | 63,735,701           | -                                |
| Nido Production Galoc                            |                              |                          | -                               |                      |                                  |
| Corporate income tax                             | 26,821,716                   | 26,821,716               | _                               | 26,821,716           | _                                |

| 2016   | Per Participating<br>Company | Per Government<br>Agency | Variance Pre-<br>reconciliation | Reconciled<br>Amount | Variance post-<br>reconciliation |
|--|------------------------------|--------------------------|---------------------------------|----------------------|----------------------------------|
| Withholding tax - Profit remittance to principal | -                            | -                        | -                               | -                    | -                                |
| Subtotal   | 26,821,716                   | 26,821,716               | -                               | 26,821,716           | -                                |
| Oriental Petroleum & Minerals                    | s Corp.                      |                          |                                 |                      |                                  |
| Corporate income tax                             | -                            | -                        | -                               | -                    | -                                |
| Withholding tax - Profit remittance to principal | -                            | -                        | -                               | -                    | -                                |
| Subtotal   | -                            |                          |                                 | -                    |                                  |
| PNOC - Exploration Corporation                   | tion                         |                          |                                 |                      |                                  |
| Corporate income tax                             | 588,802,596                  | 588,802,596              | -                               | 588,802,596          |                                  |
| Withholding tax - Profit remittance to principal | -                            | -                        | -                               | -                    | -                                |
| Subtotal   | 588,802,596                  | 588,802,596              |                                 | 588,802,596          |                                  |
| Shell Philippines Exploration                    | B.V.                         |                          |                                 |                      |                                  |
| Corporate income tax                             | 2,643,612,898                | 2,643,612,898            | -                               | 2,643,612,898        |                                  |
| Withholding tax - Profit remittance to principal | 684,982,146                  | 684,982,146              | -                               | 684,982,146          | -                                |
| Subtotal   | 3,328,595,044                | 3,328,595,044            | -                               | 3,328,595,044        | -                                |
| The Philodrill Corporation                       |                              |                          |                                 |                      |                                  |
| Corporate income tax                             | -                            | -                        | -                               | -                    | -                                |
| Withholding tax - Profit remittance to principal | -                            | -                        | -                               | -                    | -                                |
| Subtotal   | -                            | -                        | -                               | -                    | -                                |
| Total  | 7,757,069,809                | 7,757,069,809            | -                               | 7,757,069,809        | _                                |
| DOE  |                              |                          |                                 |                      |                                  |
| Chevron Malampaya LLC                            |                              |                          |                                 |                      |                                  |
| Government share from oil and gas production     | -                            | -                        | <del>-</del>                    | -                    | <del>-</del>                     |
| Cosco Capital, Inc. (formerly                    | Alcorn Gold Resourc          | es Corp.)                |                                 |                      |                                  |
| Government share from oil and gas production     | -                            | -                        | -                               | -                    | _                                |
| Forum Energy Philippines Co                      | rp.                          |                          |                                 |                      |                                  |
| Government share from oil and gas production     | -                            | -                        | -                               | -                    | _                                |
| Galoc Production Company                         |                              |                          |                                 |                      |                                  |
| Government share from oil and gas production     | 287,803,027                  | 287,803,027              | -                               | 287,803,027          | _                                |
| Nido Production Galoc                            |                              |                          |                                 |                      |                                  |
| Government share from oil and gas production     | 35,214,870                   | -                        | (35,214,870)                    | -                    | _                                |
| Oriental Petroleum & Minerals                    | s Corp.                      |                          |                                 |                      |                                  |
| Government share from oil and gas production     | -                            | -                        | -                               | -                    | -                                |
| PNOC - Exploration Corporation                   | tion                         |                          |                                 |                      |                                  |
| Government share from oil and gas production     |                              | -                        |                                 | <del>-</del>         | _                                |
| Shell Philippines Exploration                    | B.V.                         |                          |                                 |                      |                                  |
| Government share from oil and gas production     | 12,962,601,404               | 12,986,508,461           | 23,907,057                      | 12,977,721,095       |                                  |

| 2016   | Per Participating<br>Company | Per Government<br>Agency | Variance Pre-<br>reconciliation | Reconciled<br>Amount | Variance post-<br>reconciliation |
|--|------------------------------|--------------------------|---------------------------------|----------------------|----------------------------------|
| The Philodrill Corporation                   |                              |                          |                                 |                      |                                  |
| Government share from oil and gas production | -                            | 16,153,700               | 16,153,700                      | -                    | 16,153,700                       |
| Total  | 13,285,619,301               | 13,290,465,188           | 4,845,887                       | 13,265,524,122       | 16,153,700                       |

Refer to Annex AC for the detailed reconciliation results per participating company.

Table 133 covers the unilateral disclosures of government agencies for the non-participating companies.

Table 133. Summary of revenue streams and other taxes and funds per non-participating company and per agency

Revenue streams and other taxes

| 2015       |  | per agency amount |
|------------|--|-------------------|
| Metallic   |  |                   |
| Adnama Mir | ning Resources Incorporated                      |                   |
| BIR        |  |                   |
|            | Corporate income tax                             | -                 |
|            | Excise tax on minerals                           | -                 |
|            | Withholding tax - Foreign shareholder dividends  | -                 |
|            | Withholding tax - Royalties to claim owners      | -                 |
|            | Subtotal   | -                 |
| BOC        |  |                   |
|            | Customs duties                                   | -                 |
|            | VAT on imported materials and equipment          | 949,456           |
|            | Subtotal   | 949,456           |
| LGU        |  |                   |
|            | Local business tax                               | 2,129             |
|            | Real property tax - Basic                        | 41,874            |
|            | Real property tax - Special Education Fund (SEF) | 41,874            |
|            | Subtotal   | 85,877            |
| MGB        |  |                   |
|            | Royalty on mineral reservation                   | 44,425,165        |
| NCIP       |  |                   |
|            | Royalty for IPs                                  | -                 |
| Total      |  | 45,460,498        |
| Benguet Co | rporation - Acupan                               |                   |
| BIR        |  |                   |
|            | Corporate income tax                             | -                 |
|            | Excise tax on minerals                           | -                 |
|            | Withholding tax - Foreign shareholder dividends  | -                 |
|            | Withholding tax - Royalties to claim owners      | -                 |
|            | Subtotal   | -                 |
| BOC        |  |                   |
|            | Customs duties                                   | -                 |
|            | VAT on imported materials and equipment          | -                 |
|            | Subtotal   | -                 |

| 2015        |  | per agency amount |
|-------------|--|-------------------|
| LGU         |  |                   |
|             | Local business tax                               |                   |
|             | Real property tax - Basic                        | _                 |
|             | Real property tax - Special Education Fund (SEF) | - 1               |
|             | Subtotal   |                   |
| MGB         | Gustotu  |                   |
| IVIGE       | Royalty on mineral reservation                   |                   |
| NCIP        | Hoyalty of Hilliotal reservation                 |                   |
| IVOII       | Royalty for IPs                                  | -1                |
| Total       | Hoyalty for it s                                 |                   |
|             | dining Corn                                      |                   |
| Cambayas N  | willing Corp.                                    |                   |
| DIN         | Coverage in come toy                             |                   |
|             | Corporate income tax                             |                   |
|             | Excise tax on minerals                           | -                 |
|             | Withholding tax - Foreign shareholder dividends  | -                 |
|             | Withholding tax - Royalties to claim owners      | -                 |
|             | Subtotal   | -                 |
| BOC         |  |                   |
|             | Customs duties                                   | -                 |
|             | VAT on imported materials and equipment          | -                 |
|             | Subtotal   | <u>-</u>          |
| LGU         |  |                   |
|             | Local business tax                               | 3,376,255         |
|             | Real property tax - Basic                        | -                 |
|             | Real property tax - Special Education Fund (SEF) | -                 |
|             | Subtotal   | 3,376,255         |
| MGB         |  |                   |
|             | Royalty on mineral reservation                   | -                 |
| NCIP        |  |                   |
|             | Royalty for IPs                                  | -                 |
| Total       |  | 3,376,255         |
| Century Pea | k Corporation - Casiguran                        |                   |
| BIR         |  |                   |
|             | Corporate income tax                             | -                 |
|             | Excise tax on minerals                           | -                 |
|             | Withholding tax - Foreign shareholder dividends  | -                 |
|             | Withholding tax - Royalties to claim owners      | -                 |
|             | Subtotal   | -                 |
| BOC         |  |                   |
|             | Customs duties                                   | -                 |
|             | VAT on imported materials and equipment          | -                 |
|             | Subtotal   | _                 |
| LGU         |  |                   |
|             | Local business tax                               |                   |
|             | Real property tax - Basic                        |                   |
|             | Real property tax - Special Education Fund (SEF) |                   |
|             | Subtotal   |                   |
|             | Subtotal   | •                 |

| 2015         |  | per agency amount |
|--------------|--|-------------------|
| MGB          |  |                   |
|              | Royalty on mineral reservation                   | -                 |
| NCIP         |  |                   |
|              | Royalty for IPs                                  | -                 |
| Total        |  | -                 |
| Century Pea  | ık Corporation - Esperanza                       |                   |
| BIR          | · · · · · · · · · · · · · · · · · · ·            |                   |
|              | Corporate income tax                             | -                 |
|              | Excise tax on minerals                           | _                 |
|              | Withholding tax - Foreign shareholder dividends  | _                 |
|              | Withholding tax - Royalties to claim owners      | _                 |
|              | Subtotal   |                   |
| BOC          | Custotal   |                   |
|              | Customs duties                                   |                   |
|              | VAT on imported materials and equipment          |                   |
|              | Subtotal   | -                 |
| LCII         | Subtotal   | <u>-</u>          |
| LGU          | Landlesetana                                     |                   |
|              | Local business tax                               | -                 |
|              | Real property tax - Basic                        | -                 |
|              | Real property tax - Special Education Fund (SEF) | -                 |
|              | Subtotal   | -                 |
| MGB          |  |                   |
|              | Royalty on mineral reservation                   | 8,553,503         |
| NCIP         |  |                   |
|              | Royalty for IPs                                  | -                 |
| Total        |  | 8,553,503         |
| Citinickel M | ines and Development Corp.                       |                   |
| BIR          |  |                   |
|              | Corporate income tax                             | -                 |
|              | Excise tax on minerals                           | -                 |
|              | Withholding tax - Foreign shareholder dividends  | -                 |
|              | Withholding tax - Royalties to claim owners      | -                 |
|              | Subtotal   | -                 |
| BOC          |  |                   |
|              | Customs duties                                   | -                 |
|              | VAT on imported materials and equipment          | -                 |
|              | Subtotal   | -                 |
| LGU          |  |                   |
|              | Local business tax                               | -                 |
|              | Real property tax - Basic                        | 421,769           |
|              | Real property tax - Special Education Fund (SEF) | 421,769           |
|              | Subtotal   | 843,538           |
| MGB          |  | 2.13,000          |
| .,,,,,,      | Royalty on mineral reservation                   |                   |
| NCIP         | Hoyalty of Hilliotal reservation                 |                   |
| NOII-        | Royalty for IDs                                  |                   |
| Total        | Royalty for IPs                                  | 040.500           |
| Total        |  | 843,538           |

| 2015        |  | per agency amount |
|-------------|--|-------------------|
| CTP Constru | iction and Mining Corporation - Adlay                      |                   |
| BIR         |  |                   |
|             | Corporate income tax                                       | -                 |
|             | Excise tax on minerals                                     | -                 |
|             | Withholding tax - Foreign shareholder dividends            | -                 |
|             | Withholding tax - Royalties to claim owners                | -                 |
|             | Subtotal   | -                 |
| BOC         |  |                   |
|             | Customs duties   | -                 |
|             | VAT on imported materials and equipment                    | -                 |
|             | Subtotal   | -                 |
| LGU         |  |                   |
|             | Local business tax   | 8,000,000         |
|             | Real property tax - Basic                                  | 118,255           |
|             | Real property tax - Special Education Fund (SEF)           | 118,255           |
|             | Subtotal   | 8,236,510         |
| MGB         |  | , ,               |
|             | Royalty on mineral reservation                             |                   |
| NCIP        | ,,   |                   |
|             | Royalty for IPs  |                   |
| Total       | ,,   | 8,236,510         |
|             | action and Mining Corporation - Dahican                    | 3,233,313         |
| BIR         |  |                   |
|             | Corporate income tax                                       | -                 |
|             | Excise tax on minerals                                     | -                 |
|             | Withholding tax - Foreign shareholder dividends            |                   |
|             | Withholding tax - Royalties to claim owners                |                   |
|             | Subtotal   | _                 |
| BOC         | Gustatu  |                   |
|             | Customs duties   |                   |
|             | VAT on imported materials and equipment                    |                   |
|             | Subtotal   |                   |
| LGU         | Gubiotai   |                   |
| Lao         | Local business tax   |                   |
|             | Real property tax - Basic                                  |                   |
|             |  |                   |
|             | Real property tax - Special Education Fund (SEF)  Subtotal |                   |
| MGB         | Subtotal   |                   |
| IVIGB       | Doyalty on minaral vacamentian                             |                   |
| NOID        | Royalty on mineral reservation                             |                   |
| NCIP        | Develty for IDe  |                   |
| Total       | Royalty for IPs  | -                 |
| Total       |  | -                 |
| Eramen Mine | erals, Inc.  |                   |
| BIR         |  |                   |
|             | Corporate income tax                                       | -                 |
|             | Excise tax on minerals                                     | -                 |

| 2015          |  | per agency amount |
|---------------|--|-------------------|
|               | Withholding tax - Foreign shareholder dividends  | -                 |
|               | Withholding tax - Royalties to claim owners      | -                 |
|               | Subtotal   | -                 |
| BOC           |  |                   |
|               | Customs duties                                   | -                 |
|               | VAT on imported materials and equipment          | -                 |
|               | Subtotal   | -                 |
| LGU           |  |                   |
|               | Local business tax                               | -                 |
|               | Real property tax - Basic                        | -                 |
|               | Real property tax - Special Education Fund (SEF) | -                 |
|               | Subtotal   | -                 |
| MGB           |  |                   |
|               | Royalty on mineral reservation                   | -                 |
| NCIP          |  |                   |
|               | Royalty for IPs                                  | -                 |
| Total         |  | -                 |
| Ore Asia Mini | ing & Development Corporation                    |                   |
| BIR           |  |                   |
|               | Corporate income tax                             | 1,285,397         |
|               | Excise tax on minerals                           | 4,646,434         |
|               | Withholding tax - Foreign shareholder dividends  | -                 |
|               | Withholding tax - Royalties to claim owners      | -                 |
|               | Subtotal   | 5,931,831         |
| BOC           |  |                   |
|               | Customs duties                                   | 547,073           |
|               | VAT on imported materials and equipment          | 3,581,902         |
|               | Subtotal   | 4,128,975         |
| LGU           |  |                   |
|               | Local business tax                               | -                 |
|               | Real property tax - Basic                        | -                 |
|               | Real property tax - Special Education Fund (SEF) | -                 |
|               | Subtotal   | -                 |
| MGB           |  |                   |
|               | Royalty on mineral reservation                   | -                 |
| NCIP          |  |                   |
|               | Royalty for IPs                                  | -                 |
| Total         |  | 10,060,806        |
|               | ergy Mining Corporation                          |                   |
| BIR           |  |                   |
|               | Corporate income tax                             | -                 |
|               | Excise tax on minerals                           | -                 |
|               | Withholding tax - Foreign shareholder dividends  | -                 |
|               | Withholding tax - Royalties to claim owners      | -                 |
|               | Subtotal   | -                 |
|               |  |                   |

| 2015          |   | per agency amount |
|---------------|---|-------------------|
| вос           |   |                   |
|               | Customs duties  | -                 |
|               | VAT on imported materials and equipment                                     | -                 |
|               | Subtotal  | -                 |
| LGU           |   |                   |
|               | Local business tax  | 1,000,000         |
|               | Real property tax - Basic   | -                 |
|               | Real property tax - Special Education Fund (SEF)                            | -                 |
|               | Subtotal  | 1,000,000         |
| MGB           |   |                   |
|               | Royalty on mineral reservation  | -                 |
| NCIP          |   |                   |
|               | Royalty for IPs   | -                 |
| Total         |   | 1,000,000         |
| Oriental Visi | on Mining Philippines Corporation   |                   |
| BIR           |   |                   |
|               | Corporate income tax  | -                 |
|               | Excise tax on minerals  | -                 |
|               | Withholding tax - Foreign shareholder dividends                             | -                 |
|               | Withholding tax - Royalties to claim owners                                 | -                 |
|               | Subtotal  | -                 |
| BOC           |   |                   |
|               | Customs duties  | -                 |
|               | VAT on imported materials and equipment                                     | -                 |
| 1.011         | Subtotal  | -                 |
| LGU           | Local business toy  |                   |
|               | Local business tax  |                   |
|               | Real property tax - Basic  Real property tax - Special Education Fund (SEF) | -                 |
|               | Subtotal  |                   |
| MGB           | Subtotal  |                   |
| INGB          | Royalty on mineral reservation  |                   |
| NCIP          | Tioyally of thiniour tood validit   |                   |
| 11011         | Royalty for IPs   |                   |
| Total         | Tioyally for it o   | -                 |
|               | lining Development Corporation  |                   |
| BIR           |   |                   |
|               | Corporate income tax  | 15,748,272        |
|               | Excise tax on minerals  | -                 |
|               | Withholding tax - Foreign shareholder dividends                             | -                 |
|               | Withholding tax - Royalties to claim owners                                 | -                 |
|               | Subtotal  | 15,748,272        |
| BOC           |   |                   |
|               | Customs duties  | -                 |
|               | VAT on imported materials and equipment                                     | -                 |
|               | Subtotal  | -                 |
|               |   |                   |

| 2015         |  | per agency amount |
|--------------|--|-------------------|
| LGU          |  |                   |
|              | Local business tax   | -                 |
|              | Real property tax - Basic                                  | -                 |
|              | Real property tax - Special Education Fund (SEF)           | -                 |
|              | Subtotal   | -                 |
| MGB          |  |                   |
|              | Royalty on mineral reservation                             | -                 |
| NCIP         |  |                   |
|              | Royalty for IPs  | -                 |
| Total        |  | 15,748,272        |
| Techiron Res | sources, Inc.  |                   |
| BIR          | ,  |                   |
|              | Corporate income tax                                       |                   |
|              | Excise tax on minerals                                     | _                 |
|              | Withholding tax - Foreign shareholder dividends            |                   |
|              | Withholding tax - Royalties to claim owners                | -                 |
|              | Subtotal   |                   |
| BOC          |  |                   |
|              | Customs duties   |                   |
|              | VAT on imported materials and equipment                    |                   |
|              | Subtotal   |                   |
| LGU          | Subtotal   |                   |
| LGO          | Local business tax   |                   |
|              |  |                   |
|              | Real property tax - Basic                                  |                   |
|              | Real property tax - Special Education Fund (SEF)  Subtotal |                   |
| MGB          | Subtotal   |                   |
| IVIGE        | Develop mineral reconstition                               |                   |
| NOID         | Royalty on mineral reservation                             |                   |
| NCIP         | De alle fee ID.  |                   |
| Tabel        | Royalty for IPs  | -                 |
| Total        | • "  | -                 |
|              | ng Corporation   |                   |
| BIR          |  |                   |
|              | Corporate income tax                                       | -                 |
|              | Excise tax on minerals                                     | -                 |
|              | Withholding tax - Foreign shareholder dividends            | -                 |
|              | Withholding tax - Royalties to claim owners                | -                 |
|              | Subtotal   | -                 |
| BOC          |  |                   |
|              | Customs duties   | -                 |
|              | VAT on imported materials and equipment                    | -                 |
|              | Subtotal   | -                 |
| LGU          |  |                   |
|              | Local business tax   | 2,642,316         |
|              | Real property tax - Basic                                  |                   |
|              | Real property tax - Special Education Fund (SEF)           |                   |
|              | Subtotal   | 2,642,316         |

| 2015           |   | per agency amount |
|----------------|---|-------------------|
| MGB            |   |                   |
|                | Royalty on mineral reservation                    | -                 |
| NCIP           |   |                   |
|                | Royalty for IPs                                   | -                 |
| Total          |   | 2,642,316         |
| Westernshore N | ickel Corporation                                 |                   |
| BIR            |   |                   |
|                | Corporate income tax                              | -                 |
|                | Excise tax on minerals                            | -                 |
|                | Withholding tax - Foreign shareholder dividends   | -                 |
|                | Withholding tax - Royalties to claim owners       | -                 |
| D00            | Subtotal  | -                 |
| BOC            | Outline define                                    |                   |
|                | Customs duties                                    |                   |
|                | VAT on imported materials and equipment  Subtotal | -                 |
| LGU            | Subtotal  | <u> </u>          |
| LGO            | Local business tax                                |                   |
|                | Real property tax - Basic                         |                   |
|                | Real property tax - Special Education Fund (SEF)  | -                 |
|                | Subtotal  | -                 |
| MGB            |   |                   |
|                | Royalty on mineral reservation                    | -                 |
| NCIP           |   |                   |
|                | Royalty for IPs                                   | -                 |
| Total          |   | -                 |
| Total Metallic |   | 95,921,698        |
| Non-metallic   |   |                   |
| Eagle Cement C | Corporation                                       |                   |
| BIR            |   |                   |
|                | Corporate income tax                              | -                 |
|                | Excise tax on minerals                            | -                 |
|                | Withholding tax - Foreign shareholder dividends   | -                 |
|                | Withholding tax - Royalties to claim owners       | -                 |
|                | Subtotal  | -                 |
| BOC            |   |                   |
|                | Customs duties                                    | -                 |
|                | VAT on imported materials and equipment           | -                 |
| LCU            | SUBTOTAL  | -                 |
| LGU            | Local business tax                                |                   |
|                | Real property tax - Basic                         |                   |
|                | Real property tax - Special Education Fund (SEF)  |                   |
|                | Subtotal  |                   |
| MGB            |   |                   |
|                | Royalty on mineral reservation                    | -                 |
|                | Hoyarty of Himoral 10301 valion                   |                   |

| No   | 2015               |  | per agency amount |
|--|--------------------|--|-------------------|
| Total         0           Total Non-metallic         0           Oil and gas         Cosco Capital, Inc. (formerly Alcorn Gold Resources Corp.)           BIR         Corporate income tax         -           Withholding tax - Profit remittance to principal         -           Subtotal         -           DOE         Government share from oil and gas production         -           Total         -         -           Forum Energy Philippines Corp.         BIR         -           BIR         Corporate income tax         -           Withholding tax - Profit remittance to principal         -           Subtotal         -           DOE         Government share from oil and gas production         104,048           Oriental Petroleum & Minerals Corp.         -           BIR         -         -           Corporate income tax         -           Withholding tax - Profit remittance to principal         -           Subtotal         -           DOE         -           Government share from oil and gas production         -           Total         Corporate income tax         -           Withholding tax - Profit remittance to principal         -           BIR         - </td <td>NCIP</td> <td></td> <td></td>  | NCIP               |  |                   |
| Total         0           Total Non-metallic         0           Oil and gas         Cosco Capital, Inc. (formerly Alcorn Gold Resources Corp.)           BIR         Corporate income tax         -           Withholding tax - Profit remittance to principal         -           Subtotal         -           DOE         Government share from oil and gas production         -           Total         -         -           Forum Energy Philippines Corp.         BIR         -           BIR         Corporate income tax         -           Withholding tax - Profit remittance to principal         -           Subtotal         -           DOE         Government share from oil and gas production         104,048           Oriental Petroleum & Minerals Corp.         -           BIR         -         -           Corporate income tax         -           Withholding tax - Profit remittance to principal         -           Subtotal         -           DOE         -           Government share from oil and gas production         -           Total         Corporate income tax         -           Withholding tax - Profit remittance to principal         -           BIR         - </td <td></td> <td>Royalty for IPs</td> <td>-</td>  |                    | Royalty for IPs                              | -                 |
| Cosco Capital, Inc. (formerly Alcorn Gold Resources Corp.)  BIR  Corporate income tax  Withholding tax - Profit remittance to principal  Corporate income tax  Government share from oil and gas production  Total  Corporate income tax  Withholding tax - Profit remittance to principal  Corporate income tax  Withholding tax - Profit remittance to principal  Corporate income tax  Withholding tax - Profit remittance to principal  Corporate income tax  Oriental Petroleum & Minerals Corp.  BIR  Corporate income tax  Corporate income tax  Withholding tax - Profit remittance to principal  Corporate income tax  Withholding tax - Profit remittance to principal  Corporate income tax  Withholding tax - Profit remittance to principal  Corporate income tax  Withholding tax - Profit remittance to principal  Corporate income tax  Withholding tax - Profit remittance to principal  Corporate income tax  Corpor | Total              |  | -                 |
| BIR  Corporate income tax  DOE  Government share from oil and gas production  Total  Corporate income tax  Withholding tax - Profit remittance to principal  Corporate income tax  Withholding tax - Profit remittance to principal  Corporate income tax  Withholding tax - Profit remittance to principal  Corporate income tax  Withholding tax - Profit remittance to principal  Corporate income tax  Oriental Petroleum & Minerals Corp.  BIR  Corporate income tax  Oriental Petroleum & Minerals Corp.  BIR  Corporate income tax  Oriental Petroleum & Minerals Corp.  BIR  Corporate income tax  Oriental Petroleum & Minerals Corp.  BIR  Corporate income tax  Withholding tax - Profit remittance to principal  Subtotal  Corporate income tax  Withholding tax - Profit remittance to principal  DOE  Government share from oil and gas production  Total  Corporate income tax  Withholding tax - Profit remittance to principal  Corporate income tax  Awithholding tax - Profit remittance to principal  Corporate income tax  Quithholding tax - Profit remittance to principal  Corporate income tax  Quithholding tax - Profit remittance to principal  Corporate income tax  Autholding tax - Profit remittance to principal  Corporate income tax  DOE  Corporate income tax  Co | Total Non-metalli  |  | -                 |
| BIR  Corporate income tax  DOE  Government share from oil and gas production  Total  Corporate income tax  Withholding tax - Profit remittance to principal  Corporate income tax  Withholding tax - Profit remittance to principal  Corporate income tax  Withholding tax - Profit remittance to principal  Corporate income tax  Withholding tax - Profit remittance to principal  Corporate income tax  Oriental Petroleum & Minerals Corp.  BIR  Corporate income tax  Oriental Petroleum & Minerals Corp.  BIR  Corporate income tax  Oriental Petroleum & Minerals Corp.  BIR  Corporate income tax  Oriental Petroleum & Minerals Corp.  BIR  Corporate income tax  Withholding tax - Profit remittance to principal  Subtotal  Corporate income tax  Withholding tax - Profit remittance to principal  DOE  Government share from oil and gas production  Total  Corporate income tax  Withholding tax - Profit remittance to principal  Corporate income tax  Awithholding tax - Profit remittance to principal  Corporate income tax  Quithholding tax - Profit remittance to principal  Corporate income tax  Quithholding tax - Profit remittance to principal  Corporate income tax  Autholding tax - Profit remittance to principal  Corporate income tax  DOE  Corporate income tax  Co | Oil and gas        |  |                   |
| BIR Corporate income tax     Withholding tax - Profit remittance to principal Subtotal  Corporate income tax  Government share from oil and gas production  Forum Energy Philippines Corp.  BIR Corporate income tax  Withholding tax - Profit remittance to principal Subtotal  Corporate income tax  Oriental Petroleum & Minerals Corp.  BIR Corporate income tax  Oriental Petroleum & Minerals Corp.  BIR Corporate income tax  Oriental Petroleum & Minerals Corp.  BIR Corporate income tax  Indicate Petroleum & Minerals Corp.  BIR Corporate income tax  Oriental Petroleum & Minerals Corp.  BIR Corporate income tax  Oriental Petroleum & Minerals Corp.  BIR Corporate income tax  Oriental Petroleum & Minerals Corp.  BIR Corporate income tax  Oriental Petroleum & Oriental Corporate income tax  Oriental Corporate income tax  Oriental Corporation  DOE  Government share from oil and gas production  Total  Corporate income tax  Oriental Oriental Corporation  DOE  Corporate income tax  Oriental Corporate income tax  Oriental Oriental Corporate inco | _                  | c. (formerly Alcorn Gold Resources Corp.)    |                   |
| Withholding tax - Profit remittance to principal  Subtotal  Corporate income tax  Government share from oil and gas production  Corporate income tax  Withholding tax - Profit remittance to principal  Corporate income tax  Subtotal  Corporate income tax  Government share from oil and gas production  DOE  Government share from oil and gas production  104,048  Total  Corporate income tax  Vithholding tax - Profit remittance to principal  Corporate income tax  Vithholding tax - Profit remittance to principal  Corporate income tax  Subtotal  Corporate income tax  Corporate income tax  Authority of the minimal of the principal  Corporate income tax  Corporate income tax  Authority of the minimal of the principal  Corporate income tax  Corporate income tax  Corporate income tax  Authority of the principal  Corporate income tax  Adnama Mining Resources Incorporated  BIR  Corporate income tax  Corp |                    |  |                   |
| Withholding tax - Profit remittance to principal  Subtotal  Corporate income tax  Government share from oil and gas production  Corporate income tax  Withholding tax - Profit remittance to principal  Corporate income tax  Subtotal  Corporate income tax  Government share from oil and gas production  DOE  Government share from oil and gas production  104,048  Total  Corporate income tax  Vithholding tax - Profit remittance to principal  Corporate income tax  Vithholding tax - Profit remittance to principal  Corporate income tax  Subtotal  Corporate income tax  Corporate income tax  Authority of the minimal of the principal  Corporate income tax  Corporate income tax  Authority of the minimal of the principal  Corporate income tax  Corporate income tax  Corporate income tax  Authority of the principal  Corporate income tax  Adnama Mining Resources Incorporated  BIR  Corporate income tax  Corp |                    | Corporate income tax                         | -                 |
| Subtotal  Government share from oil and gas production  Forum Energy Philippines Corp.  BIR  Corporate income tax  Withholding tax - Profit remittance to principal  Government share from oil and gas production  Total  Government share from oil and gas production  Total  Corporate income tax  Oriental Petroleum & Minerals Corp.  BIR  Corporate income tax  Withholding tax - Profit remittance to principal  Oriental Petroleum & Minerals Corp.  BIR  Corporate income tax  Withholding tax - Profit remittance to principal  Government share from oil and gas production  Total  Corporate income tax  Withholding tax - Profit remittance to principal  Corporate income tax  Government share from oil and gas production  Total  The Philodrill Corporation  BIR  Corporate income tax  Withholding tax - Profit remittance to principal  Government share from oil and gas production  Total  Corporate income tax  Withholding tax - Profit remittance to principal  Coples  Government share from oil and gas production  DOE  Government share from oil and gas production  20,606,307  Total  Corporate income tax  20,710,365  2016  Per agency amount  Metallic  Adnama Mining Resources Incorporated  BIR  Corporate income tax  Corporate income tax  Adnama Mining Resources Incorporated  BIR  Corporate income tax  Accorporate income tax  Accorp |                    | ·  | -                 |
| Government share from oil and gas production  Total  Forum Energy Philippines Corp.  BIR  Corporate income tax  Withholding tax - Profit remittance to principal Subtotal  Corporate income tax  DOE  Government share from oil and gas production  Total  Corporate income tax  Vithholding tax - Profit remittance to principal Subtotal  Oriental Petroleum & Minerals Corp.  BIR  Corporate income tax  Withholding tax - Profit remittance to principal Subtotal  DOE  Government share from oil and gas production  Total  Corporate income tax  Total  Corporate income tax  Withholding tax - Profit remittance to principal  DOE  Government share from oil and gas production  Total  Corporate income tax  Withholding tax - Profit remittance to principal  Corporate income tax  Withholding tax - Profit remittance to principal  Corporate income tax  Augusta - Profit remittance to principal  Corporate income tax  DOE  Government share from oil and gas production  Total  Corporate income tax  DOE  Government share from oil and gas production  Total DOE  Government share from oil and gas production  DOE  Government share from oil and gas production  Total DOE  Government share from oil and gas production  Corporate income tax  DOE  Corporate income tax  Corporate income tax  Adnama Mining Resources Incorporated  BIR  Corporate income tax  Adnama Mining Resources Incorporated  BIR  Corporate income tax  Excise tax on minerals  Withholding tax - Foreign shareholder dividends  |                    |  | -                 |
| Forum Energy Philippines Corp.   | DOE                |  |                   |
| Forum Energy Philippines Corp.   |                    | Government share from oil and gas production | -                 |
| BIR  Corporate income tax  Withholding tax - Profit remittance to principal  Subtotal  OCI  Government share from oil and gas production  Total  Corporate income tax  Corporate income tax  Withholding tax - Profit remittance to principal  Subtotal  OCI  Corporate income tax  Withholding tax - Profit remittance to principal  Subtotal  OCI  Government share from oil and gas production  Total  Corporate income tax  Total  Corporate income tax  Withholding tax - Profit remittance to principal  Corporate income tax  Withholding tax - Profit remittance to principal  Corporate income tax  Withholding tax - Profit remittance to principal  Corporate income tax  Corporate income tax  Augusta - Subtotal  DOE  Government share from oil and gas production  Corporate income tax  DOE  Government share from oil and gas production  Corporate income tax  DOE  Government share from oil and gas production  Corporate income tax  Augusta - Subtotal  Corporate income tax  Augusta - Subtotal  Corporate income tax  Corporate income tax  Adnama Mining Resources Incorporated  BIR  Corporate income tax  Adnama Mining Resources Incorporated  BIR  Corporate income tax  Excise tax on minerals  Withholding tax - Foreign shareholder dividends  | Total              |  | -                 |
| BIR  Corporate income tax  Withholding tax - Profit remittance to principal  Subtotal  OCI  Government share from oil and gas production  Total  Corporate income tax  Corporate income tax  Withholding tax - Profit remittance to principal  Subtotal  OCI  Corporate income tax  Withholding tax - Profit remittance to principal  Subtotal  OCI  Government share from oil and gas production  Total  Corporate income tax  Total  Corporate income tax  Withholding tax - Profit remittance to principal  Corporate income tax  Withholding tax - Profit remittance to principal  Corporate income tax  Withholding tax - Profit remittance to principal  Corporate income tax  Corporate income tax  Augusta - Subtotal  DOE  Government share from oil and gas production  Corporate income tax  DOE  Government share from oil and gas production  Corporate income tax  DOE  Government share from oil and gas production  Corporate income tax  Augusta - Subtotal  Corporate income tax  Augusta - Subtotal  Corporate income tax  Corporate income tax  Adnama Mining Resources Incorporated  BIR  Corporate income tax  Adnama Mining Resources Incorporated  BIR  Corporate income tax  Excise tax on minerals  Withholding tax - Foreign shareholder dividends  |                    | ilippines Corp.                              |                   |
| Corporate income tax   |                    |  |                   |
| Withholding tax - Profit remittance to principal   |                    | Corporate income tax                         | _                 |
| DOE  |                    | · · · · · · · · · · · · · · · · · · ·        | _                 |
| Government share from oil and gas production 104,048 Total 104,048 Oriental Petroleum & Minerals Corp.  BIR  Corporate income tax - Withholding tax - Profit remittance to principal - Subtotal -  Government share from oil and gas production -  Total - The Philodrill Corporation  BIR  Corporate income tax - Withholding tax - Profit remittance to principal - The Philodrill Corporation  BIR  Corporate income tax - Withholding tax - Profit remittance to principal - Subtotal -  Government share from oil and gas production -  Total - Subtotal -  Corporate income tax - Withholding tax - Profit remittance to principal - Subtotal -  DOE  Government share from oil and gas production 20,606,307  Total Oil and gas - Z0,710,355  2016 - Per agency amount Metallic  Adnama Mining Resources Incorporated  BIR  Corporate income tax - Excise tax on minerals - Withholding tax - Foreign shareholder dividends - Withholding tax - Royalties to claim owners -   |                    |  |                   |
| Government share from oil and gas production 104,048  Total 104,048  Oriental Petroleum & Minerals Corp.  BIR  Corporate income tax - Withholding tax - Profit remittance to principal - Subtotal - Subtotal - Corporate income tax - Total Corporate income tax - Total Corporate income tax - Withholding tax - Profit remittance to principal - Total - Corporate income tax - Withholding tax - Profit remittance to principal - Withholding tax - Profit remittance to principal - Subtotal - DOE - Withholding tax - Profit remittance to principal - Subtotal - Corporate income tax - Withholding tax - Profit remittance to principal - Corporate income tax - Cotal  | DOF                |  |                   |
| Total         104,048           Oriental Petroleum & Minerals Corp.           BIR           Corporate income tax         -           Withholding tax - Profit remittance to principal         -           Subtotal         -           DOE         Government share from oil and gas production         -           Total         -           The Philodrill Corporation         -           BIR         Corporate income tax         -           Withholding tax - Profit remittance to principal         -           Subtotal         -           DOE         -           Government share from oil and gas production         20,606,307           Total         20,606,307           Total Oil and gas         20,710,355           2016         per agency amount           Metallic         Adnama Mining Resources Incorporated           BIR         Corporate income tax         -           Accise tax on minerals         -           Withholding tax - Foreign shareholder dividends         -           Withholding tax - Royalties to claim owners         -   |                    | Government share from oil and gas production | 104 048           |
| Oriental Petroleum & Minerals Corp.  BIR  Corporate income tax  Withholding tax - Profit remittance to principal  Subtotal  OOE  Government share from oil and gas production  Total  Corporate income tax  Withholding tax - Profit remittance to principal  Withholding tax - Profit remittance to principal  Corporate income tax  Withholding tax - Profit remittance to principal  Subtotal  OOE  Government share from oil and gas production  20,606,307  Total  Government share from oil and gas production  20,606,307  Total Oil and gas  20,710,355  Corporate income tax  Adnama Mining Resources Incorporated  BIR  Corporate income tax  - Excise tax on minerals  Withholding tax - Foreign shareholder dividends  Withholding tax - Royalties to claim owners  - Withholding tax - Royalties to claim owners  | Total              | Government entare from on and gas production | <u>·</u>          |
| BIR  Corporate income tax  Withholding tax - Profit remittance to principal  Subtotal  OOE  Government share from oil and gas production  Total  Corporate income tax  Withholding tax - Profit remittance to principal  Withholding tax - Profit remittance to principal  Subtotal  Corporate income tax  Withholding tax - Profit remittance to principal  Subtotal  OOE  Government share from oil and gas production  Total  Government share from oil and gas production  20,606,307  Total Oil and gas  20,606,307  Total Oil and gas  Corporate income tax  Adnama Mining Resources Incorporated  BIR  Corporate income tax  Excise tax on minerals  Withholding tax - Foreign shareholder dividends  Withholding tax - Royalties to claim owners  Withholding tax - Royalties to claim owners  |                    | m & Minerals Corp.                           | 104,040           |
| Corporate income tax Withholding tax - Profit remittance to principal Subtotal  Covernment share from oil and gas production  Total  Corporate income tax  Withholding tax - Profit remittance to principal  Corporate income tax  Withholding tax - Profit remittance to principal  Subtotal  Covernment share from oil and gas production  Covernment  |                    | in a minoralo corp.                          |                   |
| Subtotal - Subtotal -  Subtotal -  Government share from oil and gas production -  Total - The Philodrill Corporation  BIR  Corporate income tax - Withholding tax - Profit remittance to principal - Subtotal - Subtotal -  Government share from oil and gas production -  Total Government share from oil and gas production 20,606,307  Total Government share from oil and gas production 20,606,307  Total 20,606,307  Total Oil and gas 20,710,355  2016 per agency amount  Metallic  Adnama Mining Resources Incorporated  BIR  Corporate income tax - Excise tax on minerals - Withholding tax - Foreign shareholder dividends - Withholding tax - Royalties to claim owners -  | 5.1.1              | Corporate income tax                         |                   |
| Subtotal -  DOE  Government share from oil and gas production -  Total -  The Philodrill Corporation  BIR  Corporate income tax -  Withholding tax - Profit remittance to principal -  Subtotal -  Government share from oil and gas production 20,606,307  Total Government share from oil and gas production 20,606,307  Total 1 20,606,307  Total Oil and gas 20,710,355  2016 per agency amount Metallic  Adnama Mining Resources Incorporated  BIR  Corporate income tax -  Excise tax on minerals -  Withholding tax - Foreign shareholder dividends -  Withholding tax - Royalties to claim owners -  |                    | ·  |                   |
| Government share from oil and gas production  Total - The Philodrill Corporation  BIR  Corporate income tax - Withholding tax - Profit remittance to principal - Subtotal - Subtotal - Total Government share from oil and gas production 20,606,307  Total Government share from oil and gas production 20,606,307  Total Oil and gas 20,710,355  2016 per agency amount Metallic  Adnama Mining Resources Incorporated  BIR  Corporate income tax - Excise tax on minerals - Excise tax on minerals - Withholding tax - Foreign shareholder dividends - Withholding tax - Royalties to claim owners - Subtotal - |                    | <u> </u>                                     |                   |
| Government share from oil and gas production  Total  The Philodrill Corporation  BIR  Corporate income tax - Withholding tax - Profit remittance to principal - Subtotal - Government share from oil and gas production  Government share from oil and gas production  Total 20,606,307  Total Oil and gas 20,710,355  2016  per agency amount  Metallic  Adnama Mining Resources Incorporated  BIR  Corporate income tax - Excise tax on minerals - Withholding tax - Foreign shareholder dividends - Withholding tax - Royalties to claim owners -   | DOE                | Cubicial                                     |                   |
| Total         -           The Philodrill Corporation           BIR           Corporate income tax         -           Withholding tax - Profit remittance to principal         -           Subtotal         -           DOE           Government share from oil and gas production         20,606,307           Total Oil and gas         20,710,355           2016         per agency amount           Metallic           Adnama Mining Resources Incorporated           BIR         Corporate income tax         -           Excise tax on minerals         -           Withholding tax - Foreign shareholder dividends         -           Withholding tax - Royalties to claim owners         -  | DOL                | Government share from oil and gas production |                   |
| The Philodrill Corporation  BIR  Corporate income tax - Withholding tax - Profit remittance to principal - Subtotal - DOE  Government share from oil and gas production 20,606,307  Total 0il and gas 20,710,355  2016 per agency amount  Metallic  Adnama Mining Resources Incorporated  BIR  Corporate income tax - Excise tax on minerals - Withholding tax - Foreign shareholder dividends - Withholding tax - Royalties to claim owners -   | Total              | dovernment share norm on and gas production  |                   |
| BIR  Corporate income tax  Withholding tax - Profit remittance to principal  Subtotal  Covernment share from oil and gas production  Total  Government share from oil and gas production  Total Oil and gas  20,606,307  Total Oil and gas  20,710,355  2016  per agency amount  Metallic  Adnama Mining Resources Incorporated  BIR  Corporate income tax  Excise tax on minerals  Withholding tax - Foreign shareholder dividends  Withholding tax - Royalties to claim owners  -  |                    | noration                                     |                   |
| Corporate income tax  Withholding tax - Profit remittance to principal  Subtotal  DOE  Government share from oil and gas production 20,606,307  Total 20,606,307  Total Oil and gas 20,710,355  2016 per agency amount  Metallic  Adnama Mining Resources Incorporated  BIR  Corporate income tax  Excise tax on minerals  Withholding tax - Foreign shareholder dividends  Withholding tax - Royalties to claim owners  |                    | poration                                     |                   |
| Withholding tax - Profit remittance to principal - Subtotal -  DOE  Government share from oil and gas production 20,606,307  Total 20,606,307  Total Oil and gas 20,710,355  2016 per agency amount  Metallic  Adnama Mining Resources Incorporated  BIR  Corporate income tax - Excise tax on minerals - Withholding tax - Foreign shareholder dividends - Withholding tax - Royalties to claim owners -  | DIIT               | Corporate income tay                         |                   |
| Subtotal  OOE  Government share from oil and gas production 20,606,307  Total 20,606,307  Total Oil and gas 20,710,355  2016  Per agency amount  Metallic  Adnama Mining Resources Incorporated  BIR  Corporate income tax - Excise tax on minerals - Withholding tax - Foreign shareholder dividends - Withholding tax - Royalties to claim owners -  |                    |  |                   |
| Government share from oil and gas production 20,606,307  Total 20,606,307  Total Oil and gas 20,710,355  2016 per agency amount  Metallic  Adnama Mining Resources Incorporated  BIR  Corporate income tax -  Excise tax on minerals -  Withholding tax - Foreign shareholder dividends -  Withholding tax - Royalties to claim owners -   |                    |  |                   |
| Government share from oil and gas production 20,606,307  Total 20,606,307  Total Oil and gas 20,710,355  2016 per agency amount  Metallic  Adnama Mining Resources Incorporated  BIR  Corporate income tax - Excise tax on minerals - Withholding tax - Foreign shareholder dividends - Withholding tax - Royalties to claim owners -  | DOF                | Gastotal                                     |                   |
| Total Oil and gas 20,606,307  Total Oil and gas 20,710,355  2016 per agency amount  Metallic  Adnama Mining Resources Incorporated  BIR  Corporate income tax - Excise tax on minerals - Withholding tax - Foreign shareholder dividends - Withholding tax - Royalties to claim owners -   |                    | Government share from all and are production | 20 606 207        |
| Total Oil and gas  20,710,355  2016  Per agency amount  Metallic  Adnama Mining Resources Incorporated  BIR  Corporate income tax - Excise tax on minerals - Withholding tax - Foreign shareholder dividends - Withholding tax - Royalties to claim owners -   | Total              | Government share from oil and gas production |                   |
| 2016 per agency amount  Metallic  Adnama Mining Resources Incorporated  BIR  Corporate income tax - Excise tax on minerals - Withholding tax - Foreign shareholder dividends - Withholding tax - Royalties to claim owners -   |                    |  |                   |
| Metallic  Adnama Mining Resources Incorporated  BIR  Corporate income tax - Excise tax on minerals - Withholding tax - Foreign shareholder dividends - Withholding tax - Royalties to claim owners -   | iotai Oii ariu gas |  | 20,110,000        |
| Metallic  Adnama Mining Resources Incorporated  BIR  Corporate income tax - Excise tax on minerals - Withholding tax - Foreign shareholder dividends - Withholding tax - Royalties to claim owners -   | 2016               |  | per agency amount |
| Adnama Mining Resources Incorporated  BIR  Corporate income tax - Excise tax on minerals - Withholding tax - Foreign shareholder dividends - Withholding tax - Royalties to claim owners -   |                    |  | paragonoj amount  |
| BIR  Corporate income tax -  Excise tax on minerals -  Withholding tax - Foreign shareholder dividends -  Withholding tax - Royalties to claim owners -  |                    | Resources Incorporated                       |                   |
| Corporate income tax -  Excise tax on minerals -  Withholding tax - Foreign shareholder dividends -  Withholding tax - Royalties to claim owners -   |                    |  |                   |
| Excise tax on minerals - Withholding tax - Foreign shareholder dividends - Withholding tax - Royalties to claim owners -   |                    | Corporate income tax                         |                   |
| Withholding tax - Foreign shareholder dividends - Withholding tax - Royalties to claim owners -  |                    | <u> </u>                                     |                   |
| Withholding tax - Royalties to claim owners -  |                    |  |                   |
|  |                    |  |                   |
| - Jubiotai   |                    |  |                   |
|  |                    | Gabiotai                                     |                   |

| 2016        |   | per agency amount |
|-------------|---|-------------------|
| BOC         |   |                   |
|             | Customs duties  | 164,310           |
|             | VAT on imported materials and equipment               | 4,756,952         |
|             | Subtotal  | 4,921,262         |
| LGU         |   |                   |
|             | Local business tax                                    | 6,417,468         |
|             | Real property tax - Basic                             | 49,411            |
|             | Real property tax - Special Education Fund (SEF)      | 49,411            |
|             | Subtotal  | 6,516,290         |
| MGB         |   |                   |
|             | Royalty on mineral reservation                        | 22,772,302        |
| NCIP        |   |                   |
|             | Royalty for IPs                                       | -                 |
| Total       |   | 34,209,854        |
|             | rporation - Acupan                                    |                   |
| BIR         |   | 0.000.000         |
|             | Corporate income tax                                  | 8,839,689         |
|             | Excise tax on minerals                                | 116,379           |
|             | Withholding tax - Foreign shareholder dividends       |                   |
|             | Withholding tax - Royalties to claim owners  Subtotal | 9 056 069         |
| BOC         | Subtotal  | 8,956,068         |
| ВОО         | Customs duties  |                   |
|             | VAT on imported materials and equipment               |                   |
|             | Subtotal  |                   |
| LGU         |   |                   |
|             | Local business tax                                    | -                 |
|             | Real property tax - Basic                             | -                 |
|             | Real property tax - Special Education Fund (SEF)      | -                 |
|             | Subtotal  | -                 |
| MGB         |   |                   |
|             | Royalty on mineral reservation                        | -                 |
| NCIP        |   |                   |
|             | Royalty for IPs                                       | -                 |
| Total       |   | 8,956,068         |
| Century Pea | ak Corporation - Casiguran                            |                   |
| BIR         |   |                   |
|             | Corporate income tax                                  | -                 |
|             | Excise tax on minerals                                | -                 |
|             | Withholding tax - Foreign shareholder dividends       | -                 |
|             | Withholding tax - Royalties to claim owners           | -                 |
|             | Subtotal  | -                 |
| BOC         | O store d for   |                   |
|             | Customs duties  | 423,703           |
|             | VAT on imported materials and equipment               | 10,179,005        |
|             | Subtotal  | 10,602,708        |

| 2016         |   | per agency amoun              |
|--------------|---|-------------------------------|
| LGU          |   |                               |
|              | Local business tax  | 2,000,000                     |
|              | Real property tax - Basic   | 15,91                         |
|              | Real property tax - Special Education Fund (SEF)                      | 15,91                         |
|              | Subtotal  | 2,031,830                     |
| MGB          |   |                               |
|              | Royalty on mineral reservation  | 2,288,93                      |
| NCIP         |   |                               |
|              | Royalty for IPs   |                               |
| Total        |   | 14,923,46                     |
| Century Peak | Corporation - Esperanza   |                               |
| BIR          |   |                               |
|              | Corporate income tax  |                               |
|              | Excise tax on minerals  |                               |
|              | Withholding tax - Foreign shareholder dividends                       |                               |
|              | Withholding tax - Royalties to claim owners                           |                               |
|              | Subtotal  |                               |
| BOC          |   |                               |
|              | Customs duties  | 423,70                        |
|              | VAT on imported materials and equipment                               | 10,179,00                     |
|              | Subtotal  | 10,602,70                     |
| LGU          |   |                               |
|              | Local business tax  |                               |
|              | Real property tax - Basic   |                               |
|              | Real property tax - Special Education Fund (SEF)                      |                               |
|              | Subtotal  |                               |
| MGB          |   | 1101001                       |
|              | Royalty on mineral reservation  | 14,848,24                     |
| NCIP         | D # 6 4D  |                               |
|              | Royalty for IPs   |                               |
| Total        | and Bright and One  | 25,450,95                     |
|              | es and Development Corp.  |                               |
| BIR          | Operation in a constant   |                               |
|              | Corporate income tax  |                               |
|              | Excise tax on minerals  |                               |
|              | Withholding tax - Foreign shareholder dividends                       |                               |
|              | Withholding tax - Royalties to claim owners  Subtotal                 |                               |
| DOO          | Subtotal  |                               |
|              | Customs duties  |                               |
| BOC          | Customs duties  |                               |
| BOC          |   |                               |
| BOC          | VAT on imported materials and equipment                               |                               |
|              |   |                               |
| LGU          | VAT on imported materials and equipment  Subtotal                     | 6 001 <i>44</i>               |
|              | VAT on imported materials and equipment  Subtotal  Local business tax |                               |
|              | VAT on imported materials and equipment  Subtotal                     | 6,981,444<br>996,93<br>996,93 |

| MGB         |  |                               |
|-------------|--|-------------------------------|
|             | Royalty on mineral reservation   | -                             |
| NCIP        |  |                               |
|             | Royalty for IPs  | -                             |
| Total       |  | 8,975,316                     |
| CTP Constr  | uction and Mining Corporation - Adlay  |                               |
| BIR         |  |                               |
|             | Corporate income tax   | 19,907,721                    |
|             | Excise tax on minerals   | -                             |
|             | Withholding tax - Foreign shareholder dividends  | -                             |
|             | Withholding tax - Royalties to claim owners  | -                             |
|             | Subtotal   | 19,907,721                    |
| BOC         |  |                               |
|             | Customs duties   | -                             |
|             | VAT on imported materials and equipment  | -                             |
|             | Subtotal   | -                             |
| LGU         |  |                               |
|             | Local business tax   | 8,000,000                     |
|             | Real property tax - Basic  | 118,255                       |
|             | Real property tax - Special Education Fund (SEF)   | 118,255                       |
|             | Subtotal   | 8,236,510                     |
| MGB         |  |                               |
|             | Royalty on mineral reservation   | 62,635,646                    |
| NCIP        |  |                               |
|             | Royalty for IPs  | -                             |
| Total       |  | 90,779,877                    |
|             | uction and Mining Corporation - Dahican  |                               |
| BIR         |  |                               |
|             | Corporate income tax   | -                             |
|             | Excise tax on minerals   | -                             |
|             | Withholding tax - Foreign shareholder dividends  | -                             |
|             | Withholding tax - Royalties to claim owners  | -                             |
|             | Subtotal   | -                             |
| BOC         |  |                               |
|             | Customs duties   | -                             |
|             | VAT on imported materials and equipment  | -                             |
|             | Subtotal   | -                             |
| LGU         |  |                               |
|             | Local business tax   | -                             |
|             | Description of the Description o |                               |
|             | Real property tax - Basic  | -                             |
|             | Real property tax - Special Education Fund (SEF)   | -                             |
|             |  | -<br>-<br>-                   |
| MGB         | Real property tax - Special Education Fund (SEF)  Subtotal   | -                             |
|             | Real property tax - Special Education Fund (SEF)   | -<br>-<br>-<br>87,495,296     |
| MGB<br>NCIP | Real property tax - Special Education Fund (SEF)  Subtotal  Royalty on mineral reservation   | 87,495,296                    |
|             | Real property tax - Special Education Fund (SEF)  Subtotal   | 87,495,296<br>-<br>87,495,296 |

| Eramen Minerals, Inc.  BIR  Corporate income tax Excise tax on minerals Withholding tax - Foreign shareholder dividends Withholding tax - Royalties to claim owners Subtotal  Customs duties Corporate income tax Customs duties Custom | 2016          |  | per agency amount |
|--|---------------|--|-------------------|
| Corporate income tax   | Eramen Mine   | rals, Inc.                                       |                   |
| Excise tax on minerals Withholding tax - Foreign shareholder dividends Withholding tax - Royalties to claim owners Subtotal  Customs duties - VAT on imported materials and equipment Subtotal  Local business tax - Real property tax - Basic Real property tax - Special Education Fund (SEF) - Subtotal - Royalty on mineral reservation Royalty for IPs Corporate income tax - Excise tax on minerals Withholding tax - Foreign shareholder dividends Withholding tax - Foreign shareholder dividends Withholding tax - Royalties to claim owners Subtotal - Customs duties - Custo | BIR           |  |                   |
| Withholding tax - Foreign shareholder dividends Withholding tax - Royalties to claim owners Subtotal  Customs duties VAT on imported materials and equipment Subtotal  LGU  Local business tax Real property tax - Basic Real property tax - Special Education Fund (SEF) Subtotal  Royalty on mineral reservation Property as - Pro |               | Corporate income tax                             | -                 |
| Subtotal  Customs duties  VAT on imported materials and equipment  Subtotal  Customs duties  VAT on imported materials and equipment  Customs duties  Real property tax - Basic  Real property tax - Special Education Fund (SEF)  Subtotal  Royalty on mineral reservation  NCIP  Royalty for IPs  Total  Corporate income tax  Withholding tax - Foreign shareholder dividends  Withholding tax - Foreign shareholder dividends  Withholding tax - Royalties to claim owners  Subtotal  Customs duties  VAT on imported materials and equipment  Subtotal  Call  |               | Excise tax on minerals                           | -                 |
| Subtotal   Customs duties   Customs du   |               | Withholding tax - Foreign shareholder dividends  | -                 |
| Customs duties   Cust   |               | Withholding tax - Royalties to claim owners      | -                 |
| Customs duties   -     VAT on imported materials and equipment   -     Subtotal   -     Local business tax   -     Real property tax - Basic   -     Subtotal   -     Real property tax - Special Education Fund (SEF)   -     Subtotal   -     Subtotal   -     MGB   Royalty on mineral reservation   -     NCIP   Royalty for IPs   -     Total   -     Corporate income tax   -     Excise tax on minerals   2,159,397     Withholding tax - Foreign shareholder dividends   -     Withholding tax - Royalties to claim owners   -     Subtotal   2,159,397     BOC   Customs duties   -     Customs duties   -     VAT on imported materials and equipment   -     Subtotal   -     Local business tax   -     Real property tax - Basic   -     Real property tax - Special Education Fund (SEF)   -     Subtotal   -     MGB   Royalty on mineral reservation   -     NCIP   Real Property tax -     Subtotal   -     ARGB   Royalty on mineral reservation   -     NCIP   Royalty for IPs   -     Total   Royalty for IPs   -     Total   2,159,397     Oriental Synergy Mining Corporation       BIR   Corporate income tax   -   |               | Subtotal   | -                 |
| VAT on imported materials and equipment  | BOC           |  |                   |
| Local business tax   -     Real property tax - Basic   -     Real property tax - Special Education Fund (SEF)   -     Subtotal   -     MGB   |               | Customs duties                                   | -                 |
| Local business tax   -     Real property tax - Basic   -     Real property tax - Special Education Fund (SEF)   -     Subtotal   -     MGB   |               | VAT on imported materials and equipment          | -                 |
| Local business tax   -     Real property tax - Basic   -     Real property tax - Special Education Fund (SEF)   -     Subtotal   -     MGB   |               | Subtotal   | -                 |
| Real property tax - Basic   -     Real property tax - Special Education Fund (SEF)   -     Subtotal  | LGU           |  |                   |
| Real property tax - Special Education Fund (SEF)   -   Subtotal   -   MGB  |               | Local business tax                               | -                 |
| NCIP   |               | Real property tax - Basic                        | -                 |
| MGB         Royalty on mineral reservation         -           NCIP         Royalty for IPs         -           Total         -           Ore Asia Mining & Development Corporation         -           BIR         Corporate income tax         -           Excise tax on minerals         2,159,397           Withholding tax - Foreign shareholder dividends         -           Withholding tax - Royalties to claim owners         -           Subtotal         2,159,397           BOC         Customs duties         -           VAT on imported materials and equipment         -           LGU         -           LGU         -           LGU         -           LGU         -           Local business tax         -           Real property tax - Basic         -           Real property tax - Special Education Fund (SEF)         -           Subtotal         -           MGB         Royalty on mineral reservation         -           NCIP         Royalty for IPs         -           Total         2,159,397           Oriental Synergy Mining Corporation         -           BIR         -   |               | Real property tax - Special Education Fund (SEF) | -                 |
| Royalty on mineral reservation   -   |               | Subtotal   | -                 |
| NCIP           Total         Core Asia Mining & Development Corporation           BIR           Corporate income tax         -           Excise tax on minerals         2,159,397           Withholding tax - Foreign shareholder dividends         -           Withholding tax - Royalties to claim owners         -           Subtotal         2,159,397           BOC         Customs duties         -           VAT on imported materials and equipment         -           Subtotal         -           LGU         Local business tax         -           Real property tax - Basic         -           Real property tax - Special Education Fund (SEF)         -           Subtotal         -           MGB         -           MGB         -           Royalty on mineral reservation         -           NCIP         -           Total         2,159,397           Oriental Synergy Mining Corporation         -           BIR         -  | MGB           |  |                   |
| Royalty for IPs  |               | Royalty on mineral reservation                   | -                 |
| Total         -           Ore Asia Mining & Development Corporation           BIR           Corporate income tax         -           Excise tax on minerals         2,159,397           Withholding tax - Foreign shareholder dividends         -           Withholding tax - Royalties to claim owners         -           Subtotal         2,159,397           BOC           Customs duties         -           VAT on imported materials and equipment         -           Subtotal         -           LGU           Local business tax         -           Real property tax - Basic         -           Real property tax - Special Education Fund (SEF)         -           Subtotal         -           MGB           Royalty on mineral reservation         -           NCIP           Royalty for IPs         -           Total         2,159,397           Oriental Synergy Mining Corporation           BIR  | NCIP          |  |                   |
| Ore Asia Mining & Development Corporation           BIR         Corporate income tax         -           Excise tax on minerals         2,159,397           Withholding tax - Foreign shareholder dividends         -           Withholding tax - Royalties to claim owners         -           Subtotal         2,159,397           BOC         Customs duties         -           VAT on imported materials and equipment         -           Subtotal         -           LGU         Local business tax         -           Real property tax - Basic         -           Real property tax - Special Education Fund (SEF)         -           Subtotal         -           MGB         -           Royalty on mineral reservation         -           NCIP         -           Royalty for IPs         -           Total         2,159,397           Oriental Synergy Mining Corporation         -           BIR         Corporate income tax         -   |               | Royalty for IPs                                  | -                 |
| BIR         Corporate income tax         -           Excise tax on minerals         2,159,397           Withholding tax - Foreign shareholder dividends         -           Withholding tax - Royalties to claim owners         -           Subtotal         2,159,397           BOC         Customs duties         -           VAT on imported materials and equipment         -           Subtotal         -           LGU         Local business tax         -           Real property tax - Basic         -           Real property tax - Special Education Fund (SEF)         -           Subtotal         -           MGB         -           MGB         -           Royalty on mineral reservation         -           NCIP         -           Royalty for IPs         -           Total         2,159,397           Oriental Synergy Mining Corporation         -           BIR         Corporate income tax         -   | Total         |  | -                 |
| Corporate income tax   | Ore Asia Mini | ng & Development Corporation                     |                   |
| Excise tax on minerals  Withholding tax - Foreign shareholder dividends  Withholding tax - Royalties to claim owners  Subtotal  Customs duties  VAT on imported materials and equipment  Subtotal  Local business tax  Real property tax - Basic  Real property tax - Special Education Fund (SEF)  Subtotal  Again Angulty on mineral reservation  NCIP  Royalty for IPs  Royalty for IPs  Total  Corporate income tax  - 2,159,397  2,159,397  Corporate income tax  - 3,159,397   | BIR           |  |                   |
| Withholding tax - Foreign shareholder dividends Withholding tax - Royalties to claim owners Subtotal 2,159,397  BOC  Customs duties  VAT on imported materials and equipment Subtotal  Local business tax - Real property tax - Basic - Real property tax - Special Education Fund (SEF) Subtotal -  MGB  Royalty on mineral reservation NCIP Royalty for IPs - Total Corporate income tax - Corporate income tax - Cation owners  2,159,397  - Corporate income tax - Cation owners - Cation  |               | Corporate income tax                             |                   |
| Nuthholding tax - Royalties to claim owners   2,159,397  |               | Excise tax on minerals                           | 2,159,397         |
| Subtotal         2,159,397           BOC         Customs duties         -           VAT on imported materials and equipment         -           Subtotal         -           LGU         -           Local business tax         -           Real property tax - Basic         -           Real property tax - Special Education Fund (SEF)         -           Subtotal         -           MGB         -           NCIP         Royalty on mineral reservation         -           NCIP         -           Total         2,159,397           Oriental Synergy Mining Corporation         -           BIR         Corporate income tax         -  |               |  |                   |
| Customs duties   Cust   |               | Withholding tax - Royalties to claim owners      |                   |
| Customs duties   |               | Subtotal   | 2,159,397         |
| VAT on imported materials and equipment  Subtotal  LGU  Local business tax - Real property tax - Basic - Real property tax - Special Education Fund (SEF) - Subtotal - MGB  Royalty on mineral reservation - NCIP  Royalty for IPs - Total Corporate income tax - Corporate income tax - Corporate income tax - Corporate income tax   | BOC           |  |                   |
| Subtotal           LGU           Local business tax         -           Real property tax - Basic         -           Real property tax - Special Education Fund (SEF)         -           Subtotal         -           MGB         -           Royalty on mineral reservation         -           NCIP         -           Total         2,159,397           Oriental Synergy Mining Corporation         BIR           Corporate income tax         -   |               |  |                   |
| LGU  Local business tax - Real property tax - Basic - Real property tax - Special Education Fund (SEF) - Subtotal -  MGB  Royalty on mineral reservation -  NCIP  Royalty for IPs -  Total 2,159,397  Oriental Synergy Mining Corporation  BIR  Corporate income tax -   |               |  |                   |
| Local business tax - Real property tax - Basic - Real property tax - Special Education Fund (SEF) - Subtotal -  MGB Royalty on mineral reservation - NCIP Royalty for IPs - Total 2,159,397 Oriental Synergy Mining Corporation  BIR Corporate income tax -  |               | Subtotal   | -                 |
| Real property tax - Basic         -           Real property tax - Special Education Fund (SEF)         -           Subtotal         -           MGB           Royalty on mineral reservation         -           NCIP           Royalty for IPs         -           Total         2,159,397           Oriental Synergy Mining Corporation           BIR         Corporate income tax         -   | LGU           |  |                   |
| Real property tax - Special Education Fund (SEF)  Subtotal  MGB  Royalty on mineral reservation  NCIP  Royalty for IPs  Total  2,159,397  Oriental Synergy Mining Corporation  BIR  Corporate income tax  -  |               | Local business tax                               | -                 |
| Subtotal         -           MGB         Royalty on mineral reservation         -           NCIP         Royalty for IPs         -           Total         2,159,397           Oriental Synergy Mining Corporation         BIR           Corporate income tax         -  |               |  | -                 |
| MGB           Royalty on mineral reservation         -           NCIP         Royalty for IPs         -           Total         2,159,397           Oriental Synergy Mining Corporation         BIR           Corporate income tax         -   |               |  | -                 |
| Royalty on mineral reservation -  NCIP  Royalty for IPs -  Total 2,159,397  Oriental Synergy Mining Corporation  BIR  Corporate income tax -   |               | Subtotal   | -                 |
| Royalty for IPs  Total 2,159,397  Oriental Synergy Mining Corporation  BIR  Corporate income tax -   | MGB           |  |                   |
| Royalty for IPs -  Total 2,159,397  Oriental Synergy Mining Corporation  BIR  Corporate income tax -   |               | Royalty on mineral reservation                   | -                 |
| Total 2,159,397  Oriental Synergy Mining Corporation  BIR  Corporate income tax -  | NCIP          |  |                   |
| Oriental Synergy Mining Corporation  BIR  Corporate income tax -   |               | Royalty for IPs                                  | -                 |
| BIR  Corporate income tax -  |               |  | 2,159,397         |
| Corporate income tax -   |               | rgy Mining Corporation                           |                   |
| ·  | BIR           |  |                   |
| Excise tax on minerals   |               | <u></u>  | -                 |
| Exolog tax on minorals   |               | Excise tax on minerals                           | -                 |

PwC

| 2016            |  | per agency amount |
|-----------------|--|-------------------|
|                 | Withholding tax - Foreign shareholder dividends  | -                 |
|                 | Withholding tax - Royalties to claim owners      | -                 |
|                 | Subtotal   | -                 |
| BOC             |  |                   |
|                 | Customs duties                                   | -                 |
|                 | VAT on imported materials and equipment          | -                 |
|                 | Subtotal   | -                 |
| LGU             |  |                   |
|                 | Local business tax                               | 7,741,264         |
|                 | Real property tax - Basic                        | 18,860            |
|                 | Real property tax - Special Education Fund (SEF) | 16,937            |
|                 | Subtotal   | 7,777,061         |
| MGB             |  |                   |
|                 | Royalty on mineral reservation                   | 7,374,443         |
| NCIP            |  |                   |
|                 | Royalty for IPs                                  | -                 |
| Total           |  | 15,151,504        |
| Oriental Vision | on Mining Philippines Corporation                |                   |
| BIR             |  |                   |
|                 | Corporate income tax                             | -                 |
|                 | Excise tax on minerals                           | -                 |
|                 | Withholding tax - Foreign shareholder dividends  | -                 |
|                 | Withholding tax - Royalties to claim owners      | -                 |
|                 | Subtotal   | -                 |
| BOC             |  |                   |
|                 | Customs duties                                   | -                 |
|                 | VAT on imported materials and equipment          | -                 |
|                 | Subtotal   | -                 |
| LGU             |  |                   |
|                 | Local business tax                               | -                 |
|                 | Real property tax - Basic                        | -                 |
|                 | Real property tax - Special Education Fund (SEF) | -                 |
|                 | Subtotal   | -                 |
| MGB             |  |                   |
|                 | Royalty on mineral reservation                   | -                 |
| NCIP            |  |                   |
|                 | Royalty for IPs                                  | -                 |
| Total           |  | -                 |
| Philippine M    | ining Development Corporation                    |                   |
| BIR             |  |                   |
|                 | Corporate income tax                             | 1,038,871         |
|                 | Excise tax on minerals                           | -                 |
|                 | Withholding tax - Foreign shareholder dividends  | -                 |
|                 | Withholding tax - Royalties to claim owners      | -                 |
|                 | Subtotal   | 1,038,871         |
| BOC             |  |                   |
|                 | Customs duties                                   | -                 |
|                 |  |                   |

| 2016         |   | per agency amount |
|--------------|---|-------------------|
|              | VAT on imported materials and equipment               |                   |
|              | Subtotal  |                   |
| LGU          |   |                   |
|              | Local business tax                                    | -                 |
|              | Real property tax - Basic                             | -                 |
|              | Real property tax - Special Education Fund (SEF)      | -                 |
|              | Subtotal  |                   |
| MGB          | - Cubicital   |                   |
| iii GB       | Royalty on mineral reservation                        |                   |
| NCIP         | Tioyally of filling a reservation                     |                   |
| 11011        | Royalty for IPs                                       |                   |
| Total        | Hoyalty for it s                                      | 1,038,871         |
|              | sources, Inc.   | 1,000,071         |
| BIR          | sources, mo.  |                   |
| ווע          | Corporate income tax                                  |                   |
|              | Excise tax on minerals                                |                   |
|              |   |                   |
|              | Withholding tax - Poyalties to claim owners           |                   |
|              | Withholding tax - Royalties to claim owners  Subtotal | <del>-</del>      |
| DOO          | Subtotal  | <u>-</u>          |
| BOC          | Constants duties                                      |                   |
|              | Customs duties  | <u> </u>          |
|              | VAT on imported materials and equipment               | -                 |
|              | Subtotal  | <u>-</u>          |
| LGU          |   |                   |
|              | Local business tax                                    |                   |
|              | Real property tax - Basic                             |                   |
|              | Real property tax - Special Education Fund (SEF)      | -                 |
|              | Subtotal  | -                 |
| MGB          |   |                   |
|              | Royalty on mineral reservation                        | -                 |
| NCIP         |   |                   |
|              | Royalty for IPs                                       | -                 |
| Total        |   | -                 |
| Wellex Minir | ng Corporation  |                   |
| BIR          |   |                   |
|              | Corporate income tax                                  | -                 |
|              | Excise tax on minerals                                | -                 |
|              | Withholding tax - Foreign shareholder dividends       | -                 |
|              | Withholding tax - Royalties to claim owners           | -                 |
|              | Subtotal  | -                 |
| BOC          |   |                   |
|              | Customs duties  | -                 |
|              | VAT on imported materials and equipment               | -                 |
|              | Subtotal  | -                 |
| LGU          |   |                   |
|              | Local business tax                                    | -                 |
|              | Real property tax - Basic                             | -                 |
|              |   |                   |

| 2016             |  | per agency amount |
|------------------|--|-------------------|
|                  | Real property tax - Special Education Fund (SEF) | -                 |
|                  | Subtotal   | -                 |
| MGB              |  |                   |
|                  | Royalty on mineral reservation                   | -                 |
| NCIP             |  |                   |
|                  | Royalty for IPs                                  | -                 |
| Total            |  | -                 |
| Westernshore Nic | ckel Corporation                                 |                   |
| BIR              |  |                   |
|                  | Corporate income tax                             | -                 |
|                  | Excise tax on minerals                           | -                 |
|                  | Withholding tax - Foreign shareholder dividends  | -                 |
|                  | Withholding tax - Royalties to claim owners      | -                 |
|                  | Subtotal   | -                 |
| BOC              |  |                   |
|                  | Customs duties                                   | -                 |
|                  | VAT on imported materials and equipment          | -                 |
|                  | Subtotal   | -                 |
| LGU              |  |                   |
|                  | Local business tax                               | -                 |
|                  | Real property tax - Basic                        | -                 |
|                  | Real property tax - Special Education Fund (SEF) | -                 |
|                  | Subtotal   | -                 |
| MGB              |  |                   |
|                  | Royalty on mineral reservation                   | -                 |
| NCIP             |  |                   |
|                  | Royalty for IPs                                  | -                 |
| Total            |  | -                 |
| Total Metallic   |  | 289,140,604       |
| Non-metallic     |  |                   |
| Eagle Cement Co  | prporation                                       |                   |
| BIR              |  |                   |
|                  | Corporate income tax                             | -                 |
|                  | Excise tax on minerals                           | -                 |
|                  | Withholding tax - Foreign shareholder dividends  | -                 |
|                  | Withholding tax - Royalties to claim owners      | -                 |
|                  | Subtotal   | -                 |
| BOC              |  |                   |
|                  | Customs duties                                   | -                 |
|                  | VAT on imported materials and equipment          | -                 |
|                  | Subtotal   | -                 |
| LGU              |  |                   |
|                  | Local business tax                               | -                 |
|                  | Real property tax - Basic                        | -                 |
|                  | Real property tax - Special Education Fund (SEF) | -                 |
|                  | Subtotal   | -                 |
|                  |  |                   |

| 2016        |  | per agency amount |
|-------------|--|-------------------|
| MGB         |  |                   |
|             | Royalty on mineral reservation                   | -                 |
| NCIP        |  |                   |
|             | Subtotal   | -                 |
| Total       |  | -                 |
| Republic Ce | ment and Building Materials, Inc.                |                   |
| BIR         |  |                   |
|             | Corporate income tax                             | -                 |
|             | Excise tax on minerals                           | -                 |
|             | Withholding tax - Foreign shareholder dividends  | -                 |
|             | Withholding tax - Royalties to claim owners      | -                 |
|             | Subtotal   | -                 |
| BOC         |  |                   |
|             | Customs duties                                   | 58,451,846        |
|             | VAT on imported materials and equipment          | 310,927,387       |
|             | Subtotal   | 369,379,233       |
| LGU         |  | · · ·             |
|             | Local business tax                               | 10,014,418        |
|             | Real property tax - Basic                        | 19,859,106        |
|             | Real property tax - Special Education Fund (SEF) | 19,859,106        |
|             | Subtotal   | 49,732,630        |
| MGB         |  | -, -, -, -, -     |
|             | Royalty on mineral reservation                   |                   |
| NCIP        | .,,,,,,,,,,,,,,,,,,,,,,,,,,,,,,,,,,,,,,          |                   |
|             | Royalty for IPs                                  | -                 |
| Total       |  | 419,111,863       |
| Total Non-m | etallic  | 419,111,863       |
| Oil and gas |  | , ,               |
|             | tal, Inc. (formerly Alcorn Gold Resources Corp.) |                   |
| BIR         | , , ,  |                   |
|             | Corporate income tax                             | -                 |
|             | Withholding tax - Profit remittance to principal | -                 |
|             | Subtotal   | -                 |
| DOE         |  |                   |
|             | Government share from oil and gas production     | _                 |
| Total       |  | -                 |
|             | gy Philippines Corp.                             |                   |
| BIR         | ,  |                   |
|             | Corporate income tax                             |                   |
|             | Withholding tax - Profit remittance to principal |                   |
|             | Subtotal   |                   |
| DOE         | Casiotai   |                   |
| 501         | Government share from oil and gas production     |                   |
| Total       | Government share from oil and gas production     |                   |
| TOTAL       |  |                   |

PwC

| 2016               |  | per agency amount |  |
|--------------------|--|-------------------|--|
| Oriental Petroleu  | Oriental Petroleum & Minerals Corp.              |                   |  |
| BIR                |  |                   |  |
|                    | Corporate income tax                             | -                 |  |
|                    | Withholding tax - Profit remittance to principal | -                 |  |
|                    | Subtotal   | -                 |  |
| DOE                |  |                   |  |
|                    | Government share from oil and gas production     | -                 |  |
| Total              |  | -                 |  |
| The Philodrill Cor | poration   |                   |  |
| BIR                |  |                   |  |
|                    | Corporate income tax                             | -                 |  |
|                    | Withholding tax - Profit remittance to principal | -                 |  |
|                    | Subtotal   | -                 |  |
| DOE                |  |                   |  |
|                    | Government share from oil and gas production     | 16,153,700        |  |
| Total              |  | 16,153,700        |  |
| Total Oil and gas  |  | 16,153,700        |  |

## Funds

| 2015         |  | per agency amount |
|--------------|--|-------------------|
| Metallic     |  |                   |
| Adnama Minir | ng Resources Incorporated  |                   |
|              | Annual EPEP  | -                 |
|              | Environmental Trust Fund - Actual expenditure                              | -                 |
|              | Final Mine Rehabilitation and/or Decommissioning Fund - Actual expenditure | -                 |
|              | Information, Education & Communication (IEC)                               | 2,159,922         |
|              | Mine Wastes & Tailing Fees   | -                 |
|              | Mining Technology and Geosciences<br>Advancement                           | 1,316,045         |
|              | Monitoring Trust Fund - Actual expenditure                                 | -                 |
|              | Rehabilitation Cash Fund - Actual expenditure                              | -                 |
|              | Safety and Health Programs   | -                 |
|              | Social Development & Management (host and neighboring communities)         | 10,714,919        |
| Total        |  | 14,190,886        |
| Benguet Corp | oration - Acupan   |                   |
|              | Annual EPEP  | -                 |
|              | Environmental Trust Fund - Actual expenditure                              | -                 |
|              | Final Mine Rehabilitation and/or Decommissioning Fund - Actual expenditure | -                 |
|              | Information, Education & Communication (IEC)                               | -                 |
|              | Mine Wastes & Tailing Fees   | -                 |
|              | Mining Technology and Geosciences Advancement                              | -                 |
|              | Monitoring Trust Fund - Actual expenditure                                 | -                 |
|              | Rehabilitation Cash Fund - Actual expenditure                              | -                 |
|              | Safety and Health Programs   | -                 |

| 2015                       |  | per agency amount |
|----------------------------|--|-------------------|
|                            | Social Development & Management (host and neighboring communities)         | -                 |
| Total                      |  | -                 |
| Cambayas Min-<br>ing Corp. |  |                   |
|                            | Annual EPEP  | -                 |
|                            | Environmental Trust Fund - Actual expenditure                              | -                 |
|                            | Final Mine Rehabilitation and/or Decommissioning Fund - Actual expenditure | -                 |
|                            | Information, Education & Communication (IEC)                               | -                 |
|                            | Mine Wastes & Tailing Fees   | -                 |
|                            | Mining Technology and Geosciences<br>Advancement                           | -                 |
|                            | Monitoring Trust Fund - Actual expenditure                                 | -                 |
|                            | Rehabilitation Cash Fund - Actual expenditure                              |                   |
|                            | Safety and Health Programs   | -                 |
|                            | Social Development & Management (host and neighboring communities)         | -                 |
| Total                      |  | -                 |
| Century Peak Cor           | rporation - Casiguran  |                   |
|                            | Annual EPEP  | -                 |
|                            | Environmental Trust Fund - Actual expenditure                              | -                 |
|                            | Final Mine Rehabilitation and/or Decommissioning Fund - Actual expenditure | -                 |
|                            | Information, Education & Communication (IEC)                               | -                 |
|                            | Mine Wastes & Tailing Fees   | -                 |
|                            | Mining Technology and Geosciences<br>Advancement                           | -                 |
|                            | Monitoring Trust Fund - Actual expenditure                                 | -                 |
|                            | Rehabilitation Cash Fund - Actual expenditure                              | -                 |
|                            | Safety and Health Programs   | -                 |
|                            | Social Development & Management (host and neighboring communities)         | -                 |
| Total                      |  | -                 |
| Century Peak Cor           | rporation - Esperanza  |                   |
|                            | Annual EPEP  | -                 |
|                            | Environmental Trust Fund - Actual expenditure                              | -                 |
|                            | Final Mine Rehabilitation and/or Decommissioning Fund - Actual expenditure | -                 |
|                            | Information, Education & Communication (IEC)                               | -                 |
|                            | Mine Wastes & Tailing Fees   | -                 |
|                            | Mining Technology and Geosciences<br>Advancement                           | -                 |
|                            | Monitoring Trust Fund - Actual expenditure                                 | -                 |
|                            | Rehabilitation Cash Fund - Actual expenditure                              | -                 |
|                            | Safety and Health Programs   | -                 |
|                            | Social Development & Management (host and neighboring communities)         | -                 |
| Total                      |  | -                 |

| 2015               |  | per agency amount |
|--------------------|--|-------------------|
| Citinickel Mines a | and Development Corp.  |                   |
|                    | Annual EPEP  | -                 |
|                    | Environmental Trust Fund - Actual expenditure                              | -                 |
|                    | Final Mine Rehabilitation and/or Decommissioning Fund - Actual expenditure | -                 |
|                    | Information, Education & Communication (IEC)                               | -                 |
|                    | Mine Wastes & Tailing Fees   | -                 |
|                    | Mining Technology and Geosciences<br>Advancement                           | -                 |
|                    | Monitoring Trust Fund - Actual expenditure                                 | -                 |
|                    | Rehabilitation Cash Fund - Actual expenditure                              | -                 |
|                    | Safety and Health Programs   | -                 |
|                    | Social Development & Management (host and neighboring communities)         | -                 |
| Total              |  | -                 |
| CTP Construction   | n and Mining Corporation - Adlay   |                   |
|                    | Annual EPEP  | -                 |
|                    | Environmental Trust Fund - Actual expenditure                              | -                 |
|                    | Final Mine Rehabilitation and/or Decommissioning Fund - Actual expenditure | -                 |
|                    | Information, Education & Communication (IEC)                               | -                 |
|                    | Mine Wastes & Tailing Fees   | -                 |
|                    | Mining Technology and Geosciences<br>Advancement                           | -                 |
|                    | Monitoring Trust Fund - Actual expenditure                                 | -                 |
|                    | Rehabilitation Cash Fund - Actual expenditure                              | -                 |
|                    | Safety and Health Programs   | -                 |
|                    | Social Development & Management (host and neighboring communities)         | -                 |
| Total              |  | -                 |
| CTP Construction   | n and Mining Corporation - Dahican   |                   |
|                    | Annual EPEP  | -                 |
|                    | Environmental Trust Fund - Actual expenditure                              | -                 |
|                    | Final Mine Rehabilitation and/or Decommissioning Fund - Actual expenditure | -                 |
|                    | Information, Education & Communication (IEC)                               | -                 |
|                    | Mine Wastes & Tailing Fees   | -                 |
|                    | Mining Technology and Geosciences<br>Advancement                           | -                 |
|                    | Monitoring Trust Fund - Actual expenditure                                 | -                 |
|                    | Rehabilitation Cash Fund - Actual expenditure                              | -                 |
|                    | Safety and Health Programs   | -                 |
|                    | Social Development & Management (host and neighboring communities)         | -                 |
| Total              |  | -                 |
| Eramen Minerals    | , Inc.   |                   |
|                    | Annual EPEP  | -                 |
|                    | Environmental Trust Fund - Actual expenditure                              | -                 |
|                    | Final Mine Rehabilitation and/or Decommissioning Fund - Actual expenditure | _                 |
|                    | Information, Education & Communication (IEC)                               | -                 |

| 2015            |  | per agency amount |
|-----------------|--|-------------------|
|                 | Mine Wastes & Tailing Fees   |                   |
|                 | Mining Technology and Geosciences Advancement                              | -                 |
|                 | Monitoring Trust Fund - Actual expenditure                                 |                   |
|                 | Rehabilitation Cash Fund - Actual expenditure                              |                   |
|                 | Safety and Health Programs   |                   |
|                 | Social Development & Management (host and neighboring communities)         | -                 |
| Total           |  | -                 |
| Ore Asia Minii  | ng & Development Corporation   |                   |
|                 | Annual EPEP  | -                 |
|                 | Environmental Trust Fund - Actual expenditure                              | -                 |
|                 | Final Mine Rehabilitation and/or Decommissioning Fund - Actual expenditure | -                 |
|                 | Information, Education & Communication (IEC)                               | -                 |
|                 | Mine Wastes & Tailing Fees   | -                 |
|                 | Mining Technology and Geosciences<br>Advancement                           | -                 |
|                 | Monitoring Trust Fund - Actual expenditure                                 | -                 |
|                 | Rehabilitation Cash Fund - Actual expenditure                              | -                 |
|                 | Safety and Health Programs   | -                 |
|                 | Social Development & Management (host and neighboring communities)         |                   |
| Total           |  | -                 |
| Oriental Syne   | rgy Mining Corporation   |                   |
|                 | Annual EPEP  | -                 |
|                 | Environmental Trust Fund - Actual expenditure                              | -                 |
|                 | Final Mine Rehabilitation and/or Decommissioning Fund - Actual expenditure |                   |
|                 | Information, Education & Communication (IEC)                               | -                 |
|                 | Mine Wastes & Tailing Fees   |                   |
|                 | Mining Technology and Geosciences Advancement                              |                   |
|                 | Monitoring Trust Fund - Actual expenditure                                 |                   |
|                 | Rehabilitation Cash Fund - Actual expenditure                              |                   |
|                 | Safety and Health Programs   |                   |
|                 | Social Development & Management (host and neighboring communities)         |                   |
| Total           |  |                   |
| Oriental Vision | n Mining Philippines Corporation   |                   |
|                 | Annual EPEP  |                   |
|                 | Environmental Trust Fund - Actual expenditure                              |                   |
|                 | Final Mine Rehabilitation and/or Decommissioning Fund - Actual expenditure |                   |
|                 | Information, Education & Communication (IEC)                               |                   |
|                 | Mine Wastes & Tailing Fees   |                   |
|                 | Mining Technology and Geosciences Advancement                              |                   |
|                 | Monitoring Trust Fund - Actual expenditure                                 |                   |
|                 | Rehabilitation Cash Fund - Actual expenditure                              |                   |

| Safety and Health Programs Social Development & Management (host and neighboring communities)  Philippine Mining Development Corporation  Annual EPEP Environmental Trust Fund - Actual expenditure Final Mine Rehabilitation and/or Decommissioning Fund - Actual expenditure Information, Education & Communication (IEC) Mine Wastes & Tailing Fees Mining Technology and Geosciences Advancement Monitoring Trust Fund - Actual expenditure Rehabilitation Cash Fund - Actual expenditure Rehabilitation Cash Fund - Actual expenditure Safety and Health Programs Social Development & Management (host and neighboring communities)  Total Techiron Resources, Inc.  Annual EPEP Environmental Trust Fund - Actual expenditure Final Mine Rehabilitation and/or Decommissioning Fund - Actual expenditure Information, Education & Communication (IEC) Mine Wastes & Tailing Fees Mining Technology and Geosciences Advancement Monitoring Trust Fund - Actual expenditure Rehabilitation Cash Fund - Actual expenditure Safety and Health Programs Social Development & Management (host and neighboring communities)  Total  Wellex Mining Corporation Annual EPEP Environmental Trust Fund - Actual expenditure Safety and Health Programs Social Development & Management (host and neighboring communities)  Total  Wellex Mining Corporation Annual EPEP Environmental Trust Fund - Actual expenditure Information, Education & Communication (IEC) Mine Wastes & Tailing Fees Mining Technology and Geosciences Advancement Monitoring Trust Fund - Actual expenditure Final Mine Rehabilitation and/or Decommissioning Final Rehabilitation and/or Decommissioning Final Rehabilitation Schemal Actual expenditure Final Mine Rehabilitation and/or Decommissioning Final Mine Rehabilitation and/or Decommissioning Final Mine Rehabilitation and/or Decommissioning Final Mine Rehabilitation Schemal Republiture Final Mine Rehabilitation Schemal Republi | 2015             |   | per agency amount |
|--|------------------|---|-------------------|
| Total Philippine Mining Development Corporation Annual EPEP Environmental Trust Fund - Actual expenditure Final Mine Rehabilitation and/or Decommissioning Fund - Actual expenditure Information, Education & Communication (IEC) Mine Wastes & Tailing Fees Mining Technology and Geosciences Advancement Monitoring Trust Fund - Actual expenditure Rehabilitation Cash Fund - Actual expenditure Safety and Health Programs Social Development & Management (host and neighboring communities)  Total Techiron Resources, Inc. Annual EPEP Environmental Trust Fund - Actual expenditure Final Mine Rehabilitation and/or Decommissioning Fund - Actual expenditure Information, Education & Communication (IEC) Mine Wastes & Tailing Fees Mining Technology and Geosciences Advancement Monitoring Trust Fund - Actual expenditure Final Mine Rehabilitation and/or Decommissioning Fund - Actual expenditure Rehabilitation Cash Fund - Actual expenditure Final Mine Wastes & Tailing Fees Mining Technology and Geosciences Advancement Monitoring Trust Fund - Actual expenditure Rehabilitation Cash Fund - Ac |                  | Safety and Health Programs                    | -                 |
| Philippine Mining Development Corporation  Annual EPEP Environmental Trust Fund - Actual expenditure Final Mine Rehabilitation and/or Decommissioning Fund - Actual expenditure Information, Education & Communication (IEC) Mine Wastes & Tailing Fees Advancement Monitoring Trust Fund - Actual expenditure Rehabilitation Cash Fund - Actual expenditure  Safety and Health Programs Social Development & Management (host and neighboring communities)  Total  Techiron Resources, Inc. Annual EPEP Environmental Trust Fund - Actual expenditure  Final Mine Rehabilitation and/or Decommissioning Fund - Actual expenditure  Information, Education & Communication (IEC) Mine Wastes & Tailing Fees Mining Technology and Geosciences Advancement Monitoring Trust Fund - Actual expenditure  Rehabilitation Cash Fund - Actual expenditure  Rehabilitation Cash Fund - Actual expenditure  Pack trust Fund - Actual expenditure  Annual EPEP Actual expenditure  Information, Education & Communication (IEC)  Mine Wastes & Tailing Fees Advancement Monitoring Trust Fund - Actual expenditure  Safety and Health Programs Social Development & Management (host and neighboring communities)  Total  Pack Information Annual EPEP Final Mine Rehabilitation and/or Decommissioning Information, Education & Communication (IEC) Information, Education & Communica |                  | · · · · · · · · · · · · · · · · · · ·         | -                 |
| Annual EPEP Environmental Trust Fund - Actual expenditure Final Mine Rehabilitation and/or Decommissioning Fund - Actual expenditure Information, Education & Communication (IEC)  Mine Wastes & Tailing Fees Mining Technology and Geosciences Advancement Monitoring Trust Fund - Actual expenditure  Rehabilitation Cash Fund - Actual expenditure  Safety and Health Programs Social Development & Management (host and neighboring communities)  Total Techiron Resources, Inc. Annual EPEP Environmental Trust Fund - Actual expenditure Final Mine Rehabilitation and/or Decommissioning Fund - Actual expenditure Information, Education & Communication (IEC) Mine Wastes & Tailing Fees Mining Trust Fund - Actual expenditure Rehabilitation Cash Fund - Actual expenditure Rehabilitation Cash Fund - Actual expenditure Rehabilitation Cash Fund - Actual expenditure  Rehabilitation Cash Fund - Actual expenditure  Rehabilitation Cash Fund - Actual expenditure  Rehabilitation Cash Fund - Actual expenditure  Rehabilitation Cash Fund - Actual expenditure  Rehabilitation Cash Fund - Actual expenditure  Rehabilitation Cash Fund - Actual expenditure  Information, Education & Communication (IEC)  Total  Wellex Mining Corporation  Annual EPEP Environmental Trust Fund - Actual expenditure  Final Mine Rehabilitation and/or Decommissioning Fund - Actual expenditure  Final Mine Rehabilitation and/or Decommissioning Fund - Actual expenditure  Information, Education & Communication (IEC)  Mine Wastes & Tailing Fees  Mining Technology and Geosciences Advancement  Monitoring Trust Fund - Actual expenditure  Rehabilitation Cash Fund - Actual | Total            |   | -                 |
| Environmental Trust Fund - Actual expenditure Final Mine Rehabilitation and/or Decommissioning Fund - Actual expenditure Information, Education & Communication (IEC) Mine Wastes & Tailing Fees Mining Technology and Geosciences Advancement Monitoring Trust Fund - Actual expenditure Rehabilitation Cash Fund - Actual expenditure Safety and Health Programs Social Development & Management (host and neighboring communities)  Total  Techiron Resources, Inc. Annual EPEP Environmental Trust Fund - Actual expenditure Final Mine Rehabilitation and/or Decommissioning Fund - Actual expenditure Information, Education & Communication (IEC) Mine Wastes & Tailing Fees Mining Technology and Geosciences Advancement Monitoring Trust Fund - Actual expenditure  Pehabilitation Cash Fund - Actual expenditure  Rehabilitation Cash Fund - Actual expenditure  Safety and Health Programs Social Development & Management (host and neighboring communities)  Total  Wellex Mining Corporation Annual EPEP Environmental Trust Fund - Actual expenditure Final Mine Rehabilitation and/or Decommissioning Fund - Actual expenditure Final Mine Rehabilitation and/or Decommissioning Fund - Actual expenditure Information, Education & Communication (IEC)  Mine Wastes & Tailing Fees  Mining Technology and Geosciences Advancement Monitoring Trust Fund - Actual expenditure  Final Mine Rehabilitation and/or Decommissioning Fund - Actual expenditure  Information, Education & Communication (IEC)  Mine Wastes & Tailing Fees  Mining Technology and Geosciences Advancement Monitoring Trust Fund - Actual expenditure  Rehabilitation Cash Fund - Actual expen | Philippine Minir | ng Development Corporation                    |                   |
| Final Mine Rehabilitation and/or Decommissioning Fund - Actual expenditure  Information, Education & Communication (IEC)  Mine Wastes & Tailing Fees  Mining Technology and Geosciences Advancement  Monitoring Trust Fund - Actual expenditure  Rehabilitation Cash Fund - Actual expenditure  Safety and Health Programs  Social Development & Management (host and neighboring communities)  Total  Techiron Resources, Inc.  Annual EPEP  Environmental Trust Fund - Actual expenditure  Final Mine Rehabilitation and/or Decommissioning Fund - Actual expenditure  Information, Education & Communication (IEC)  Mine Wastes & Tailing Fees  Mining Technology and Geosciences Advancement  Monitoring Trust Fund - Actual expenditure  Rehabilitation Cash Fund - Actual expenditure  Safety and Health Programs  Social Development & Management (host and neighboring communities)  Total   |                  | Annual EPEP                                   | -                 |
| Fund - Actual expenditure Information, Education & Communication (IEC)  Mine Wastes & Tailing Fees  Mining Technology and Geosciences Advancement  Monitoring Trust Fund - Actual expenditure  Rehabilitation Cash Fund - Actual expenditure  Safety and Health Programs  Social Development & Management (host and neighboring communities)  Total  Techiron Resources, Inc.  Annual EPEP  Environmental Trust Fund - Actual expenditure  Final Mine Rehabilitation and/or Decommissioning Fund - Actual expenditure  Information, Education & Communication (IEC)  Mine Wastes & Tailing Fees  Mining Technology and Geosciences Advancement  Monitoring Trust Fund - Actual expenditure  Rehabilitation Cash Fund - Actual expenditure  Rehabilitation Cash Fund - Actual expenditure  Safety and Health Programs  Social Development & Management (host and neighboring communities)  Total  Performance of the Actual expenditure  Final Mine Rehabilitation and/or Decommissioning Fund - Actual expenditure  Final Mine Rehabilitation and/or Decommissioning Fund - Actual expenditure  Final Mine Rehabilitation and/or Decommissioning Fund - Actual expenditure  Final Mine Rehabilitation and/or Decommissioning Fund - Actual expenditure  Information, Education & Communication (IEC)  Mine Wastes & Tailing Fees  Mining Technology and Geosciences Advancement  Monitoring Trust Fund - Actual expenditure  Final Mine Rehabilitation and/or Decommissioning Fund - Actual expenditure  Annual EPEP  Environmental Trust Fund - Actual expenditure  Final Mine Rehabilitation and/or Decommissioning Fund - Actual expenditure  Annual EPEP  Environmental Trust Fund - Actual expenditure  Annual Ependiture  Final Mine Rehabilitation and/or Decommissioning Fund - Actual expenditure  Annual Ependiture  Annual Ependiture  Annual Ependiture  Advancement  Monitoring Trust Fund - Actual expenditure  Advancement  Annual E |                  | Environmental Trust Fund - Actual expenditure | -                 |
| Mine Wastes & Tailing Fees  Mining Technology and Geosciences Advancement  Monitoring Trust Fund - Actual expenditure  Rehabilitation Cash Fund - Actual expenditure  Safety and Health Programs  Social Development & Management (host and neighboring communities)  Total  Techiron Resources, Inc.  Annual EPEP  Environmental Trust Fund - Actual expenditure  Final Mine Rehabilitation and/or Decommissioning Fund - Actual expenditure  Information, Education & Communication (IEC)  Mine Wastes & Tailing Fees  Mining Technology and Geosciences Advancement  Monitoring Trust Fund - Actual expenditure  Rehabilitation Cash Fund - Actual expenditure  Safety and Health Programs  Social Development & Management (host and neighboring communities)  Total  Annual EPEP  Environmental Trust Fund - Actual expenditure  - Rehabilitation Cash Fund - Actual expenditure  Safety and Health Programs  - Actual expenditure  Information, Education & Communication (IEC)  Mine Wastes & Tailing Fees  Mining Technology and Geosciences Advancement  Monitoring Trust Fund - Actual expenditure  Final Mine Rehabilitation and/or Decommissioning Fund - Actual expenditure  Information, Education & Communication (IEC)  Mine Wastes & Tailing Fees  Mining Technology and Geosciences Advancement  Monitoring Trust Fund - Actual expenditure  Rehabilitation Cash Fund - Actual expenditure   |                  |   | -                 |
| Mining Technology and Geosciences Advancement  Monitoring Trust Fund - Actual expenditure  Rehabilitation Cash Fund - Actual expenditure  Safety and Health Programs  Social Development & Management (host and neighboring communities)  Total  Techiron Resources, Inc.  Annual EPEP  Environmental Trust Fund - Actual expenditure  Final Mine Rehabilitation and/or Decommissioning Fund - Actual expenditure  Information, Education & Communication (IEC)  Mine Wastes & Tailing Fees  Mining Technology and Geosciences Advancement  Monitoring Trust Fund - Actual expenditure  Rehabilitation Cash Fund - Actual expenditure  Safety and Health Programs  Social Development & Management (host and neighboring communities)  Total  Wellex Mining Corporation  Annual EPEP  Environmental Trust Fund - Actual expenditure  Final Mine Rehabilitation and/or Decommissioning Fund - Actual expenditure  - Final Mine Rehabilitation and/or Decommissioning Fund - Actual expenditure  Final Mine Rehabilitation and/or Decommissioning Fund - Actual expenditure  Final Mine Rehabilitation and/or Decommissioning Fund - Actual expenditure  Rehabilitation Cash Fund - Actual expenditure  Final Mine Rehabilitation and/or Decommissioning Fund - Actual expenditure  Rehabilitation Cash Fund - Actual expenditure  Safety and Health Programs  Social Development & Management (host and neighboring communities)   |                  | Information, Education & Communication (IEC)  | -                 |
| Advancement Monitoring Trust Fund - Actual expenditure  Rehabilitation Cash Fund - Actual expenditure  Safety and Health Programs  Social Development & Management (host and neighboring communities)  Total  Techiron Resources, Inc.  Annual EPEP Environmental Trust Fund - Actual expenditure  Final Mine Rehabilitation and/or Decommissioning Fund - Actual expenditure  Information, Education & Communication (IEC) Mine Wastes & Tailing Fees Mining Technology and Geosciences Advancement Monitoring Trust Fund - Actual expenditure  Rehabilitation Cash Fund - Actual expenditure  Safety and Health Programs Social Development & Management (host and neighboring communities)  Total  Wellex Mining Corporation  Annual EPEP Environmental Trust Fund - Actual expenditure Final Mine Rehabilitation and/or Decommissioning Fund - Actual expenditure  Final Mine Rehabilitation and/or Decommissioning Fund - Actual expenditure  Final Mine Rehabilitation and/or Decommissioning Fund - Actual expenditure  Final Mine Rehabilitation and/or Decommissioning Fund - Actual expenditure  Information, Education & Communication (IEC) Mine Wastes & Tailing Fees  Mining Technology and Geosciences Advancement  Monitoring Trust Fund - Actual expenditure  Rehabilitation Cash Fund - Actual expenditure  Safety and Health Programs  Social Development & Management (host and neighboring communities)  |                  | Mine Wastes & Tailing Fees                    | -                 |
| Rehabilitation Cash Fund - Actual expenditure  Safety and Health Programs  Social Development & Management (host and neighboring communities)  Total  Techiron Resources, Inc.  Annual EPEP  Environmental Trust Fund - Actual expenditure  Final Mine Rehabilitation and/or Decommissioning Fund - Actual expenditure  Information, Education & Communication (IEC)  Mine Wastes & Tailing Fees  Mining Technology and Geosciences Advancement  Monitoring Trust Fund - Actual expenditure  Rehabilitation Cash Fund - Actual expenditure  Safety and Health Programs  Social Development & Management (host and neighboring communities)  Total  - Wellex Mining Corporation  Annual EPEP  Environmental Trust Fund - Actual expenditure  Final Mine Rehabilitation and/or Decommissioning Fund - Actual expenditure  Information, Education & Communication (IEC)  Mine Wastes & Tailing Fees  Mining Technology and Geosciences Advancement  Monitoring Trust Fund - Actual expenditure  Information, Education & Communication (IEC)  Mine Wastes & Tailing Fees  Mining Technology and Geosciences Advancement  Monitoring Trust Fund - Actual expenditure  Rehabilitation Cash Fund - Actual expenditure  Safety and Health Programs  Social Development & Management (host and neighboring communities)   |                  | •       | -                 |
| Safety and Health Programs  Social Development & Management (host and neighboring communities)  Total  Techiron Resources, Inc.  Annual EPEP  Environmental Trust Fund - Actual expenditure  Final Mine Rehabilitation and/or Decommissioning Fund - Actual expenditure  Information, Education & Communication (IEC)  Mine Wastes & Tailing Fees  Mining Technology and Geosciences Advancement  Monitoring Trust Fund - Actual expenditure  Rehabilitation Cash Fund - Actual expenditure  Rehabilitation Cash Fund - Actual expenditure  Safety and Health Programs  Social Development & Management (host and neighboring communities)  Total  |                  | Monitoring Trust Fund - Actual expenditure    | -                 |
| Social Development & Management (host and neighboring communities)  Total  Techiron Resources, Inc.  Annual EPEP Environmental Trust Fund - Actual expenditure Final Mine Rehabilitation and/or Decommissioning Fund - Actual expenditure Information, Education & Communication (IEC) Mine Wastes & Tailing Fees Mining Technology and Geosciences Advancement Monitoring Trust Fund - Actual expenditure Rehabilitation Cash Fund - Actual expenditure Safety and Health Programs Social Development & Management (host and neighboring communities)  Total  Wellex Mining Corporation  Annual EPEP Environmental Trust Fund - Actual expenditure Final Mine Rehabilitation and/or Decommissioning Fund - Actual expenditure Information, Education & Communication (IEC) Mine Wastes & Tailing Fees Mining Technology and Geosciences Advancement Monitoring Trust Fund - Actual expenditure Rehabilitation Tust Fund - Actual expenditure Information, Education & Communication (IEC) Aline Wastes & Tailing Fees Mining Technology and Geosciences Advancement Monitoring Trust Fund - Actual expenditure Rehabilitation Cash Fund - Actual expenditure  |                  | Rehabilitation Cash Fund - Actual expenditure | -                 |
| Total Techiron Resources, Inc.  Annual EPEP Environmental Trust Fund - Actual expenditure Final Mine Rehabilitation and/or Decommissioning Fund - Actual expenditure Information, Education & Communication (IEC) Mine Wastes & Tailing Fees Mining Technology and Geosciences Advancement Monitoring Trust Fund - Actual expenditure  Rehabilitation Cash Fund - Actual expenditure  Safety and Health Programs Social Development & Management (host and neighboring communities)  Total  Wellex Mining Corporation  Annual EPEP Environmental Trust Fund - Actual expenditure  Final Mine Rehabilitation and/or Decommissioning Fund - Actual expenditure Information, Education & Communication (IEC) Mine Wastes & Tailing Fees Mining Technology and Geosciences Advancement Monitoring Trust Fund - Actual expenditure Final Mine Rehabilitation and/or Decommissioning Fund - Actual expenditure Information, Education & Communication (IEC) Advancement Monitoring Trust Fund - Actual expenditure Rehabilitation Cash Fund - Actual expenditure  Rehabilitation Cash Fund - Actual expenditure  Rehabilitation Cash Fund - Actual expenditure  Rehabilitation Cash Fund - Actual expenditure  Rehabilitation Cash Fund - Actual expenditure  Safety and Health Programs  Social Development & Management (host and neighboring communities)   |                  | Safety and Health Programs                    | -                 |
| Techiron Resources, Inc.  Annual EPEP Environmental Trust Fund - Actual expenditure Final Mine Rehabilitation and/or Decommissioning Fund - Actual expenditure Information, Education & Communication (IEC) Mine Wastes & Tailing Fees Mining Technology and Geosciences Advancement Monitoring Trust Fund - Actual expenditure  Rehabilitation Cash Fund - Actual expenditure  Safety and Health Programs Social Development & Management (host and neighboring communities)  Total  Annual EPEP Environmental Trust Fund - Actual expenditure  Final Mine Rehabilitation and/or Decommissioning Fund - Actual expenditure  Information, Education & Communication (IEC) Mine Wastes & Tailing Fees Mining Technology and Geosciences Advancement Monitoring Trust Fund - Actual expenditure  Rehabilitation Cash Fund - Actual expenditure  Rehabilitation Trust Fund - Actual expenditure  Annual EPEP Actual expenditure Information, Education & Communication (IEC) Aline Wastes & Tailing Fees Mining Technology and Geosciences Advancement Monitoring Trust Fund - Actual expenditure  Rehabilitation Cash Fund - Actual expenditure  Rehabilitation Cash Fund - Actual expenditure  Safety and Health Programs  Social Development & Management (host and neighboring communities)   |                  | •       | -                 |
| Annual EPEP Environmental Trust Fund - Actual expenditure Final Mine Rehabilitation and/or Decommissioning Fund - Actual expenditure Information, Education & Communication (IEC) Mine Wastes & Tailing Fees   | Total            |   | -                 |
| Environmental Trust Fund - Actual expenditure  Final Mine Rehabilitation and/or Decommissioning Fund - Actual expenditure  Information, Education & Communication (IEC)  Mine Wastes & Tailing Fees  Mining Technology and Geosciences Advancement  Monitoring Trust Fund - Actual expenditure  Rehabilitation Cash Fund - Actual expenditure  Safety and Health Programs  Social Development & Management (host and neighboring communities)  Total  Annual EPEP  Environmental Trust Fund - Actual expenditure  Final Mine Rehabilitation and/or Decommissioning Fund - Actual expenditure  Information, Education & Communication (IEC)  Mine Wastes & Tailing Fees  Mining Technology and Geosciences Advancement  Monitoring Trust Fund - Actual expenditure  Rehabilitation Cash Fund - Actual expenditure  Rehabilitation Cash Fund - Actual expenditure  Rehabilitation Cash Fund - Actual expenditure  Safety and Health Programs  Social Development & Management (host and neighboring communities)   | Techiron Resou   | rces, Inc.                                    |                   |
| Final Mine Rehabilitation and/or Decommissioning Fund - Actual expenditure  Information, Education & Communication (IEC)  Mine Wastes & Tailing Fees  Mining Technology and Geosciences Advancement  Monitoring Trust Fund - Actual expenditure  Rehabilitation Cash Fund - Actual expenditure  Safety and Health Programs  Social Development & Management (host and neighboring communities)  Total  Wellex Mining Corporation  Annual EPEP  Environmental Trust Fund - Actual expenditure  Final Mine Rehabilitation and/or Decommissioning Fund - Actual expenditure  Information, Education & Communication (IEC)  Mine Wastes & Tailing Fees  Mining Technology and Geosciences Advancement  Monitoring Trust Fund - Actual expenditure  Rehabilitation Cash Fund - Actual expenditure  Rehabilitation Cash Fund - Actual expenditure  Safety and Health Programs  Social Development & Management (host and neighboring communities)  |                  | Annual EPEP                                   | -                 |
| Fund - Actual expenditure  Information, Education & Communication (IEC)  Mine Wastes & Tailing Fees  Mining Technology and Geosciences Advancement  Monitoring Trust Fund - Actual expenditure  Rehabilitation Cash Fund - Actual expenditure  Safety and Health Programs  Social Development & Management (host and neighboring communities)  Total  Wellex Mining Corporation  Annual EPEP  Environmental Trust Fund - Actual expenditure  Final Mine Rehabilitation and/or Decommissioning Fund - Actual expenditure  Information, Education & Communication (IEC)  Mine Wastes & Tailing Fees  Mining Technology and Geosciences Advancement  Monitoring Trust Fund - Actual expenditure  Rehabilitation Cash Fund - Actual expenditure  Safety and Health Programs  Social Development & Management (host and neighboring communities)  |                  | Environmental Trust Fund - Actual expenditure | -                 |
| Mine Wastes & Tailing Fees  Mining Technology and Geosciences Advancement  Monitoring Trust Fund - Actual expenditure  Rehabilitation Cash Fund - Actual expenditure  Safety and Health Programs  Social Development & Management (host and neighboring communities)  Total  Wellex Mining Corporation  Annual EPEP  Environmental Trust Fund - Actual expenditure  Final Mine Rehabilitation and/or Decommissioning Fund - Actual expenditure  Information, Education & Communication (IEC)  Mine Wastes & Tailing Fees  Mining Technology and Geosciences Advancement  Monitoring Trust Fund - Actual expenditure  Rehabilitation Cash Fund - Actual expenditure  Safety and Health Programs  Social Development & Management (host and neighboring communities)   |                  |   | -                 |
| Mining Technology and Geosciences Advancement  Monitoring Trust Fund - Actual expenditure - Rehabilitation Cash Fund - Actual expenditure - Safety and Health Programs - Social Development & Management (host and neighboring communities)  Total - Wellex Mining Corporation  Annual EPEP - Environmental Trust Fund - Actual expenditure - Final Mine Rehabilitation and/or Decommissioning Fund - Actual expenditure - Information, Education & Communication (IEC) - Mine Wastes & Tailing Fees - Mining Technology and Geosciences - Advancement - Monitoring Trust Fund - Actual expenditure - Rehabilitation Cash Fund - Actual expenditure - Safety and Health Programs - Social Development & Management (host and neighboring communities)  |                  | Information, Education & Communication (IEC)  | -                 |
| Advancement  Monitoring Trust Fund - Actual expenditure  Rehabilitation Cash Fund - Actual expenditure  Safety and Health Programs  Social Development & Management (host and neighboring communities)  Total  Annual EPEP  Environmental Trust Fund - Actual expenditure  Final Mine Rehabilitation and/or Decommissioning Fund - Actual expenditure  Information, Education & Communication (IEC)  Mine Wastes & Tailing Fees  Mining Technology and Geosciences Advancement  Monitoring Trust Fund - Actual expenditure  - Rehabilitation Cash Fund - Actual expenditure  Safety and Health Programs  Social Development & Management (host and neighboring communities)  |                  | Mine Wastes & Tailing Fees                    | -                 |
| Rehabilitation Cash Fund - Actual expenditure  Safety and Health Programs - Social Development & Management (host and neighboring communities)  Total  |                  | ~ · · · · · · · · · · · · · · · · · · ·       | -                 |
| Safety and Health Programs  Social Development & Management (host and neighboring communities)  Total  Mellex Mining Corporation  Annual EPEP  Environmental Trust Fund - Actual expenditure  Final Mine Rehabilitation and/or Decommissioning Fund - Actual expenditure  Information, Education & Communication (IEC)  Mine Wastes & Tailing Fees  Mining Technology and Geosciences Advancement  Monitoring Trust Fund - Actual expenditure  Rehabilitation Cash Fund - Actual expenditure  Safety and Health Programs  Social Development & Management (host and neighboring communities)   |                  | Monitoring Trust Fund - Actual expenditure    | -                 |
| Social Development & Management (host and neighboring communities)  Total  Wellex Mining Corporation  Annual EPEP  Environmental Trust Fund - Actual expenditure  Final Mine Rehabilitation and/or Decommissioning Fund - Actual expenditure  Information, Education & Communication (IEC)  Mine Wastes & Tailing Fees  Mining Technology and Geosciences Advancement  Monitoring Trust Fund - Actual expenditure  Rehabilitation Cash Fund - Actual expenditure  Safety and Health Programs  Social Development & Management (host and neighboring communities)   |                  | Rehabilitation Cash Fund - Actual expenditure | -                 |
| Total  Wellex Mining Corporation  Annual EPEP  |                  | Safety and Health Programs                    | -                 |
| Wellex Mining Corporation  Annual EPEP - Environmental Trust Fund - Actual expenditure - Environmental Trust Fund - Actual expenditure - Final Mine Rehabilitation and/or Decommissioning Fund - Actual expenditure - Information, Education & Communication (IEC) - Mine Wastes & Tailing Fees - Mining Technology and Geosciences Advancement - Monitoring Trust Fund - Actual expenditure - Rehabilitation Cash Fund - Actual expenditure - Safety and Health Programs - Social Development & Management (host and neighboring communities) - Final Programs - Social Development & Management (host and neighboring communities)   |                  |   | -                 |
| Annual EPEP - Environmental Trust Fund - Actual expenditure - Final Mine Rehabilitation and/or Decommissioning Fund - Actual expenditure Information, Education & Communication (IEC) - Mine Wastes & Tailing Fees - Mining Technology and Geosciences Advancement - Monitoring Trust Fund - Actual expenditure - Rehabilitation Cash Fund - Actual expenditure - Safety and Health Programs - Social Development & Management (host and neighboring communities)  | Total            |   | -                 |
| Environmental Trust Fund - Actual expenditure  Final Mine Rehabilitation and/or Decommissioning Fund - Actual expenditure  Information, Education & Communication (IEC)  Mine Wastes & Tailing Fees  Mining Technology and Geosciences Advancement  Monitoring Trust Fund - Actual expenditure  Rehabilitation Cash Fund - Actual expenditure  Safety and Health Programs  Social Development & Management (host and neighboring communities)  | Wellex Mining C  | Corporation                                   |                   |
| Final Mine Rehabilitation and/or Decommissioning Fund - Actual expenditure  Information, Education & Communication (IEC)  Mine Wastes & Tailing Fees  Mining Technology and Geosciences Advancement  Monitoring Trust Fund - Actual expenditure  Rehabilitation Cash Fund - Actual expenditure  Safety and Health Programs  Social Development & Management (host and neighboring communities)   |                  | Annual EPEP                                   | -                 |
| Fund - Actual expenditure  Information, Education & Communication (IEC)  Mine Wastes & Tailing Fees  Mining Technology and Geosciences Advancement  Monitoring Trust Fund - Actual expenditure  Rehabilitation Cash Fund - Actual expenditure  Safety and Health Programs  Social Development & Management (host and neighboring communities)  |                  | Environmental Trust Fund - Actual expenditure | -                 |
| Mine Wastes & Tailing Fees  Mining Technology and Geosciences Advancement  Monitoring Trust Fund - Actual expenditure  Rehabilitation Cash Fund - Actual expenditure  Safety and Health Programs  Social Development & Management (host and neighboring communities)   |                  | · ·   | -                 |
| Mining Technology and Geosciences Advancement  Monitoring Trust Fund - Actual expenditure  Rehabilitation Cash Fund - Actual expenditure  Safety and Health Programs  Social Development & Management (host and neighboring communities)   |                  | Information, Education & Communication (IEC)  | -                 |
| Advancement  Monitoring Trust Fund - Actual expenditure  |                  | Mine Wastes & Tailing Fees                    | -                 |
| Rehabilitation Cash Fund - Actual expenditure - Safety and Health Programs - Social Development & Management (host and neighboring communities) -  |                  | •       | -                 |
| Safety and Health Programs - Social Development & Management (host and neighboring communities) -  |                  | Monitoring Trust Fund - Actual expenditure    | -                 |
| Social Development & Management (host and - neighboring communities)   |                  | Rehabilitation Cash Fund - Actual expenditure | -                 |
| neighboring communities)   |                  | Safety and Health Programs                    | -                 |
| Total -  |                  |   | <u> </u>          |
|  | Total            |   | -                 |

| 2015           |  | per agency amount |
|----------------|--|-------------------|
| Westernshore N | lickel Corporation   |                   |
|                | Annual EPEP  | -                 |
|                | Environmental Trust Fund - Actual expenditure                              | -                 |
|                | Final Mine Rehabilitation and/or Decommissioning Fund - Actual expenditure | -                 |
|                | Information, Education & Communication (IEC)                               | -                 |
|                | Mine Wastes & Tailing Fees   | -                 |
|                | Mining Technology and Geosciences<br>Advancement                           | -                 |
|                | Monitoring Trust Fund - Actual expenditure                                 | -                 |
|                | Rehabilitation Cash Fund - Actual expenditure                              | -                 |
|                | Safety and Health Programs   | -                 |
|                | Social Development & Management (host and neighboring communities)         | -                 |
| Total          |  | -                 |
| Total metallic |  | 14,190,886        |
| Non-metallic   |  |                   |
| Eagle Cement C | Corporation  |                   |
|                | Annual EPEP  | 15,084,600        |
|                | Environmental Trust Fund - Actual expenditure                              | -                 |
|                | Final Mine Rehabilitation and/or Decommissioning Fund - Actual expenditure | -                 |
|                | Information, Education & Communication (IEC)                               | _                 |
|                | Mine Wastes & Tailing Fees   |                   |
|                | Mining Technology and Geosciences Advancement                              | -                 |
|                | Monitoring Trust Fund - Actual expenditure                                 | -                 |
|                | Rehabilitation Cash Fund - Actual expenditure                              | -                 |
|                | Safety and Health Programs   | 4,817,774         |
|                | Social Development & Management (host and neighboring communities)         | -                 |
| Total          |  | 19,902,374        |
|                | lic  | 19,902,374        |

| 2016   | per agency amount |
|--|-------------------|
| Metallic   |                   |
| Adnama Mining Resources Incorporated                                       |                   |
| Annual EPEP  | -                 |
| Environmental Trust Fund - Actual expenditure                              | -                 |
| Final Mine Rehabilitation and/or Decommissioning Fund - Actual expenditure | -                 |
| Information, Education & Communication (IEC)                               | 1,717,033         |
| Mine Wastes & Tailing Fees   | -                 |

| 2016           |  | per agency amount |
|----------------|--|-------------------|
|                | Mining Technology and Geosciences<br>Advancement                           | 1,010,279         |
|                | Monitoring Trust Fund - Actual expenditure                                 | -                 |
|                | Rehabilitation Cash Fund - Actual expenditure                              | -                 |
|                | Safety and Health Programs   | 2,666,650         |
|                | Social Development & Management (host and neighboring communities)         | 7,580,148         |
| Total          |  | 12,974,110        |
| Century Peak   | Corporation - Casiguran  |                   |
|                | Annual EPEP  | -                 |
|                | Environmental Trust Fund - Actual expenditure                              | -                 |
|                | Final Mine Rehabilitation and/or Decommissioning Fund - Actual expenditure | -                 |
|                | Information, Education & Communication (IEC)                               | -                 |
|                | Mine Wastes & Tailing Fees   | -                 |
|                | Mining Technology and Geosciences Advancement                              | -                 |
|                | Monitoring Trust Fund - Actual expenditure                                 |                   |
|                | Rehabilitation Cash Fund - Actual expenditure                              | _                 |
|                | Safety and Health Programs   | _                 |
|                | Social Development & Management (host and neighboring communities)         | -                 |
| Total          |  |                   |
|                | Corporation - Esperanza  |                   |
|                | Annual EPEP  |                   |
|                | Environmental Trust Fund - Actual expenditure                              | -                 |
|                | Final Mine Rehabilitation and/or Decommissioning Fund - Actual expenditure | -                 |
|                | Information, Education & Communication (IEC)                               |                   |
|                | Mine Wastes & Tailing Fees   |                   |
|                | Mining Technology and Geosciences Advancement                              | -                 |
|                | Monitoring Trust Fund - Actual expenditure                                 |                   |
|                | Rehabilitation Cash Fund - Actual expenditure                              |                   |
|                | Safety and Health Programs   |                   |
|                | Social Development & Management (host and neighboring communities)         | -                 |
| Total          | ,  | -                 |
| Citinickel Min | es and Development Corp.   |                   |
|                | Annual EPEP  | -                 |
|                | Environmental Trust Fund - Actual expenditure                              | -                 |
|                | Final Mine Rehabilitation and/or Decommissioning Fund - Actual expenditure | -                 |
|                | Information, Education & Communication (IEC)                               | -                 |
|                | Mine Wastes & Tailing Fees   | -                 |
|                | Mining Technology and Geosciences Advancement                              | -                 |
|                | Monitoring Trust Fund - Actual expenditure                                 | _                 |
|                | Rehabilitation Cash Fund - Actual expenditure                              |                   |
|                | Safety and Health Programs   |                   |
|                | Salety and House Hogianis  |                   |

| 2016                       |  | per agency amount |
|----------------------------|--|-------------------|
|                            | Social Development & Management (host and neighboring communities)         | -                 |
| Total                      |  | -                 |
| CTP Construction           | n and Mining Corporation - Adlay   |                   |
|                            | Annual EPEP  | -                 |
|                            | Environmental Trust Fund - Actual expenditure                              | -                 |
|                            | Final Mine Rehabilitation and/or Decommissioning Fund - Actual expenditure | -                 |
|                            | Information, Education & Communication (IEC)                               | -                 |
|                            | Mine Wastes & Tailing Fees   | -                 |
|                            | Mining Technology and Geosciences Advancement                              | -                 |
|                            | Monitoring Trust Fund - Actual expenditure                                 | -                 |
|                            | Rehabilitation Cash Fund - Actual expenditure                              | -                 |
|                            | Safety and Health Programs   | -                 |
|                            | Social Development & Management (host and neighboring communities)         | -                 |
| Total                      |  | -                 |
| CTP Construction           | n and Mining Corporation - Dahican   |                   |
|                            | Annual EPEP  | -                 |
|                            | Environmental Trust Fund - Actual expenditure                              | -                 |
|                            | Final Mine Rehabilitation and/or Decommissioning Fund - Actual expenditure | -                 |
|                            | Information, Education & Communication (IEC)                               | -                 |
|                            | Mine Wastes & Tailing Fees   | -                 |
|                            | Mining Technology and Geosciences Advancement                              | -                 |
|                            | Monitoring Trust Fund - Actual expenditure                                 | -                 |
|                            | Rehabilitation Cash Fund - Actual expenditure                              | -                 |
|                            | Safety and Health Programs   | -                 |
|                            | Social Development & Management (host and neighboring communities)         | -                 |
| Total                      |  | -                 |
| Eramen Miner-<br>als, Inc. |  |                   |
|                            | Annual EPEP  | -                 |
|                            | Environmental Trust Fund - Actual expenditure                              | -                 |
|                            | Final Mine Rehabilitation and/or Decommissioning Fund - Actual expenditure | -                 |
|                            | Information, Education & Communication (IEC)                               | -                 |
|                            | Mine Wastes & Tailing Fees   | -                 |
|                            | Mining Technology and Geosciences<br>Advancement                           | -                 |
|                            | Monitoring Trust Fund - Actual expenditure                                 | -                 |
|                            | Rehabilitation Cash Fund - Actual expenditure                              | -                 |
|                            | Safety and Health Programs   | -                 |
|                            | Social Development & Management (host and neighboring communities)         | -                 |
| Total                      |  | _                 |

PwC

| 2016               |  | per agency amount |
|--------------------|--|-------------------|
| Ore Asia Mining 8  | Development Corporation  |                   |
|                    | Annual EPEP  | -                 |
|                    | Environmental Trust Fund - Actual expenditure                              | -                 |
|                    | Final Mine Rehabilitation and/or Decommissioning Fund - Actual expenditure | -                 |
|                    | Information, Education & Communication (IEC)                               | -                 |
|                    | Mine Wastes & Tailing Fees   | -                 |
|                    | Mining Technology and Geosciences Advancement                              | -                 |
|                    | Monitoring Trust Fund - Actual expenditure                                 | -                 |
|                    | Rehabilitation Cash Fund - Actual expenditure                              | -                 |
|                    | Safety and Health Programs   | -                 |
|                    | Social Development & Management (host and neighboring communities)         | -                 |
| Total              |  | -                 |
| Oriental Synergy   | Mining Corporation   |                   |
|                    | Annual EPEP  | -                 |
|                    | Environmental Trust Fund - Actual expenditure                              | -                 |
|                    | Final Mine Rehabilitation and/or Decommissioning Fund - Actual expenditure | -                 |
|                    | Information, Education & Communication (IEC)                               | -                 |
|                    | Mine Wastes & Tailing Fees   | -                 |
|                    | Mining Technology and Geosciences<br>Advancement                           | -                 |
|                    | Monitoring Trust Fund - Actual expenditure                                 | -                 |
|                    | Rehabilitation Cash Fund - Actual expenditure                              | -                 |
|                    | Safety and Health Programs   | -                 |
|                    | Social Development & Management (host and neighboring communities)         | -                 |
| Total              |  | -                 |
| Oriental Vision Mi | ining Philippines Corporation  |                   |
|                    | Annual EPEP  | -                 |
|                    | Environmental Trust Fund - Actual expenditure                              | -                 |
|                    | Final Mine Rehabilitation and/or Decommissioning Fund - Actual expenditure | -                 |
|                    | Information, Education & Communication (IEC)                               | -                 |
|                    | Mine Wastes & Tailing Fees   | -                 |
|                    | Mining Technology and Geosciences<br>Advancement                           | -                 |
|                    | Monitoring Trust Fund - Actual expenditure                                 | -                 |
|                    | Rehabilitation Cash Fund - Actual expenditure                              | -                 |
|                    | Safety and Health Programs   | -                 |
|                    | Social Development & Management (host and neighboring communities)         | -                 |
| Total              |  | -                 |
| Philippine Mining  | Development Corporation  |                   |
|                    | Annual EPEP  | -                 |
|                    | Environmental Trust Fund - Actual expenditure                              | -                 |
|                    | Final Mine Rehabilitation and/or Decommissioning Fund - Actual expenditure | _                 |
|                    | Information, Education & Communication (IEC)                               | -                 |

| 2016                         |  | per agency amount |
|------------------------------|--|-------------------|
|                              | Mine Wastes & Tailing Fees   |                   |
|                              | Mining Technology and Geosciences Advancement                              | -                 |
|                              | Monitoring Trust Fund - Actual expenditure                                 | -                 |
|                              | Rehabilitation Cash Fund - Actual expenditure                              | -                 |
|                              | Safety and Health Programs   | -                 |
|                              | Social Development & Management (host and neighboring communities)         | -                 |
| Total                        |  | -                 |
| Techiron Resources, Inc.     |  |                   |
|                              | Annual EPEP  | -                 |
|                              | Environmental Trust Fund - Actual expenditure                              | -                 |
|                              | Final Mine Rehabilitation and/or Decommissioning Fund - Actual expenditure | -                 |
|                              | Information, Education & Communication (IEC)                               | -                 |
|                              | Mine Wastes & Tailing Fees   | -                 |
|                              | Mining Technology and Geosciences<br>Advancement                           | -                 |
|                              | Monitoring Trust Fund - Actual expenditure                                 | -                 |
|                              | Rehabilitation Cash Fund - Actual expenditure                              | -                 |
|                              | Safety and Health Programs   | -                 |
|                              | Social Development & Management (host and neighboring communities)         | -                 |
| Total                        |  | -                 |
| Wellex Mining<br>Corporation |  |                   |
|                              | Annual EPEP  | -                 |
|                              | Environmental Trust Fund - Actual expenditure                              | -                 |
|                              | Final Mine Rehabilitation and/or Decommissioning Fund - Actual expenditure | -                 |
|                              | Information, Education & Communication (IEC)                               | -                 |
|                              | Mine Wastes & Tailing Fees   | -                 |
|                              | Mining Technology and Geosciences Advancement                              | -                 |
|                              | Monitoring Trust Fund - Actual expenditure                                 | -                 |
|                              | Rehabilitation Cash Fund - Actual expenditure                              | -                 |
|                              | Safety and Health Programs   | -                 |
|                              | Social Development & Management (host and neighboring communities)         | -                 |
| Total                        |  | -                 |
| Westernshore Ni              | ckel Corporation   |                   |
|                              | Annual EPEP  | 12,316,742        |
|                              | Environmental Trust Fund - Actual expenditure                              | -                 |
|                              | Final Mine Rehabilitation and/or Decommissioning Fund - Actual expenditure | -                 |
|                              | Information, Education & Communication (IEC)                               | -                 |
|                              | Mine Wastes & Tailing Fees   | -                 |
|                              | Mining Technology and Geosciences Advancement                              | -                 |
|                              | Monitoring Trust Fund - Actual expenditure                                 | -                 |
|                              | Rehabilitation Cash Fund - Actual expenditure                              | 2,159,145         |

| 2016            |  | per agency amount |
|-----------------|--|-------------------|
|                 | Safety and Health Programs   | -                 |
|                 | Social Development & Management (host and neighboring communities)         |                   |
| Total           |  | 14,475,887        |
| Total Metallic  |  | 27,449,997        |
| Non-metallic    |  |                   |
| Eagle Cement C  | Corporation  |                   |
|                 | Annual EPEP  | 13,975,000        |
|                 | Environmental Trust Fund - Actual expenditure                              | -                 |
|                 | Final Mine Rehabilitation and/or Decommissioning Fund - Actual expenditure | -                 |
|                 | Information, Education & Communication (IEC)                               | 1,218,302         |
|                 | Mine Wastes & Tailing Fees   | -                 |
|                 | Mining Technology and Geosciences<br>Advancement                           | 471,039           |
|                 | Monitoring Trust Fund - Actual expenditure                                 | -                 |
|                 | Rehabilitation Cash Fund - Actual expenditure                              | -                 |
|                 | Safety and Health Programs   | 7,246,340         |
|                 | Social Development & Management (host and neighboring communities)         | 3,838,607         |
| Total           |  | 26,749,288        |
| Republic Cemer  | nt and Building Materials, Inc.  |                   |
|                 | Annual EPEP  | 12,206,186        |
|                 | Environmental Trust Fund - Actual expenditure                              | -                 |
|                 | Final Mine Rehabilitation and/or Decommissioning Fund - Actual expenditure | -                 |
|                 | Information, Education & Communication (IEC)                               | 721,941           |
|                 | Mine Wastes & Tailing Fees   | -                 |
|                 | Mining Technology and Geosciences<br>Advancement                           | 481,294           |
|                 | Monitoring Trust Fund - Actual expenditure                                 | -                 |
|                 | Rehabilitation Cash Fund - Actual expenditure                              | -                 |
|                 | Safety and Health Programs   | 1,028,000         |
|                 | Social Development & Management (host and neighboring communities)         | 3,609,705         |
| Total           |  | 18,047,126        |
| Total Non-metal | lic  | 44,796,414        |

# IV. LGUs in focus

The details of LGU reconciliation results and corresponding analysis are presented in this section. Share in national wealth, MGB releases and DBM allocation are also covered in this section.

The succeeding tables itemize LGU reconciled amounts with corresponding mapping to regions, provinces and municipalities. The unreconciled amounts are presented in Section VIII, *Discrepancies*, of this chapter.

Table 134. Summary of reconciled LGU collections disaggregated per region

| 2015                 | Reconciled amount |
|----------------------|-------------------|
| CAR                  | 21,867,988        |
| NCR                  | 13,873,437        |
| Region I             | 359,140           |
| Region II            | 8,464,245         |
| Region III           | 1,175             |
| CALABARZON           | 15,930,212        |
| MIMAROPA             | 35,483,689        |
| Region V             | 54,973,229        |
| Region VII           | 92,143,834        |
| Region VIII          | 925,190           |
| Region XIII (Caraga) | 185,599,458       |
| Total                | 429,621,597       |

| 2016                 | Reconciled amount |
|----------------------|-------------------|
| CAR                  | 59,353,202        |
| NCR                  | 9,676,374         |
| Region I             | 443,871           |
| Region II            | 251,302,187       |
| Region III           | 650               |
| CALABARZON           | 219,934           |
| MIMAROPA             | 38,997,702        |
| Region V             | 52,308,116        |
| Region VII           | 67,992,238        |
| Region XIII (Caraga) | 236,455,632       |
| Total                | 716,749,906       |

Table 135. Summary of reconciled LGU collections disaggregated by province

| 2015        | Province          | Reconciled amount |
|-------------|-------------------|-------------------|
| CAR         | Benguet           | 21,867,988        |
| NCR         | Metro Manila      | 13,873,437        |
| Region I    | La Union          | 359,140           |
| Region II   | Nueva Vizcaya     | 8,464,245         |
| Region III  | Zambales          | 1,175             |
| CALABARZON  | Rizal             | 15,930,212        |
| MIMAROPA    | Palawan           | 35,483,689        |
| Region V    | Masbate           | 54,973,229        |
| Region VII  | Cebu              | 92,143,834        |
| Region VIII | Eastern Samar     | 41,156            |
|             | Leyte             | 884,034           |
| Region XIII | Agusan del Norte  | 42,131,738        |
| (Caraga)    | Dinagat Islands   | 34,054,550        |
|             | Surigao del Norte | 103,413,170       |
|             | Surigao del Sur   | 6,000,000         |
| Total       |                   | 429,621,597       |

| 2016        | Province          | Reconciled amount |
|-------------|-------------------|-------------------|
| CAR         | Benguet           | 59,353,202        |
| NCR         | Metro Manila      | 9,676,374         |
| Region I    | llocos Norte      | 39,401            |
|             | La Union          | 404,470           |
| Region II   | Nueva Vizcaya     | 251,302,187       |
| Region III  | Zambales          | 650               |
| CALABARZON  | Rizal             | 219,934           |
| MIMAROPA    | Palawan           | 38,997,702        |
| Region V    | Masbate           | 52,308,116        |
| Region VII  | Cebu              | 67,992,238        |
| Region XIII | Agusan del Norte  | 36,006,386        |
| (Caraga)    | Dinagat Islands   | 26,235,428        |
|             | Surigao del Norte | 144,551,496       |
|             | Surigao del Sur   | 29,662,322        |
| Total       |                   | 716,749,906       |

Table 136. Summary of reconciled LGU collections disaggregated by municipality/city

| 2015 | Province     | Municipality/City | Reconciled amount |
|------|--------------|-------------------|-------------------|
| CAR  | Benguet      | Baguio City       | 12,179            |
|      |              | Itogon            | 17,965,991        |
|      |              | Tuba              | 3,889,818         |
| NCR  | Metro Manila | Pasig City        | 9,041,186         |
|      |              | Taguig City       | 4,832,251         |

| 2015        | Province          | Municipality/City | Reconciled amount |
|-------------|-------------------|-------------------|-------------------|
| Region I    | La Union          | San Fernando City | 359,140           |
| Region II   | Nueva Vizcaya     | Kasibu            | 8,464,245         |
| Region III  | Zambales          | Santa Cruz        | 1,175             |
| CALABARZON  | Rizal             | Antipolo City     | 15,930,212        |
| MIMAROPA    | Palawan           | Not applicable    | 7,761,152         |
|             |                   | Bataraza          | 27,722,537        |
| Region V    | Masbate           | Aroroy            | 54,973,229        |
| Region VII  | Cebu              | Toledo City       | 92,143,834        |
| Region VIII | Eastern Samar     | Guiuan            | 41,156            |
|             | Leyte             | Macarthur         | 884,034           |
| Region XIII | Agusan del Norte  | Tubay             | 42,131,738        |
| (Caraga)    | Dinagat Islands   | Not applicable    | 3,566,286         |
|             |                   | Cagdianao         | 28,072,738        |
|             |                   | Loreto            | 2,356,318         |
|             |                   | Libjo             | 59,208            |
|             | Surigao del Norte | Claver            | 64,531,471        |
|             |                   | Mainit            | 677,898           |
|             |                   | Surigao City      | 44,471            |
|             |                   | Tagana-an         | 35,341,918        |
|             |                   | Tubod             | 2,817,412         |
|             | Surigao del Sur   | Carrascal         | 6,000,000         |
| Total       |                   |                   | 429,621,597       |

| Province      | Municipality/City  | Reconciled amount  |
|---------------|--|--|
| Benguet       | Baguio City  | 12,179   |
|               | Mankayan   | 8,829,344  |
|               | Itogon   | 43,906,875   |
|               | Tuba   | 6,604,804  |
| Metro Manila  | Makati City  | 292,155  |
|               | Paranaque City   | 339,393  |
|               | Pasig City   | 7,074,325  |
|               | Taguig City  | 1,970,501  |
| Ilocos Norte  | Curimao  | 39,401   |
| La Union      | San Fernando City  | 404,470  |
| Nueva Vizcaya | Kasibu   | 228,833,501  |
|               | Quezon   | 22,468,686   |
| Zambales      | Santa Cruz   | 650  |
| Rizal         | Antipolo City  | 219,934  |
| Palawan       | Bataraza   | 38,997,702   |
| Masbate       | Aroroy   | 52,308,116   |
| Cebu          | Toledo City  | 67,992,238   |
|               | Benguet  Metro Manila  Ilocos Norte La Union Nueva Vizcaya  Zambales Rizal Palawan Masbate | Benguet         Baguio City           Mankayan         Itogon           Tuba         Metro Manila           Metro Manila         Makati City           Paranaque City         Pasig City           Taguig City         Taguig City           Ilocos Norte         Curimao           La Union         San Fernando City           Nueva Vizcaya         Kasibu           Quezon           Zambales         Santa Cruz           Rizal         Antipolo City           Palawan         Bataraza           Masbate         Aroroy |

| 2016        | Province          | Municipality/City | Reconciled amount |
|-------------|-------------------|-------------------|-------------------|
| Region XIII | Surigao del Norte | Claver            | 58,040,948        |
| (Caraga)    |                   | Surigao City      | 53,093            |
|             |                   | Mainit            | 3,147,830         |
|             |                   | Tagana-an         | 16,257,982        |
|             |                   | Tubod             | 67,051,643        |
|             | Surigao del Sur   | Carrascal         | 29,662,322        |
|             | Agusan del Norte  | Tubay             | 36,006,386        |
|             | Dinagat Islands   | Not applicable    | 6,714,935         |
|             |                   | Cagdianao         | 18,627,552        |
|             |                   | Loreto            | 823,287           |
|             |                   | Libjo             | 69,654            |
| Total       |                   |                   | 716,749,906       |

Table 137. Summary of reconciled LGU collections per region, segregated per participating entity

| 2015   | Amount - Mining |
|--|-----------------|
| CAR  |                 |
| Philex Mining Corporation  | 21,867,988      |
| NCR  |                 |
| Cagdianao Mining Corporation                                       | 874,162         |
| Philex Mining Corporation  | 9,041,186       |
| Rio Tuba Nickel Mining Corporation                                 | 1,934,434       |
| Taganito Mining Corporation  | 2,023,655       |
| Region I   |                 |
| Philex Mining Corporation  | 359,140         |
| Region II  |                 |
| Oceana Gold (Philippines), Inc.                                    | 8,464,245       |
| Region III   |                 |
| LNL Archipelago Minerals, Inc.                                     | 1,175           |
| CALABARZON   |                 |
| Concrete Aggregates Corp.  | 131,210         |
| Solid Cement Corp.   | 15,799,002      |
| MIMAROPA   |                 |
| Rio Tuba Nickel Mining Corporation                                 | 35,483,689      |
| Region V   |                 |
| Filminera Resources Corporation                                    | 54,973,229      |
| Region VII   |                 |
| Carmen Copper Corporation  | 92,143,834      |
| Region VIII  |                 |
| Hinatuan Mining Corporation  | 41,156          |
| Leyte Iron Sand Mining Corporation                                 | 884,034         |
| Region XIII (CARAGA)   |                 |
| AAM-Phil Natural Resources Exploration and Development Corporation | 3,566,286       |
| Agata Mining Ventures Inc.   | 1,286,685       |
| Cagdianao Mining Corporation                                       | 28,072,738      |
| Greenstone Resources Corporation                                   | 3,516,041       |
| Carrascal Nickel Corporation                                       | 6,000,000       |

| 2015                                      | Amount - Mining |
|---|-----------------|
| Hinatuan Mining Corporation               | 35,341,918      |
| Krominco Inc.                             | 658,091         |
| Libjo Mining Corporation                  | 59,208          |
| Platinum Group Metals Corporation         | 303,444         |
| Sinosteel Phils. H. Y. Mining Corporation | 1,698,227       |
| SR Metals, Inc.                           | 40,845,053      |
| Taganito Mining Corporation               | 64,251,767      |
| Total                                     | 429,621,597     |

| 2016   | Amount - Mining |
|--|-----------------|
| CAR  |                 |
| Lepanto Consolidated Mining Company                                | 8,829,344       |
| Philex Mining Corporation  | 50,523,858      |
| NCR  |                 |
| Cagdianao Mining Corporation                                       | 667,951         |
| Philex Mining Corporation  | 7,074,325       |
| Platinum Group Metals Corporation                                  | 631,548         |
| Taganito Mining Corporation  | 1,302,550       |
| Region I   |                 |
| Philex Mining Corporation  | 443,871         |
| Region II  |                 |
| FCF Minerals Corporation   | 22,468,686      |
| Oceana Gold (Philippines), Inc.                                    | 228,833,501     |
| Region III   |                 |
| LNL Archipelago Minerals, Inc.                                     | 650             |
| CALABARZON   |                 |
| Concrete Aggregates Corp.  | 219,934         |
| MIMAROPA   |                 |
| Rio Tuba Nickel Mining Corporation                                 | 38,997,702      |
| Region V   |                 |
| Filminera Resources Corporation                                    | 52,308,116      |
| Region VII   |                 |
| Carmen Copper Corporation  | 67,992,238      |
| Region VIII  |                 |
| Leyte Iron Sand Mining Corporation                                 | 6,714,935       |
| Region XIII (CARAGA)   | 6,510,575       |
| AAM-Phil Natural Resources Exploration and Development Corporation | 18,627,552      |
| Agata Mining Ventures Inc.   | 29,662,322      |
| Cagdianao Mining Corporation                                       | 70,217,467      |
| Carrascal Nickel Corporation                                       | 16,257,982      |
| Greenstone Resources Corporation                                   | 183,055         |
| Hinatuan Mining Corporation  | 69,654          |
| Krominco Inc.  | 12,368,666      |
| Libjo Mining Corporation   | 640,232         |
| Pacific Nickel Phils., Inc.  | 29,495,811      |
| Platinum Group Metals Corporation                                  | 45,707,381      |
| Sinosteel Phils. H. Y. Mining Corporation                          | 640,232         |

| 2016                        | Amount - Mining |
|-----------------------------|-----------------|
| SR Metals, Inc.             | 29,495,811      |
| Taganito Mining Corporation | 45,707,381      |
| Total                       | 716,749,906     |

Table 138. LGU collections per region and municipality/city

| 2015   | Reconciled amount |
|--|-------------------|
| AAM-Phil Natural Resources Exploration and Development Corporation |                   |
| Region XIII (Caraga)   |                   |
| Dinagat Islands  | 3,566,286         |
| Agata Mining Ventures, Inc.  |                   |
| Region XIII (Caraga)   |                   |
| Tubay  | 1,286,685         |
| Cagdianao Mining Corporation                                       |                   |
| NCR  |                   |
| Taguig City  | 874,162           |
| Region XIII (Caraga)   |                   |
| Cagdianao  | 28,072,738        |
| Carmen Copper Corporation  |                   |
| Region VII   |                   |
| Toledo City  | 92,143,834        |
| Carrascal Nickel Corporation                                       |                   |
| Region XIII (Caraga)   |                   |
| Carrascal  | 6,000,000         |
| Concrete Aggregates Corp.  |                   |
| CALABARZON   |                   |
| Antipolo City  | 131,210           |
| Filminera Resources Corporation                                    |                   |
| Region V   |                   |
| Aroroy   | 54,973,229        |
| Greenstone Resources Corporation                                   |                   |
| Region XIII (Caraga)   |                   |
| Mainit   | 677,898           |
| Surigao City   | 20,731            |
| Tubod  | 2,817,412         |
| Hinatuan Mining Corporation  |                   |
| Region VIII  |                   |
| Guiuan   | 41,156            |
| Region XIII (Caraga)   |                   |
| Tagana-an  | 35,341,918        |
| Leyte Ironsand Mining Corporation                                  |                   |
| Region VIII  |                   |
| Macarthur  | 658,091           |
| Libjo Mining Corporation   | ,                 |
| Region XIII (Caraga)   |                   |
| Libjo  | 884,034           |
| <del></del> ,-   |                   |

| 2015                                      | Reconciled amount |
|---|-------------------|
| LNL Archipelago Minerals, Inc.            |                   |
| Region III                                |                   |
| Santa Cruz                                | 1,175             |
| Oceana Gold (Philippines), Inc.           |                   |
| Region II                                 |                   |
| Kasibu                                    | 8,464,245         |
| Philex Mining Corporation                 |                   |
| CAR                                       |                   |
| Baguio City                               | 12,179            |
| Itogon                                    | 17,965,991        |
| Tuba                                      | 3,889,818         |
| NCR                                       |                   |
| Pasig City                                | 9,041,186         |
| Region I                                  |                   |
| San Fernando City                         | 359,140           |
| Platinum Group Metals Corporation         |                   |
| Region XIII (Caraga)                      |                   |
| Claver                                    | 303,444           |
| Rio Tuba Nickel Mining Corporation        |                   |
| MIMAROPA                                  |                   |
| Bataraza                                  | 35,483,689        |
| NCR                                       |                   |
| Taguig City                               | 1,934,434         |
| Sinosteel Phils. H. Y. Mining Corporation |                   |
| Region XIII (Caraga)                      |                   |
| Loreto                                    | 1,698,227         |
| Solid Cement Corp.                        |                   |
| CALABARZON                                |                   |
| Antipolo City                             | 15,799,002        |
| SR Metals, Inc                            |                   |
| Region XIII (Caraga)                      |                   |
| Tubay                                     | 40,845,053        |
| Taganito Mining Corporation               |                   |
| NCR                                       |                   |
| Taguig City                               | 2,023,655         |
| Region XIII (Caraga)                      |                   |
| Claver                                    | 64,228,027        |
| Surigao City                              | 23,740            |
| Total                                     | 429,621,597       |

| 2016   | Reconciled amount |
|--|-------------------|
| AAM-Phil Natural Resources Exploration and Development Corporation |                   |
| Region XIII (Caraga)   |                   |
| Dinagat Islands  | 6,714,935         |
| Agata Mining Ventures, Inc.  |                   |
| Region XIII (Caraga)   |                   |
| Tubay  | 6,510,575         |

| 2016                                | Reconciled amount |
|-------------------------------------|-------------------|
| Cagdianao Mining Corporation        |                   |
| NCR                                 |                   |
| Taguig City                         | 667,951           |
| Region XIII (Caraga)                |                   |
| Cagdianao                           | 18,627,552        |
| Carmen Copper Corporation           |                   |
| Region VII                          |                   |
| Toledo City                         | 67,992,238        |
| Carrascal Nickel Corporation        |                   |
| Region XIII (Caraga)                |                   |
| Carrascal                           | 29,662,322        |
| Concrete Aggregates Corp.           |                   |
| CALABARZON                          |                   |
| Antipolo City                       | 219,934           |
| FCF Minerals Corporation            |                   |
| Region II                           |                   |
| Quezon                              | 22,468,686        |
| Filminera Resources Corporation     |                   |
| Region V                            |                   |
| Aroroy                              | 52,308,116        |
| Greenstone Resources Corporation    |                   |
| Region XIII (Caraga)                |                   |
| Mainit                              | 3,147,830         |
| Surigao City                        | 17,994            |
| Tubod                               | 67,051,643        |
| Hinatuan Mining Corporation         |                   |
| Region XIII (Caraga)                |                   |
| Tagana-an                           | 16,257,982        |
| Krominco Inc.                       |                   |
| Region XIII (Caraga)                |                   |
| Loreto                              | 183,055           |
| Lepanto Consolidated Mining Company |                   |
| CAR                                 |                   |
| Mankayan                            | 8,829,344         |
| Libjo Mining Corporation            |                   |
| Region XIII (Caraga)                |                   |
| Libjo                               | 69,654            |
| LNL Archipelago Minerals, Inc.      |                   |
| Region III                          |                   |
| Santa Cruz                          | 650               |
| Oceana Gold (Philippines), Inc.     |                   |
| Region II                           |                   |
| Kasibu                              | 228,833,501       |
| Philex Mining Corporation           |                   |
| CAR                                 |                   |
| Baguio                              | 12,179            |
| Itogon                              | 43,906,875        |
| Tuba                                | 6,604,804         |

| 2016                                      | Reconciled amount |
|---|-------------------|
| NCR                                       |                   |
| Pasig City                                | 7,074,325         |
| Region I                                  |                   |
| Curimao                                   | 39,401            |
| San Fernando City                         | 404,470           |
| Platinum Group Metals Corporation         |                   |
| NCR                                       |                   |
| Makati City                               | 292,155           |
| Paranaque City                            | 339,393           |
| Region XIII (Caraga)                      |                   |
| Claver                                    | 12,368,666        |
| Rio Tuba Nickel Mining Corporation        |                   |
| MIMAROPA                                  |                   |
| Bataraza                                  | 38,997,702        |
| Sinosteel Phils. H. Y. Mining Corporation |                   |
| Region XIII (Caraga)                      |                   |
| Loreto                                    | 640,232           |
| SR Metals, Inc                            |                   |
| Region XIII (Caraga)                      |                   |
| Tubay                                     | 29,495,811        |
| Taganito Mining Corporation               |                   |
| NCR                                       |                   |
| Taguig City                               | 1,302,550         |
| Region XIII (Caraga)                      |                   |
| Claver                                    | 45,672,282        |
| Surigao City                              | 35,099            |
| Total                                     | 716,749,906       |

As discussed in Section III, *Revenue allocations*, of Chapter 1 of this Report, LGUs are entitled to a 40% share in national wealth. These shares are released to the LGUs by the DBM. The succeeding tables show a summary of LGU shares as reported by the DBM and the LGUs hosting extractive operations. Similar to the prior reports, reconciliation of the shares in national wealth proves to be challenging given the current level data of disaggregation and the availability of information to the LGUs regarding their shares in national wealth.

Reconciled amount in the following tables are based on the traced information that were both reported by the DBM and LGUs.

Note that allocations with nil amount based on reporting templates of both DBM and LGU are not presented in the table.

## Reconciliation of Shares in National Wealth from Mining Taxes

| Region     | Province             | City/<br>Muncipality     | Amount<br>released per<br>DBM | Amount received per LGU | Variance pre-<br>reconciliation | Reconciled amount | Variance post-<br>reconciliation |
|------------|----------------------|--------------------------|-------------------------------|-------------------------|---------------------------------|-------------------|----------------------------------|
| CAR        | Benguet              |                          | 15,797,647                    | 10,177,715              | 5,619,932                       | 10,858,828        | -                                |
|            |                      | Baguio City              | 11,257                        | -                       | 11,257                          | -                 | 11,257                           |
|            |                      | Itogon                   | 15,137,744                    | 15,137,744              | -                               | 15,137,744        | -                                |
|            |                      | Mankayan                 | 5,269,217                     | 5,269,217               | -                               | 5,269,217         | -                                |
|            |                      | Tuba                     | 15,137,744                    | 15,137,744              | -                               | 15,137,744        | -                                |
|            | Kalinga              | Tabuk City               | 988                           | -                       | 988                             | -                 | 988                              |
|            | Mountain<br>Province |                          | 4,086                         | -                       | 4,086                           | -                 | 4,086                            |
|            |                      | Barlig                   | 260                           | -                       | 260                             | -                 | 260                              |
|            |                      | Bauko                    | 4,142                         | 4,142                   | -                               | 4,142             | -                                |
|            |                      | Bontoc                   | 4,522                         | -                       | 4,522                           | -                 | 4,522                            |
|            |                      | Sabangan                 | 131                           | -                       | 131                             | -                 | 131                              |
| Region I   | La Union             |                          | 1,306                         | -                       | 1,306                           | -                 | 1,306                            |
|            |                      | San Fernando<br>City     | 4,701                         | -                       | 4,701                           | -                 | 4,701                            |
|            |                      | Bacnotan                 | 1,048                         | -                       | 1,048                           | -                 | 1,048                            |
|            |                      | Luna                     | 1,530                         | -                       | 1,530                           | -                 | 1,530                            |
|            |                      | San Juan                 | 360                           | -                       | 360                             | -                 | 360                              |
|            | Pangasinan           |                          | 93,502                        | -                       | 93,502                          | -                 | 93,502                           |
|            |                      | Sison                    | 210,380                       | -                       | 210,380                         | -                 | 210,380                          |
| Region III | Bataan               | Balanga City             | 69,206                        | _                       | 69,206                          | -                 | 69,206                           |
|            |                      | Pilar                    | 3,047                         | _                       | 3,047                           | -                 | 3,047                            |
|            | Bulacan              |                          | 546,699                       | _                       | 546,699                         | -                 | 546,699                          |
|            |                      | Dona<br>Remedios         | 349,538                       | -                       | 349,538                         | -                 | 349,538                          |
|            |                      | Norzagaray               | 583,959                       | _                       | 583,959                         | -                 | 583,959                          |
|            |                      | San Ildefonso            | 293,532                       | 427,647                 | (134,115)                       | 293,532           | _                                |
|            | Zambales             |                          | 6,899,002                     | 6,899,002               |                                 | 6,899,002         | -                                |
|            |                      | Candelaria               | 1,053,933                     | _                       | 1,053,933                       | -                 | 1,053,933                        |
|            |                      | San Felipe               | 25,974                        | _                       | 25,974                          | -                 | 25,974                           |
|            |                      | San Marcelino            | 192,600                       | _                       | 192,600                         | -                 | 192,600                          |
|            |                      | Santa Cruz               | 14,250,247                    | 4,107,207               | 10,143,040                      | 3,679,799         | _                                |
| CALABARZON | Rizal                |                          | 990,957                       | 990,957                 |                                 | 990,957           |                                  |
|            |                      | Antipolo City            | 1,495,923                     | 2,361,789               | (865,866)                       | 1,477,768         | -                                |
|            |                      | Rodriguez<br>(Montalban) | 10,058                        | -                       | 10,058                          | -                 | 10,058                           |
|            |                      | Binangonan               | 49,228                        | -                       | 49,228                          | -                 | 49,228                           |
|            |                      | Angono                   | 2,164,929                     | 2,164,929               | -                               | 2,164,929         | -                                |
|            |                      | Teresa                   | 5,438                         | -                       | 5,438                           | -                 | 5,438                            |

| Region     | Province             | City/<br>Muncipality | Amount<br>released per<br>DBM | Amount<br>received per<br>LGU | Variance pre-<br>reconciliation | Reconciled amount | Variance post-<br>reconciliation |
|------------|----------------------|----------------------|-------------------------------|-------------------------------|---------------------------------|-------------------|----------------------------------|
| MIMAROPA   | Palawan              |                      | -                             | 2,043,969                     | (2,043,969)                     | -                 | (2,043,969)                      |
|            |                      | Bataraza             | _                             | 6,339,296                     | (6,339,296)                     |                   | (6,339,296)                      |
|            |                      | Sofronio<br>Espanola | -                             | 2,499,075                     | (2,499,075)                     | -                 | (2,499,075)                      |
| Region V   | Albay                |                      | 611,194                       | -                             | 611,194                         | -                 | 611,194                          |
|            |                      | Legazpi City         | 6,036                         | _                             | 6,036                           | -                 | 6,036                            |
|            |                      | Ligao City           | 25,515                        | _                             | 25,515                          | -                 | 25,515                           |
|            |                      | Tabaco City          | 704                           | _                             | 704                             | -                 | 704                              |
|            |                      | Rapu-Rapu            | 1,369,651                     | _                             | 1,369,651                       | -                 | 1,369,651                        |
|            |                      | Sto. Domingo         | 3,459                         | -                             | 3,459                           | -                 | 3,459                            |
|            | Camarines<br>Sur     |                      | 44,005                        | -                             | 44,005                          | -                 | 44,005                           |
|            |                      | Iriga City           | 4,988                         | _                             | 4,988                           | -                 | 4,988                            |
|            |                      | Baao                 | 15,262                        | _                             | 15,262                          | -                 | 15,262                           |
|            |                      | Goa                  | 155,415                       | -                             | 155,415                         | -                 | 155,415                          |
|            |                      | Ocampo               | 5,344                         | -                             | 5,344                           | -                 | 5,344                            |
|            | Catanduanes          |                      | 5,383                         | -                             | 5,383                           | -                 | 5,383                            |
|            |                      | Caramoan             | 1,790                         | -                             | 1,790                           | -                 | 1,790                            |
|            |                      | Viga                 | 162                           | _                             | 162                             | -                 | 162                              |
|            |                      | Virac                | 10,114                        | _                             | 10,114                          | -                 | 10,114                           |
|            | Masbate              |                      | 12,042,685                    | _                             | 12,042,685                      | -                 | 12,042,685                       |
|            |                      | Aroroy               | 34,912,276                    | _                             | 34,912,276                      | -                 | 34,912,276                       |
| Region VI  | Negros<br>Occidental |                      | 27,941                        | 153,158                       | (125,217)                       | -                 | (125,217)                        |
|            |                      | Cadiz City           | 3,573                         | -                             | 3,573                           | -                 | 3,573                            |
|            |                      | Escalante City       | 477                           | -                             | 477                             | -                 | 477                              |
|            |                      | Sagay City           | 71,771                        | -                             | 71,771                          | -                 | 71,771                           |
|            |                      | San Carlos<br>City   | 182,312                       | -                             | 182,312                         | -                 | 182,312                          |
|            |                      | Victorias City       | 7,306                         | _                             | 7,306                           | _                 | 7,306                            |
|            |                      | Calatrava            | 7,420                         | 7,420                         |                                 | 7,420             |                                  |
|            |                      | E.B.<br>Magalona     | 54,668                        | -                             | 54,668                          | -                 | 54,668                           |
|            |                      | Manapla              | 714                           | _                             | 714                             | _                 | 714                              |
|            | Antique              |                      |                               | 128,371,467                   | (128,371,467)                   | _                 | (128,371,467)                    |
| Region VII | Cebu                 |                      | 578,483                       | 501,157                       | 77,326                          | 151,917           | -                                |
|            |                      | Toledo City          | 78,521,472                    | 49,775,687                    | 28,745,785                      | 49,775,687        | -                                |
|            |                      | Alcoy                | 962,267                       | 1,057,814                     | (95,547)                        | 198,493           | _                                |
|            |                      | Dalaguete            | _                             | 322,381                       | (322,381)                       | -                 | (322,381)                        |
|            |                      | San Fernando         | 568,616                       | 281,474                       | 287,142                         | 281,474           |                                  |
|            |                      | Naga City            | 1,520,252                     | -                             | 1,520,252                       |                   | 1,520,252                        |
|            |                      | Argao                | 1,143                         | -                             | 1,143                           | -                 | 1,143                            |
|            |                      | Barili               | 135                           | -                             | 135                             | -                 | 135                              |
|            |                      | Minglanilla          | 432                           | -                             | 432                             | _                 | 432                              |
|            |                      | Pinamungajan         | 608                           | -                             | 608                             | _                 | 608                              |
|            | Siquijor             |                      | 7,896                         | _                             | 7,896                           |                   | 7,896                            |
|            |                      | Lazi                 | 17,766                        | _                             | 17,766                          | -                 | 17,766                           |

| Region      | Province               | City/<br>Muncipality   | Amount<br>released per<br>DBM | Amount<br>received per<br>LGU | Variance pre-<br>reconciliation | Reconciled amount | Variance post-<br>reconciliation |
|-------------|------------------------|------------------------|-------------------------------|-------------------------------|---------------------------------|-------------------|----------------------------------|
| Region VIII | Leyte                  |                        | 187,495                       | -                             | 187,495                         | -                 | 187,495                          |
|             |                        | Tacloban City          | 3,633                         | -                             | 3,633                           | -                 | 3,633                            |
|             |                        | Abuyog                 | 446                           | 446                           | -                               | 446               | -                                |
|             |                        | Burauen                | 492                           | -                             | 492                             | -                 | 492                              |
|             |                        | Julita                 | 2,058                         | 594                           | 1,464                           | -                 | 1,464                            |
|             |                        | MacArthur              | 414,353                       | 158                           | 414,195                         | -                 | 414,195                          |
|             |                        | Mahaplag               | 203                           | -                             | 203                             | -                 | 203                              |
|             |                        | Palo                   | 1,370                         | -                             | 1,370                           | -                 | 1,370                            |
|             | Southern<br>Leyte      |                        | 1,792                         | -                             | 1,792                           | -                 | 1,792                            |
|             |                        | Saint Bernard          | 2,243                         | -                             | 2,243                           | _                 | 2,243                            |
|             |                        | Sogod                  | 363                           | -                             | 363                             | _                 | 363                              |
|             |                        | Maasin City            | 179,710                       | -                             | 179,710                         | _                 | 179,710                          |
|             |                        | Bontoc                 | 1,426                         | -                             | 1,426                           | _                 | 1,426                            |
| Region IX   | Zamboanga<br>Del Norte |                        | 651,165                       | 651,165                       | -                               | 651,165           | -                                |
|             |                        | Siocon                 | 1,465,121                     | -                             | 1,465,121                       | _                 | 1,465,121                        |
|             | Tawi-Tawi              |                        | 13,573,090                    | -                             | 13,573,090                      | _                 | 13,573,090                       |
|             |                        | Languyan               | 30,539,453                    | -                             | 30,539,453                      | _                 | 30,539,453                       |
| Region X    | Lanao del<br>Norte     | Iligan City            | 106,708                       | -                             | 106,708                         | -                 | 106,708                          |
|             | Misamis<br>Oriental    |                        | 248,070                       | -                             | 248,070                         | -                 | 248,070                          |
|             |                        | Lugait                 | 558,158                       | _                             | 558,158                         | _                 | 558,158                          |
| Region XI   | Davao del<br>Sur       | Bansalan               | -                             | 2,160                         | (2,160)                         | -                 | (2,160)                          |
|             |                        | Magsaysay              | -                             | 5,940                         | (5,940)                         | -                 | (5,940)                          |
|             | Compostela<br>Valley   |                        | -                             | 868,637                       | (868,637)                       | -                 | (868,637)                        |
|             |                        | Maco                   | -                             | 1,954,435                     | (1,954,435)                     | -                 | (1,954,435)                      |
| Region XII  | Sarangani              | Alabel                 | 1,320                         | -                             | 1,320                           | _                 | 1,320                            |
|             | South<br>Cotabato      | General<br>Santos City | 4,445                         | -                             | 4,445                           | -                 | 4,445                            |
|             | Sultan<br>Kudarat      |                        | 1,342                         | -                             | 1,342                           | -                 | 1,342                            |
|             |                        | Tacurong City          | 1,093                         | 900                           | 193                             | _                 | 193                              |
|             |                        | Lambayong              | 3,020                         | -                             | 3,020                           | -                 | 3,020                            |

| Region      | Province             | City/<br>Muncipality | Amount<br>released per<br>DBM | Amount<br>received per<br>LGU | Variance pre-<br>reconciliation | Reconciled amount | Variance post-<br>reconciliation |
|-------------|----------------------|----------------------|-------------------------------|-------------------------------|---------------------------------|-------------------|----------------------------------|
| Region XIII | Agusan del<br>Norte  |                      | 4,943,618                     | 3,171,736                     | 1,771,882                       | 1,957,350         | -                                |
|             |                      | Butuan City          | 50,479                        | -                             | 50,479                          | -                 | 50,479                           |
|             |                      | Cabadbaran<br>City   | 258,467                       | -                             | 258,467                         | -                 | 258,467                          |
|             |                      | Buenavista           | 5,919                         | -                             | 5,919                           | -                 | 5,919                            |
|             |                      | Jabonga              | 846                           | -                             | 846                             | -                 | 846                              |
|             |                      | Kitcharao            | 144                           | -                             | 144                             | -                 | 144                              |
|             |                      | Nasipit              | 158                           | -                             | 158                             | -                 | 158                              |
|             |                      | Tubay                | 11,115,601                    | 11,115,601                    | -                               | 11,115,601        |                                  |
|             | Agusan del<br>Sur    |                      | 38,364                        | -                             |                                 |                   | -                                |
|             |                      | Bayugan              | 605                           | -                             | 605                             | -                 | 605                              |
|             |                      | Rosario              | 84,973                        | -                             | 84,973                          | -                 | 84,973                           |
|             |                      | Sta. Josefa          | 740                           | -                             | 740                             | -                 | 740                              |
|             | Dinagat<br>Islands   |                      | 8,343,336                     | 1,398,451                     | 6,944,885                       | 1,398,451         | -                                |
|             |                      | Basilisa             | 2,468,991                     | 2,468,991                     | -                               | 2,468,991         | -                                |
|             |                      | Cagdianao            | 4,245,578                     | 4,245,578                     | -                               | 4,245,578         | -                                |
|             |                      | Libjo                | 528,014                       | 4,431,397                     | (3,903,383)                     | -                 | (3,903,383)                      |
|             |                      | Loreto               | 5,048,088                     | 11,736,966                    | (6,688,878)                     | 1,908,771         | -                                |
|             |                      | Tubajon              | 6,481,835                     | 4,113,631                     | 2,368,204                       | 4,113,631         | -                                |
|             | Surigao del<br>Norte |                      | 37,860,457                    | 13,066,338                    | 24,794,119                      | 13,066,338        | -                                |
|             |                      | Surigao City         | 7,488,881                     | -                             | 7,488,881                       | -                 | 7,488,881                        |
|             |                      | Tagana-an            | 8,263,458                     | 28,349,575                    | (20,086,117)                    | 8,263,458         |                                  |
|             |                      | Mainit               | 10,662                        | -                             | 10,662                          | -                 | 10,662                           |
|             |                      | Cantilan             | 5,137,348                     | 5,137,348                     | -                               | 5,137,348         |                                  |
|             |                      | Claver               | 62,944,490                    | 148,121,895                   | (85,177,405)                    | _                 | (85,177,405)                     |
|             | Surigao del<br>Sur   |                      | 1,930,667                     | -                             | 1,930,667                       | -                 | 1,930,667                        |
|             |                      | Carrascal            | 13,174,075                    | 13,174,075                    | -                               | 13,174,075        |                                  |
| Total       |                      |                      | 440,788,433                   | 508,047,008                   | (67,258,575)                    | 179,829,857       | (120,140,366)                    |

| Region     | Province         | City/<br>Muncipality | Amount<br>released per<br>DBM | Amount<br>received per<br>LGU | Variance pre-<br>reconciliation | Reconciled amount | Variance post-<br>reconciliation |
|------------|------------------|----------------------|-------------------------------|-------------------------------|---------------------------------|-------------------|----------------------------------|
| CAR        | Benguet          |                      | 21,967,339                    | 16,565,939                    | 5,401,400                       | 12,137,630        | -                                |
|            |                  | Baguio City          | 57,379                        | 98,800                        | (41,421)                        | 31,231            | -                                |
|            |                  | Itogon               | 20,924,310                    | 25,348,730                    | (4,424,420)                     | 20,924,310        | -                                |
|            |                  | Mankayan             | 7,577,893                     | 8,752,747                     | (1,174,854)                     | 7,577,893         | -                                |
|            |                  | Tuba                 | 20,924,310                    | 21,264,853                    | (340,543)                       | 16,746,360        | -                                |
| Region I   | La Union         |                      | 7,491                         | -                             | 7,491                           | -                 | 7,491                            |
|            |                  | Naguilian            | 9,667                         | -                             | 9,667                           | -                 | 9,667                            |
|            |                  | Luna                 | 900                           | -                             | 900                             | -                 | 900                              |
|            |                  | San Fernando<br>City | 1,144                         | -                             | 1,144                           | -                 | 1,144                            |
|            |                  | Balaoan              | 2,768                         | -                             | 2,768                           | -                 | 2,768                            |
|            |                  | Bauang               | 1,701                         | -                             | 1,701                           | -                 | 1,701                            |
|            |                  | Sudipen              | 1,819                         | -                             | 1,819                           | -                 | 1,819                            |
|            | Pangasinan       |                      | 768,240                       | -                             | 768,240                         | -                 | 768,240                          |
|            |                  | Sison                | 1,728,541                     | 611,979                       | 1,116,562                       | 611,979           | -                                |
| Region II  | Isabela          | Quezon               | 97,653                        | -                             | 97,653                          | -                 | 97,653                           |
|            | Nueva<br>Vizcaya |                      | 5,544,937                     | -                             | 5,544,937                       | -                 | 5,544,937                        |
|            |                  | Aritao               | 17,844                        | -                             | 17,844                          | -                 | 17,844                           |
|            |                  | Bagabag              | 2,938                         | -                             | 2,938                           | -                 | 2,938                            |
|            |                  | Bambang              | 30,196                        | -                             | 30,196                          | -                 | 30,196                           |
|            |                  | Bayombong            | 27,039                        | -                             | 27,039                          | -                 | 27,039                           |
|            |                  | Dupax del Sur        | 3,327                         | -                             | 3,327                           | -                 | 3,327                            |
|            |                  | Kasibu               | 12,278,028                    | 12,278,028                    | -                               | 12,278,028        | -                                |
|            |                  | Solano               | 19,084                        | -                             | 19,084                          | -                 | 19,084                           |
| Region III | Bataan           |                      | 15,241                        | -                             | 15,241                          | -                 | 15,241                           |
|            |                  | Balanga City         | 70,422                        | -                             | 70,422                          | -                 | 70,422                           |
|            |                  | Pilar                | 144                           | -                             | 144                             | -                 | 144                              |
|            | Bulacan          |                      | 1,638,375                     | 1,412,163                     | 226,212                         | 163,880           | -                                |
|            |                  | Sta. Maria           | 119                           | -                             | 119                             | -                 | 119                              |
|            |                  | Norzagaray           | 2,371,830                     | -                             | 2,371,830                       | -                 | 2,371,830                        |
|            |                  | San Ildefonso        | 1,261,108                     | 1,261,108                     | -                               | 1,261,108         | -                                |
|            |                  | Angat                | 52,502                        | -                             | 52,502                          | -                 | 52,502                           |
|            |                  | Dona<br>Remedios     | 787                           | -                             | 787                             | -                 | 787                              |
|            |                  | Meycauayan<br>City   | 59,193                        | -                             | 59,193                          | -                 | 59,193                           |
|            | Zambales         |                      | 5,275,709                     | 4,168,598                     | 1,107,111                       | 506,774           | -                                |
|            |                  | Candelaria           | 231,324                       | -                             | 231,324                         | -                 | 231,324                          |
|            |                  | San Marcelino        | 47                            | -                             | 47                              | -                 | 47                               |
|            |                  | Santa Cruz           | 11,629,582                    | -                             | 11,629,582                      | 3,679,799         | -                                |
|            |                  | lba                  | 9,393                         | -                             | 9,393                           | -                 | 9,393                            |

| Region     | Province              | City/<br>Muncipality     | Amount<br>released per<br>DBM | Amount<br>received per<br>LGU | Variance pre-<br>reconciliation | Reconciled amount | Variance post-<br>reconciliation |
|------------|-----------------------|--------------------------|-------------------------------|-------------------------------|---------------------------------|-------------------|----------------------------------|
| CALABARZON | Rizal                 |                          | 848,233                       | 848,233                       | -                               | 848,233           | -                                |
|            |                       | Angono                   | 1,551,925                     | 1,551,925                     | _                               | 1,551,925         | _                                |
|            |                       | Antipolo City            | 5,011,097                     | 3,611,436                     | 1,399,661                       | 2,699,108         | _                                |
|            |                       | Rodriguez<br>(Montalban) | 356,599                       | 82,129                        | 274,470                         | 82,129            | -                                |
| MIMAROPA   | Occidental<br>Mindoro |                          | 13,918                        | -                             | 13,918                          | -                 | -                                |
|            |                       | Mamburao                 | 4,901                         |                               | 4,901                           | _                 | 4,901                            |
|            |                       | Rizal                    | 110                           | -                             | 110                             | -                 | -                                |
|            |                       | San Jose                 | 25,921                        | _                             | 25,921                          | _                 | 25,921                           |
|            |                       | Sta. Cruz                | 383                           | _                             | 383                             | _                 | _                                |
|            | Palawan               |                          | 19,511,647                    | 24,576,427                    | (5,064,780)                     | 19,511,647        | _                                |
|            |                       | Bataraza                 | 34,224,630                    | 9,042,300                     | 25,182,330                      | -                 | 25,182,330                       |
|            |                       | Sofrionio<br>Espanola    | 4,113,807                     | 5,286,455                     | (1,172,648)                     | 2,973,631         | -                                |
|            |                       | Narra                    | 5,562,770                     | 5,993,209                     | (430,439)                       | 3,044,472         | _                                |
| Region V   | Albay                 |                          | 15,533                        | -                             | 15,533                          | _                 | 15,533                           |
|            |                       | Legazpi City             | 23,396                        | -                             | 23,396                          | -                 | 23,396                           |
|            |                       | Sto. Domingo             | 1,117                         | -                             | 1,117                           | -                 | 1,117                            |
|            |                       | Bacacay                  | 7,306                         | -                             | 7,306                           | -                 | 7,306                            |
|            |                       | Camalig                  | 19,482                        | -                             | 19,482                          | -                 | 19,482                           |
|            |                       | Daraga                   | 4,218                         | -                             | 4,218                           | -                 | 4,218                            |
|            |                       | Malilipot                | 551                           | -                             | 551                             | -                 | 551                              |
|            |                       | Polangui                 | 410                           | -                             | 410                             | -                 | 410                              |
|            |                       | San Andres               | 9,258                         | -                             | 9,258                           | -                 | 9,258                            |
|            | Camarines<br>Sur      |                          | 1,696                         | -                             | 1,696                           | -                 | 1,696                            |
|            |                       | Baao                     | 3,815                         | -                             | 3,815                           | -                 | 3,815                            |
|            |                       | Bato                     | 2,658                         | -                             | 2,658                           | -                 | 2,658                            |
|            |                       | Catanduanes              | 32,580                        | -                             | 32,580                          | -                 | 32,580                           |
|            | Catanduanes           | Viga                     | 1,973                         | -                             | 1,973                           | -                 | 1,973                            |
|            |                       | Virac                    | 49,746                        | -                             | 49,746                          | -                 | 49,746                           |
|            |                       | Caramoran                | 9,670                         | -                             | 9,670                           | -                 | 9,670                            |
|            | Masbate               |                          | 17,748,734                    | -                             | 17,748,734                      | -                 | 17,748,734                       |
|            |                       | Aroroy                   | 39,934,652                    | -                             | 39,934,652                      | -                 | 39,934,652                       |
| Region VI  | Antique               |                          | -                             | 144,967,491                   | (144,967,491)                   | -                 | (144,967,491)                    |
|            | ·                     | Caluya                   | _                             | 326,176,854                   | (326,176,854)                   | -                 | (326,176,854)                    |
|            | Negros<br>Occidental  |                          | 59,833                        | 26,123                        | 33,710                          | -                 | 33,710                           |
|            |                       | Cadiz City               | 3,626                         | -                             | 3,626                           | -                 | 3,626                            |
|            |                       | Calatrava                | 13,126                        | 6,083                         | 7,043                           | -                 | 7,043                            |
|            |                       | E.B.<br>Magalona         | 117,518                       | -                             | 117,518                         | -                 | 117,518                          |
|            |                       | Escalante City           | 861                           | -                             | 861                             | -                 | 861                              |
|            |                       | Manapla                  | 3,980                         | -                             | 3,980                           | -                 | 3,980                            |
|            |                       | Sagay City               | 4,841                         | -                             | 4,841                           | -                 | 4,841                            |
|            |                       | San Carlos<br>City       | 58,537                        | -                             | 58,537                          | -                 | 58,537                           |
|            |                       | Victorias City           | 1,824                         |                               | 1,824                           |                   | 1,824                            |

| Region      | Province             | City/<br>Muncipality | Amount<br>released per<br>DBM | Amount received per LGU | Variance pre-<br>reconciliation | Reconciled amount | Variance post-<br>reconciliation |
|-------------|----------------------|----------------------|-------------------------------|-------------------------|---------------------------------|-------------------|----------------------------------|
| Region VII  | Bohol                |                      | 713                           | -                       | 713                             | -                 | 713                              |
|             |                      | Candijay             | 993                           | -                       | 993                             | -                 | 993                              |
|             |                      | Guindulman           | 36                            | -                       | 36                              | -                 | 36                               |
|             |                      | Tubigon              | 576                           | -                       | 576                             | -                 | 576                              |
|             | Cebu                 |                      | 604,393                       | 641,187                 | (36,794)                        | 115,239           | -                                |
|             |                      | Alcoy                | 1,104,136                     | 1,278,496               | (174,360)                       | 905,393           | -                                |
| _           |                      | Barili               | 5                             | -                       | 5                               |                   | 5                                |
|             |                      | Dalaguete            |                               | 187,128                 | (187,128)                       |                   | (187,128)                        |
|             |                      | Naga City            | 3,293,612                     | _                       | 3,293,612                       | _                 | 3,293,612                        |
|             |                      | Pinamungajan         | 8,479                         | _                       | 8,479                           | _                 | 8,479                            |
|             |                      | San Fernando         | 246,092                       | 628,491                 | (382,399)                       | _                 | (382,399)                        |
|             |                      | Toledo City          | 100,746,159                   | 120,653,103             | (19,906,944)                    | 35,667,512        | -                                |
|             |                      | Balamban             | 1,171                         | _                       | 1,171                           | -                 | 1,171                            |
|             |                      | Danao City           | -                             | 185,442                 | (185,442)                       | -                 | (185,442)                        |
|             | Negros<br>Occidental | Talisay City         | 6,130                         | -                       | 6,130                           | -                 | 6,130                            |
| Region VIII | Eastern<br>Samar     |                      | 68,621                        | -                       | 68,621                          | -                 | 68,621                           |
|             |                      | Guiuan               | 154,398                       | -                       | 154,398                         | _                 | 154,398                          |
|             | Iloilo               | Jaro                 | 1,493                         | -                       | 1,493                           | _                 | 1,493                            |
|             | Leyte                |                      | 300,007                       | 255,621                 | 44,386                          | _                 | 44,386                           |
|             |                      | Abuyog               | 2,535                         | 3,435                   | (900)                           | -                 | (900)                            |
|             |                      | Burauen              | 3,415                         | -                       | 3,415                           | -                 | 3,415                            |
|             |                      | Julita               | 7,512                         | 10,082                  | (2,570)                         | 2,283             | -                                |
|             |                      | MacArthur            | 618,978                       |                         | 618,978                         | -                 | 618,978                          |
|             |                      | Mahaplag             | 1,208                         | -                       | 1,208                           | -                 | 1,208                            |
|             |                      | Palo                 | 8,658                         | -                       | 8,658                           | -                 | 8,658                            |
|             |                      | Tacloban City        | 1,967                         | _                       | 1,967                           | -                 | 1,967                            |
|             |                      | Alangalang           | 203                           | -                       | 203                             | -                 | 203                              |
|             |                      | Dagami               | 4,748                         | -                       | 4,748                           | -                 | 4,748                            |
|             |                      | Dulag                | 3,469                         | -                       | 3,469                           | -                 | 3,469                            |
|             |                      | Javier               | 119                           | 119                     | -                               | 119               |                                  |
|             |                      | Pastrana             | 11,948                        |                         | 11,948                          | -                 | 11,948                           |
|             | Northern             | Tanauan              | 2,376                         | -                       | 2,376                           | -                 | 10,731<br>2,376                  |
|             | Samar                |                      |                               |                         |                                 |                   |                                  |
|             |                      | Catarman             | 692                           | -                       | 692                             | -                 | 692                              |
|             |                      | Bobon                | 4,295                         | -                       | 4,295                           | -                 | 4,295                            |
|             |                      | Palapag              | 360                           | -                       | 360                             | -                 | 360                              |
|             | Southern<br>Leyte    |                      | 9,021                         | -                       | 9,021                           | -                 | 9,021                            |
|             |                      | Sogod                | 20,296                        | -                       | 20,296                          | _                 | 20,296                           |
|             |                      | Maasin City          | 70,807                        | -                       | 70,807                          | _                 | 70,807                           |
| Region IX   | Zamboanga<br>del Sur | Zamboanga<br>City    | 37,050                        | -                       | 37,050                          | -                 | 37,050                           |

| Region     | Province             | City/<br>Muncipality   | Amount<br>released per<br>DBM | Amount<br>received per<br>LGU | Variance pre-<br>reconciliation | Reconciled amount | Variance post-<br>reconciliation |
|------------|----------------------|------------------------|-------------------------------|-------------------------------|---------------------------------|-------------------|----------------------------------|
| Region X   | Lanao del<br>Norte   | Iligan City            | 593,876                       | -                             | 593,876                         | -                 | 593,876                          |
|            | Misamis<br>Oriental  |                        | 411,636                       | -                             | 411,636                         | -                 | 411,636                          |
|            |                      | Lugait                 | 926,182                       | -                             | 926,182                         | -                 | 926,182                          |
| Region XI  | Compostela<br>Valley |                        | 6,135,880                     | 6,135,880                     | -                               | 6,135,880         | -                                |
|            |                      | Масо                   | 13,805,729                    | 11,494,353                    | 2,311,376                       | 11,494,353        | -                                |
|            | Davao del<br>Sur     |                        | 28,368                        | 248                           | 28,120                          | -                 | 28,120                           |
|            |                      | Magsaysay              | 540                           | -                             | 540                             | -                 | 540                              |
|            |                      | Digos City             | 16,692                        | -                             | 16,692                          | -                 | 16,692                           |
|            |                      | Hagonoy                | 13,878                        | -                             | 13,878                          | -                 | 13,878                           |
|            |                      | Kiblawan               | 1,080                         | -                             | 1,080                           | -                 | 1,080                            |
|            |                      | Matanao                | 8,100                         | 1,000                         | 7,100                           | -                 | 7,100                            |
|            |                      | Padada                 | 31,320                        | -                             | 31,320                          | -                 | 31,320                           |
|            |                      | Sta. Cruz              | 7,830                         | 14,580                        | (6,750)                         | -                 | (6,750)                          |
|            |                      | Sulop                  | 1,080                         | -                             | 1,080                           | -                 | 1,080                            |
| Region XII | Cotabato             | Libungan               | 1,398                         | -                             | 1,398                           | _                 | 1,398                            |
|            | North<br>Cotabato    |                        | 621                           | 621                           | -                               | 621               | -                                |
|            | Sarangani            |                        | 176                           | -                             | 176                             | -                 | 176                              |
|            |                      | Alabel                 | 396                           | -                             | 396                             | -                 | 396                              |
|            | South<br>Cotabato    | General<br>Santos City | 25,648                        | -                             | 25,648                          | -                 | 25,648                           |
|            | Sultan<br>Kudarat    |                        | 5,059                         | -                             | 5,059                           | -                 | 5,059                            |
|            |                      | Lambayong              | 531                           | -                             | 531                             | -                 | 531                              |
|            |                      | Bagumbayan             | 263                           | -                             | 263                             | -                 | 263                              |
|            |                      | Esperanza              | 8,712                         | -                             | 8,712                           | -                 | 8,712                            |
|            |                      | Isulan                 | 1,794                         | -                             | 1,794                           | -                 | 1,794                            |
|            |                      | Lebak                  | 81                            | -                             | 81                              | _                 | 81                               |

| Region      | Province             | City/<br>Muncipality | Amount<br>released per<br>DBM | Amount received per LGU | Variance pre-<br>reconciliation | Reconciled amount | Variance post-<br>reconciliation |
|-------------|----------------------|----------------------|-------------------------------|-------------------------|---------------------------------|-------------------|----------------------------------|
| Region XIII | Agusan del<br>Norte  |                      | 10,882,034                    | 13,868,306              | (2,986,272)                     | -                 | (2,986,272)                      |
|             |                      | Buenavista           | 6,053                         | -                       | 6,053                           | -                 | 6,053                            |
|             |                      | Butuan City          | 71,285                        | -                       | 71,285                          | -                 | 71,285                           |
|             |                      | Cabadbaran<br>City   | 234,398                       | 86,271                  | 148,127                         | -                 | 148,127                          |
|             |                      | Jabonga              | 1,158                         | -                       | 1,158                           | _                 | 1,158                            |
|             |                      | Kitcharao            | 315                           | -                       | 315                             | -                 | 315                              |
|             |                      | Tubay                | 24,476,944                    | 24,476,944              | -                               | 24,476,944        |                                  |
|             | Dinagat<br>Islands   |                      | 14,000,247                    | 42,745,353              | (28,745,106)                    | 14,000,287        | -                                |
|             |                      | Basilisa             | -                             | 83,753                  | (83,753)                        | -                 | (83,753)                         |
|             |                      | Cagdianao            | 17,958,931                    | 50,772,575              | (32,813,644)                    | 14,656,944        |                                  |
|             |                      | Loreto               | 975,146                       | 15,056,843              | (14,081,697)                    | 975,146           |                                  |
|             |                      | Tubajon              | 12,566,478                    | 35,261,902              | (22,695,424)                    |                   | (22,695,424)                     |
|             | Surigao del<br>Norte |                      | 20,013,693                    | 99,111,817              | (79,098,124)                    | 5,342,945         | -                                |
|             |                      | Claver               | 20,449,682                    | 161,407,941             | (140,958,259)                   | 20,449,682        |                                  |
|             |                      | Surigao City         | 3,659,355                     | 20,258,839              | (16,599,484)                    | 3,658,147         |                                  |
|             |                      | Tagana-an            | 21,216,595                    | 62,209,963              | (40,993,368)                    | 13,275,641        | -                                |
|             | Surigao del<br>Sur   |                      | 6,248,440                     | 48,431,776              | (42,183,336)                    | 6,248,440         | -                                |
|             |                      | Bislig City          | -                             | 1,063,995               | (1,063,995)                     | -                 | (1,063,995)                      |
|             |                      | Carrascal            | 17,423,522                    | 8,143,723               | 9,279,799                       | 8,143,723         | -                                |
|             |                      | Carmen               | 108                           | -                       | 108                             | -                 | 108                              |
|             |                      | Lingig               | -                             | 33,566                  | (33,566)                        | -                 | (33,566)                         |
| Total       |                      |                      | 543,535,862                   | 1,338,434,963           | (794,899,101)                   | 272,179,436       | (399,416,894)                    |

## Reconciliation of Shares in National Wealth from Mineral Resources

### 2015

| Region     | Province             | City/<br>Municipality | Amount<br>released per<br>DBM | Amount<br>received per<br>LGU | Variance pre-<br>reconciliation | Reconciled amount | Variance post-<br>reconciliation |
|------------|----------------------|-----------------------|-------------------------------|-------------------------------|---------------------------------|-------------------|----------------------------------|
| Region III | Zambales             |                       | 3,417,154                     | 3,417,154                     | -                               | 3,417,154         | -                                |
|            |                      | Santa Cruz            | 7,688,597                     | 7,688,597                     | -                               | 7,688,597         | -                                |
| Region VII | Cebu                 |                       | -                             | 444,136                       | (444,136)                       | -                 | (444,136)                        |
| Region IX  | Zamboanga<br>Sibugay | Diplahan              | -                             | 629,069                       | (629,069)                       | -                 | (629,069)                        |
|            |                      | Imelda                | -                             | 213,322                       | (213,322)                       | -                 | (213,322)                        |
|            | Zamboange del<br>Sur | Malangas              | -                             | 2,507                         | (2,507)                         | -                 | (2,507)                          |

| Region      | Province             | City/<br>Municipality | Amount<br>released per<br>DBM | Amount<br>received per<br>LGU | Variance pre-<br>reconciliation | Reconciled amount | Variance post-<br>reconciliation |
|-------------|----------------------|-----------------------|-------------------------------|-------------------------------|---------------------------------|-------------------|----------------------------------|
| Region XIII | Dinagat Islands      |                       | 18,405,968                    | 22,846,376                    | (4,440,408)                     | 18,405,968        | _                                |
|             |                      | Basilisa              | 1,382,222                     | 1,382,222                     | -                               | 1,382,222         | -                                |
|             |                      | Cagdianao             | 13,527,945                    | 13,527,945                    | -                               | 13,527,945        | -                                |
|             |                      | Tubajon               | 13,763,026                    | 16,131,230                    | (2,368,204)                     | 13,763,026        | -                                |
|             |                      | Loreto                | 9,828,195                     | -                             | 9,828,195                       | -                 | 9,828,195                        |
|             |                      | Libjo                 | 3,615,590                     | -                             | 3,615,590                       | -                 | 3,615,590                        |
|             | Surigao del<br>Norte |                       | 50,059,171                    | 74,853,290                    | (24,794,119)                    | -                 | (24,794,119)                     |
|             |                      | Surigao City          | 8,320,175                     | -                             | 8,320,175                       | -                 | 8,320,175                        |
|             |                      | Claver                | 85,177,405                    | -                             | 85,177,405                      | -                 | 85,177,405                       |
|             |                      | Tagana-an             | 20,086,117                    | -                             | 20,086,117                      | -                 | 20,086,117                       |
|             | Surigao del Sur      |                       | 21,954,600                    | -                             | 21,954,600                      | -                 | 21,954,600                       |
|             |                      | Carrascal             | 48,397,850                    | 48,397,850                    | -                               | 48,397,850        |                                  |
| Total       |                      |                       | 305,624,015                   | 189,533,698                   | 116,090,317                     | 106,582,762       | 122,898,929                      |

| Region      | Province             | City/<br>Municipality | Amount<br>released per<br>DBM | Amount<br>received per<br>LGU | Variance pre-<br>reconciliation | Reconciled amount | Variance post-<br>reconciliation |
|-------------|----------------------|-----------------------|-------------------------------|-------------------------------|---------------------------------|-------------------|----------------------------------|
| Region III  | Zambales             |                       | 8,546,312                     | 13,195,850                    | (4,649,538)                     | 1,140,241         | -                                |
|             |                      | Santa Cruz            | 19,229,201                    | 38,829,243                    | (19,600,042)                    | 2,565,542         | -                                |
| CALABARZON  | Palawan              | Narra                 | -                             | 1,142,094                     | (1,142,094)                     | -                 | (1,142,094)                      |
| Region IX   | Zamboanga<br>Sibugay | Diplahan              | -                             | 346,566                       | (346,566)                       | -                 | (346,566)                        |
|             |                      | Imelda                | -                             | 518,378                       | (518,378)                       | -                 | (518,378)                        |
| Region VII  | Cebu                 |                       | -                             | 569,150                       | (569,150)                       | -                 | (569,150)                        |
| Region XIII | Surigao del<br>Norte | Surigao City          | 518,823                       | -                             | 518,823                         | -                 | 518,823                          |
|             | Dinagat Islands      |                       | 16,862,823                    | 9,702,923                     | 7,159,900                       | -                 | 7,159,900                        |
|             |                      | Basilisa              | 79,717                        | -                             | 79,717                          | -                 | 79,717                           |
|             |                      | Cagdianao             | 20,514,629                    | 1,724,863                     | 18,789,766                      | 1,724,863         | -                                |
|             |                      | Tubajon               | 9,663,789                     | -                             | 9,663,789                       | -                 | 9,663,789                        |
|             |                      | Loreto                | 3,893,202                     | -                             | 3,893,202                       | -                 | 3,893,202                        |
|             |                      | Libjo                 | 3,790,014                     | -                             | 3,790,014                       | -                 | 3,790,014                        |
|             | Surigao Del<br>Norte |                       | 55,009,491                    | 28,347,014                    | 26,662,477                      | 3,240,420         | -                                |
|             |                      | Surigao City          | 518,823                       | -                             | 518,823                         | -                 | 518,823                          |
|             |                      | Claver                | 103,081,637                   | 53,069,888                    | 50,011,749                      | 53,069,888        | -                                |
|             |                      | Tagana-an             | 20,170,896                    | -                             | 20,170,896                      | -                 | 20,170,896                       |
|             | Surigao del Sur      |                       | 17,597,450                    | -                             | 17,597,450                      | -                 | 17,597,450                       |
|             |                      | Carrascal             | 39,594,262                    | 22,642,676                    | 16,951,586                      | 22,642,676        | -                                |
| Total       |                      |                       | 318,552,246                   | 170,088,645                   | 148,463,601                     | 84,383,630        | 60,297,603                       |

# $Reconciliation\ of\ Shares\ in\ National\ Wealth\ from\ Energy\ Resources$

| Region     | Province        | City/<br>Municipality | Amount<br>released per<br>DBM | Amount<br>received per<br>LGU | Variance pre-<br>reconciliation | Reconciled amount | Variance post-<br>reconciliation |
|------------|-----------------|-----------------------|-------------------------------|-------------------------------|---------------------------------|-------------------|----------------------------------|
| CAR        | Benguet         | Bokod                 | -                             | 15,686,892                    | (15,686,892)                    | -                 | (15,686,892)                     |
|            |                 | Itogon                | -                             | 13,298,641                    | (13,298,641)                    | -                 | (13,298,641)                     |
|            |                 | La Trinidad           | -                             | 2,113,236                     | (2,113,236)                     | -                 | 2,113,236                        |
|            | Ifugao          |                       | -                             | 1,464,636                     | (1,464,636)                     | _                 | (1,464,636)                      |
|            |                 | Aguinaldo             | -                             | 3,158,269                     | (3,158,269)                     | _                 | (3,158,269)                      |
|            |                 | Lagawe                | -                             | 3,236,490                     | (3,236,490)                     | _                 | (3,236,490)                      |
|            |                 | Mayoyao               | -                             | 1,946,630                     | (1,946,630)                     | _                 | (1,946,630)                      |
| Region I   | Pangasinan      |                       | -                             | 1,192,176                     | (1,192,176)                     | _                 | (1,192,176)                      |
| Region II  | Cagayan         | Solano                | 8,410                         |                               | 8,410                           | _                 | 8,410                            |
|            | Nueva Vizcaya   |                       | 3,738                         |                               | 3,738                           | _                 | 3,738                            |
|            |                 | Diadi                 | -                             | 1,814,542                     | (1,814,542)                     | _                 | (1,814,542)                      |
| Region III | Bulacan         | Dona Remedios         | -                             | 847,506                       | (847,506)                       | _                 | (847,506)                        |
|            | Nueva Ecija     | Pantabangan           | -                             | 5,054,369                     | (5,054,369)                     | _                 | (5,054,369)                      |
| CALABARZON | Batangas        |                       | 1,277,981                     | -                             | 1,277,981                       | _                 | 1,277,981                        |
|            |                 | Santo Tomas           | 2,612,529                     | -                             | 2,612,529                       | -                 | 2,612,529                        |
|            | Laguna          |                       | 1,201,358                     | 13,976,190                    | (12,774,832)                    | 1,201,358         | -                                |
|            |                 | Calamba City          | 193,226                       | -                             | 193,226                         | -                 | 193,226                          |
|            |                 | Bay                   | 1,132,398                     | -                             | 1,132,398                       | -                 | 1,132,398                        |
|            |                 | Calauan               | 2,389,131                     | -                             | 2,389,131                       | -                 | 2,389,131                        |
|            |                 | Los Banos             | 55,500                        | -                             | 55,500                          | -                 | 55,500                           |
| MIMAROPA   | Palawan         |                       | -                             | 123,863,417                   | (123,863,417)                   | -                 | (123,863,417)                    |
| Region V   | Albay           |                       | 1,941,038                     | -                             | 1,941,038                       | -                 | 1,941,038                        |
|            |                 | Manito                | 311,255                       | 311,255                       | -                               | 311,255           |                                  |
|            |                 | Rapu-Rapu             | 418,596                       | -                             | 418,596                         | -                 | 418,596                          |
|            |                 | Tiwi                  | 2,871,673                     | -                             | 2,871,673                       | -                 | 2,871,673                        |
|            | Catanduanes     |                       | 69,521                        | -                             | 69,521                          | -                 | 69,521                           |
|            |                 | Caramoran             | 84,023                        | -                             | 84,023                          | -                 | 84,023                           |
|            |                 | San Miguel            | 72,398                        | -                             | 72,398                          | -                 | 72,398                           |
|            | Sorsogon        |                       | 339,713                       | -                             | 339,713                         | -                 | 339,713                          |
|            |                 | Sorsogon City         | 1,530,168                     | 1,530,168                     | -                               | 1,530,168         |                                  |
| Region VI  | Antique         |                       | 128,371,467                   | -                             | 128,371,467                     | -                 | 128,371,467                      |
|            |                 | Caluya                | 288,835,802                   | -                             | 288,835,802                     | -                 | 288,835,802                      |
| Region VII | Bohol           |                       | 13,658                        | -                             | 13,658                          | -                 | 13,658                           |
|            |                 | Loboc                 | 30,730                        | -                             | 30,730                          | -                 | 30,730                           |
|            | Cebu            |                       | 732,177                       | -                             | 732,177                         | -                 | 732,177                          |
|            |                 | Bogo City             | 49,667                        | -                             | 49,667                          | -                 | 49,667                           |
|            |                 | Danao City            | 506,190                       | -                             | 506,190                         | -                 | 506,190                          |
|            |                 | Toledo City           | 3,093                         | -                             | 3,093                           | -                 | 3,093                            |
|            |                 | Argao                 | 753,086                       | -                             | 753,086                         | -                 | 753,086                          |
|            |                 | Balamban              | 12,983                        | -                             | 12,983                          | -                 | 12,983                           |
|            |                 | Dalaguete             | 322,381                       | -                             | 322,381                         | -                 | 322,381                          |
|            | Negros Oriental |                       | 6,723,290                     | 6,723,290                     | -                               | 6,723,290         | -                                |
|            | -               | Valencia              | 15,127,402                    | 15,127,402                    | -                               | 15,127,402        | -                                |
|            |                 | (Luzurriaga)          |                               |                               |                                 |                   |                                  |

| Region      | Province             | City/<br>Municipality | Amount<br>released per<br>DBM | Amount received per LGU | Variance pre-<br>reconciliation | Reconciled amount | Variance post-<br>reconciliation |
|-------------|----------------------|-----------------------|-------------------------------|-------------------------|---------------------------------|-------------------|----------------------------------|
| Region VIII | Leyte                |                       | 8,022,626                     | -                       | 8,022,626                       | -                 | 8,022,626                        |
|             |                      | Ormoc City            | 9,947,028                     | 9,947,028               | -                               | 9,947,028         |                                  |
|             |                      | Kananga               | 18,050,910                    | 18,050,910              | -                               | 18,050,910        |                                  |
| Region IX   | Zamboanga<br>Sibugay |                       | 124,777                       | -                       | 124,777                         | -                 | 124,777                          |
|             |                      | Buug                  | 66,226                        | -                       | 66,226                          | -                 | 66,226                           |
|             |                      | Diplahan              | 80,750                        | -                       | 80,750                          | -                 | 80,750                           |
|             |                      | Imelda                | 652                           | -                       | 652                             | -                 | 652                              |
|             |                      | Payao                 | 133,122                       | -                       | 133,122                         | -                 | 133,122                          |
| Region XI   | Davao del Sur        | Santa Cruz            | -                             | 9,143,001               | (9,143,001)                     | -                 | (9,143,001)                      |
| Region XII  | Cotabato             | Kidapawan City        | 2,463,299                     | -                       | 2,463,299                       | -                 | 2,463,299                        |
|             | North Cotabato       |                       | 1,094,800                     | -                       | 1,094,800                       | -                 | 1,094,800                        |
| Region XIII | Surigao del Sur      |                       | 445,113                       | -                       | 445,113                         | -                 | -                                |
|             |                      | Bislig City           | 940,055                       | -                       | 940,055                         | -                 | -                                |
|             |                      | Lingig                | 61,449                        | -                       | 61,449                          | -                 | -                                |
| Total       |                      |                       | 499,425,389                   | 248,486,048             | 250,939,341                     | 52,891,411        | 262,267,556                      |

| Region     | Province             | City/<br>Municipality | Amount<br>released per<br>DBM | Amount received per LGU | Variance pre-<br>reconciliation | Reconciled amount | Variance post-<br>reconciliation |
|------------|----------------------|-----------------------|-------------------------------|-------------------------|---------------------------------|-------------------|----------------------------------|
| CAR        | Benguet              |                       | 41,810                        | -                       | 41,810                          | -                 | 41,810                           |
|            |                      | Bokod                 | -                             | 6,926,318               | (6,926,318)                     | -                 | (6,926,318)                      |
|            |                      | La Trinidad           | -                             | 2,437,840               | (2,437,840)                     | -                 | (2,437,840)                      |
|            |                      | Tuba                  | 94,073                        | -                       | 94,073                          | -                 | 94,073                           |
|            | Ifugao               |                       | -                             | 311,043                 | (311,043)                       | -                 | (311,043)                        |
|            |                      | Aguinaldo             | -                             | 851,668                 | (851,668)                       | -                 | (851,668)                        |
|            |                      | Lagawe                | -                             | 611,520                 | (611,520)                       | -                 | (611,520)                        |
|            | Mountain<br>Province |                       | 35,484                        | -                       | 35,484                          | -                 | 35,484                           |
|            |                      | Sabangan              | 79,839                        | -                       | 79,839                          | -                 | 79,839                           |
| Region I   | Ilocos Norte         |                       | 1,021,330                     | 1,021,330               | -                               | 1,021,330         | -                                |
|            |                      | Bangui                | 73,618                        | 73,618                  | -                               | 73,618            | -                                |
|            |                      | Pagudpud              | 1,081,907                     | 1,081,907               | -                               | 1,081,907         | -                                |
|            |                      | San Nicolas           | -                             | 1,234,764               | (1,234,764)                     | -                 | (1,234,764)                      |
|            | Pangasinan           |                       | -                             | 1,590,566               | (1,590,566)                     | -                 | (1,590,566)                      |
|            |                      | Burgos                | 1,142,468                     | 1,142,468               | -                               | 1,142,468         | -                                |
| Region II  | Nueva Vizcaya        | Diadi                 | -                             | 1,212,694               | (1,212,694)                     | -                 | (1,212,694)                      |
| Region III | Nueva Ecija          |                       | -                             | 4,254,398               | (4,254,398)                     | -                 | (4,254,398)                      |
|            |                      | Pantabangan           | -                             | 4,922,542               | (4,922,542)                     | -                 | (4,922,542)                      |

| Region      | Province             | City/                    | Amount              | Amount              | Variance pre-  | Reconciled | Variance post- |
|-------------|----------------------|--------------------------|---------------------|---------------------|----------------|------------|----------------|
|             |                      | Municipality             | released per<br>DBM | received per<br>LGU | reconciliation | amount     | reconciliation |
| CALABARZON  | Batangas             |                          | 1,296,538           | -                   | 1,296,538      | -          | 1,296,538      |
|             |                      | Batangas City            | -                   | 45,981,303          | (45,981,303)   | -          | (45,981,303)   |
|             |                      | Santo Tomas              | 3,478,957           | 3,478,957           | -              | 3,478,957  | -              |
|             | Laguna               |                          | 2,396,552           | 15,178,157          | (12,781,605)   | 2,396,552  | -              |
|             |                      | Pagsanjan                | -                   | 6,640,367           | (6,640,367)    | -          | (6,640,367)    |
|             |                      | Calamba City             | 346,058             | -                   | 346,058        | -          | 346,058        |
|             |                      | Kalayaan                 | -                   | 8,505,189           | (8,505,189)    | -          | (8,505,189)    |
|             |                      | Luisiana                 | -                   | 278,989             | (278,989)      | -          | (278,989)      |
|             |                      | Majayjay                 | _                   | 366,694             | (366,694)      | -          | (366,694)      |
|             |                      | Bay                      | 669,272             | 669,272             | -              | 669,272    | -              |
|             |                      | Calauan                  | 3,591,010           | _                   | 3,591,010      | _          | 3,591,010      |
|             |                      | Los Banos                | 99,397              |                     | 99,397         |            | 99,397         |
| Region V    | Albay                |                          | 2,734,319           |                     | 2,734,319      | -          | 2,734,319      |
|             |                      | Manito                   | 1,018,458           | 1,018,458           | -              | 1,018,458  | -              |
|             |                      | Rapu-Rapu                | 874,785             | -                   | 874,785        | -          | 874,785        |
|             |                      | Tiwi                     | 1,753,159           | 1,753,159           | -              | 1,753,159  | -              |
|             |                      | San Miguel               | 21,492              | -                   | 21,492         | -          | 21,492         |
|             | Camarines Sur        |                          | 18,232              | -                   | 18,232         | -          | 18,232         |
|             |                      | Caramoan                 | 19,529              | -                   | 19,529         | -          | 19,529         |
|             | Sorsogon             |                          | 1,384,225           | -                   | 1,384,225      | -          | 1,384,225      |
|             |                      | Sorsogon City            | 5,620,321           | 5,620,321           | -              | 5,620,321  | -              |
| Region VI   | Antique              |                          | 144,967,491         | -                   | 144,967,491    | -          | 144,967,491    |
|             |                      | Caluya                   | 326,176,854         | -                   | 326,176,854    | -          | 326,176,854    |
|             | Negros<br>Occidental |                          | 471                 | 672,797             | (672,326)      | -          | (672,326)      |
|             |                      | Calatrava                | 1,059               | -                   | 1,059          | -          | 1,059          |
| Region VII  | Bohol                |                          | 13,384              | -                   | 13,384         | -          | 13,384         |
|             |                      | Loboc                    | 30,114              | -                   | 30,114         | -          | 30,114         |
|             | Cebu                 |                          | 567,262             | 1,299,439           | (732,177)      | 567,262    | -              |
|             |                      | Bogo City                | 27,609              | -                   | 27,609         | -          | 27,609         |
|             |                      | Danao City               | 185,442             | -                   | 185,442        | -          | 185,442        |
|             |                      | Toledo City              | 595                 | -                   | 595            | -          | 595            |
|             |                      | Argao                    | 865,536             | -                   | 865,536        | -          | 865,536        |
|             |                      | Balamban                 | 10,031              | -                   | 10,031         | -          | 10,031         |
|             |                      | Dalaguete                | 187,128             | -                   | 187,128        | -          | 187,128        |
|             | Negros Oriental      |                          | 6,129,566           | 6,129,566           | -              | 6,129,566  | -              |
|             |                      | Valencia<br>(Luzurriaga) | 13,791,523          | 13,791,523          | -              | 13,791,523 | -              |
| Region VIII | Leyte                |                          | 6,737,044           | -                   | 6,737,044      | -          | 6,737,044      |
|             |                      | Ormoc City               | 10,092,493          | 10,092,493          | -              | 10,092,493 | -              |
|             |                      | Kananga                  | 15,158,349          | 15,158,349          | -              | 15,158,349 | -              |
| Region IX   | Zamboanga<br>Sibugay |                          | 63,344              | -                   | 63,344         | -          | 63,344         |
|             |                      | Buug                     | 16,915              | -                   | 16,915         |            | 16,915         |
|             |                      | Diplahan                 | 18,472              | -                   | 18,472         | -          | 18,472         |
|             |                      | Payao                    | 85,138              | -                   | 85,138         | -          | 85,138         |
|             |                      | Siay                     | 21,998              |                     | 21,998         |            | 21,998         |

| Region      | Province           | City/<br>Municipality | Amount<br>released per<br>DBM | Amount received per LGU | Variance pre-<br>reconciliation | Reconciled amount | Variance post-<br>reconciliation |
|-------------|--------------------|-----------------------|-------------------------------|-------------------------|---------------------------------|-------------------|----------------------------------|
| Region X    | Lanao del<br>Norte |                       | -                             | 2,873,941               | (2,873,941)                     | -                 | (2,873,941)                      |
|             | Bukidnon           |                       | 23,824                        | -                       | 23,824                          | -                 | 23,824                           |
|             |                    | Manolo Fortich        | 53,605                        | -                       | 53,605                          | _                 | 53,605                           |
| Region XI   | Davao del Sur      |                       | 325,319                       | -                       | 325,319                         | _                 | 325,319                          |
|             |                    | Digos City            | 172,778                       | _                       | 172,778                         | _                 | 172,778                          |
|             |                    | Sta. Cruz             | 559,191                       | 9,289,950               | (8,730,759)                     | 559,191           |                                  |
|             | Davao Oriental     |                       | 1,341                         | _                       | 1,341                           | _                 | 1,341                            |
|             |                    | Manay                 | 3,016                         | _                       | 3,016                           | _                 | 3,016                            |
| Region XII  | Cotabato           | Kidapawan City        | 3,110,081                     | 3,110,081               |                                 | 3,110,081         | -                                |
|             | North Cotabato     |                       | 1,382,258                     | 1,382,258               |                                 | 1,382,258         | -                                |
| Region XIII | Surigao del Sur    |                       | 331,086                       | -                       | 331,086                         | _                 | 331,086                          |
|             |                    | Lingig                | 33,566                        | -                       | 33,566                          | _                 | 33,566                           |
|             |                    | Bislig City           | 706,660                       | 48,970                  | 657,690                         | -                 | 657,690                          |
|             |                    | Tandag City           | 4,716                         |                         | 4,716                           | -                 | 4,716                            |
| Total       |                    |                       | 560,748,092                   | 181,012,909             | 379,735,183                     | 69,046,765        | 401,979,724                      |

# $Reconciliation\ of\ Shares\ in\ National\ Wealth\ from\ Forestry\ Charges$

#### 2015

| Region     | Province             | City/<br>Municipality | Amount<br>released per<br>DBM | Amount<br>received per<br>LGU | Variance pre-<br>reconciliation | Reconciled amount | Variance post-<br>reconciliation |
|------------|----------------------|-----------------------|-------------------------------|-------------------------------|---------------------------------|-------------------|----------------------------------|
| CALABARZON | Laguna               | Calamba City          | -                             | 83,655                        | (83,655)                        | -                 | (83,655)                         |
| Region IX  | Zamboanga<br>Sibugay |                       | 24,916                        | -                             | 24,916                          | -                 | 24,916                           |
|            |                      | Siay                  | 26,386                        | -                             | 26,386                          | -                 | 26,386                           |
|            |                      | Mabuhay               | 45,916                        | -                             | 45,916                          | -                 | 45,916                           |
|            |                      | Olutanga              | 67,211                        | -                             | 67,211                          | -                 | 67,211                           |
|            |                      | Talusan               | 84,730                        | -                             | 84,730                          | -                 | 84,730                           |
| Total      |                      |                       | 249,159                       | 83,655                        | 165,504                         |                   | 165,504                          |

| Region      | Province            | City/<br>Municipality | Amount<br>released per<br>DBM | Amount<br>received per<br>LGU | Variance pre-<br>reconciliation | Reconciled<br>Amount | Variance post-<br>reconciliation |
|-------------|---------------------|-----------------------|-------------------------------|-------------------------------|---------------------------------|----------------------|----------------------------------|
| CALABARZON  | Laguna              | Calamba City          | -                             | 210,000                       | (210,000)                       |                      | - (210,000)                      |
|             |                     | Cavinti               | -                             | 28,440                        | (28,440)                        |                      | - (28,440)                       |
|             |                     | Siniloan              | -                             | 35,580                        | (35,580)                        |                      | - (35,580)                       |
| Region VIII | Leyte               | Julita                | -                             | 225                           | (225)                           |                      | - (225)                          |
| Region XIII | Agusan del<br>Norte | Bayugan City          | -                             | 14,160                        | (14,160)                        |                      | (14,160)                         |
|             | Agusan del<br>Norte | Buenavista            | -                             | 14,820                        | (14,820)                        |                      | (14,820)                         |
|             |                     | Jabonga               | -                             | 7,575                         | (7,575)                         |                      | - (7,575)                        |
|             |                     | Kitcharao             | -                             | 9,240                         | (9,240)                         |                      | (9,240)                          |

| Region | Province              | City/<br>Municipality    | Amount released per DBM                      | Amount received per LGU | Variance pre-<br>reconciliation | Reconciled<br>Amount | Variance post-<br>reconciliation |
|--------|-----------------------|--------------------------|--|-------------------------|---------------------------------|----------------------|----------------------------------|
|        |                       | Las Nieves               |  | - 11,160                | (11,160)                        | -                    | (11,160)                         |
|        |                       | Magallanes               |  | - 8,800                 | (8,800)                         | -                    | (8,800)                          |
|        |                       | Nasipit                  |  | 1,796                   | (1,796)                         | -                    | (1,796)                          |
|        |                       | Prosperidad              |  | - 31,560                | (31,560)                        | -                    | (31,560)                         |
|        |                       | Remedios T.<br>Romualdez |  | 5,397                   | (5,397)                         | -                    | (5,397)                          |
|        |                       | Rosario                  |  | 1,200                   | (1,200)                         | -                    | (1,200)                          |
|        |                       | Sta. Josefa              |  | 2,320                   | (2,320)                         | -                    | (2,320)                          |
|        |                       | Santiago                 |  | 17,640                  | (17,640)                        | -                    | (17,640)                         |
|        |                       | Tubay                    |  | - 18,000                | (18,000)                        | -                    | (18,000)                         |
|        | Agusan del Sur        | San Francisco            |  | - 11,560                | (11,560)                        | -                    | (11,560)                         |
|        |                       | Sibagat                  |  | - 520                   | (520)                           | -                    | (520)                            |
|        |                       | Talacogon                |  | - 1,560                 | (1,560)                         | -                    | (1,560)                          |
|        |                       | Trento                   |  | - 24,480                | (24,480)                        | <del>-</del>         | (24,480)                         |
|        | Cebu                  | Alegria                  |  | - 2,580                 | (2,580)                         | <del>.</del>         | (2,580)                          |
|        | Pangasinan            | Sison                    |  | - 10,200                | (10,200)                        | <u>-</u>             | (10,200)                         |
|        | Sultan Kudarat        | Esperanza                |  | - 23,220                | (23,220)                        |                      | (23,220)                         |
|        | Suriagao del<br>Norte | Mainit                   |  | - 4,720                 | (4,720)                         | -                    | (4,720)                          |
|        |                       | Malimono                 |  | - 1,560                 | (1,560)                         | -                    | (1,560)                          |
|        |                       | Pilar                    |  | - 1,000                 | (1,000)                         | -                    | (1,000)                          |
|        |                       | Placer                   |  | - 8,040                 | (8,040)                         | -                    | (8,040)                          |
|        |                       | San Agustin              |  | - 19,520                | (19,520)                        | -                    | (19,520)                         |
|        |                       | Surigao City             | <u>.                                    </u> | - 40,020                | (40,020)                        | -                    | (40,020)                         |
|        |                       | Lianga                   |  | - 15,600                | (15,600)                        | -                    | (15,600)                         |
|        |                       | San Isidro               |  | 6,123                   | (6,123)                         | -                    | (-, -,                           |
|        |                       | Socorro                  |  |                         | (6,360)                         | -                    | (=,==)                           |
|        |                       | Tagana-an                |  | - 480                   | (480)                           | -                    | ( )                              |
|        | 0                     | Tubod                    |  | - 24,760                | (24,760)                        | -                    | , , ,                            |
|        | Suriago del Sur       | Barobo<br>General Luna   |  | 209,440                 | (209,440)                       | -                    | (===, )                          |
|        |                       | Hinatuan                 |  | - 5,360<br>- 189,560    | (189,560)                       | -                    |                                  |
|        |                       | Madrid                   |  | - 2,100                 | (2,100)                         |                      |                                  |
|        |                       | Tagbina                  |  | - 113,000               | (113,000)                       |                      |                                  |
|        |                       | Tago                     |  | - 35,700                | (35,700)                        | <del>-</del>         | (0.50.0)                         |
|        |                       | Bislig City              |  | 10.000                  | (40,800)                        | -                    |                                  |
|        |                       | Tandag City              |  | 4,716                   | (4,716)                         | -                    |                                  |
|        |                       | Cagwait                  |  | - 1                     | (1)                             | -                    |                                  |
|        |                       | Carmen                   |  | - 26,560                | (26,560)                        | -                    |                                  |
| Total  |                       |                          |  | 1,247,453               | (1,247,453)                     | -                    | (1,247,453)                      |

#### DBM releases vs. MGB allocation

The succeeding tables compare the amounts of royalties from mineral reservation released by the DBM in 2015 which pertain to 2014 collections, and amounts of royalties form mineral reservation processed for release by the DBM in 2016 which pertain to 2015 collections, as allocated by the MGB.

Amounts reconciled are only those for provinces, municipalities, and cities. Reconciliations of LGU figures do not include share in national wealth of barangays as the report focuses on share in national wealth processed for release to provinces, municipalities, and cities.

Based on the results of reconciliation performed, the amounts processed for release by the DBM in 2016 agreed with those allocated by the MGB. The improvement may be attributed to the implementation of DOF-DBM Joint Circular No. 2016-1. It is to be noted that under the joint circular, the BTr releases the share in national wealth through authorized government banks. Actual releases by the BTr in 2016 are not included in the reconciliation presented. While in 2015, releases are handled by the DBM regional offices.

Note that allocations with nil amount based on reporting templates of both DBM and LGU are not presented in the table.

| Region      | Province          | City/Municipality | Royalties from Mineral<br>Reservation per DBM | MGB         | Variance      |
|-------------|-------------------|-------------------|---|-------------|---------------|
| Region III  | Zambales          |                   | 3,417,154                                     | 6,959,581   | (3,542,427)   |
|             |                   | Santa Cruz        | 7,688,597                                     | 15,659,057  | (7,970,460)   |
| Region XIII | Surigao Del Norte |                   | 50,059,171                                    | 103,990,165 | (53,930,994)  |
|             |                   | Surigao City      | 8,320,175                                     | 16,945,367  | (8,625,192)   |
|             |                   | Claver            | 85,177,405                                    | 176,123,915 | (90,946,510)  |
|             |                   | Taganaan          | 20,086,117                                    | 40,908,589  | (20,822,472)  |
|             | Dinagat Islands   |                   | 18,405,968                                    | 37,486,697  | (19,080,729)  |
|             |                   | Basilisa          | 1,382,222                                     | 1,382,222   | -             |
|             |                   | Cagdianao         | 13,527,945                                    | 27,551,823  | (14,023,878)  |
|             |                   | Carrascal         | 48,397,850                                    | 100,606,620 | (52,208,770)  |
|             |                   | Tubajon           | 13,763,026                                    | 28,030,603  | (14,267,577)  |
|             |                   | Loreto            | 9,828,195                                     | 20,016,691  | (10,188,496)  |
|             |                   | Libjo             | 3,615,590                                     | 7,363,728   | (3,748,138)   |
|             | Surigao Del Sur   |                   | 21,954,600                                    | 44,714,053  | (22,759,453)  |
| Total       |                   |                   | 305,624,015                                   | 627,739,111 | (294,067,340) |

| Region      | Province          | Municipality/City | Royalties from Mineral<br>Reservation per DBM | MGB         | Variance |
|-------------|-------------------|-------------------|---|-------------|----------|
| Region III  | Zambales          |                   | 8,546,312                                     | 8,546,312   |          |
|             |                   | Santa Cruz        | 19,229,201                                    | 19,229,201  |          |
| Region XIII | Surigao Del Norte |                   | 55,009,491                                    | 55,009,491  |          |
|             |                   | Surigao City      | 518,823                                       | 518,823     |          |
|             |                   | Claver            | 103,081,637                                   | 103,081,637 |          |
|             |                   | Taganaan          | 20,170,896                                    | 20,170,896  |          |
|             | Dinagat Islands   |                   | 16,862,823                                    | 16,862,823  |          |
|             |                   | Basilisa          | 79,717  | 79,717      |          |
|             |                   | Cagdianao         | 20,514,629                                    | 20,514,629  |          |
|             |                   | Carrascal         | 39,594,262                                    | 39,594,262  |          |
|             |                   | Tubajon           | 9,663,789                                     | 9,663,789   |          |
|             |                   | Loreto            | 3,893,202                                     | 3,893,202   |          |
|             |                   | Libjo             | 3,790,014                                     | 3,790,014   |          |
|             | Surigao Del Sur   |                   | 17,597,450                                    | 17,597,450  |          |
| Total       |                   |                   | 318,552,246                                   | 318,552,246 |          |

# V. Deep dive into variances

This section provides supplemental analysis of the variances noted during the reconciliation process.

Table 140 summarizes the variances on a per industry and government basis with details provided in the succeeding tables.

Table 140. Variance per industry sector and per government agency

#### Mining

| Metallic     | Per government agency | Variance post-<br>reconciliation | % to government amount |
|--------------|-----------------------|----------------------------------|------------------------|
| 2015         |                       |                                  |                        |
| BIR          | 4,007,638,211         | (39,683,317)                     | -1%                    |
| BOC          | 563,302,218           | 16,826,711                       | 3%                     |
| LGU          | 402,168,330           | (43,279,636)                     | -11%                   |
| MGB          | 1,096,089,543         | 52,546,757                       | 5%                     |
| NCIP         | 37,459,723            | (121,125,912)                    | -323%                  |
| Total        | 6,106,658,025         | (134,715,397)                    | -2%                    |
| 2016         |                       |                                  |                        |
| BIR          | 4,134,300,381         | (16,912,441)                     | 0%                     |
| BOC          | 571,202,496           | 43,753,083                       | 8%                     |
| LGU          | 550,745,639           | 39,869,623                       | 7%                     |
| MGB          | 1,062,735,178         | 191,575,305                      | 18%                    |
| NCIP         | 29,209,722            | (103,155,353)                    | -353%                  |
| Total        | 6,348,193,416         | 155,130,217                      | 2%                     |
| Non-metallic | Per government agency | Variance post-<br>reconciliation | % to government amount |
| 2015         |                       |                                  |                        |
| BIR          | -                     | (283,471,711)                    | 0%                     |
| BOC          | 98,962,636            | -                                | 0%                     |
| LGU          | 18,955,914            | (14,237,402)                     | -75%                   |
| MGB          | -                     | -                                | 0%                     |
| NCIP         | -                     | -                                | 0%                     |
| Total        | 117,918,550           | (297,709,113)                    | -252%                  |
|              |                       | ·                                |                        |

| Non-metallic | Per government agency | Variance post-<br>reconciliation | % to government amount |
|--------------|-----------------------|----------------------------------|------------------------|
| 2016         |                       |                                  |                        |
| BIR          | -                     | (6,198,968)                      | 0%                     |
| BOC          | 369,379,233           | 369,379,233                      | 100%                   |
| LGU          | 49,732,630            | 31,220,694                       | 63%                    |
| MGB          | -                     | -                                | 0%                     |
| NCIP         | -                     | -                                | 0%                     |
| Total        | 419,111,863           | 394,400,959                      | 94%                    |

#### Oil and gas

|       | Per government agency | Variance post-<br>reconciliation | % to government amount |
|-------|-----------------------|----------------------------------|------------------------|
| 2015  |                       |                                  |                        |
| BIR   | 7,595,526,133         | -                                | 0%                     |
| DOE   | 13,273,727,679        | 20,710,355                       | 0%                     |
| Total | 20,869,253,812        | 20,710,355                       | 0%                     |
| 2016  |                       |                                  |                        |
| BIR   | 7,757,069,809         | -                                | 0%                     |
| DOE   | 13,290,465,188        | 16,153,700                       | 0%                     |
| Total | 21,047,534,997        | 16,153,700                       | 0%                     |

The resulting differences arising from unilateral disclosure of government agencies for non-participating entities are presented in Section III, *Reconciliation results overview*, of this chapter.

## Resulting differences per participating entity

#### Mining

| Metallic          | Per government agency  | Variance post-<br>reconciliation | % to government amount |  |  |  |  |  |  |
|-------------------|--|----------------------------------|------------------------|--|--|--|--|--|--|
| 2015              |  |                                  |                        |  |  |  |  |  |  |
| AAM-Phil Natural  | AAM-Phil Natural Resources Exploration and Development Corporation |                                  |                        |  |  |  |  |  |  |
| BIR               | 4,674,757  | -                                | 0%                     |  |  |  |  |  |  |
| BOC               | -  | -                                | 0%                     |  |  |  |  |  |  |
| LGU               | 2,787,646  | 29,758                           | 1%                     |  |  |  |  |  |  |
| MGB               | 9,328,807  | -                                | 0%                     |  |  |  |  |  |  |
| NCIP              | -  | -                                | 0%                     |  |  |  |  |  |  |
| Agata Mining Vent | tures Inc.   |                                  |                        |  |  |  |  |  |  |
| BIR               | -  | (730,775)                        | 0%                     |  |  |  |  |  |  |
| BOC               | -  | -                                | 0%                     |  |  |  |  |  |  |
| LGU               | 1,286,685  | -                                | 0%                     |  |  |  |  |  |  |
| MGB               | -  | -                                | 0%                     |  |  |  |  |  |  |
| NCIP              | -  | (3,603,876)                      | 0%                     |  |  |  |  |  |  |
| Apex Mining Com   | pany, Inc.   |                                  |                        |  |  |  |  |  |  |
| BIR               | 56,676,886   | (3,357,219)                      | -6%                    |  |  |  |  |  |  |
| BOC               | 105,232,304  | 1,991,066                        | 2%                     |  |  |  |  |  |  |
| LGU               | 6,225,373  | (23,751,325)                     | -382%                  |  |  |  |  |  |  |

| Metallic       | Per government agency | Variance post-<br>reconciliation | % to government amount |
|----------------|-----------------------|----------------------------------|------------------------|
| MGB            | -                     | -                                | 0%                     |
| NCIP           | 8,250,000             | 410,394                          | 5%                     |
| BenguetCorp    | Nickel Mines, Inc.    |                                  |                        |
| BIR            | 137,871,405           | -                                | 0%                     |
| BOC            | -                     | -                                | 0%                     |
| LGU            | 3,175,160             | 1,659,229                        | 52%                    |
| MGB            | 118,698,774           | -                                | 0%                     |
| NCIP           |                       | _                                | 0%                     |
| Berong Nickel  | Corp.                 |                                  |                        |
| BIR            | 480,389,246           | (30,624,251)                     | -6%                    |
| BOC            | _                     | -                                | 0%                     |
| LGU            | -                     | (13,063,819)                     | 0%                     |
| MGB            | -                     | -                                | 0%                     |
| NCIP           | -                     | (30,624,251)                     | 0%                     |
| Cagdianao Mi   | ning Corporation      |                                  |                        |
| BIR            | 315,578,330           | -                                | 0%                     |
| BOC            | 16,490,969            | -                                | 0%                     |
| LGU            | 28,052,133            | -                                | 0%                     |
| MGB            | 117,109,704           | _                                | 0%                     |
| NCIP           | -                     | -                                | 0%                     |
| Carmen Copp    | er Corporation        |                                  |                        |
| BIR            | 224,252,349           | (24,397,192)                     | -11%                   |
| BOC            | 139,187,248           | -                                | 0%                     |
| LGU            | -                     | -                                | 0%                     |
| MGB            | -                     | -                                | 0%                     |
| NCIP           | -                     | -                                | 0%                     |
| Carrascal Nicl | kel Corporation       |                                  |                        |
| BIR            | 68,881,614            | -                                | 0%                     |
| BOC            | -                     | -                                | 0%                     |
| LGU            | 8,299,672             | 34,609                           | 0%                     |
| MGB            | 107,961,596           | -                                | 0%                     |
| NCIP           | -                     | (38,424,592)                     | 0%                     |
| Filminera Res  | ources Corporation    |                                  |                        |
| BIR            | 261,550,160           | -                                | 0%                     |
| BOC            | 52,093                | -                                | 0%                     |
| LGU            | -                     | -                                | 0%                     |
| MGB            | -                     | -                                | 0%                     |
| NCIP           | -                     | -                                | 0%                     |
| Greenstone R   | esources Corporation  |                                  |                        |
| BIR            | 2,251,721             | -                                | 0%                     |
| BOC            | 27,406,021            | -                                | 0%                     |
| LGU            | 4,283,794             | -                                | 0%                     |
| MGB            | -                     | -                                | 0%                     |
| NCIP           | -                     | -                                | 0%                     |

| Metallic       | Per government agency      | Variance post-<br>reconciliation | % to government amount |
|----------------|----------------------------|----------------------------------|------------------------|
| Hinatuan Min   | ing Corporation            |                                  |                        |
| BIR            | 220,051,241                | -                                | 0%                     |
| BOC            | 25,795,396                 | -                                | 0%                     |
| LGU            | 35,583,534                 | -                                | 0%                     |
| MGB            | 110,920,612                | -                                | 0%                     |
| NCIP           | -                          | -                                | 0%                     |
| Krominco, Inc  | <b>).</b>                  |                                  |                        |
| BIR            | -                          | -                                | 0%                     |
| BOC            | 147,498                    | -                                | 0%                     |
| LGU            | 635,757                    | -                                | 0%                     |
| MGB            | 2,190,821                  | -                                | 0%                     |
| NCIP           | <u>-</u>                   | -                                | 0%                     |
| Lepanto Cons   | solidated Mining Company   |                                  |                        |
| BIR            | 23,002,737                 | -                                | 0%                     |
| BOC            | 32,251,775                 | -                                | 0%                     |
| LGU            | -                          | (9,564,013)                      | 0%                     |
| MGB            | -                          | -                                | 0%                     |
| NCIP           |                            | _                                | 0%                     |
| Leyte Ironsan  | d Mining Corporation       |                                  |                        |
| BIR            | 4,667                      | -                                | 0%                     |
| BOC            | -                          | -                                | 0%                     |
| LGU            | 884,280                    | -                                | 0%                     |
| MGB            | -                          | -                                | 0%                     |
| NCIP           | -                          | _                                | 0%                     |
| Libjo Mining ( | Corporation                |                                  |                        |
| BIR            | 9,164,237                  | (2,253,983)                      | -25%                   |
| BOC            | -                          | -                                | 0%                     |
| LGU            | 3,212,152                  | 1,960,828                        | 61%                    |
| MGB            | 15,791,732                 | 639,369                          | 4%                     |
| NCIP           | -                          | -                                | 0%                     |
| LNL Archipela  | ago Minerals, Incorporated |                                  |                        |
| BIR            | 70,061,898                 | -                                | 0%                     |
| BOC            | -                          | -                                | 0%                     |
| LGU            | -                          | -                                | 0%                     |
| MGB            | -                          | -                                | 0%                     |
| NCIP           | -                          | -                                | 0%                     |
| Marcventures   | Mining and Development     | Corporation                      |                        |
| BIR            | 62,582,262                 | -                                | 0%                     |
| BOC            | -                          | (351,915)                        | 0%                     |
| LGU            | 357,594                    | (9,592,435)                      | -2682%                 |
| MGB            | -                          | -                                | 0%                     |
| NCIP           | -                          | (23,086,520)                     | 0%                     |
| OceanaGold (   | Philippines), Inc.         |                                  |                        |
| BIR            | -                          | -                                | 0%                     |
| BOC            | 122,397,428                | -                                | 0%                     |
| LGU            | 76,500,000                 | -                                | 0%                     |
| MGB            | -                          | -                                | 0%                     |
| NCIP           | _                          | -                                | 0%                     |

| Metallic         | Per government agency     | Variance post-<br>reconciliation | % to government amount |
|------------------|---------------------------|----------------------------------|------------------------|
| Philex Mining Co |                           |                                  |                        |
| BIR              | 440,397,310               | -                                | 0%                     |
| BOC              | -                         | -                                | 0%                     |
| LGU              | 72,893,113                | -                                | 0%                     |
| MGB              | -                         | -                                | 0%                     |
| NCIP             | -                         | (25,797,067)                     | 0%                     |
| Philsaga Mining  | Corporation               |                                  |                        |
| BIR              | 796,991                   | -                                | 0%                     |
| BOC              | 54,291,400                | 10,109,129                       | 19%                    |
| LGU              | 29,136,271                | (3,410,353)                      | -12%                   |
| MGB              | -                         | -                                | 0%                     |
| NCIP             | -                         | -                                | 0%                     |
| Platinum Group   | Metals Corporation        |                                  |                        |
| BIR              | 120,481,895               | -                                | 0%                     |
| BOC              | -                         | -                                | 0%                     |
| LGU              | 319,570                   | -                                | 0%                     |
| MGB              | 322,681,666               | -                                | 0%                     |
| NCIP             | -                         | -                                | 0%                     |
| Rio Tuba Nickel  | Mining Corporation        |                                  |                        |
| BIR              | 731,553,922               | -                                | 0%                     |
| BOC              | -                         | -                                | 0%                     |
| LGU              | 8,983,012                 | -                                | 0%                     |
| MGB              | -                         | -                                | 0%                     |
| NCIP             | 13,029,935                | -                                | 0%                     |
| Sinosteel Phils. | H. Y. Mining Corporation  |                                  |                        |
| BIR              | -                         | -                                | 0%                     |
| BOC              | -                         | -                                | 0%                     |
| LGU              | 592,008                   | -                                | 0%                     |
| MGB              | -                         | -                                | 0%                     |
| NCIP             | -                         | -                                | 0%                     |
| SR Metals, Inc.  |                           |                                  |                        |
| BIR              | 58,534,496                | -                                | 0%                     |
| BOC              | -                         | -                                | 0%                     |
| LGU              | 31,840,763                | -                                | 0%                     |
| MGB              | -                         | -                                | 0%                     |
| NCIP             | -                         | _                                | 0%                     |
| Taganito Mining  | Corporation               |                                  |                        |
| BIR              | 694,345,101               | -                                | 0%                     |
| ВОС              | 34,971,655                | -                                | 0%                     |
| LGU              | 70,935,317                | -                                | 0%                     |
| MGB              | 238,427,163               | -                                | 0%                     |
| NCIP             | 16,179,788                | _                                | 0%                     |
| Zambales Divers  | sified Metals Corporation | n                                |                        |
| BIR              | 2,854,883                 | -                                | 0%                     |
| BOC              |                           |                                  | 0%                     |
| LGU              |                           | (3,766,611)                      | 0%                     |
|                  |                           | ·                                | ·                      |
| MGB              |                           | (1,071,280)                      | 0%                     |

| Metallic      | Per government agency      | Variance post-<br>reconciliation | % to government amount |
|---------------|----------------------------|----------------------------------|------------------------|
| 2016          | <b>,</b>                   |                                  |                        |
| AAM-Phil Nat  | ural Resources Exploration | n and Development Corpo          | ration                 |
| BIR           | 6,837,799                  | -                                | 0%                     |
| BOC           | -                          | -                                | 0%                     |
| LGU           | 6,690,792                  | -                                | 0%                     |
| MGB           | 13,997,488                 | -                                | 0%                     |
| NCIP          | -                          | -                                | 0%                     |
| Agata Mining  | Ventures Inc.              |                                  |                        |
| BIR           | -                          | -                                | 0%                     |
| BOC           | -                          | -                                | 0%                     |
| LGU           | 4,882,925                  | -                                | 0%                     |
| MGB           | -                          | -                                | 0%                     |
| NCIP          | -                          | (26,672,378)                     | 0%                     |
| Apex Mining ( | Company, Inc.              |                                  |                        |
| BIR           | 83,638,400                 | (3,119,298)                      | -4%                    |
| BOC           | 44,322,490                 | (2,297,235)                      | -5%                    |
| LGU           | 1,487,664                  | (1,067,871)                      | -72%                   |
| MGB           | -                          | -                                | 0%                     |
| NCIP          | -                          | -                                | 0%                     |
| BenguetCorp   | Nickel Mines, Inc.         |                                  |                        |
| BIR           | 28,584,715                 | -                                | 0%                     |
| BOC           | -                          | -                                | 0%                     |
| LGU           | 998,749                    | (49,655)                         | -5%                    |
| MGB           | 45,777,739                 | -                                | 0%                     |
| NCIP          | -                          | -                                | 0%                     |
| Berong Nicke  | l Corp.                    |                                  |                        |
| BIR           | 168,212,164                | -                                | 0%                     |
| BOC           | -                          | -                                | 0%                     |
| LGU           | 20,408                     | 20,408                           | 100%                   |
| MGB           | -                          | -                                | 0%                     |
| NCIP          | -                          | -                                | 0%                     |
| Cagdianao Mi  | ining Corporation          |                                  |                        |
| BIR           | 235,940,354                | -                                | 0%                     |
| BOC           | 79,893                     | -                                | 0%                     |
| LGU           | 18,642,468                 | -                                | 0%                     |
| MGB           | 111,090,072                | -                                | 0%                     |
| NCIP          | -                          | -                                | 0%                     |
| Carmen Copp   | er Corporation             |                                  |                        |
| BIR           | 268,746,768                | -                                | 0%                     |
| BOC           | 131,184,637                | -                                | 0%                     |
| LGU           | -                          | -                                | 0%                     |
| MGB           | -                          | -                                | 0%                     |
| NCIP          | -                          | -                                | 0%                     |
| Carrascal Nic | kel Corporation            |                                  |                        |
| BIR           | 84,261,123                 | -                                | 0%                     |
| BOC           | -                          | -                                | 0%                     |
| LGU           | 6,299,672                  | 23,084                           | 0%                     |
|               |                            |                                  |                        |

| Metallic       | Per government agency    | Variance post-<br>reconciliation | % to government amount |
|----------------|--------------------------|----------------------------------|------------------------|
| MGB            | 108,694,485              | -                                | 0%                     |
| NCIP           | -                        | (19,112,420)                     | 0%                     |
| Emir Mineral   | Resources Corporation    |                                  |                        |
| BIR            | 1,263,829                | -                                | 0%                     |
| BOC            | -                        | -                                | 0%                     |
| LGU            | -                        | -                                | 0%                     |
| MGB            | -                        | -                                | 0%                     |
| NCIP           | -                        | -                                | 0%                     |
| FCF Minerals   | Corporation              |                                  |                        |
| BIR            | -                        | -                                | 0%                     |
| BOC            | -                        | -                                | 0%                     |
| LGU            | -                        | -                                | 0%                     |
| MGB            | -                        | -                                | 0%                     |
| NCIP           | -                        | -                                | 0%                     |
| Filminera Res  | sources Corporation      |                                  |                        |
| BIR            | 145,540,341              | -                                | 0%                     |
| BOC            | 7,656,873                |                                  | 0%                     |
| LGU            | - 1,000,010              | -                                | 0%                     |
| MGB            |                          | _                                | 0%                     |
| NCIP           |                          |                                  | 0%                     |
|                | Resources Corporation    |                                  |                        |
| BIR            | 142,116,877              |                                  | 0%                     |
| BOC            | 45,958,966               |                                  | 0%                     |
| LGU            | 60,475,556               |                                  | 0%                     |
| MGB            | -                        |                                  | 0%                     |
| NCIP           |                          |                                  | 0%                     |
|                | ing Corporation          | <u> </u>                         |                        |
| BIR            | 161,138,626              |                                  | 0%                     |
| BOC            |                          |                                  | 0%                     |
| LGU            | 2,491,171                | -                                | 0%                     |
|                | 16,310,573               |                                  |                        |
| MGB            | 111,090,072              | <u>-</u>                         | 0%                     |
| NCIP           | <u> </u>                 |                                  | 0%                     |
| Krominco, Inc  |                          |                                  | 00/                    |
| BIR            | 86,195                   | <del>-</del>                     | 0%                     |
| BOC            | -                        |                                  | 0%                     |
| LGU            | 285,737                  | -                                | 0%                     |
| MGB            | 4,203,330                | -                                | 0%                     |
| NCIP           | -                        | -                                | 0%                     |
|                | solidated Mining Company |                                  |                        |
| BIR            | 28,737,966               | -                                | 0%                     |
| BOC            | 13,344,699               | <del>-</del>                     | 0%                     |
| LGU            | -                        | (2,625,100)                      | 0%                     |
| MGB            | -                        | -                                | 0%                     |
| NCIP           | -                        |                                  | 0%                     |
| Libjo Mining ( |                          |                                  |                        |
| BIR            | 17,204,664               | (47,783,152)                     | -278%                  |
| BOC            |                          |                                  | 0%                     |

| Metallic                               | Per government agency        | Variance post-<br>reconciliation | % to government amount |  |  |
|--|------------------------------|----------------------------------|------------------------|--|--|
| LGU                                    | 3,354,422                    | 2,458,028                        | 73%                    |  |  |
| MGB                                    | 24,264,606                   | (5,461,120)                      | -23%                   |  |  |
| NCIP                                   | -                            | -                                | 0%                     |  |  |
| LNL Archipelago Minerals, Incorporated |                              |                                  |                        |  |  |
| BIR                                    | -                            | -                                | 0%                     |  |  |
| BOC                                    | -                            | -                                | 0%                     |  |  |
| LGU                                    | -                            | -                                | 0%                     |  |  |
| MGB                                    | -                            | -                                | 0%                     |  |  |
| NCIP                                   | -                            | -                                | 0%                     |  |  |
| Marcventures                           | Mining and Development       | Corporation                      |                        |  |  |
| BIR                                    | 85,026,676                   | -                                | 0%                     |  |  |
| BOC                                    | -                            | (140,700)                        | 0%                     |  |  |
| LGU                                    | 8,582,360                    | 4,171,693                        | 49%                    |  |  |
| MGB                                    | -                            | -                                | 0%                     |  |  |
| NCIP                                   | -                            | (19,107,355)                     | 0%                     |  |  |
| OceanaGold                             | (Philippines), Inc.          |                                  |                        |  |  |
| BIR                                    | 272,503,945                  | -                                | 0%                     |  |  |
| BOC                                    | 234,446,327                  | -                                | 0%                     |  |  |
| LGU                                    | 172,030,515                  | -                                | 0%                     |  |  |
| MGB                                    | -                            | -                                | 0%                     |  |  |
| NCIP                                   | -                            | -                                | 0%                     |  |  |
| Philex Mining                          | Corporation                  |                                  |                        |  |  |
| BIR                                    | 830,931,829                  | -                                | 0%                     |  |  |
| BOC                                    | -                            | _                                | 0%                     |  |  |
| LGU                                    | 44,298,208                   | _                                | 0%                     |  |  |
| MGB                                    |                              | _                                | 0%                     |  |  |
| NCIP                                   |                              | _                                | 0%                     |  |  |
| Philsaga Mini                          | ing Corporation              |                                  |                        |  |  |
| BIR                                    | 46,825,186                   | _                                | 0%                     |  |  |
| BOC                                    | 56,971,451                   | 20,064,340                       | 35%                    |  |  |
| LGU                                    | 40,309,684                   | 3,857,666                        | 10%                    |  |  |
| MGB                                    | -                            | -                                | 0%                     |  |  |
| NCIP                                   |                              | _                                | 0%                     |  |  |
|  | up Metals Corporation        |                                  |                        |  |  |
| BIR                                    | 110,148,691                  | _                                | 0%                     |  |  |
| BOC                                    | -                            | _                                | 0%                     |  |  |
| LGU                                    | 34,885,372                   | -                                | 0%                     |  |  |
| MGB                                    | 197,879,009                  | -                                | 0%                     |  |  |
| NCIP                                   | -                            | -                                | 0%                     |  |  |
|  | kel Mining Corporation       |                                  | 370                    |  |  |
| BIR                                    | 631,342,655                  | -                                | 0%                     |  |  |
| BOC                                    | 1,470,020                    | -                                | 0%                     |  |  |
| LGU                                    | 25,602,833                   | -                                | 0%                     |  |  |
| MGB                                    |                              |                                  | 0%                     |  |  |
| NCIP                                   | 13,029,935                   |                                  | 0%                     |  |  |
|  | Is. H. Y. Mining Corporation |                                  | 070                    |  |  |
| BIR                                    |                              | •                                | 00/                    |  |  |
| טוט                                    | 5,115                        | -                                | 0%                     |  |  |

| Metallic          | Per government agency  | Variance post-<br>reconciliation | % to government amount |
|-------------------|------------------------|----------------------------------|------------------------|
| BOC               | -                      | -                                | 0%                     |
| LGU               | 582,312                | -                                | 0%                     |
| MGB               | -                      | -                                | 0%                     |
| NCIP              | _                      | -                                | 0%                     |
| SR Metals, Inc.   |                        |                                  |                        |
| BIR               | 67,562,503             | -                                | 0%                     |
| BOC               | _                      | -                                | 0%                     |
| LGU               | 20,442,623             | -                                | 0%                     |
| MGB               | -                      | -                                | 0%                     |
| NCIP              | _                      | (38,263,200)                     | 0%                     |
| Taganito Mining C | Corporation            |                                  |                        |
| BIR               | 682,534,439            | -                                | 0%                     |
| ВОС               | 7,149,291              | -                                | 0%                     |
| LGU               | 50,362,619             | -                                | 0%                     |
| MGB               | 248,323,515            | -                                | 0%                     |
| NCIP              | 16,179,787             | -                                | 0%                     |
| Zambales Diversi  | fied Metals Corporatio | n                                |                        |
| BIR               | 3,047,464              | 1,927,952                        | 63%                    |
| BOC               | -                      | -                                | 0%                     |
| LGU               | 663,140                | (455,637)                        | -69%                   |
| MGB               | -                      | (378,437)                        | 0%                     |
| NCIP              | -                      | -                                | 0%                     |

| Non-metallic     | Per government agency | Variance post-<br>reconciliation | % to government amount |
|------------------|-----------------------|----------------------------------|------------------------|
| 2015             |                       |                                  |                        |
| Concrete Aggreg  | gates Corp.           |                                  |                        |
| BIR              | -                     | -                                | 0%                     |
| BOC              | -                     | -                                | 0%                     |
| LGU              | 3,156,912             | 320,212                          | 10%                    |
| MGB              | -                     | -                                | 0%                     |
| NCIP             | -                     | -                                | 0%                     |
| Holcim Mining a  | nd Development Corpor | ration                           |                        |
| BIR              | -                     | -                                | 0%                     |
| BOC              | -                     | -                                | 0%                     |
| LGU              | -                     | -                                | 0%                     |
| MGB              | -                     | -                                | 0%                     |
| NCIP             | -                     | -                                | 0%                     |
| Lafarge Holcim A | Aggregates Inc.       |                                  |                        |
| BIR              | -                     | (156,123,009)                    | 0%                     |
| BOC              | -                     | -                                | 0%                     |
| LGU              | -                     | (14,557,614)                     | 0%                     |
| MGB              | -                     | -                                | 0%                     |
| NCIP             | -                     | -                                | 0%                     |
| Solid Cement Co  | rporation             |                                  |                        |
| BIR              | -                     | (127,348,702)                    | 0%                     |
| BOC              | 98,962,636            | -                                | 0%                     |

| Non-metallic     | Per government agency | Variance post-<br>reconciliation | % to government amount |
|------------------|-----------------------|----------------------------------|------------------------|
| LGU              | 15,799,002            | -                                | 0%                     |
| MGB              | -                     | -                                | 0%                     |
| NCIP             | -                     | -                                | 0%                     |
| 2016             |                       |                                  |                        |
| Concete Aggrega  | ates Corp.            |                                  |                        |
| BIR              | -                     | -                                | 0%                     |
| BOC              | -                     | -                                | 0%                     |
| LGU              | -                     | (3,464,682)                      | 0%                     |
| MGB              | -                     | -                                | 0%                     |
| NCIP             | -                     | -                                | 0%                     |
| Holcim Mining ar | nd Development Corpo  | oration                          |                        |
| BIR              | -                     | -                                | 0%                     |
| BOC              | -                     | -                                | 0%                     |
| LGU              | -                     | -                                | 0%                     |
| MGB              | -                     | -                                | 0%                     |
| NCIP             | -                     | -                                | 0%                     |
| Lafarge Holcim A | aggregates Inc.       |                                  |                        |
| BIR              | -                     | (6,198,968)                      | 0%                     |
| BOC              | -                     | -                                | 0%                     |
| LGU              | -                     | (15,047,254)                     | 0%                     |
| MGB              | -                     | -                                | 0%                     |
| NCIP             | -                     | -                                | 0%                     |

# Oil and gas

|                   | Per government agency | Variance post-<br>reconciliation | % to government amount |
|-------------------|-----------------------|----------------------------------|------------------------|
| 2015              |                       |                                  |                        |
| Chevron Malamp    | aya LLC               |                                  |                        |
| BIR               | 3,649,832,920         |                                  | - 0%                   |
| DOE               | _                     |                                  | - 0%                   |
| Galoc Production  | Company               |                                  |                        |
| BIR               | 29,563,892            |                                  | - 0%                   |
| DOE               | 353,299,730           |                                  | - 0%                   |
| Nido Production   | Galoc                 |                                  |                        |
| BIR               | 2,812,469             |                                  | - 0%                   |
| DOE               | _                     |                                  | - 0%                   |
| PNOC-EC           |                       |                                  |                        |
| BIR               | 582,334,054           |                                  | - 0%                   |
| DOE               | _                     |                                  | - 0%                   |
| Shell Philippines | Exploration B.V.      |                                  |                        |
| BIR               | 3,330,982,798         |                                  | - 0%                   |
| DOE               | 12,899,717,594        |                                  | - 0%                   |
| 2016              |                       |                                  |                        |
| Chevron Malamp    | aya LLC               |                                  |                        |
| BIR               | 3,749,114,752         |                                  | - 0%                   |
| DOE               | _                     |                                  | - 0%                   |

|                                    | Per government agency | Variance post-<br>reconciliation | % to government amount |
|------------------------------------|-----------------------|----------------------------------|------------------------|
| Galoc Productio                    | n Company             |                                  |                        |
| BIR                                | 63,735,701            |                                  | - 0%                   |
| DOE                                | 287,803,027           |                                  | - 0%                   |
| Nido Production                    | Galoc                 |                                  |                        |
| BIR                                | 26,821,716            |                                  | - 0%                   |
| DOE                                | -                     |                                  | - 0%                   |
| PNOC-EC                            |                       |                                  |                        |
| BIR                                | 588,802,596           |                                  | - 0%                   |
| DOE                                | -                     |                                  | - 0%                   |
| Shell Phillipines Exploration B.V. |                       |                                  |                        |
| BIR                                | 3,328,595,044         |                                  | - 0%                   |
| DOE                                | 12,986,508,461        |                                  | - 0%                   |

Refer to Section VIII, Discrepancies, of this chapter for the details of the causes of variances.

## Recommendations

The recommendations listed below are carried forward from the first three PH-EITI reports for detailed analysis and with any updates on progress as at fourth PH-EITI report.

# BIR

| Third PH-EITI report<br>Observation  | Recommendation  | Status as at fourth PH-EITI report   |
|--|---|--|
| LTAD vs. non-LTAD participating entities  Some participating entities that were qualified as large taxpayers under the provisions of RR 17-2010 are still filing to various RDOs in 2013.  Mandatory LTAD registration shall be implemented. | Strict monitoring of all companies that may qualify as large taxpayers based on the provision of RR 17-2010 Consolidated regulations implementing RA 7646, an act authorizing the Commissioner of Internal Revenue Taxes by large taxpayers and prescribing the coverage and criteria for determining large tax payers. | All participating entities which are considered as large taxpayers were identified to be paying directly to the agency's national head office per reconciliation procedures performed for 2015 and 2016. Moreover, all required data were provided by the BIR. |
|  | This will ensure proper monitoring by the BIR specialized offices of the qualified companies in terms of complying with tax reporting and payment compliance.   |  |

# DOE

| Third PH-EITI report observation   | Recommendation  | Status as at fourth PH-EITI report  |
|--|---|---|
| Create a reporting system that would determine the direct impact measured through the jobs attributable to the oil and gas industry.   | In order to enhance the accuracy and accessibility of contextual information, we recommend that the DOE periodically (at least annually) maintain information on the contribution of the industry to labor and employment.  | Similar issues for the fourth PH-EITI report.   |
| Timeline of launching to awarding contracts to companies   | For the past two PECRs (4 and 5) launched by the agency, the deadlines were pushed back resulting in delays in the evaluation of submitted bids from both foreign and local companies. This may result in loss of interest from a number of investors. While the delays are caused by factors beyond the agency's control (i.e. provided more assistance to the prospective energy developers, conflicting schedules of the agency's officials on the initial scheduled launching of PECR 5), we recommend that the DOE set a maximum lead time for every stage of the PECR to ensure that investment opportunities that will pave the way for the exploration of more petroleum areas in the country will not be lost. | As discussed in Section I, <i>The legal framework</i> , of Chapter 1 of the fourth PH-EITI report, DOE has implemented a new awarding system, PCECP, for coal companies. However, related guidelines for oil and gas companies are still being finalized. |
| We noted that the list of SCs and COCs that can be found on the DOE website is not updated and had to be obtained directly from the DOE. Thus, the list of SCs still lacks information on the coordinates of the license area, date of application, and the commodity being produced.  As a response, the DOE is currently developing the Energy Data Center of the Philippines online inquiry site. | As noted in the second and third PH- EITI reports, we recommend DOE to maintain a summary of information, including the data currently lacking in the system, and update the same on a regular basis (at least annually). The same updated summary should be published in DOE's website.  | The development of the Energy Data Center is still ongoing.   |

# MGB

| Third PH-EITI report observation   | Recommendation  | Status as at fourth PH-EITI report  |
|--|---|---|
| Review of the SDMP 5-year program  There is no concrete indication to support that the implementation of the 5-year SDMP program of the extractive companies are strictly and diligently monitored by the agency. It is noted that the head office has difficulty monitoring the SDMP five year program due to the absence of reports available to support actual implementation.  | It is recommended that the agency establishes a monitoring mechanism to check actual implementation of the SDMP 5-year program which also reports available funds at the end of each reporting period. An online reporting and monitoring tool must be completed on a yearly basis starting from 1st year of SDMP implementation up until the 5th year to check actual implementation of programs including verification of available funds at the end of each reporting period (i.e. unspent funds, back logs, etc.) | Similar issue for the fourth PH-EITI report.  |
| Standardize MMT reports submitted to Central Office  Based on the review of the monitoring reports of the extractive companies, noted some inconsistencies on the information included therein including incomplete disclosure of the required information.  MGB cited existing DAOs which are implemented after 2014 and are expected to address the issue.   | It is recommended that the agency structure a standard checklist for the required information that should be reflected in the monitoring reports to ensure consistency and completeness of information for reporting and monitoring purposes.   | We have noted that the required information for MMT reports for 2015 and 2016 were consistent and complete. This is attributable to the reiteration by the MGB of existing DAOs.  |
| Additional manpower requirements for the licensing  Based on the observation conducted during the agency visit, it noted that the tenements team which involves approximately 15 members, process numerous applications from licensees and updates status of on-going applications which likewise involves a very tedious tasks. Lack of sufficient manpower requirements might lead to slow turnaround and late approvals of permit applications. | It is recommended that the MBG consider increasing its manpower resources in the tenements team to compensate for the increasing level of license applications received by the department including extensive monitoring of the status of all license applications.   | While the composition of the tenements team remains to be the same from the prior years, the agency has highlighted its ongoing reforms including the simplification of the application process starting 2018 which is expected to address the issue. |

| Third PH-EITI report  | Recommendation  | Status as at fourth PH-EITI   |
|---|---|---|
| Regular and up-to-date monitoring of the Mining Tenements Statistics Report spreadsheet and consider ready access be made to the public  Per review of the latest statistics report, it is noted that a consolidated summary report which details the current status of ALL applications (i.e. cancellations, denials, appealed, etc.) is not available nor readily accessible by the public including any actions undertaken for any changes noted.  Also, actual monitoring of the information included therein cannot be established in the absence of any reviews performed on the said report which might also cast doubt in terms of the actual status of these applications. | It is recommended that a consolidated summary of all on-going applications be completed and updated regularly and be made publicly available in the licensing database for easier references in terms of the status of permit applications. Strict monitoring on the current status of the applications be reflected in the summary and ensure appropriateness by providing evidence of review by authorized personnel. | The issue has been resolved with the launch of the MGB Central Database System as discussed in Section 1, The legal framework, of Chapter 1 of this Report. |
| We understand that the production data provided by the agency was based on the submissions and declarations from the extractive companies. The agency does not have its own procedures and systems to collect and control production data provided by the mining companies.   | It is recommended that the agency establishes its own mechanism, process and procedures to collect and control production data. Also, it is recommended that the agency provides us with a comparison of the production volumes declared by the mining companies with the measurements of the agency for each reporting year.   | Similar issue for the fourth PH-EITI report.  |

| Third PH-EITI report observation  | Recommendation  | Status as at fourth PH-EITI report  |
|---|---|---|
| The MGB's list of approved mining contracts/permits does not include information        | It was recommended that MGB also include these information in the register and make the | Similar issue for the fourth PH-<br>EITI report.  |
| about the date of application and the coordinates of the licensed area.                 | same accessible to the public via the agency's website.                                 | In the recently launched, MGB<br>Central Database System, we<br>have noted that the date of |
| As a response, the MGB has designed and implemented the Mineral Industry                |   | application and the coordinates of the licensed area are still not available.               |
| Central Database in 2016.<br>The database will facilitate                               |   |   |
| the improvement of MGB's<br>database to include EITI<br>data and ensure that the        |   |   |
| information specified in the<br>EITI reporting templates<br>will be accessible by the   |   |   |
| public, also at the level of disaggregation required by                                 |   |   |
| the EITI. Information that will be available through the database include data          |   |   |
| on: (i) mining tenement; (ii) lands geology; (iii) mining technology; (iv) mineral      |   |   |
| economics; (v) mining<br>environment and safety; (vi)<br>metallurgical technology;      |   |   |
| and (vii) marine geology. As of date, the MGB is encoding                               |   |   |
| 2009 to 2012 information into the database. The encoding of prior year data is expected |   |   |
| to be completed by 2017,<br>and by then, data will be<br>encoded into the system on a   |   |   |
| concurrent basis.   |   |   |

# NCIP

| Third PH-EITI report observation   | Recommendation  | Status as at fourth PH-EITI report           |
|--|---|--|
| Insufficient monitoring of royalties for IPs  The agency does not have a formal and adequate monitoring of royalty for IPs. The agency (NCIP) relies on voluntary disclosures made by companies.  Under Section 44 of RA No. 8371, the NCIP is tasked to "coordinate development programs and projects for the advancement of the ICCs/ IPs and to oversee the proper implementation thereof." However, based on NCIP's actual practice and implementation, while the NCIP may exercise their visitorial power to evaluate, audit and examine accounting books, records, and other financial documents, NCIP is not responsible for monitoring the implementation of the CRDP. | It is recommended that the agency develop a system for monitoring IP royalties. The agency must require all extractive companies to submit copies of deposits/proof of payments to the designated bank accounts for IP royalties.   | Similar issue for the fourth PH-EITI report. |
| NCIP can consider revisiting its interpretation of Section 44 of RA No. 8371, as its functions should include oversight of the projects and programs of ICCs/IPs.  |   |  |
| Regular monitoring of the list of entities operating within the ancestral domain (AD) including the respective MOAs and ensure information be made publicly available through the agency's website.  The agency does not have a readily available information about the list of entities operating within AD.  | It is recommended that the agency consistently and regularly monitor list of the entities operating within AD and ensure up-to-date information are reflected therein. MOAs/CADTs and other relevant information must also be diligently monitored for EITI reporting purposes. | Similar issue for the fourth PH-EITI report. |

# LGUs

| Third PH-EITI report observation  | Recommendation   | Status as at fourth PH-EITI report           |
|---|--|--|
| Implement monitoring of projects and improvements donated/provided by mining companies  Donations and infrastructure projects by mining companies are given directly to barangays. These are not always reported by either the barangay or the company to the respective municipality or province, and as such, municipalities and provinces are not fully aware of the extent of the companies' contributions to mining communities. | It is recommended that LGUs make an inventory of these projects and maintain a monitoring of such in order to properly account for the value of these contributions.   | Similar issue for the fourth PH-EITI report. |
| Consider setting aside revenues collected from mining companies towards the development of the communities affected by extractive activities.  Taxes and fees collected from mining companies form part of the LGUs' general funds and are programmed towards projects and expenses for the entire community. There are no specific projects for which revenues collected from mining companies are allocated to.                     | Given that mining communities are the ones directly affected by extractive activities, LGUs should consider setting up a special fund arising from revenues earned from extractive companies so that these may be allocated towards projects that would contribute to the rehabilitation and development of mining communities. This way, it is ensured that there is a direct benefit on the communities. | Similar issue for the fourth PH-EITI report. |
| The SDMPs of Mining companies are not aligned with local development plan which may lead to duplication of programs to be implemented.  | LGUs should be involved in the identification and planning of the companies' SDMPs to align with the local development plan. Moreover, LGUs should ensure the sustainability of programs/projects implemented under SDMP as well as conduct regular assessment of the impact of SDMP projects.   | Similar issue for the fourth PH-EITI report. |
| Amount received by the LGUs through NADAI is already the consolidated remittances without details of the calculation and period to which the payment pertains to.   | Indicate in the NADAI the name of the company, details of computation, and allocation period.  | Similar issue for the fourth PH-EITI report. |

| Third PH-EITI report observation   | Recommendation   | Status as at fourth PH-EITI report           |
|--|--|--|
| Completeness of the collected excise tax from mining companies cannot be assured by LGUs.  | MGB should provide LGUs with mining operations a certified monthly excise tax collection report. Further, it should issue order of collection or billing to each LGU. It was noted that some mining companies operate in two (2) or more adjacent municipalities but MGB only issues order of collection to only one municipality. | Similar issue for the fourth PH-EITI report. |
| It was noted during our walkthrough that local business taxes paid by the extractive companies are based on the unaudited gross revenues. There are no further adjustments on the payments based on the audited balances.  | LGUs should require extractive companies to submit the audited financial statements on the succeeding year of payment and any difference on the calculated local business tax will be collected/refunded, as the case may be.  | Similar issue for the fourth PH-EITI report. |
| There is no clear guideline as to the utilization of the Share in national wealth.   | DBM to issue/define specific guidelines on the utilization of Share in national wealth derived from mining activities.   | Similar issue for the fourth PH-EITI report. |
| The Share in national wealth received by the LGUs are combined with the LGUs General fund leading to improper utilization of it.   | It was recommended to have separate subsidiary ledger for Share in national wealth and trust fund for proper segregation and utilization.  | Similar issue for the fourth PH-EITI report. |
| There are long delays in the distribution of the Share in national wealth. As of date, some LGUs are yet to receive their respective Share in national wealth.   | Already implemented a change in the process of releasing the LGU share starting 2016.  | Similar issue for the fourth PH-EITI report. |
| Collecting LGUs must inform, forward or remit to other LGUs their respective shares in the collection. It was noted that there are cases wherein occupation fees were collected by the municipalities without informing or remitting to the provincial LGUs their respective shares. | Quarterly reports should be prepared by the collecting LGUs and are required to be shared to the affected provinces or barangays.  | Similar issue for the fourth PH-EITI report. |
| Donations directly provided<br>by the extractive companies<br>to the barangays are not<br>completely accounted for by<br>the respective municipality<br>and province since these were<br>not always reported.  | Receiving barangay should report any donations received from extractive companies to their respective municipality and province.   | Similar issue for the fourth PH-EITI report. |

Additional points noted during the course of the fourth PH-EITI report reconciliation procedures are as follows:

| Agency | Issue  | Recommendation  |
|--------|--|---|
| BOC    | In the reconciliation process, various payments to BOC by entities through third-party brokers were noted. These payments were not included in the reported amount of BOC but was disclosed by the participating entities, which contributed to the amount of variance pre-reconciliation.   | BOC should monitor payments made through third-party brokers and include the same in their reporting templates to properly reflect the source of government revenues.   |
| LGU    | During walkthrough procedures, it was identified that LGUs at the province level could not confirm the portion of real property taxes from mining companies due to the lump sum payment received from LGU at the municipality level. Moreover, there is no related report showing the breakdown of said payment.   | BLGF should issue policy guidelines<br>on the reporting of real property tax<br>remittances, including the need to<br>disaggregate the amount to ensure<br>accurate identification of collections.  |
| LGU    | From procedures performed, we identified long delays in the distribution of the Share in national wealth. The agency already implemented a change in the process of releasing Share in national wealth starting 2016 with the implementation of DOF-DBM Joint Circular No. 2016-1. However, some LGUs have not yet received their respective Share in national wealth as of date.  | LGUs could explore the possibility of automating the certification of the amount of Share in national wealth to properly account the aforementioned and expedite the reporting process.   |
| MGB    | As discussed in Section V, <i>Others</i> , of Chapter 1 of the fourth PH-EITI report, it was noted that the evaluation by MGB Regional Office for the ISHES Report was not timely performed and submitted to the MGB Central Office.  The MSESDD of MSG has already drafted the standard procedures for report preparation in place, the pilot testing of which started in the third quarter of 2017. A related memorandum order is expected to be released in 2018. | MSG should ensure that timely review and evaluation of compliance to mandatory requirements and program implementation and reporting is performed. Moreover, the agency should take measures to avoid delays in the release of the said memorandum order. |
| DOE    | As highlighted in Section VI, Scope of the report, of this chapter, there are four (4) companies who did not participate in the fourth PH-EITI report.   | In order to strengthen implementation of PH-EITI in the oil and gas sector, DOE should consider issuing an administrative order similar to DAO 2017-07.   |

# VI. Scope of the report

## A. Reporting companies

A preliminary list of companies from the extractive industry was used by the MSG in assessing the scope of the reconciliation procedures. The list was based on the records of MGB and DOE of all companies with approved licenses and permits in 2015 and 2016. The targeted scope was confirmed during the MSG meeting held in August 2017. For metallic mining, oil and gas, and coal companies, consistent with the third PH-EITI report, the MSG decided that the scope of the reporting companies in this Report should not be limited to material entities (i.e. those with at least PHP1bn reported sales) but should encompass all companies as identified by the MGB and DOE. As discussed in Section I, Executive Summary of this chapter non-metallic projects are also included in this Report. The MSG decided to expand the scope and included the top 50% projects (for 2015 and 2016, each and respectively) of the large-scale non-metallic mining companies, in terms of production value. The information on production value were provided by the MGB.

Further, despite the issuance of DAO 2017-07 which mandates mining contractors to participate in PH-EITI, the MSG acknowledged that participation may not reach 100%. Alternatively, the report disclosed the percentage scope achieved for the five year period, which did not significantly vary. Accordingly, the MSG believes that this is an adequate representation. The preliminary list included 42 large-scale metallic mining, seven (7) large-scale non-metallic, nine (9) oil and gas, and one (1) coal company.

Table 141. Mining - 42 large-scale metallic mining entities

|    | Name of company  | Participating<br>(Y or N) |
|----|--|---------------------------|
| 1  | AAM-PHIL Natural Resources Exploration and Development Corporation | Υ                         |
| 2  | Agata Mining Ventures Inc.   | Υ                         |
| 3  | Apex Mining Company, Inc.  | Υ                         |
| 4  | BenguetCorp Nickel Mines, Inc.                                     | Υ                         |
| 5  | Berong Nickel Corp.  | Υ                         |
| 6  | Cagdianao Mining Corporation                                       | Υ                         |
| 7  | Carmen Copper Corporation  | Υ                         |
| 8  | Carrascal Nickel Corporation                                       | Υ                         |
| 9  | Emir Mineral Resources Corporation                                 | Y - Not in scope in 2015  |
| 10 | FCF Minerals Corporation   | Y - Not in scope in 2015  |

|    | Name of company   | Participating<br>(Y or N)                         |
|----|---|---|
| 11 | Filminera Resources Corporation                             | Υ   |
| 12 | Greenstone Resources Corporation                            | Υ   |
| 13 | Hinatuan Mining Corporation                                 | Υ   |
| 14 | Krominco, Inc.  | Υ   |
| 15 | Lepanto Consolidated Mining Company                         | Υ   |
| 16 | Leyte Ironsand Corporation                                  | Y - Not in scope in 2016                          |
| 17 | Libjo Mining Corporation                                    | Υ   |
| 18 | LNL Archipelago Minerals, Inc.                              | Υ   |
| 19 | Marcventures Mining and Development Corporation             | Υ   |
| 20 | OceanaGold (Phils.), Inc.                                   | Υ   |
| 21 | Philex Mining Corporation                                   | Υ   |
| 22 | Philsaga Mining Corporation                                 | Υ   |
| 23 | Platinum Group Metals Corporation                           | Υ   |
| 24 | Rio Tuba Nickel Mining Corp.                                | Υ   |
| 25 | Sinosteel Phils. H. Y. Mining Corporation                   | Υ   |
| 26 | SR Metals, Inc.   | Υ   |
| 27 | Taganito Mining Corporation                                 | Υ   |
| 28 | Zambales Diversified Metals Corporation                     | Υ   |
| 29 | Philippine Mining Development Corporation N - Late subm     |   |
| 30 | Adnama Mining Resources Incorporated                        | N - No reporting template                         |
| 31 | Benguet Corporation - Acupan                                | N - No reporting template                         |
| 32 | Cambayas Mining Corp.                                       | N - Declined to participate, not in scope in 2016 |
| 33 | Century Peak Corporation - Casiguran and Esperanza          | N - No reporting template                         |
| 34 | Citinickel Mines and Development Corp.                      | N - Late submission                               |
| 35 | CTP Construction and Mining Corporation - Adlay and Dahican | N - No reporting template                         |
| 36 | Eramen Minerals, Inc.                                       | N - Declined to participate                       |
| 37 | Ore Asia Mining & Development Corporation N - No respons    |   |
| 38 | Oriental Synergy Mining Corporation                         | N - No reporting template                         |
| 39 | Oriental Vision Mining Philippines Corporation              | N - No reporting template                         |
| 40 | Techiron Resources, Inc.                                    | N - No response                                   |
| 41 | Wellex Mining Corporation                                   | N - No reporting template provided                |
| 42 | Westernshore Nickel Corporation                             | N - No reporting template provided                |

In summary, out of the total targeted 42 large scale metallic mining companies for 2015 and 2016, 28 participated, eight (8) expressed intention to participate, however, no reporting template was submitted, two (2) did not respond to request for submission of reporting templates, 2 declined to participate, and 2 submitted reporting templates beyond the cut-off period. Refer to Section I, *Executive Summary*, of this chapter for the breakdown of targeted and participating companies.

Companies that are not in scope in either 2015 and 2016 were excluded in the count monitoring. Effectively, 2015 and 2016 each has 40 final targeted companies.

Table 142. Mining - 7 large-scale non-metallic mining entities

|   | Name of company                             | Participating<br>(Y or N) |
|---|---|---------------------------|
| 1 | Concrete Aggregates Corp.                   | Υ                         |
| 2 | Lafarge Holcim Aggregates, Inc.             | Υ                         |
| 3 | Rio Tuba Nickel Mining Corporation          | Υ                         |
| 4 | Eagle Cement Corporation                    | N - No response           |
| 5 | Solid Cement Corporation                    | Υ                         |
| 6 | Holcim Mining and Development Corporation   | Υ                         |
| 7 | Republic Cement and Building Materials, Inc | N - No response           |

For the pilot year of inclusion of the non-metallic mining sector, five (5) companies participated in the exercise while the remaining two (2) companies did not respond to the invitation to participate.

### Oil and gas

Table 143. Oil and gas - 9 entities

| Name of company  | Participating<br>(Y or N)   |
|--|---|
| Cosco Capital, Inc. (formerly Alcorn Gold Resources Corp.) | N - Declined to participate.  |
| Chevron Malampaya LLC                                      | Υ   |
| Galoc Production Company                                   | Υ   |
| Nido Production Galoc                                      | Υ   |
| PNOC - Exploration Corporation                             | Υ   |
| Shell Philippines Exploration B.V.                         | Υ   |
| Oriental Petroleum and Minerals Corporation                | N - Declined to participate   |
| Forum Energy Philippines Corp.                             | N - Declined to participate   |
| The Philodrill Corporation                                 | N - Declined to participate   |
|  | Cosco Capital, Inc. (formerly Alcorn Gold Resources Corp.)  Chevron Malampaya LLC  Galoc Production Company  Nido Production Galoc  PNOC - Exploration Corporation  Shell Philippines Exploration B.V.  Oriental Petroleum and Minerals Corporation  Forum Energy Philippines Corp. |

For the fourth PH-EITI Report, 5 oil and companies participated in the exercise. The remaining four (4) companies either declined to participate or had no extractive revenue in 2015 and 2016.

#### Coal

Semirara Mining and Power Corporation, the lone target company for the coal sector, did not participate.

As done in prior reports, more than sufficient effort was exerted including direct email correspondences with Semirara and formal letter sent by the DOF to the DOE for assistance. Alternative procedures were then conducted to present information on Semirara's revenue streams including obtaining public documents such as audited financial statements and unilateral disclosures by the government agencies. These were included and presented in Section I, *Executive Summary*, of this chapter.

# B. GOCCs

A detailed discussion on GOCCs may be found in Section I, The legal framework, of Chapter 1.

# C. Government agencies

Presented below is the list of government agencies and their respective revenue streams and funds being collected.

| Туре  | Description  | Rate  | Paid to agency | Unilateral<br>disclosure | In scope revenue<br>stream for the<br>fourth PH-EITI<br>report |
|---|--|---|----------------|--------------------------|--|
| Responsible agen                                    | cy: BIR  |   |                |                          |  |
| Corporate income tax                                | Calculated based<br>on estimated<br>taxable income   | Generally at 30% unless entities are under different tax regimes including ITH (0%) or gross income taxation (5%). Upon expiration of ITH, normal income tax is levied. | Yes            | No                       | Yes  |
| Excise tax on minerals                              | Imposed on coal,<br>metallic and non-<br>metallic minerals   | 2% of actual market<br>value of the gross<br>output thereof at the<br>time of removal   | Yes            | No                       | Yes  |
| Selected final<br>withholding tax                   | Portion of<br>payments<br>made to foreign<br>shareholders,<br>head office, and<br>claim owners   | Ranges between 5% and 30% depending on the type of payments made (e.g. cash or property dividends), as well as existing tax treaty with another country.                | Yes            | No                       | Yes  |
| Improperly<br>Accumulated<br>Earnings Tax<br>(IAET) | Applied to<br>closely-held<br>corporations<br>that have<br>retained excess<br>earnings instead<br>of declaring<br>dividends  | 10% of improperly accumulated taxable income  | Yes            | No                       | No   |
| Responsible agen                                    | cy: BOC  |   |                |                          |  |
| Customs duties                                      | Imposed on all articles imported from any foreign country into the Philippines, except as otherwise specifically provided for in the tariff and customs and other laws | Computed using varying rates depending on the nature and value of the imported article  | Yes            | No                       | Yes  |
| VAT   | Mainly imposed<br>on imported<br>capital equipment   | 12% of landed cost or<br>the value of imported<br>article plus other<br>charges, as well as<br>excise tax   | Yes            | No                       | Yes  |

| Туре  | Description   | Rate   | Paid to agency | Unilateral<br>disclosure | In scope revenue<br>stream for the<br>fourth PH-EITI<br>report |
|---|---|--|----------------|--------------------------|--|
| Responsible agen  | cy: PPA   |  |                |                          |  |
| Wharfage fees   | Wharfage tariff<br>is imposed for<br>the use of wharf<br>and is assessed<br>against every<br>container and<br>cargo                                     | Tariff varies based on<br>whether the import/<br>export cargo is domestic<br>or international and is<br>calculated using cargo<br>quantity, weight or<br>measure received and/<br>or discharged by a<br>vessel | Yes            | No                       | No   |
|   |   | Entities with private<br>ports are only liable<br>to pay half or 50% of<br>assessed wharfage fees  |                |                          |  |
| Responsible agen  | cy: MGB   |  |                |                          |  |
| Occupation fees   | Please refer to LGL   | section.   | Yes            | No                       | No   |
| Royalty on mineral reservation                                      | Mandated for<br>contractors/<br>permit holders/<br>lessees who<br>are parties<br>to a mineral<br>agreement  | Not less than five<br>percent (5%) of the<br>market value of the<br>gross output of the<br>minerals/mineral<br>products extracted or<br>produced from Mineral<br>Reservations, exclusive<br>of all other taxes | Yes            | No                       | Yes  |
| Responsible agen  | cy: DOE   |  |                |                          |  |
| Government<br>share from oil and<br>gas production                  | Mandated for entities under service contracts   | 60% of net revenue   | Yes            | No                       | Yes  |
| Training fund for DOE employees                                     | Assistance for<br>training programs,<br>scholarships,<br>conferences,<br>seminars, and<br>other similar<br>activities for<br>DOE's personnel            | Equivalent to U\$\$20,000<br>during exploration/<br>development period<br>and U\$\$50,000 per<br>year during production<br>period  | No             | No                       | No   |
| Responsible agen  | cy: LGU   |  |                |                          |  |
| Local business<br>tax   | Allocated<br>between head<br>office and plant/<br>project office  | Not exceeding 2% of<br>gross sales or receipts<br>of the preceding<br>calendar year  | Yes            | No                       | Yes  |
| Tax on sand,<br>gravel and other<br>quarry resources                | Levied on quarry<br>resources<br>extracted from<br>public lands   | Not exceeding 10% of<br>fair market value in the<br>locality per cubic meter<br>of the quarry resource   | Yes            | No                       | No   |
| Real property<br>tax - Basic and<br>Special Education<br>Fund (SEF) | Levied on land<br>and machinery<br>Portion of<br>real property<br>is expended<br>exclusively for the<br>activities of the<br>Department of<br>Education | 1% to 2% of the<br>assessed value of real<br>property  | Yes            | No                       | Yes  |

| Туре   | Description  | Rate   | Paid to agency                        | Unilateral<br>disclosure | In scope revenue<br>stream for the<br>fourth PH-EITI<br>report |
|--|--|--|---------------------------------------|--------------------------|--|
| Occupation fees  | LGU's share in<br>occupation fees<br>levied by the MGB | Computed by MGB<br>and are allocated as<br>follows: 30% to the<br>provincial government,<br>42% to the municipal<br>government, and 28%<br>to the barangay | Yes                                   | No                       | No   |
| Other local taxes  | Nature and rates of depending on the lo imposed        | local taxes vary ocal government code  | Yes                                   | No                       | No   |
| Responsible agen   | cy: NCIP   |  |                                       |                          |  |
| Royalty for IPs  | Based on DAO<br>No. 96- 40                             | Not less than one percent (1%) of gross output   | No. This is directly paid to IPs.     | No                       | Yes  |
| Free and Prior<br>Informed Consent<br>(FPIC) expenditure | One-time<br>payment FPIC<br>proceedings<br>commence    | Based on the data<br>gathered during the<br>conduct of the Field-<br>based Investigation (FBI)   | No. This is directly paid to the IPs. | No                       | No   |

## D. Mandatory expenditures and social funds

Pursuant to the Mining Act, companies incur expenditures for programs and activities related to social development, environmental protection, and rehabilitation. They also establish funds to ensure the availability of financing for their implementation. All such mandatory expenditures and social funds were included in the template irrespective of monetary amounts due to their relevance and importance, as these disclosures not only ascertain regulatory compliance, but also emphasize the social and environmental responsibilities that must be undertaken by the companies.

The required disclosures, however, are limited to those specifically mandated by prevailing regulations and confirmed by either the MGB or DOE as applicable to companies, and as such do not include additional activities undertaken as part of their respective Corporate Social Responsibility (CSR) programs.

A summary of mandatory expenditures and funds that are considered unilateral payments, but are nonetheless subjected to reconciliation procedures, as far as practicable, is provided below:

| Туре  | Description  | Rate   |
|---|--|--|
| Responsible agency: MGB   |  |  |
| Annual Environmental Protection and Enhancement Program (AEPEP) | The AEPEP cost covers the amount of environment-related expenses for the entire life of the project wherein the initial 10% of capital/project cost was derived from the feasibility study forming part of the Declaration of Mining Project Feasibility (DMPF). | Under DAO No. 2010-21, AEPEP cost shall approximate 3-5% of direct mining and milling cost |
| Community Development Program                                   | The amount is imposed on exploration activities, which is intended to enhance the development of the host and its neighboring communities.   | 10% of the approved budget for an entity's two (2) year Exploration Work Program           |
| Annual Safety and Health Program (ASHP)                         | The program includes standard operating procedures for mining and milling operations, management and employee training, housekeeping, environmental risk management including emergency response program and occupational health and safety management.          | N/A  |

| Туре  | Type Description   |   |
|---|--|---|
| Annual Social Development<br>Management Program (ASDMP) | SDMP is formulated to fulfill social obligations enhancing the development of communities that are directly and/or indirectly affected by the mining project. SDMP is allocated as follows:  | 1.5% of prior year's operating expenses   |
|   | Program Allocation   |   |
|   | Social 75% Development and Management (host and neighboring communities)   |   |
|   | Mining 10%<br>Technology and<br>Geosciences<br>Advancement   |   |
|   | Information, 15% Education and Communication   |   |
| Environmental work program (EWP)                        | EWP details existing environment programs where the exploration work is proposed to be undertaken. Potential effects are identified, as well as environmental management measures to be implemented, including the total cost of such projects.  | N/A   |
| Mine rehabilitation funds (MRF)                         | The MRF is maintained as a reasonable environmental deposit to ensure availability of funds for the satisfactory compliance with the commitments and performance of the activities stipulated in the AEPEP. This is deposited as a trust fund in a government depository bank and shall be used for physical and social rehabilitation of areas and communities affected by mining activities and for research on the social, technical, and preventive aspects of rehabilitation. | Mine Monitoring Trust Fund is a deposit of not less than PHP150,000.  Rehabilitation Cash Fund is equivalent to 10% of the total amount needed to implement the EPEP or PHP5m, whichever is lower |
|   | The MRF is further broken down into two forms, namely the Mine Monitoring Trust Fund and the Rehabilitation Cash Fund.   |   |
| Mine Waste and Tailings Fees<br>Reserve Fund            | The Mine Waste and Tailings Fees Reserve Fund is to be used for payment of compensation for damages caused by any mining operations and for research projects duly approved by the Contingent Liability and Rehabilitation Fund Steering Committee.  | PHP0.05/MT of mine waste produced and PHP0.10/MT of mill tailings generated   |
| Final Mine Rehabilitation and Decommissioning Fund      | The fund is established to ensure the full cost of the approved FMR/DP is accrued before the end of the operating life of the mine.  | N/A   |

The above mandatory expenditures and funds are held in trust funds and are not remitted to MGB.

#### E. Determination of material revenue streams

The determination of materiality is mainly driven by monetary values and by whether these revenue streams are considered as primary sources of receipts, as confirmed by the collecting government agencies.

Similar to the third PH-EITI report, the determination of materiality level for the fourth PH-EITI report was done on a per industry basis which provided for a uniform monetary threshold and a greater focus on key revenue streams relative to the total revenues on a per industry level. The materiality threshold was calculated using 2% applied to the total revenues collected from the participating entities per industry as reported by the different government agencies. The 2% was benchmarked on the proposed regulatory threshold to be imposed by the Philippine Securities and Exchange Commission (SEC) on public companies. Presently, the threshold is at 5%, which if applied will result in fewer revenue streams to be covered. Hence, the adoption of a lower threshold was deemed more prudent and will enable greater and expanded scope. Similar discussion on threshold used by the SEC was included in the first three PH-EITI reports.

In addition, the nature of the payments based on their relevance and significance to communities and operations was also considered. Thus, real property taxes, mandatory expenditures and social funds and customs duties were included regardless of their amounts.

In scope revenue streams, other taxes, and funds for the 2015 and 2016 reconciliation procedures are as follows:

| Revenue  | Responsible government agency |
|--|-------------------------------|
| Corporate income tax   | BIR                           |
| Withholding tax - Foreign shareholder dividends                            | BIR                           |
| Excise tax on minerals   | BIR                           |
| Withholding tax - Royalties to claim owners                                | BIR                           |
| Customs duties   | BOC                           |
| VAT on imported materials and equipment                                    | BOC                           |
| Royalty on mineral reservation   | MGB                           |
| Local business tax   | LGU                           |
| Real property tax - Basic  | LGU                           |
| Real property tax - Special Education Fund (SEF)                           | LGU                           |
| Government share from oil and gas production                               | DOE                           |
| Other taxes  |                               |
| Royalty for IPs  | NCIP                          |
| Mandatory expenditures and funds   |                               |
| Rehabilitation Cash Fund - Actual expenditure                              |                               |
| Monitoring Trust Fund - Actual expenditure                                 |                               |
| Environmental Trust Fund - Actual expenditure                              |                               |
| Final Mine Rehabilitation and/or Decommissioning Fund - Actual expenditure |                               |
| Mine Wastes & Tailing Fees   |                               |
| Annual EPEP  |                               |
| Social Development & Management (host and neighboring communities)         |                               |
| Mining Technology and Geosciences advancement                              |                               |
| Information, Education & Communication (IEC)                               |                               |
| Safety and Health Programs   |                               |

Any variance arising from the reconciliation procedures for the above in scope revenue streams, other taxes, and funds were subjected to additional procedures. Additional procedures included tracing of transactions lifted from detailed schedules provided by participating companies and government agencies to supporting documents.

#### Other options considered by MSG

All revenue streams, other taxes, and funds will be covered during the reconciliation procedures. In case of variance between the reported amounts of the government agency and participating company, a fixed rate of 5% will be applied against the total reported collection per government agency. If the variance is more than 5% of the total collection of the government agency, a reconciliation of that particular revenue stream will be performed. This option will result in different variance thresholds per participating company and government agency. Although this method may cover a greater scope, it may provide a fragmented analysis of the data and variances, distorting any impact of process recommendations.

#### Resulting differences per participating entity

The following revenue streams were excluded in the fourth PH-EITI report due to immateriality.

| Responsible agency | Revenue stream  | GFS Code       | 2015<br>amount | 2016<br>amount |
|--------------------|---|----------------|----------------|----------------|
| Metallic           |   |                |                |                |
| BIR                | Withholding tax - Profit remittance to principal                      | 1112E1         | -              | -              |
| BIR                | Withholding tax - Improperly accumulated retained earnings tax (IAET) | 1112E2         | -              | 7,099,233      |
| BOC                | Excise tax on imported goods (e.g. petroleum products)                | 1151E          | 204,637        | 63,648         |
| PPA                | Wharfage fees   | 1151E          | 94,473,554     | 131,719,401    |
| MGB                | Others (e.g. penalties, fines, etc.)                                  | 143E           | -              | -              |
| LGU                | Occupation fees   | 114521E        | 5,423,528      | 10,532,147     |
| LGU                | Mayor's permit  | 114521E        | 5,119,424      | 2,656,505      |
| LGU                | Community tax   | 116E           | 403,294        | 143,556        |
| NCIP               | FPIC expenditure  | Not applicable | -              | -              |
| NCIP               | Field based investigation fee   | Not applicable | -              | -              |
| Subtotal           |   |                | 105,624,437    | 152,214,490    |
| Non-metallic       |   |                |                |                |
| BIR                | Withholding tax - Profit remittance to principal                      | 1112E1         | -              | -              |
| BIR                | Withholding tax - Improperly accumulated retained earnings tax (IAET) | 1112E2         | -              | -              |
| BOC                | Excise tax on imported goods (e.g. petroleum products)                | 1151E          | 1,582,279      | 1,582,681      |
| PPA                | Wharfage fees   | 1151E          | 761,866        | 2,807,196      |
| MGB                | Others (e.g. penalties, fines, etc.)                                  | 143E           | -              | -              |
| LGU                | Tax on gravel and sand  | 114521E        | -              | -              |
| LGU                | Occupation fees   | 114521E        | -              | 28,550         |
| LGU                | Mayor's permit  | 114521E        | -              | 8,000          |
| LGU                | Community tax   | 116E           | -              | -              |
| NCIP               | FPIC expenditure  | Not applicable | -              | -              |
| NCIP               | Field based investigation fee   | Not applicable | -              | =              |
| Subtotal           |   |                | 2,344,145      | 4,426,427      |
| Total              |   |                | 107,968,582    | 156,640,917    |

PH-EITI Report

399

| Responsible<br>Agency | Revenue Stream  | GFS Code          | 2015       | 2016       |
|-----------------------|---|-------------------|------------|------------|
| Oil and gas           |   |                   |            |            |
| DOE                   | Annual rental fees for retained area after exploration  | 1415E5            | 1,400,000  | -          |
| DOE                   | Social funds - Training fund for DOE employees (Clause 17.02 Model Contract) - Actual expenditure | Not<br>applicable | -          | -          |
| PPA                   | Wharfage fees   | 1151E             | -          | -          |
| BOC                   | Customs duties  | 1151E             | 20,251,727 | 12,564,687 |
| BOC                   | Excise tax on imported goods (e.g. petroleum products)  | 1151E             | 132,023    | 2,076,488  |
| BOC                   | VAT on imported materials and equipment   | 1151E             | 50,283,175 | 26,502,871 |
| Total                 |   |                   | 72,066,925 | 41,144,046 |

In addition, the following revenue streams were also excluded as they were determined to be not applicable to the local mining and oil and gas sectors because they are zero-rated or not yet due given the stage of the operation. They may also represent payments made on behalf of other taxpayers (e.g. employees), although still attributed to their operations. These are as follows:

- Fringe benefit and withholding tax on salaries and benefits that are mainly compensation related with remittances made only by entities on behalf of employees.
- Government share from FTAA and JV agreements with no company operating under said contractual provisions in 2012. There are two (2) mining projects operating under FTAA as of 31 December 2016.
- Output VAT since revenue transactions of companies are zero-rated (e.g. export oriented) or exempt as provided by law (e.g. PD 87).
- Documentary stamp taxes, import processing fees, storage fees, arrastre and stevedoring charges were also excluded because of their minimal value.

Refer to Annex AB for the details of the above revenue streams.

# VII. Methodology

# A. Development of reporting template

Similar to the previous PH-EITI reports, 2015 and 2016 data were gathered through the reporting templates tailored and approved by MSG.

The following guidelines were stated in the reporting templates and were explained to reporting companies and government agencies during MSG meetings, and roadshows:

- Disclosures should include all revenue streams attributed to taxable years 2015 and 2016 irrespective of whether these were settled or paid in other periods, as well as if another fiscal year end is adopted (e.g., 30 June. Essentially, accrual basis of accounting should be followed.
- Templates should present total taxes for the year and schedules presenting the breakdown with the required level of detail (e.g., per frequency, receiving office) for any variances noted.
- Templates should be signed by the senior management such as President, Chief Finance Officer, or any equivalent personnel for participating companies, and commissioners or deputies for government agencies.

### B. Data gathering process

Below is an overview of the approach and methodology, primarily divided into three phases as follows:

Preparation and finalization of templates

**Data gathering** 

Reconciliation

#### Regular communication with all parties and stakeholders

- Scoping of companies and revenue streams to be included as part of the template, as well as additional information determined to be significant by stakeholders in gaining further understanding of the local extractive industries.
- Preparing and finalizing templates to standardize presentation of information and data, as well as identifying required sign-offs on behalf of companies and government agencies. Copies of the standard reporting template may be accessed at http://ph-eiti. org/#/documents/reportingtemplates.
- Distribution of templates and start of actual data gathering initiating communications and coordination with assigned companies and agencies.
- Understanding of relevant processes undertaken in the preparation of respective templates including accounting systems involved and procedures done to ensure accuracy and completeness of information.
- · Compilation of all templates.

- Comparative analysis of templates between companies and government agencies.
- Conduct of reconciliation procedures including inquiry with management on possible causes of variances noted and actual examination of tracing to supporting documents.
- Summarizing results and drawing potential improvements and recommendations that may be considered by both companies and government agencies.

#### C. Reconciliation method

#### i. Agreed upon procedures

The objectives of the reconciliation process do not extend to an audit and review of the disclosures which were already subjected to the verification of third parties (e.g. independent auditing firms, and COA. Hence, agreed upon procedures (AUP) in accordance with the Philippine Standard on Related Services No. 4400, *Engagements to Perform Agreed-upon Procedures regarding Financial Information*, was determined to be appropriate. The end result of an AUP is a report on factual findings specifically on variances identified, if any, and reasons thereof, with no assurance expressed or issued.

## The AUP are as follows:

- Revenue streams above the threshold set were selected and the differences were calculated. Refer to Section VI, *Scope of the report*, of this chapter for the details of the in scope revenue streams.
- Variances between the amounts disclosed by participating entities and the amounts disclosed
  by the corresponding government agencies were subjected to additional procedures, including
  direct discussions with management to identify possible reasons and explanations for these
  differences, as well as tracing sample transactions through the corresponding supporting
  documents to confirm the validity and accuracy of the disclosures made.

Revenue streams, expenses and funds that were only disclosed by companies but had no corresponding disclosures from the government agencies due to legal restrictions (such as the absence of a confidentiality waiver) and those cases which lack available information (i.e., reports are not readily available at the government agency's central office), were reconciled through other available supporting documents including tax returns, payment vouchers, invoices and others.

#### ii. Threshold of amount that will be reconciled

Refer to Section VI, *Scope of the report*, of this chapter for the discussion on the determination of material revenue streams. For each in scope revenue stream, the total variance will be communicated to both the company and government agency to facilitate the compilation of detailed supporting schedules and additional documents (e.g. official receipts, bank statements). Any reconciling item that remained unsupported and unexplainable was declared as variance post-reconciliation.

#### iii. Description of walkthrough procedures

As part of the data gathering process, we performed walkthrough procedures with the participating companies. The walkthrough procedures involved tracing of information to the accounting systems, discussions with employees who were mainly from the Finance/Accounting department, and inspection of sample documents prepared and reviewed by them such as account schedules and the listings generated from their accounting systems.

Lastly, we also referred to the following documents as additional references:

- 2015 and 2016 audited financial statements, as these include relevant disclosures in compliance
  with Revenue Regulation No. 15-2010. This regulation requires the presentation of all
  applicable taxes made including corporate income, excise and business taxes, duties, and other
  payments; and
- Annual reports for listed entities that ascertain transparency on community development programs; and other reports gathered by the EITI Secretariat from various agencies for scoping purposes.

#### D. Issues encountered

#### i. BIR waiver

#### Mining

Refer to Section I, *Executive Summary*, of this chapter for the details of waiver submissions. For the metallic mining, and oil and gas sectors, all participating entities have submitted waivers for both years. On the other hand, out of the seven (7) targeted non-metallic mining companies, only Concrete Aggregates Corp. and Solid Cement (late submission) were able to submit a waiver. These non-submission of waivers resulted to unreconciled variances since BIR is unable to disclose the required tax payments.

### Oil and gas

There were no similar issues noted for oil and gas.

#### ii. Delayed submission of templates

A total of 28 metallic mining and five (5) oil and gas companies accomplished and submitted the reporting templates on or before 29 November 2017, the deadline set by MSG. Further, five non-metallic mining companies submitted their reporting templates before their deadline of December 1, 2017. Refer to Section I, *Executive Summary*, of this chapter for the details of the non-participating companies.

The non-submission and delays resulted in a drawn-out reconciliation process. The low number of responses required frequent monitoring through phone calls and emails to follow up the companies.

Due to non-submission of some of the companies, we were not able to confirm the collections reported by the government agencies. This precluded the production of a comprehensive report

that accurately and completely reflects the aggregate payments of the companies to the government agencies.

### iii. Agencies with delayed or incomplete data

#### BIR

As of 2017, the BIR represented that all companies that have qualified as large taxpayers are now filing in the LTS division. This has also been observed during the reconciliation process wherein BIR was able to provide data of companies with waivers. However, there were delays in the submission of data required in the reconciliation due to the timing of submission of the waivers.

#### NCIP and LGU

The delayed and incomplete submission of reporting templates from government agencies pose limitation to the accuracy of the reconciliation procedures.

#### LGUs with no data

The following LGUs are not included in the ENRDMT data provided for 2015 and 2016:

| Region | LGU              | 2015 | 2016 |
|--------|------------------|------|------|
| NCR    | Caloocan City    | N    | N    |
| NCR    | Makati City      | N    | N    |
| NCR    | Mandaluyong City | N    | N    |
| NCR    | Muntinlupa City  | N    | N    |
| NCR    | Paranaque City   | N    | N    |
| NCR    | Pasay City       | N    | N    |
| NCR    | Pasig City       | N    | N    |
| NCR    | Quezon City      | N    | N    |
| NCR    | San Juan City    | N    | N    |
| NCR    | Taguig City      | N    | N    |

As discussed in Section I, *The legal framework*, of Chapter 1, LGUs started to report using the ENRDMT in September 2016 covering years 2015 and 2016. Despite the improved reporting of the LGUs, there are still a number of LGUs that are not covered by the ENRDMT implementation. Consequently, no reporting templates were received from these LGUs. This resulted in variances between the amounts reported by the participating entity and the amount reflected per LGU revenue stream, particularly those that are allocated between the different levels of the LGU (province, municipality, etc.), since the participating entities reported 100% of the taxes they had paid, while the province and/or municipality would only report their proportionate share of the total.

#### E. Assurances agreed upon to ensure credibility of data

To establish credibility of data, the MSG considered availability and accessibility of information including the appropriate level of management who will attest to the accuracy of the data. With these factors in mind, the credibility of data was established through the following:

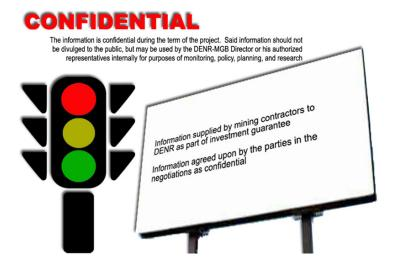
- i. Reporting templates were signed by either the President of the Company and/or Chief Financial Officer, and Department Head for the government agencies.
- ii. Traceability of information to the audited financial statements. Refer to Section IX, *Audit procedures*, of this chapter for the discussion on the audits being performed by an independent

third party and COA on the financial statements of the companies and government agencies, respectively.


# F. Provisions for safeguarding confidential information

The first PH-EITI report includes a comprehensive discussion on the concepts of public disclosure, information, and participation. More specifically on confidentiality, the following rules apply to the mining and oil and gas sectors.

Figure 37. Rules on confidentiality for the mining sector



# **NON-CONFIDENTIAL**



PH-EITI Report

405

# VIII. Discrepancies

## A. Summary of discrepancies

In this section, discrepancies for each government agency will be presented. The tables will include information on the following:

- Per participating company this refers to the amount reported in the template by the participating company
- Per government agency this refers to the amount reported in the template by the government agency
- Variance pre-reconciliation this pertains to the initial difference between the amount reported by the company and the government agency
- Reconciled amount this reflects the true amount of the transaction between the company and the government agency. It is duly supported with detailed schedules and supplemental documents.
- Variance post-reconciliation Amount that cannot be supported with either a detailed schedule or other documents.

Table 144. Summary of discrepancies for all agencies - Mining

| 2015              | Per participating company | Per government agency | Variance pre-<br>reconciliation | Reconciled amount | Variance post-<br>reconciliation |
|-------------------|---------------------------|-----------------------|---------------------------------|-------------------|----------------------------------|
| Metallic          |                           |                       |                                 |                   |                                  |
| Chromite          |                           |                       |                                 |                   |                                  |
| BIR               | 811,268                   |                       | (811,268)                       | 811,268           |                                  |
| BOC               | 147,498                   | 147,498               |                                 | 147,498           |                                  |
| LGU               | 658,091                   | 4,012,012             | 3,353,921                       | 658,091           | 3,376,255                        |
| MGB               | 2,190,821                 | 2,190,821             |                                 | 2,190,821         |                                  |
| NCIP              |                           |                       |                                 |                   |                                  |
| Subtotal          | 3,807,678                 | 6,350,331             | 2,542,653                       | 3,807,678         | 3,376,255                        |
| Copper / Gold / S | Silver / Zinc             |                       |                                 |                   |                                  |
| BIR               | 1,474,068,807             | 1,008,928,154         | (465,140,653)                   | 1,112,845,670     | (27,754,411)                     |
| BOC               | 583,141,970               | 480,818,269           | (102,323,701)                   | 435,936,273       | 12,100,195                       |
| LGU               | 247,298,102               | 189,038,551           | (58,259,551)                    | 190,365,661       | (36,725,691)                     |
| MGB               |                           |                       |                                 |                   |                                  |
| NCIP              | 59,795,570                | 8,250,000             | (51,545,570)                    | 26,158,897        | (25,386,673)                     |
| Subtotal          | 2,364,304,449             | 1,687,034,974         | (677,269,475)                   | 1,765,306,501     | (77,766,580)                     |

| 2015              | Per participating company | Per government agency | Variance pre-<br>reconciliation | Reconciled amount | Variance post-<br>reconciliation |
|-------------------|---------------------------|-----------------------|---------------------------------|-------------------|----------------------------------|
| Nickel            |                           |                       |                                 |                   |                                  |
| BIR               | 3,172,038,596             | 2,977,025,287         | (195,013,309)                   | 3,094,972,065     | (33,609,009)                     |
| BOC               | 84,491,500                | 78,207,476            | (6,284,024)                     | 82,189,625        | 597,541                          |
| LGU               | 283,007,298               | 208,233,487           | (74,773,811)                    | 221,783,599       | (9,930,200)                      |
| MGB               | 1,061,087,237             | 1,093,898,722         | 32,811,485                      | 1,042,006,041     | 52,546,757                       |
| NCIP              | 262,185,285               | 29,209,723            | (232,975,562)                   | 122,580,621       | (95,739,239)                     |
| Subtotal          | 4,862,809,916             | 4,386,574,695         | (476,235,221)                   | 4,563,531,951     | (86,134,150)                     |
| Other metallic mi | ning entities             |                       |                                 |                   |                                  |
| BIR               | 4,667                     | 21,684,770            | 21,680,103                      | 4,667             | 21,680,103                       |
| BOC               | -                         | 4,128,975             | 4,128,975                       | -                 | 4,128,975                        |
| LGU               | 1,034,749                 | 884,280               | (150,469)                       | 884,034           | -                                |
| MGB               | -                         | -                     | -                               | -                 | -                                |
| NCIP              | -                         | -                     | -                               | -                 | -                                |
| Subtotal          | 1,039,416                 | 26,698,025            | 25,658,609                      | 888,701           | 25,809,078                       |
| Non-metallic (Bas | salt / Limestone)         |                       |                                 |                   |                                  |
| BIR               | 284,060,799               | -                     | (284,060,799)                   | 589,088           | (283,471,711)                    |
| BOC               | 107,192,871               | 98,962,636            | (8,230,235)                     | 57,514,531        | -                                |
| LGU               | 33,537,592                | 18,955,914            | (14,581,678)                    | 15,930,212        | (14,237,402)                     |
| MGB               | -                         | -                     | -                               | -                 | -                                |
| NCIP              | -                         | -                     | -                               | -                 | -                                |
| Subtotal          | 424,791,262               | 117,918,550           | (306,872,712)                   | 74,033,831        | (297,709,113)                    |
| Grand Total       | 7,656,752,721             | 6,224,576,575         | (1,432,176,146)                 | 6,407,568,662     | (432,424,510)                    |

| 2016              | Per participating company | Per government agency | Variance pre-<br>reconciliation | Reconciled amount | Variance post-<br>reconciliation |
|-------------------|---------------------------|-----------------------|---------------------------------|-------------------|----------------------------------|
| Metallic          |                           |                       |                                 |                   |                                  |
| Chromite          |                           |                       |                                 |                   |                                  |
| BIR               | 9,760,262                 | 1,350,024             | (8,410,238)                     | 9,760,262         | -                                |
| BOC               | -                         | -                     | -                               | -                 | -                                |
| LGU               | 183,055                   | 285,737               | 102,682                         | 183,055           | -                                |
| MGB               | 4,203,330                 | 4,203,330             | -                               | 4,203,330         | -                                |
| NCIP              | -                         | -                     | -                               | -                 | -                                |
| Subtotal          | 14,146,647                | 5,839,091             | (8,307,556)                     | 14,146,647        | -                                |
| Copper / Gold / S | ilver / Zinc              |                       |                                 |                   |                                  |
| BIR               | 2,100,060,370             | 1,827,997,380         | (272,062,990)                   | 1,891,360,270     | 5,836,770                        |
| BOC               | 625,183,021               | 533,885,443           | (91,297,578)                    | 538,511,128       | 17,767,105                       |
| LGU               | 496,580,020               | 318,601,627           | (177,978,393)                   | 508,691,406       | 164,695                          |
| MGB               | _                         | -                     | -                               | -                 | -                                |
| NCIP              | 38,504,858                | -                     | (38,504,858)                    | 38,504,858        | -                                |
| Subtotal          | 3,260,328,269             | 2,680,484,450         | (579,843,819)                   | 2,977,067,662     | 23,768,570                       |
| Nickel            |                           |                       |                                 |                   |                                  |
| BIR               | 2,211,525,425             | 2,301,754,709         | 90,229,284                      | 2,364,587,359     | (25,947,479)                     |
| BOC               | 12,091,538                | 37,317,053            | 25,225,515                      | 10,522,239        | 25,985,978                       |
| LGU               | 214,678,053               | 231,858,275           | 17,180,222                      | 207,655,511       | 39,704,928                       |
| MGB               | 841,982,284               | 1,058,531,848         | 216,549,564                     | 835,787,524       | 191,575,305                      |
| NCIP              | 227,676,718               | 29,209,722            | (198,466,996)                   | 116,773,241       | (103,155,353)                    |
| Subtotal          | 3,507,954,018             | 3,658,671,607         | 150,717,589                     | 3,535,325,874     | 128,163,379                      |

PH-EITI Report

407

| 2016               | Per participating company | Per government agency | Variance pre-<br>reconciliation | Reconciled amount | Variance post-<br>reconciliation |
|--------------------|---------------------------|-----------------------|---------------------------------|-------------------|----------------------------------|
| Other metallic mi  | ning entities             |                       |                                 |                   |                                  |
| BIR                | -                         | 3,198,268             | 3,198,268                       | -                 | 3,198,268                        |
| BOC                | -                         | -                     | -                               | -                 |                                  |
| LGU                | -                         | -                     | -                               | -                 |                                  |
| MGB                | -                         | -                     | -                               | -                 |                                  |
| NCIP               | -                         | -                     | -                               | -                 | _                                |
| Subtotal           | -                         | 3,198,268             | 3,198,268                       | -                 | 3,198,268                        |
| Non-metallic (Bas  | salt / Limestone)         |                       |                                 |                   |                                  |
| BIR                | 9,723,469                 | -                     | (9,723,469)                     | 3,524,501         | (6,198,968)                      |
| BOC                | -                         | 369,379,233           | 369,379,233                     | -                 | 369,379,233                      |
| LGU                | 18,800,087                | 49,732,630            | 30,932,543                      | 219,934           | 31,220,694                       |
| MGB                | -                         | -                     | -                               | -                 | -                                |
| NCIP               | -                         | -                     | -                               | -                 | -                                |
| Subtotal           | 28,523,556                | 419,111,863           | 390,588,307                     | 3,744,435         | 394,400,959                      |
| <b>Grand Total</b> | 6,810,952,490             | 6,767,305,279         | (43,647,211)                    | 6,530,284,618     | 549,531,176                      |

As discussed in Section VI, *Scope of the report*, of this chapter, Citinickel Mines and Development Corp. and Westernshore Nickel Corporation submitted reporting templates beyond the template submission cut-off, hence, are excluded in the 2015 and 2016 reconciliation procedures. The table below presents the amounts reported by the said companies.

|  | 2015       | 2016       |
|--|------------|------------|
| Citinickel Mines and Development Corp. |            |            |
| BIR                                    | 34,893,274 | 8,623,287  |
| BOC                                    | -          | -          |
| LGU                                    | -          | -          |
| MGB                                    | 6,076,908  | 3,914,870  |
| NCIP                                   | 6,076,908  | 3,914,870  |
| Subtotal                               | 47,047,090 | 16,453,026 |
| Westernshore Nickel Corporation        |            |            |
| BIR                                    | 5,106,394  | -          |
| BOC                                    | -          | -          |
| LGU                                    | 7,738      | 930,394    |
| MGB                                    | 12,762,926 | -          |
| NCIP                                   | -          | -          |
| Subtotal                               | 17,877,058 | 930,394    |
| Total                                  | 64,924,148 | 17,383,420 |

Citinickel Mines and Development Corp. and Westernshore Nickel Corporation are nickel-producing metallic mining companies. The amounts reported by the said companies represents 0.7% and 1% of the total reconciled amount of metallic mining companies in 2015 and 2016, respectively. Had it been that the reporting templates were received on or before the cut-off date and the IA was able to validate the amounts reported by the said companies, the total reconciled amount of metallic mining sector will not significantly increase.

Table 145. Summary of discrepancies for all agencies - Oil and gas

| 2015        | Per participating entity | Per government agency | Variance pre-<br>reconciliation | Reconciled<br>Amount | Variance post-<br>reconciliation |
|-------------|--------------------------|-----------------------|---------------------------------|----------------------|----------------------------------|
| BIR         | 7,625,066,124            | 7,595,526,133         | (29,539,991)                    | 7,628,875,869        | -                                |
| DOE         | 13,307,435,336           | 13,253,017,324        | (33,707,657)                    | 13,252,679,561       | 20,710,355                       |
| Grand Total | 20,932,501,460           | 20,869,253,812        | (63,247,648)                    | 20,881,555,430       | 20,710,355                       |

| 2016               | Per participating entity | Per government agency | Variance pre-<br>reconciliation | Reconciled<br>Amount | Variance post-<br>reconciliation |
|--------------------|--------------------------|-----------------------|---------------------------------|----------------------|----------------------------------|
| BIR                | 7,757,069,809            | 7,757,069,809         | -                               | 7,757,069,809        | -                                |
| DOE                | 13,285,619,301           | 13,290,465,188        | 4,845,887                       | 13,265,524,122       | 16,153,700                       |
| <b>Grand Total</b> | 21,042,689,110           | 21,047,534,997        | 4,845,887                       | 21,022,593,931       | 16,153,700                       |

# B. BIR

## 1. Revenue streams

Discussion in this section is specific to Large Taxpayer Service (LTS) of the BIR. No separate documentation is prepared for the individual RDO since majority of the companies qualify as large taxpayers.

|                        |   |  | Final withholding tax  |                          |                           |  |  |
|------------------------|---|--|--|--------------------------|---------------------------|--|--|
|                        | Corporate income tax  | Excise tax on minerals   | Foreign<br>shareholder<br>dividends  | Branch profit remittance | Royalties to claim owners |  |  |
| Frequency of payment   | Quarterly; adjusted in annual filing  | Quarterly, when applicable   | Monthly, when appli  | cable                    |                           |  |  |
| Form/<br>document      | 1702  | 2200M  | 1601F  |                          |                           |  |  |
| Timing of payment      | Quarterly - within 60<br>days following the<br>close of each of the<br>first 3 quarters of<br>the taxable year  | On or after 15 days<br>after the end of the<br>calendar quarter<br>when mineral<br>products were | On or before the 10th day of the month following the month in which withholding was made |                          |                           |  |  |
|                        | Annual - on or<br>before the 15th day<br>of the 4th month<br>following close<br>of the taxpayer's<br>taxable year   | removed  |  |                          |                           |  |  |
| Mode of payment        | Tax returns are filed the Agent Banks (AABs).   | nrough Electronic Filin  | g and Payment Syster   | m (EFPS) and paid the    | ough Accredited           |  |  |
|                        | For participating entities in places where there are no AABs, payments are made to the Revenue Collection Officer or duly Authorized City or Municipal Treasurer located within the Revenue District Office (RDO) where entities are registered.                    |  |  |                          |                           |  |  |
| Remittance from agency | Over the counter and EFPS collections by AABs (except Land Bank of the Philippines (LBP) and Development Bank of the Philippines (DBP) are remitted to the Central Bank of the Philippines (BSP) on the 6th and 5th day, respectively, from the date of collection. |  |  |                          |                           |  |  |
|                        | Collections by LBP and DBP are directly credited to the Bureau of Treasury (BTr).   |  |  |                          |                           |  |  |

The diagram below illustrates the process flow from payment by the entities to collection by the agency and remittance to the BTr.

File their tax return Large taxpayer Is eFPS Any Authorized Agent Bank (ABB) available Pay the amount working in the tax return properly? Manually file and AAB is LBP pay the amount in or DBP the tax return ABBs namely Land Bank of the Philippines located in East Central Bank of Avenue and Development Bank the Philippines of the Philippines located in Quezon Avenue LBP and DBP will remit the collection Bureau of Treasury

Figure 38. LTS data collection and reconciliation

# 2. Findings on variances, reconciled amount and reasons

## Mining

| 2015   | Per participating company | Per government agency | Variance pre-<br>reconciliation | Reconciled amount | Variance post-<br>reconciliation |
|--|---------------------------|-----------------------|---------------------------------|-------------------|----------------------------------|
| Metallic   |                           |                       |                                 |                   |                                  |
| Chromite   |                           |                       |                                 |                   |                                  |
| BIR  |                           |                       |                                 |                   |                                  |
| Corporate income tax                                     | -                         | -                     | -                               | -                 |                                  |
| Excise tax on minerals                                   | 811,268                   | -                     | (811,268)                       | 811,268           |                                  |
| Withholding<br>tax - Foreign<br>shareholder<br>dividends | -                         | -                     | -                               | -                 |                                  |
| Withholding tax -<br>Royalties to claim<br>owners        | -                         | -                     | -                               | -                 |                                  |
| Subtotal   | 811,268                   | -                     | (811,268)                       | 811,268           |                                  |
| Copper / Gold / S  | ilver / Zinc              |                       |                                 |                   |                                  |
| BIR  |                           |                       |                                 |                   |                                  |
| Corporate income tax                                     | 459,191,760               | 448,710,464           | (10,481,296)                    | 449,505,873       |                                  |

| 2015   | Per participating company | Per government agency | Variance pre-<br>reconciliation | Reconciled amount | Variance post-<br>reconciliation |
|--|---------------------------|-----------------------|---------------------------------|-------------------|----------------------------------|
| Excise tax on minerals                                   | 955,453,986               | 503,456,145           | (451,997,841)                   | 606,578,252       | (27,754,411)                     |
| Withholding<br>tax - Foreign<br>shareholder<br>dividends | 4,910,562                 | 2,206,546             | (2,704,016)                     | 2,206,546         | -                                |
| Withholding tax -<br>Royalties to claim<br>owners        | 54,512,499                | 54,554,999            | 42,500                          | 54,554,999        | -                                |
| Subtotal   | 1,474,068,807             | 1,008,928,154         | (465,140,653)                   | 1,112,845,670     | (27,754,411)                     |
| Nickel   |                           |                       |                                 |                   |                                  |
| BIR  |                           |                       |                                 |                   |                                  |
| Corporate income tax                                     | 2,198,102,662             | 2,185,300,282         | (12,802,380)                    | 2,216,913,194     | -                                |
| Excise tax on minerals                                   | 717,163,987               | 653,669,623           | (63,494,364)                    | 692,723,538       | 255,768                          |
| Withholding<br>tax - Foreign<br>shareholder<br>dividends | 129,257,100               | 27,000,000            | (102,257,100)                   | 77,127,495        | -                                |
| Withholding tax -<br>Royalties to claim<br>owners        | 127,514,847               | 111,055,382           | (16,459,465)                    | 108,207,838       | (33,864,777)                     |
| Subtotal   | 3,172,038,596             | 2,977,025,287         | (195,013,309)                   | 3,094,972,065     | (33,609,009)                     |
| Other metallic mir                                       | ning entities             |                       |                                 |                   |                                  |
| BIR  |                           |                       |                                 |                   |                                  |
| Corporate income tax                                     | -                         | 17,033,669            | 17,033,669                      | -                 | 17,033,669                       |
| Excise tax on minerals                                   | -                         | 4,646,434             | 4,646,434                       | -                 | 4,646,434                        |
| Withholding<br>tax - Foreign<br>shareholder<br>dividends | -                         | -                     | -                               | -                 | -                                |
| Withholding tax -<br>Royalties to claim<br>owners        | 4,667                     | 4,667                 | -                               | 4,667             | -                                |
| Subtotal   | 4,667                     | 21,684,770            | 21,680,103                      | 4,667             | 21,680,103                       |
| Grand Total  | 4,646,923,338             | 4,007,638,211         | (639,285,127)                   | 4,208,633,670     | (39,683,317)                     |
| Non-metallic (Bas  | alt / Limestone)          |                       |                                 |                   |                                  |
| BIR  |                           |                       |                                 |                   |                                  |
| Corporate income tax                                     | 237,836,096               | -                     | (237,836,096)                   | 589,088           | (237,247,008)                    |
|  |                           |                       |                                 |                   |                                  |
| Excise tax on minerals                                   | 46,224,703                | -                     | (46,224,703)                    | -                 | (46,224,703)                     |
|  | 46,224,703                | -                     | (46,224,703)                    | -                 | (46,224,703)                     |
| minerals Withholding tax - Foreign shareholder           | 46,224,703                | -                     | (46,224,703)                    | -                 | (46,224,703)                     |

PH-EITI Report

411

| 2016   | Per participating company | Per government agency | Variance pre-<br>reconciliation | Reconciled amount | Variance post-<br>reconciliation |
|--|---------------------------|-----------------------|---------------------------------|-------------------|----------------------------------|
| Metallic   |                           |                       |                                 |                   |                                  |
| Chromite   |                           |                       |                                 |                   |                                  |
| BIR  |                           |                       |                                 |                   |                                  |
| Corporate income tax                                     | 1,350,024                 | 1,350,024             | -                               | 1,350,024         | -                                |
| Excise tax on minerals                                   | 8,410,238                 | -                     | (8,410,238)                     | 8,410,238         | -                                |
| Withholding<br>tax - Foreign<br>shareholder<br>dividends | -                         | -                     | -                               | -                 | -                                |
| Withholding tax -<br>Royalties to claim<br>owners        | -                         | -                     | -                               | -                 | -                                |
| Subtotal   | 9,760,262                 | 1,350,024             | (8,410,238)                     | 9,760,262         | -                                |
| Copper / Gold / S  | ilver / Zinc              |                       |                                 |                   |                                  |
| BIR  |                           |                       |                                 |                   |                                  |
| Corporate income tax                                     | 867,418,485               | 885,269,879           | 17,851,394                      | 876,430,190       | 8,839,689                        |
| Excise tax on minerals                                   | 1,098,857,368             | 830,951,634           | (267,905,734)                   | 938,874,698       | (3,002,919)                      |
| Withholding<br>tax - Foreign<br>shareholder<br>dividends | 79,439,791                | 35,206,544            | (44,233,247)                    | 35,206,544        | -                                |
| Withholding tax -<br>Royalties to claim<br>owners        | 54,344,726                | 76,569,323            | 22,224,597                      | 40,848,838        | -                                |
| Subtotal   | 2,100,060,370             | 1,827,997,380         | (272,062,990)                   | 1,891,360,270     | 5,836,770                        |
| Nickel   |                           |                       |                                 |                   |                                  |
| BIR  |                           |                       |                                 |                   |                                  |
| Corporate income tax                                     | 1,477,489,623             | 1,613,805,780         | 136,316,157                     | 1,604,621,495     | 19,907,721                       |
| Excise tax on minerals                                   | 561,714,844               | 590,115,633           | 28,400,789                      | 613,584,701       | 1,927,952                        |
| Withholding<br>tax - Foreign<br>shareholder<br>dividends | 81,053,204                | 14,400,000            | (66,653,204)                    | 59,453,204        | -                                |
| Withholding tax -<br>Royalties to claim<br>owners        | 91,267,754                | 83,433,296            | (7,834,458)                     | 86,927,959        | (47,783,152)                     |
| Subtotal   | 2,211,525,425             | 2,301,754,709         | 90,229,284                      | 2,364,587,359     | (25,947,479)                     |
| Other metallic min                                       | ning entities             |                       |                                 |                   |                                  |
| BIR  |                           |                       |                                 |                   |                                  |
| Corporate income tax                                     | -                         | 1,038,871             | 1,038,871                       | -                 | 1,038,871                        |
| Excise tax on minerals                                   | -                         | 2,159,397             | 2,159,397                       | -                 | 2,159,397                        |
| Withholding<br>tax - Foreign<br>shareholder<br>dividends | -                         | -                     | -                               | -                 | -                                |
| Withholding tax -<br>Royalties to claim<br>owners        | -                         | -                     | -                               | -                 | -                                |

| 2016   | Per participating company | Per government agency | Variance pre-<br>reconciliation | Reconciled amount | Variance post-<br>reconciliation |
|--|---------------------------|-----------------------|---------------------------------|-------------------|----------------------------------|
| SUBTOTAL   | -                         | 3,198,268             | 3,198,268                       | -                 | 3,198,268                        |
| Grand Total  | 4,321,346,057             | 4,134,300,381         | (187,045,676)                   | 4,265,707,891     | (16,912,441)                     |
| Non-metallic (Bas  | salt / Limestone)         |                       |                                 |                   |                                  |
| BIR  |                           |                       |                                 |                   |                                  |
| Corporate income tax                                     | 3,524,501                 | -                     | (3,524,501)                     | 3,524,501         | -                                |
| Excise tax on minerals                                   | 6,198,968                 | -                     | (6,198,968)                     | -                 | (6,198,968)                      |
| Withholding<br>tax - Foreign<br>shareholder<br>dividends | -                         | -                     | -                               | -                 | -                                |
| Withholding tax -<br>Royalties to claim<br>owners        | -                         | -                     | -                               | -                 | -                                |
| Grand Total  | 9,723,469                 | -                     | (9,723,469)                     | 3,524,501         | (6,198,968)                      |

# Oil and gas

| 2015  | Per participating company | Per government agency | Variance pre-<br>reconciliation | Reconciled amount | Variance<br>post-<br>reconciliation |
|---|---------------------------|-----------------------|---------------------------------|-------------------|-------------------------------------|
| BIR   |                           |                       |                                 |                   |                                     |
| Corporate income tax                                      | 5,859,458,881             | 5,855,716,899         | (3,741,982)                     | 5,863,268,626     | -                                   |
| Withholding<br>tax - Profit<br>remittance to<br>principal | 1,765,607,243             | 1,739,809,234         | (25,798,009)                    | 1,765,607,243     | -                                   |
| <b>Grand Total</b>  | 7,625,066,124             | 7,595,526,133         | (29,539,991)                    | 7,628,875,869     | -                                   |

| 2016  | Per participating company | Per government agency | Variance pre-<br>reconciliation |   | Reconciled amount | Variance<br>post-<br>reconciliation |
|---|---------------------------|-----------------------|---------------------------------|---|-------------------|-------------------------------------|
| BIR   |                           |                       |                                 |   |                   |                                     |
| Corporate income tax                                      | 5,978,583,364             | 5,978,583,364         |                                 | - | 5,978,583,364     | -                                   |
| Withholding<br>tax - Profit<br>remittance to<br>principal | 1,778,486,445             | 1,778,486,445         |                                 | - | 1,778,486,445     | -                                   |
| Grand Total   | 7,757,069,809             | 7,757,069,809         |                                 | - | 7,757,069,809     | -                                   |

PH-EITI Report

413

#### 1. Submission of waivers

As discussed in Section I, *Executive Summary*, of this chapter, the variance related to the Corporate income tax mainly pertains to participating non-metallic companies who were unable to submit waivers on or before the cut-off period. The same observation was made in the pilot year of reporting by the metallic entities.

#### 2. Improper accomplishment of reporting template

While the description and nature of the revenue streams are properly discussed during various meetings and walkthroughs, some participating entities disclosed in their respective reporting templates taxes and fees net of quarterly payments made and CWTs. The resulting variance prereconciliation is disposed during the validation of schedules and supporting documents provided by the participating entities.

## 3. Delayed submission of required schedules and documents to support disclosures made in the templates.

This precluded the IA from performing the required reconciliation procedures. Due to the number of information requested and required level of disaggregation, current accounting and filing systems may have hindered companies from readily providing these disclosures and reports for reconciliation and examination. This is specifically true with the validation of variances pertaining to excise taxes on minerals and withholding taxes given the number of transactions involved.

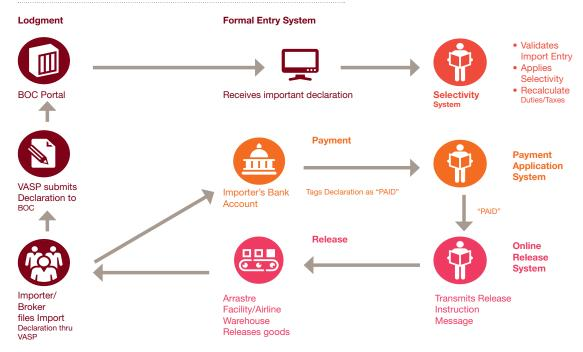
#### C. BOC

#### 1. Revenue streams

|                        | Customs duties   | Value-added tax (VAT) on imported materials and equipment |  |
|------------------------|--|---|--|
| Frequency of payment   | Transactional  | Transactional   |  |
| Form/document          | Form 236, Import Entry and Internal Re   | evenue Declaration Form                                   |  |
| Timing of payment      | Entry must be filed in the Customhouse (i.e. BOC office) within 30 days from the date of discharge of the last package from the vessel, which shall not be extendible. |   |  |
|                        | Payments are made after completion of the assessment process government agency.  |   |  |
| Mode of payment        | AABs will be notified by the government agency to debit entities' bank account.  |   |  |
| Remittance from agency | Collections through the AABs are remi  | tted to the BTr on a daily basis.                         |  |

The diagram below illustrates the process flow from payment by companies to collection by the BOC and remittance to the BTr.

Figure 39. Collection and remittance process Ffow of BOC to BTr



#### 2. Findings on variances, reconciled amount, and reasons

#### Mining

| 2015                                    | Per participating company | Per government agency | Variance pre-<br>reconciliation | Reconciled amount | Variance post-<br>reconciliation |
|---|---------------------------|-----------------------|---------------------------------|-------------------|----------------------------------|
| Metallic                                |                           |                       |                                 |                   |                                  |
| Chromite                                |                           |                       |                                 |                   |                                  |
| вос                                     |                           |                       |                                 |                   |                                  |
| Customs duties                          | -                         | -                     | -                               | -                 | -                                |
| VAT on imported materials and equipment | 147,498                   | 147,498               | -                               | 147,498           | -                                |
| Subtotal                                | 147,498                   | 147,498               | -                               | 147,498           | -                                |
| Copper / Gold / S                       | Silver / Zinc             |                       |                                 |                   |                                  |
| вос                                     |                           |                       |                                 |                   |                                  |
| Customs duties                          | 93,242,736                | 74,739,848            | (18,502,888)                    | 69,799,711        | 1,490,265                        |
| VAT on imported materials and equipment | 489,899,234               | 406,078,421           | (83,820,813)                    | 366,136,562       | 10,609,930                       |
| Subtotal                                | 583,141,970               | 480,818,269           | (102,323,701)                   | 435,936,273       | 12,100,195                       |

| 2015                                    | Per participating company | Per government agency | Variance pre-<br>reconciliation | Reconciled amount | Variance post-<br>reconciliation |
|---|---------------------------|-----------------------|---------------------------------|-------------------|----------------------------------|
| Nickel                                  |                           |                       |                                 |                   |                                  |
| вос                                     |                           |                       |                                 |                   |                                  |
| Customs duties                          | 10,400,831                | 9,530,181             | (870,650)                       | 6,823,580         | (351,915)                        |
| VAT on imported materials and equipment | 74,090,669                | 68,677,295            | (5,413,374)                     | 75,366,045        | 949,456                          |
| Subtotal                                | 84,491,500                | 78,207,476            | (6,284,024)                     | 82,189,625        | 597,541                          |
| Other metallic mi                       | ning entities             |                       |                                 |                   |                                  |
| вос                                     |                           |                       |                                 |                   |                                  |
| Customs duties                          | -                         | 547,073               | 547,073                         | -                 | 547,073                          |
| VAT on imported materials and equipment | -                         | 3,581,902             | 3,581,902                       | -                 | 3,581,902                        |
| Subtotal                                | -                         | 4,128,975             | 4,128,975                       | -                 | 4,128,975                        |
| Grand Total                             | 667,780,968               | 563,302,218           | (104,478,750)                   | 518,273,396       | 16,826,711                       |
| Non-metallic (Bas                       | salt / Limestone)         |                       |                                 |                   |                                  |
| вос                                     |                           |                       |                                 |                   |                                  |
| Customs duties                          | 10,003,533                | 10,129,030            | 125,497                         | 8,253,741         | -                                |
| VAT on imported materials and equipment | 97,189,338                | 88,833,606            | (8,355,732)                     | 49,260,790        | -                                |
| Grand Total                             | 107,192,871               | 98,962,636            | (8,230,235)                     | 57,514,531        | -                                |

| 2016                                    | Per participating company | Per government agency | Variance pre-<br>reconciliation | Reconciled amount | Variance post-<br>reconciliation |
|---|---------------------------|-----------------------|---------------------------------|-------------------|----------------------------------|
| Metallic                                |                           |                       |                                 |                   |                                  |
| Chromite                                |                           |                       |                                 |                   |                                  |
| вос                                     |                           |                       |                                 |                   |                                  |
| Customs duties                          | -                         | _                     | -                               | _                 | -                                |
| VAT on imported materials and equipment | -                         | -                     | -                               | -                 | -                                |
| Subtotal                                | -                         | -                     | -                               | -                 | -                                |
| Copper / Gold / S                       | Silver / Zinc             |                       |                                 |                   |                                  |
| вос                                     |                           |                       |                                 |                   |                                  |
| Customs duties                          | 157,234,466               | 141,763,154           | (15,471,312)                    | 101,069,104       | 1,941,793                        |
| VAT on imported materials and equipment | 467,948,555               | 392,122,289           | (75,826,266)                    | 437,442,024       | 15,825,312                       |
| Subtotal                                | 625,183,021               | 533,885,443           | (91,297,578)                    | 538,511,128       | 17,767,105                       |
| Nickel                                  |                           |                       |                                 |                   |                                  |
| вос                                     |                           |                       |                                 |                   |                                  |
| Customs duties                          | 2,181,111                 | 2,949,585             | 768,474                         | 1,935,109         | 871,016                          |
| VAT on imported materials and equipment | 9,910,427                 | 34,367,468            | 24,457,041                      | 8,587,130         | 25,114,962                       |
| Subtotal                                | 12,091,538                | 37,317,053            | 25,225,515                      | 10,522,239        | 25,985,978                       |

| 2016                                    | Per participating company | Per government agency | Variance pre-<br>reconciliation | Reconciled amount | Variance post-<br>reconciliation |
|---|---------------------------|-----------------------|---------------------------------|-------------------|----------------------------------|
| Other metallic mi                       | ning entities             |                       |                                 |                   |                                  |
| вос                                     |                           |                       |                                 |                   |                                  |
| Customs duties                          | -                         | -                     | -                               | -                 | -                                |
| VAT on imported materials and equipment | -                         | -                     | -                               | -                 | -                                |
| Subtotal                                | -                         | -                     | -                               | -                 | -                                |
| Grand Total                             | 637,274,559               | 571,202,496           | (66,072,063)                    | 549,033,367       | 43,753,083                       |
| Non-metallic (Bas                       | salt / Limestone)         |                       |                                 |                   |                                  |
| вос                                     |                           |                       |                                 |                   |                                  |
| Customs duties                          | -                         | 58,451,846            | 58,451,846                      | -                 | 58,451,846                       |
| VAT on imported materials and equipment | -                         | 310,927,387           | 310,927,387                     | -                 | 310,927,387                      |
| Grand Total                             | -                         | 369,379,233           | 369,379,233                     | -                 | 369,379,233                      |

#### Absence of detailed schedule to support amounts disclosed by participating entity

Some participating entities failed to provide the detailed schedules to support the amounts disclosed in the reporting template, thus, pre-reconciliation differences remained unreconciled.

#### D. LGU

#### 1. Revenue streams

Revenue streams of LGUs are discuss in Section VI, Scope of the report, of this chapter.

#### 2. Findings on variances, reconciled amount, and reasons

| 2015   | Per participating entity | Per government agency | Variance pre-<br>reconciliation | Reconciled amount | Variance post-<br>reconciliation |
|--|--------------------------|-----------------------|---------------------------------|-------------------|----------------------------------|
| Metallic   |                          |                       |                                 |                   |                                  |
| Chromite   |                          |                       |                                 |                   |                                  |
| LGU  |                          |                       |                                 |                   |                                  |
| Local business tax                               | 430,095                  | 3,806,350             | 3,376,255                       | 430,095           | 3,376,255                        |
| Real property tax - Basic                        | 113,998                  | 102,831               | (11,167)                        | 113,998           | -                                |
| Real property<br>tax - Special<br>Education Fund | 113,998                  | 102,831               | (11,167)                        | 113,998           | -                                |
| Subtotal   | 658,091                  | 4,012,012             | 3,353,921                       | 658,091           | 3,376,255                        |

| 2015   | Per participating entity | Per government agency | Variance pre-<br>reconciliation | Reconciled amount | Variance post-<br>reconciliation |
|--|--------------------------|-----------------------|---------------------------------|-------------------|----------------------------------|
| Copper / Gold / S                                | ilver / Zinc             |                       |                                 |                   |                                  |
| LGU  |                          |                       |                                 |                   |                                  |
| Local business tax                               | 177,218,087              | 162,969,586           | (14,248,501)                    | 136,537,421       | (28,066,822                      |
| Real property tax - Basic                        | 43,439,761               | 13,092,673            | (30,347,088)                    | 29,812,691        | (7,486,526                       |
| Real property<br>tax - Special<br>Education Fund | 26,640,254               | 12,976,292            | (13,663,962)                    | 24,015,549        | (1,172,343                       |
| Subtotal   | 247,298,102              | 189,038,551           | (58,259,551)                    | 190,365,661       | (36,725,691                      |
| Nickel   |                          |                       |                                 |                   |                                  |
| LGU  |                          |                       |                                 |                   |                                  |
| Local business tax                               | 270,459,686              | 187,433,571           | (83,026,115)                    | 210,743,372       | (11,308,982                      |
| Real property tax - Basic                        | 7,112,701                | 10,399,958            | 3,287,257                       | 5,570,746         | 453,372                          |
| Real property<br>tax - Special<br>Education Fund | 5,434,911                | 10,399,958            | 4,965,047                       | 5,469,481         | 925,410                          |
| Subtotal   | 283,007,298              | 208,233,487           | (74,773,811)                    | 221,783,599       | (9,930,200                       |
| Other metallic mi                                | ning entities            |                       |                                 |                   |                                  |
| LGU  |                          |                       |                                 |                   |                                  |
| Local business tax                               | 1,033,995                | 884,280               | (149,715)                       | 883,280           |                                  |
| Real property tax - Basic                        | 377                      | -                     | (377)                           | 377               |                                  |
| Real property<br>tax - Special<br>Education Fund | 377                      | -                     | (377)                           | 377               |                                  |
| Subtotal   | 1,034,749                | 884,280               | (150,469)                       | 884,034           |                                  |
| Grand Total                                      | 531,998,240              | 402,168,330           | (129,829,910)                   | 413,691,385       | (43,279,636                      |
| Non-metallic (Bas                                | salt / Limestone)        |                       |                                 |                   |                                  |
| LGU  |                          |                       |                                 |                   |                                  |
| Local business<br>tax                            | 18,632,486               | 8,465,922             | (10,166,564)                    | 8,597,132         | (9,889,010                       |
| Real property tax<br>- Basic                     | 7,452,553                | 5,244,996             | (2,207,557)                     | 3,666,540         | (2,174,196                       |
| Real property<br>tax - Special<br>Education Fund | 7,452,553                | 5,244,996             | (2,207,557)                     | 3,666,540         | (2,174,196                       |
| Grand Total                                      | 33,537,592               | 18,955,914            | (14,581,678)                    | 15,930,212        | (14,237,402                      |

| 2016                      | Per participating entity | Per government agency | Variance pre-<br>reconciliation | Reconciled amount | Variance post-<br>reconciliation |
|---------------------------|--------------------------|-----------------------|---------------------------------|-------------------|----------------------------------|
| Metallic                  |                          |                       |                                 |                   |                                  |
| Chromite                  |                          |                       |                                 |                   |                                  |
| LGU                       |                          |                       |                                 |                   |                                  |
| Local business tax        | 183,055                  | 285,737               | 102,682                         | 183,055           | -                                |
| Real property tax - Basic | -                        | -                     | -                               | -                 | -                                |

| 2016   | Per participating entity | Per government agency | Variance pre-<br>reconciliation | Reconciled amount | Variance post-<br>reconciliation |
|--|--------------------------|-----------------------|---------------------------------|-------------------|----------------------------------|
| Real property<br>tax - Special<br>Education Fund | -                        | -                     | -                               | -                 | -                                |
| Subtotal   | 183,055                  | 285,737               | 102,682                         | 183,055           | -                                |
| Copper / Gold / S                                | ilver / Zinc             |                       |                                 |                   |                                  |
| LGU  |                          |                       |                                 |                   |                                  |
| Local business tax                               | 301,109,116              | 98,650,186            | (202,458,930)                   | 271,079,558       | (5,654,503)                      |
| Real property tax - Basic                        | 108,299,331              | 107,537,857           | (761,474)                       | 125,508,252       | 2,450,225                        |
| Real property<br>tax - Special<br>Education Fund | 87,171,573               | 112,413,584           | 25,242,011                      | 112,103,596       | 3,368,973                        |
| Subtotal   | 496,580,020              | 318,601,627           | (177,978,393)                   | 508,691,406       | 164,695                          |
| Nickel   |                          |                       |                                 |                   |                                  |
| LGU  |                          |                       |                                 |                   |                                  |
| Local business tax                               | 193,339,618              | 182,005,618           | (11,334,000)                    | 187,170,999       | 37,165,275                       |
| Real property tax - Basic                        | 11,355,999               | 29,457,664            | 18,101,665                      | 10,399,939        | 901,185                          |
| Real property<br>tax - Special<br>Education Fund | 9,982,436                | 20,394,993            | 10,412,557                      | 10,084,573        | 1,638,468                        |
| Subtotal   | 214,678,053              | 231,858,275           | 17,180,222                      | 207,655,511       | 39,704,928                       |
| Other metallic mi                                | ning entities            |                       |                                 |                   |                                  |
| LGU  |                          |                       |                                 |                   |                                  |
| Local business tax                               | -                        | -                     | -                               | -                 | -                                |
| Real property tax - Basic                        | -                        | -                     | -                               | -                 | -                                |
| Real property<br>tax - Special<br>Education Fund | -                        | -                     | -                               | -                 | -                                |
| Subtotal   | -                        | -                     | -                               | -                 | -                                |
| Grand Total                                      | 711,441,128              | 550,745,639           | (160,695,489)                   | 716,529,972       | 39,869,623                       |
| Non-metallic (Bas                                | salt / Limestone)        |                       |                                 |                   |                                  |
| LGU  |                          |                       |                                 |                   |                                  |
| Local business tax                               | 11,127,611               | 10,014,418            | (1,113,193)                     | 219,934           | (825,042)                        |
| Real property tax - Basic                        | 3,836,238                | 19,859,106            | 16,022,868                      | -                 | 16,022,868                       |
| Real property<br>tax - Special<br>Education Fund | 3,836,238                | 19,859,106            | 16,022,868                      | -                 | 16,022,868                       |
| Grand Total                                      | 18,800,087               | 49,732,630            | 30,932,543                      | 219,934           | 31,220,694                       |
|  |                          |                       |                                 |                   |                                  |

Initial variances between the amounts reported by the participating entities and the government agencies arose due to the following reasons:

• Delayed receipt/non-submission of reporting templates of LGUs not covered by ENRDMT reporting. Refer to Section I, *The legal framework*, of Chapter 1 for ongoing reforms as a result of prior year reports. Participating companies report all of the taxes and fees that they pay to

PH-EITI Report

419

- different LGUs. The lack of the reporting template of the corresponding LGU would thus result in a variance that would need to be investigated.
- Some participating companies report the real property tax as one amount, instead of presenting separately the amounts paid for the basic and SEF real property taxes.
- Refer to Section V, *Deep dive into variances*, of this chapter for details of other issues and recommendations noted for LGU.

#### E. MGB

#### 1. Revenue streams and funds

Social expenditures and environmental funds were comprehensively discussed in the second PH-EITI report. Refer to Section IV, *Social and environmental spending*, of Chapter 1 for the details.

|                        | Royalty on mineral reservation  |
|------------------------|---|
| Frequency of payment   | Per shipment basis  |
| Timing of payment      | Payments are made before every export. Proof of payment is required prior to the issuance of a mineral ore export permit. |
| Mode of payment        | Paid in cash  |
| Remittance from agency | Not applicable  |

#### 10% share of royalty payment

Mining companies pay various taxes and fees directly to the LGUs including royalty payments. Section 82 of the Philippine Mining Act of 1995 (RA 7942) and Section 290 of the Local Government Code (LGC) indicate that the LGU's share in royalty payments on mineral reservation is 40% of the 90% of balance after 10% of the payment goes to a special account in the General Fund (Fund 151) which is appropriated annually for the operating expenses of the DENR-MGB.

Section 5 of RA 7942 likewise stipulates that 10% of the amount collected will accrue to the MGB for "special projects and other administrative expenses related to the exploration and development of other mineral reservations". The other 90% will be divided between the national government (60%) and the local government units (40%) where the minerals are located.

Total DENR-MGB share in royalty payments on mineral reservations (total revenue, special account in General Fund) are as follows:

| Year | Amount (in PH <del>P</del> thousand) |
|------|--------------------------------------|
| 2009 | 30,525                               |
| 2010 | 67,507                               |
| 2011 | 110,321                              |
| 2012 | 156,749                              |
| 2013 | 131,072                              |
| 2014 | -                                    |
| 2015 | 84,384                               |
| 2016 | 106,523                              |

There was no release of the MGB shares from the DBM in 2014 due to developments in the process of releasing of shares in national wealth. Refer to Section IV, *LGUs in focus*, of this chapter for the details of 2015 and 2016 releases.

### 2. Findings on variances, reconciled amount, and reasons

| Metallic mining                      | Per participating company | Per government agency | Variance pre-<br>reconciliaton | Reconciled amount | Variance post-<br>reconciliation |
|--------------------------------------|---------------------------|-----------------------|--------------------------------|-------------------|----------------------------------|
| 2015                                 |                           |                       |                                |                   |                                  |
| Chromite                             |                           |                       |                                |                   |                                  |
| MGB                                  |                           |                       |                                |                   |                                  |
| Royalty<br>on mineral<br>reservation | 2,190,821                 | 2,190,821             | -                              | 2,190,821         | -                                |
| Copper / Gold / S                    | ilver / Zinc              |                       |                                |                   |                                  |
| MGB                                  |                           |                       |                                |                   |                                  |
| Royalty<br>on mineral<br>reservation | -                         | -                     | -                              | -                 | -                                |
| Nickel                               |                           |                       |                                |                   |                                  |
| MGB                                  |                           |                       |                                |                   |                                  |
| Royalty<br>on mineral<br>reservation | 1,061,087,237             | 1,093,898,722         | 32,811,485                     | 1,042,006,041     | 52,546,757                       |
| Other metallic mi                    | ning entities             |                       |                                |                   |                                  |
| MGB                                  |                           |                       |                                |                   |                                  |
| Royalty<br>on mineral<br>reservation | -                         | -                     | -                              | -                 | -                                |
| Grand Total                          | 1,063,278,058             | 1,096,089,543         | 32,811,485                     | 1,044,196,862     | 52,546,757                       |
| 2016                                 | ,                         | ,                     |                                |                   |                                  |
| Chromite                             |                           |                       |                                |                   |                                  |
| MGB                                  |                           |                       |                                |                   |                                  |
| Royalty<br>on mineral<br>reservation | 4,203,330                 | 4,203,330             | -                              | 4,203,330         | -                                |
| Copper / Gold / S                    | ilver / Zinc              |                       |                                |                   |                                  |
| MGB                                  |                           |                       |                                |                   |                                  |
| Royalty<br>on mineral<br>reservation | -                         | -                     | -                              | -                 | -                                |
| Nickel                               |                           |                       |                                |                   |                                  |
| MGB                                  |                           |                       |                                |                   |                                  |
| Royalty<br>on mineral<br>reservation | 841,982,284               | 1,058,531,848         | 216,549,564                    | 835,787,524       | 191,575,305                      |
| Other metallic mi                    | ning entities             |                       |                                |                   |                                  |
| MGB                                  |                           |                       |                                |                   |                                  |
| Royalty<br>on mineral<br>reservation | -                         | -                     | -                              | -                 | -                                |
| Grand Total                          | 846,185,614               | 1,062,735,178         | 216,549,564                    | 839,990,854       | 191,575,305                      |

#### a. Royalty on mineral reservation

- i. Incomplete information disclosed in the reporting template. Some of the participating companies were not able to fully provide/disclose the required information in the template including the necessary supporting documentations.
  - This precluded the IA from performing further reconciliation procedures in order to arrive at the reconciled balances.
- ii. On the initial variance identified, most common cause of the differences pertains only to the timing of recognizing the royalty on mineral reservation. Some of the entities included payment of royalty for another year no longer covered by the scope of the report.

#### b. Funds

- **i. Improper accomplishment of the reporting templates.** The reporting templates obtained for both the participating entities and government agencies were not completely and accurately filled out (i.e. missing information, misclassification, inaccurate figures, among others.)
- ii. Insufficient supporting documents for the amounts disclosed in the templates and delayed submissions of the documents required. Some of the amounts could not be validated in detail due to lack of supporting documents to reconcile amounts disclosed in the reporting templates both by the participating entities and the agency.
- iii. Lack of thorough understanding on the nature of the different funds including the actual expenditures. Some of the differences noted were due to misclassification of actual expenditures to different fund category. Moreover, incomplete information were provided due to insufficient understanding of the information required including the attached supporting documentations.

#### F. NCIP

#### 1. Funds

|                        | Royalty for IPs            |  |
|------------------------|----------------------------|--|
| Frequency of payment   | Annual                     |  |
| Form/document          | Memorandum of Agreement    |  |
| Timing of payment      | Annual                     |  |
| Mode of payment        | Trust fund / direct to IPs |  |
| Remittance from agency | Not applicable             |  |

#### 2. Findings on variances, reconciled amount, and reasons

| 2015              | Per participating company | Per government agency | Variance pre-<br>reconciliation | Reconciled amount | Variance post-<br>reconciliation |
|-------------------|---------------------------|-----------------------|---------------------------------|-------------------|----------------------------------|
| Metallic          |                           |                       |                                 |                   |                                  |
| Chromite          |                           |                       |                                 |                   |                                  |
| NCIP              |                           |                       |                                 |                   |                                  |
| Royalty for IPs   | -                         | -                     | -                               |                   |                                  |
| Copper / Gold / S | Silver / Zinc             |                       |                                 |                   |                                  |
| NCIP              |                           |                       |                                 |                   |                                  |
| Royalty for IPs   | 59,795,570                | 8,250,000             | (51,545,570)                    | 26,158,8          | 397 (25,386,673)                 |

| 2015                              | Per participating company | Per government agency | Variance pre-<br>reconciliation | Reconciled amount | Variance post-<br>reconciliation |
|-----------------------------------|---------------------------|-----------------------|---------------------------------|-------------------|----------------------------------|
| Nickel                            |                           |                       |                                 |                   |                                  |
| NCIP                              |                           |                       |                                 |                   |                                  |
| Royalty for IPs                   | 262,185,285               | 29,209,723            | (232,975,562)                   | 122,580,621       | (95,739,239)                     |
| Other metallic e                  | ntities                   |                       |                                 |                   |                                  |
| NCIP                              |                           |                       |                                 |                   |                                  |
| Royalty for IPs                   | -                         | -                     | -                               | -                 | -                                |
| Grand Total                       | 321,980,855               | 37,459,723            | (284,521,132)                   | 148,739,518       | (121,125,912)                    |
| Non-metallic (Basalt / Limestone) |                           |                       |                                 |                   |                                  |
| NCIP                              |                           |                       |                                 |                   |                                  |
| Royalty for IPs                   | -                         | -                     | _                               | _                 | -                                |

| 2016              | Per participating company | Per government agency | Variance pre-<br>reconciliation | Reconciled amount | Variance post-<br>reconciliation |
|-------------------|---------------------------|-----------------------|---------------------------------|-------------------|----------------------------------|
| Metallic          |                           |                       |                                 |                   |                                  |
| Chromite          |                           |                       |                                 |                   |                                  |
| NCIP              |                           |                       |                                 |                   |                                  |
| Royalty for IPs   | -                         | -                     | -                               | -                 | -                                |
| Copper / Gold / S | Silver / Zinc             |                       |                                 |                   |                                  |
| NCIP              |                           |                       |                                 |                   |                                  |
| Royalty for IPs   | 38,504,858                | -                     | (38,504,858)                    | 38,504,858        | -                                |
| Nickel            |                           |                       |                                 |                   |                                  |
| NCIP              |                           |                       |                                 |                   |                                  |
| Royalty for IPs   | 227,676,718               | 29,209,722            | (198,466,996)                   | 116,773,241       | (103,155,353)                    |
| Other metallic en | tities                    |                       |                                 |                   |                                  |
| NCIP              |                           |                       |                                 |                   |                                  |
| Royalty for IPs   | -                         | -                     | =                               | -                 | -                                |
| Grand Total       | 266,181,576               | 29,209,722            | (236,971,854)                   | 155,278,099       | (103,155,353)                    |
| Non-metallic (Bas | salt / Limestone)         |                       |                                 |                   |                                  |
| NCIP              |                           |                       |                                 |                   |                                  |
| Royalty for IPs   | -                         | _                     | -                               | -                 | -                                |

- 1. No records/information about royalty payments to IPs in the Head Office. A workshop is needed to be completed to obtain information from the regional representatives. For the current year exercise, the Head Office did not provide updates on prior year observations and recommendations. Further, NCIP was not able to accommodate the IA to perform walkthrough procedures. Refer to Section V, *Deep dive into variances*, of this chapter for outstanding recommendations to NCIP.
- 2. Insufficient supporting documents for the amounts disclosed in the templates and delayed submissions of the documents required. Some of the amounts could not be validated in detail due to lack of supporting documents to reconcile amounts disclosed in the reporting templates both by the participating entities and government agency.

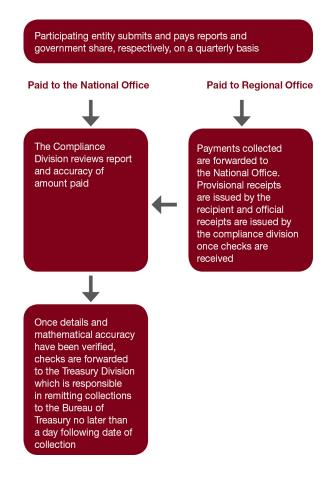
#### G. DOE

#### 1. Revenue streams

|                                 | Government share from oil and gas production  |
|---------------------------------|---|
| Frequency of payment            | Quarterly   |
| Form/document Quarterly reports |   |
| Timing of payment               | Payment is made through checks along with submission of quarterly reports   |
| Mode of payment                 | Paid in cash or checks  |
| Remittance from agency          | Checks collected will be remitted to BTr by the treasury division within the day of collection or the following day |

The diagram below illustrates the process flow from payment by the companies to collection by the agency and remittance to the BTr.

Figure 40. Process flow of DOE collections



#### 2. Findings on variances, reconciled amount, and reasons

|  | Per participating company | Per government agency | Variance pre-<br>reconciliaton | Reconciled amount | Variance post-<br>reconciliation |
|--|---------------------------|-----------------------|--------------------------------|-------------------|----------------------------------|
| 2015   |                           |                       |                                |                   |                                  |
| DOE  |                           |                       |                                |                   |                                  |
| Oil and gas  |                           |                       |                                |                   |                                  |
| Government<br>share from oil and<br>gas production | 13,307,435,336            | 13,273,727,679        | (33,707,657)                   | 13,252,679,561    | 20,710,355                       |
| 2016   |                           |                       |                                |                   |                                  |
| DOE  |                           |                       |                                |                   |                                  |
| Oil and gas  |                           |                       |                                |                   |                                  |
| Government<br>share from oil and<br>gas production | 13,285,619,301            | 13,290,465,188        | 4,845,887                      | 13,265,524,122    | 16,153,700                       |

#### Causes of variance:

- 1. Foreign exchange rate used in reporting the government share in Philippine Peso.
  - Minimal variance was noted as a result of the different foreign exchange rates used in converting the government share, originally reported in US dollar, to Philippine Peso.
- 2. Delayed submission of required documents to support disclosures made in the templates.
  - While we were able to determine source of variance based on the schedules provided by the participating entity and DOE, documents to support payments disclosed in the reporting template were provided at the latter part of the exercise. This precluded the IA from performing the further reconciliation procedures on a timely manner.
- 3. Remaining variance not disposed after reconciliation pertains to targeted companies who declined to participate but with unilateral payments made by government agencies. See unilateral payments in Section III, *Reconciliation results overview*, of this chapter for details.

#### H. Status of Special Account Fund (SAF) 151 (Malampaya fund)

#### Release of the Malampaya Fund to Implementing Agencies

DBM is responsible for releasing SAF 151 to the Implementing Agencies (IA), which may be other National Government Agencies (NGAs), GOCCs or LGUs. The budget requests from the IA as reviewed and endorsed by the DOE should include the following supporting documents:

- Special Budget Request
- Approval of the Office of the President (if there is none, the DBM prepares the memo for the President's approval)
- Request for set-up of fund code (if necessary)
- · Project details
- · Amount requested
- Certificate from the BTr on the status of the available balance of the fund

DBM evaluates the request, checking the completeness of the supporting documents attached and the accuracy of the amount requested, based on the project details. The DBM also ensures that the request is aligned with the purpose of the fund. As mandated by Section 8 of PD 910, as amended by RA No. 7638, the Malampaya Fund should be used "to finance energy resource development and exploration programs and projects of the government and for such other purposes as may be hereafter directed by the President".

PH-EITI Report

425

Ultimately though, the President's approval is the only requirement for the request to be considered as 'aligned with the purpose of the fund' due to the line, as it would fall under the category, "and for such other purposes as may be hereafter directed by the President". The maximum amount for each budget request is the available balance of the fund.

Once evaluated and reviewed, the DBM will issue the Special Allotment Release Order (SARO) to the IA, copy furnishing the DOE. If the IA is an LGU, the SARO is released through the DBM while for GOCCs, the SARO is released through the BTr. The IA subsequently submits the Monthly Disbursement Program for the SARO received, which details the schedule of the disbursement of the SARO. This forms the basis for the timing and amounts to be released of the Notice of Cash Allocation (NCA). The NCA is also released through the DBM for LGUs and through the BTr for GOCCs.

Monitoring of the use of the fund is done through the regular reporting by the IAs to the DBM. The reporting requirements include a physical report of the accomplishment and an assessment of the utilization of the fund. The DBM reviews the reports and coordinates with the IA for any concerns on the accomplishment of the project and utilization of the fund. These reports are also reviewed by the Office of the President. Projects that are behind schedule or are over/under-budget are required to submit catch-up plans to ensure that the project be finished on time and/or within budget. It should also be noted, though, that the evaluation of the propriety of the nature of disbursements of the fund is not the responsibility of the DBM, but rather, the responsibility of COA.

Should the project have excess funds after completion, these are returned to the BTr. On the other hand, projects that go over the amounts allocated and need additional funds will go through the same process as the initial request for funds.

Details of the projects funded by the Malampaya Fund for years 2012-2016 are discussed in Section V, *Others*, of Chapter 1.

#### I. Share in national wealth

Refer to Section III, *Revenue allocations*, of Chapter 1 for the discussion in Share in national wealth. For the reconciliation of DBM amounts with LGU reported collections, refer to Section IV, *LGU in focus*, of this chapter.

Discrepancies between the amount transferred and the amount calculated in accordance with the relevant revenue sharing formula can be attributed to the cap in the amount that can be allocated to a specific LGU.

The amount allocated by the DBM is limited to the amount of share in national wealth programmed into the LGUs' current year budget. Should the amount of Share in national wealth allocated to an LGU exceed the programmed amount in the LGU's current year budget, the excess would be distributed to the LGU in the subsequent year. On the other hand, there is also no minimum amount that should be allocated to an LGU, as this is entirely based on the amount allocated by the BIR and/ or MGB.

By regulation, share of mining taxes is released automatically, with no further action needed, to the concerned provincial, city, municipal or barangay treasurer. Details of the timeline are included in Section III, *Revenue allocations*, of Chapter 1. The DBM strictly follows this timeline. However, there are instances wherein the shares of certain LGUs are not released. This happens when there are uncertain details on the LGU to whom the share is allocated. For example, if the name of the barangay to be given the allocation is not specified by the BIR/MGB, this will be investigated by the DBM and will not be released until the uncertain detail has been disposed of.

#### J. Information on expenditures from natural resource revenues

Refer to Section IV, *Social and environmental spending*, of Chapter 1 for the discussion on mandatory and social expenditures.

#### K. Discretionary Social expenditures (CSRs)

As part of good corporate governance, mining, oil, and gas companies also have corporate social responsibility or CSR activities that go beyond compliance with the law. Rooted in philanthropy, and earlier perceived as a peripheral, an add-on or an almost apologetic activity or tactical response to potential crises, CSR is now adopted as a "best practice" absorbed into the core functions and value of systems of businesses. In the mining sector, the increased awareness of environmental impacts, the socio-economic implications of mining, and a downturn in productivity have highlighted the need for mining companies to adjust their business management process. The Chamber of Mines of the Philippines has taken the cudgels in leading this process consistent with its objective of developing CSR standards by which compliance and progress can be gauged and monitored.

It begins by identifying company policy towards corporate social responsibility. Then it identifies the key elements of this policy broken down into economic, social, environment, governance aspects, amongst others. This is followed by highlighting existing company "best practice" in CSR, the approach it has taken to achieve its objectives, and the impacts of those practices both to the company and the community.

In its CSR Guidebook, the Chamber of Mines spells out a clear definition of CSR that is acceptable to all mining stakeholders, as "commitment of business to contribute to sustainable economic development, working with employees, their families, local community and society at large to improve the quality of life, in ways that are both good for business and good for development." CSR activities of mining companies revolve around the six themes of environmental management, community engagement and development, safety and health, security and human rights, labor, and management and governance.

Social development programs are created and implemented in all the mines. The focus areas of these programs are designed to address needs of communities around the mine sites. Normally, these communities benefit from other social responsibility projects of the extractive companies, carried out through their respective SDMP and CSR activities. Through SDMP, a company collaborates with their communities to create a list of priority projects that will be implemented within 5 years. Funding for SDMP is set by each mine site annually, and according to law. CSR activities, on the other hand, are implemented depending on specific local needs outside of the areas covered by SDMP programs. In addition, the main difference between the two programs is that the SDMP is required by the government, while CSR is discretionary/voluntary on the part of the Company.

In implementing its CSR activities, the companies are usually bound by its CSR guidelines depending on the needs of the communities involved.

Other social expenditures including CSR activities are not considered significant for the purposes of this report, hence, not included in the reconciliation process.

#### L. Sale of the state's share of production or other revenues collected in-kind

Section III, *Revenue allocations*, of Chapter 1 described in detail the country's share in production and any other revenues collected in kind. In 2015 and 2016, there were no revenues collected in kind.

#### M. Infrastructure provisions and barter arrangements

In the Philippine setting, agreements based on in-kind payments are unconventional. In-kind payments are normally through infrastructure provisions and barter arrangements. Infrastructure provisions are generally covered in the social development programs of the mining companies and are not contingent upon any sale or purchase of a commodity.

Barter arrangement is also atypical in the local setting. This is evident in the current provisions of existing contracts and agreements of the extractive industry sector players.

# IX. Audit procedures

#### Assessment of data quality, comprehensiveness, and compliance

#### Participating entities

Reporting templates submitted by the participating entities require senior management sign-off. These templates are prepared and endorsed by finance officers responsible for the day to day recording of transactions, preparation of financial reports, and compilation of data. Participating entities use Philippine Financial Reporting Standards (PFRS) or PFRS for Small and Medium-sized Entities as the accounting framework in recording transactions, which is the major source of information for the reporting templates. These standards are adopted from the International Financial Reporting Standards issued by the International Accounting Standards Board.

As required by the SEC, entities prepare annual financial statements that are required to be audited by an external auditor and submitted on or before 15th of the fourth month following annual period end. External audit involves obtaining sufficient and appropriate audit evidence about the amounts and disclosures in the financial statements and are conducted in accordance with Philippine Standards on Auditing, adopted from International Standards on Auditing.

By signing off the reporting templates, participating entities represent that the data provided in the templates are actual and valid transactions obtained from company records and reconcile with that presented in the audited financial statements.

#### Government agency

Government agencies prepare periodic reports in accordance with Philippine Public Sector Accounting Standards. Audit is performed by COA in accordance with the Government Auditing and Accounting Manual (GAAM) and is conducted in two (2) phases:

- 1. Annual financial audit performed in accordance with PD 1445 obtaining evidence on each government agency's revenues and expenditures.
- 2. Monthly review of collections and disbursements performed by resident auditors of each government agency.

COA's audit procedures over revenues are focused on agreeing collections with remittances to the national treasury.

Reporting templates submitted by each government agency are signed off by the head of the agency (assistant secretary or higher position) to signify that amounts reported are the actual collections as recorded in their accounting system.

Accordingly, reporting templates of all participating companies and government agencies were ascertained to comply with the above procedures; hence deemed reliable and comprehensive with no exceptions identified other than those gaps included as part of recommendations under Section V, *Deep dive into variances*, of this chapter. Recommendations noted in the Report were limited to areas covering administrative functions of each of the government agency that would not impact the reported revenues.

It is noteworthy to emphasize that participating companies and government agencies provided quality assurances by certifying the following, as duly stated in the last section of the reporting templates:

- 1. The signatory is the duly authorized and designated representative of either the company or government agency; and
- 2. All information disclosed and documents submitted in satisfaction of the EITI initiative are considered authentic and complete, and all statements and information provided therein are true and correct.

There were no identified exceptions or instances of non-compliance on the above.

## X. Recommendations

The first three (3) PH-EITI reports highlighted areas that require attention and action plans from the MSG and certain government agencies. While there have been steps taken to improve the reporting processes and further strengthen the clarity in disclosing revenue collections of the government, there is still room to expand the horizon and move beyond compliance and transparency.

#### Data quality

The success of the first three (3) PH-EITI reports was closely tied to the number of improvements implemented to enhance data quality. Recommendations were acted upon to improve data quality and ensure accuracy, completeness, and degree of reliability. Details of the progress and any additional recommendations are discussed below.

#### i. Data centralization

Due to the fundamental nature and inherent complexity of logistical requirements and operations of the participating companies, constraints due to infrastructure limitations (e.g. none or slow internet bandwidth) have been the primary source of issue on accessibility of data. While satellite and regional offices periodically report to head offices (i.e., NCR/ Metro Manila), timeliness and completeness of the transfer of data were the primary cause of variances and delays in the reconciliation procedures.

In the last two (2) PH-EITI reports, MGB implemented measures (i.e. workshops, direct involvement in the gathering of data from the regional offices) that contributed to the improvement in the reconciled MGB revenue streams. Other initiatives to further enhance the reporting are currently in progress. Refer to Section XI, *MSG recommendation and assessment of progress*, of this chapter for the MSG recommendations and updates for other details.

On the contrary, NCIP continues to struggle with gathering data from regional offices wherein most locations did not have readily available information on the royalty for IPs. In lieu of centralized reporting system, the national office of NCIP should establish formal policies that will require regular reporting of regional offices. As indicated in the third PH-EITI report, the function of NCIP includes oversight of the projects and programs of ICCs/IPs. Accordingly, the national office of NCIP should institute policies and programs to monitor royalty for IPs paid by mining companies. These policies and procedures should also encompass tracking of the projects and programs paid for by these royalties. Refer to Section V for the recommendations and updates for other details.

#### ii. Standard reporting

Other recommendations on the reporting templates raised in the fourth PH-EITI report and that will be reconsidered in FY2018 report are as follows:

- 1. The MSG plans to include the beginning inventory balance (amount and volume) in the reporting template in the next report, as this would assist in determining how much of current year sales were from current year production.
- 2. The export data for certain minerals are reported in one sum for two or more countries (e.g., Australia, China for nickel). This is because the data provided by the reporting templates are also as such, i.e., without disaggregation per country. Moving forward, the disaggregation of information per country is also included as a recommendation for the improvement of the reporting template for the next report.
- 3. Automation of the reporting of the Share in national wealth on a per location and year basis.

#### **Improving EITI implementation**

The following can be considered in future EITI implementation:

**Prioritization of action points**. Revisit each action point at the onset of next year's implementation and prioritize the plans that are crucial to moving forward with the transparency and accountability objectives. Such prioritization plan should be shared to all stakeholders and be delegated with the right person to ensure completion within the agreed timeline.

**Explore mainstreaming.** The emerging popularity of mainstreaming demands consideration by the MSG. Mainstreaming allows EITI implementing countries to make use of government and corporate accounting systems that house routine information on tax revenues, the said systems are expected to be available in an online platform that is accessible at anytime. The initiative will further transform transparency reporting in the Philippines and shift focus of EITI implementation from data gathering to industry analysis and evaluation that will benefit more stakeholders. One plausible measure is to consider current tax disclosures made by companies to the BIR through Revenue Regulation 15-2010 that mandates inclusion of all taxes paid as part of the audited financial statements.

**Strict implementation of DAO No. 2017-07.** The issuance of the administrative order mandating mining contractors to participate in the PH-EITI project clearly shows the commitment of DENR-MGB to ensure more transparency and accountability from the sector. Immediate release of the implementing rules and regulations of DAO No. 2017-07 would be properly guide companies on what constitute as compliance with EITI standards and the corresponding implications for non-participation.

**Participation of oil and gas and coal sectors.** While oil and gas sector has been consistently well represented in the first three (3) PH-EITI report, we still recommend for the DOE to issue an administrative order similar to DAO No. 2017-07 to further promote accountability and transparency in the sector.

Engaging further the non-metallic sector to clarify and allay concerns that were likewise raised by metallic mining and oil and gas companies during the first year of PH-EITI. These include the scope and extent of waiver, reconciliation procedures, and underscoring the benefit the sector may derive from its participation.

**Clear cutoff.** Similar to the first three (3) PH-EITI report, the MSG should be able to indicate clear timetable for the submission of required templates, and ensure strict implementation. The continuing delay adversely impacts timeliness of reconciliation, as well as preparation of reports for review by the MSG. Alternatively, the MSG can calendar fixed period for data gathering and reconciliation to be strictly followed on yearly basis, which will greatly assist government agencies and participating entities plan ahead and prepare necessary requirements. This is in due consideration of other recurring regulatory and statutory audits being conducted for tax compliance, environmental monitoring and corporate governance, among others.

**Encouraging other industry players.** Composition of TWG and MSG can be augmented by additional representatives from the industry and other government agencies (i.e. NCIP, BOC) to further consider their views in key decisions and resolutions. More importantly, NCIP should be duly represented to ensure that the agency is kept up to speed on the requirements, as well as consider actions steps taken by other government agencies.

# XI. MSG recommendation and assessment of progress

In the first PH-EITI report, based on key findings of the same, the MSG formulated recommendations addressed to specified government agencies with a view to enhancing transparency in and improving governance of the extractive sector. These recommendations were elevated to the Mining Industry Coordinating Council who directed the concerned government agencies to act on the recommendations and to each submit an action plan for implementation. All the agencies except BOI and PEZA submitted action plans. In the second and third PH-EITI report, updates on the agencies' actions on the recommendations, assessment of progress, and additional recommendations from the MSG were given. For this fourth report, the MSG again assessed progress in implementation and gave further recommendations, outlined in the table below:

| Agency    | Recommendations from the 1st, 2nd, and 3rd Reports   | Updates/Progress  | MSG Recommendations  |
|-----------|--|---|--|
| DBM / BTr | Disaggregation of LGU's share in national wealth according to the different types and sources of payment on a per company basis.   | The recommendation has been acted upon through efforts to make the data in the certification immediately available to LGUs.   | Provide a timeframe for the issuance and implementation of the joint circular. |
|           | The certification of actual collections that was used as basis for the request for release of funds should be posted in the website of the concerned collecting agencies or of the BTr, so that LGUs can know how much to expect as their share. | The matter is subject of discussion by an inter-agency Technical Working Group (TWG) on Environment and Natural Resources (ENR) convened and co-chaired by DILG-BLGD and DOF-BLGF. Collecting agencies who are members of the TWG have been requested to furnish LGUs a copy of the certification as soon as it becomes available. PH-EITI is a member of this ENR TWG. |  |
|           |  | There is a pending joint circular to be signed by collecting agencies and DBM and BTr, which is intended to further accelerate and make more transparent the release of LGU shares in national wealth.  |  |

| Agency    | Recommendations from the 1st, 2nd, and 3rd Reports  | Updates/Progress  | MSG Recommendations  |
|-----------|---|---|--|
| DBM / BTr | LGUs should be informed about the names of companies in their locality, place of extraction, collections from each company, type of revenue, date of payment, and the computation of LGU share.  The draft joint circular should be issued forthwith, and the BTr should strictly monitor the compliance of LGUs therewith, especially with the required submission of fund utilization reports, copy of which should be furnished PH-EITI. | DBM already has a draft enhanced guidelines with the following features:  Streamlined processes Compressed schedules Transparency in the allocation of the shares of LGU Posting/Reporting requirements in the utilization of the shares of LGUs  DBM is still waiting for comments on/approval of the guidelines by concerned government agencies.  A pending joint circular has been drafted. | Provide a timeframe for the issuance and implementation of the joint circular as recommended in the 3rd report.  Consider extractive companies' certification of excise tax paid as prima facie proof of payment, and basis for computation of the LGU share.  Set specific deadlines for DBM/BTr action on releases, with effect of immediate approval/release if unprocessed/unacted upon after a specific period.                   |
|           | Data disaggregation should retroact to previous years (not just apply to 2016 onwards) to trace backlogs in the distribution of LGU shares.  Request DBM regional offices to submit all available information on the LGU shares for earlier years (from 2013 backwards) to trace backlogs.  | No progress yet.  | Take initial steps towards mainstreaming the reporting template within and among government agencies i.e., a study be undertaken of existing reporting mechanisms within the relevant agencies, and how these can be aligned with EITI standards/requirements.  Start working on project-level reporting for the next country report (December 2018) in compliance with the agreement of the EITI Board at its 36th meeting in Bogotá. |

| Agency     | Recommendations from the 1st, 2nd, and 3rd Reports  | Updates/Progress   | MSG Recommendations   |
|------------|---|--|---|
| DENR / MGB | Capacitate MGB regional offices and multipartite monitoring teams (MMTs).  The Memorandum Circular should be issued and implemented forthwith.  | As a result of the Mine Safety, Environment and Social Development Division Forum last March 2016, a standard format of ISHES monitoring has been created. The format is currently being evaluated by the MGB Policy Technical Working Group (PTWG).  Once the standard format is approved, a Memorandum Circular for all MGB regional offices will be issued to officially adopt the said reporting standard. The standard format for ISHES monitoring will be pilot-tested in Caraga Region for the 3rd and 4th quarter of this year.  The standardization of MMT reports has been addressed by DAO 2015-02 or the Harmonization of Philippine Environmental Impacts System (PD 1586) and Philippine Mining Act of 1995 (RA 7942) and is being adopted by MMTs throughout the country by preparing a Manual of Operations. | Issue a memorandum circular with clear timelines and guidelines for implementation.  Study the possibility of widening public sector and academic participation in the revisit, updating, and enhancement of existing guidelines and legal basis of MMTS and MRFCs.  Enhance the MGB's monitoring and accuracy of production data by: (i) performing its own regular (or even random sampling of) assays of ore shipments; and (ii) ensuring the presence of MGB personnel at the loading dock to check the volume of ore being shipped.  MMT monitoring activities should be financed by government funds released through the MGB, not mining companies directly. |
|            | Make EITI participation a prerequisite for the issuance of small-scale mining permits.  Amend DAO 2015-03 (Revised Implementing Rules and Regulations of Republic Act No. 7076) to include provision on EITI participation. | MGB has started improving its database to include small-scale mining and EITI data. The Mining Technology Division of the MGB has already drafted an amendment to DAO 2015-03. The final draft has been submitted to the MGB PTWG.   | Initiate multi-sectoral discussions within the LGUs to update appreciation and assess impacts of small-scale mining, leading to collaborative efforts at establishing EITI participation as requisite for PMRB issuance of permits and licenses.  |
|            | Require all mining companies to participate in EITI.  Issue an Administrative Order requiring companies to participate in the EITI process.   | DENR issued Department Administrative Order 2017-07 dated 10 March 2017 re Mandating Mining Contractors to Participate in the PH- EITI. The same was disseminated to all regional offices of the MGB through a Memorandum dated 25 April 2017.   | Issue a timeframe and implementing rules and regulations prescribing a process for determining which companies did not participate and their reasons for non-participation, and prescribing penalties if warranted, for immediate and timely implementation of DAO 2017-07.   |

| Agency        | Recommendations from the 1st, 2nd, and 3rd Reports   | Updates/Progress  | MSG Recommendations   |
|---------------|--|---|---|
| DENR /<br>MGB | Improvement of MGB's license register and maps of mining tenements.  | MGB launched last 12 May 2017 its Database Portal which can be accessed through http://databaseportal.mgb.gov.ph.   | Populate the portal with complete and timely information and links to supporting documents, e.g. MMT reports.   |
|               |  | The portal contains up-to-date mining tenements data (MPSA, FTAA, EP, MPP, mining applications, DMPF, tenement maps, etc.); mining cases; mine safety and health, environment, and social development data; geology and geohazard data; mining technology data; industry statistics; etc. It features a web-based interface that allows data transparency, search and filtering function, and a one-page access to all MGB databases. | Disclose auxiliary rights accorded to extractive companies and supporting documents.  |
|               |  | The Mining Tenement Management Division of the MGB has already upgraded its system to include Online Mineral Rights Management System (OMRMS). The project was completed during the first week of July. Testing, debugging, and data population are ongoing while waiting for the acquisition of a hosting facility.  |   |
|               | Activation of Provincial Mining Regulatory Boards (PMRBs) as well as improvement of MGB database and monitoring system for SDMPs.  Provide regular updates to the MSG regarding ongoing activities of MGB. Furnish the PH-EITI with electronic | To date, a total of 85 Provincial/<br>City Mining Regulatory Boards are<br>actively functioning in 16 regional<br>offices of the MGB, including 73<br>PMRBs (out of 75 provinces) and<br>12 CMRBs (out of 23 independent<br>component cities).  | Create a National Mineral<br>Resources Board (or at<br>least a dedicated division<br>within MGB) to monitor<br>and gather data on all the<br>activities of the various<br>PMRBs.  |
|               | copies of SDMPs and monitoring reports submitted by MGB regional offices.  |   | Undertake crafting of uniform operations manual for PMRBs to make systematic and harmonize quality of PMRBs.  |
|               | Ensure coordination between companies and local development councils with regard to formulation of SDMPs.  | A contractor formulates its<br>5-year SDMP in consultation<br>and in partnership with host and<br>neighboring communities. This<br>practice is replicated annually in the<br>succeeding 5-year SDMPs.   | Develop a set of criteria<br>and indicators for SDMP<br>activities that would<br>support MGB policies<br>pertinent to sustainable<br>development  |
|               |  |   | Collaborate with mandated government agencies and sectors advocating for development planning to come up with effective methods to increase capacity of beneficiary communities to advance participatory program prioritization and inclusive development planning. |

435

| Agency        | Recommendations from the 1st,<br>2nd, and 3rd Reports  | Updates/Progress   | MSG Recommendations  |
|---------------|--|--|--|
| DENR /<br>MGB | Standardization of SDMP monitoring checklist.  | A draft standardized SDMP monitoring checklist (Safety and Health, Environment, and Social Development and Management Checklist) was presented in the Management Conference of the MGB in June and pilot-tested in the Quarterly Monitoring of operating mines in the Caraga region in September.  | Include enhancements to the SDMP — that MGB perform a qualitative impact assessment of the impacts the SDMP, engage developmental experts to perform the assessment, if necessary, and suggest refinements to the projects being funded by the program.  Issue a timeline for standardization of the checklist and implementation of the tool. |
|               | Electronic submission of SDMPs and reports to MGB by satellite offices.  | The Mine Safety, Environment and Social Development Division (MSESDD) is continuously coordinating with the MGB regional offices to include in their submission of semestral accomplishment reports a scanned/electronic copy of the same to comply with the requirements needed by EITI. The same was reiterated to all Regional Directors during the June Management Conference. The MSESDD is completing the transfer of data/information of financial accomplishments of all operating mines for the CY 2015 from the previous EITI template to the new version provided to MGB Central Office last CY 2016. |  |
|               | Adopt transparent mechanisms in the selection and formation of MMTs and Mine Rehabilitation Fund Committees (MRFCs). | Draft guidelines on the selection of CSO/NGO representatives to MMT and MRFC, as proposed by Bantay Kita, was forwarded to all MGB regional offices, for comments and recommendations.   |  |

| Agency | Recommendations from the 1st, 2nd, and 3rd Reports  | Updates/Progress   | MSG Recommendations  |
|--------|---|--|--|
| NCIP   | Utilization of the tool/system developed by NCIP and PH-EITI for monitoring royalties to Indigenous Peoples (IP).  Issuance of an administrative order or a memorandum circular integrating the use of the monitoring tool in the current system of NCIP and requiring regional offices to utilize the tool.                                  | NCIP and PH-EITI conducted pilot implementation of the monitoring tool for MOA implementation and IP royalty payments, which PH-EITI developed with NCIP (approved under Commission En Banc Resolution No. 06-033-2015), participated in by NCIP Central and Regional Office representatives, mining company representatives, and IP leaders/MOA signatories in Cordillera, Palawan, Davao, and Caraga regions in March and August 2017. | Pursue parallel initiatives and qualitative assessment of IP development plans to help ensure the proper monitoring and reporting of IP royalties.  NCIP must dedicate funding and resources to ensure that regional offices are able to regularly transmit IP royalty monitoring reports to NCIP Central Office.  Assess how the tool was used and then measure its effectiveness and efficiency and address gaps when found. |
|        | Build capacity of IPs to monitor their royalties through their own monitoring mechanisms.  NCIP to identify training needs of IPs and conduct appropriate capacity building activities for monitoring royalties.  Central office and regional offices of NCIP to provide assistance to IPs in developing mechanisms for monitoring royalties. | PH-EITI engaged IP leaders/MOA signatories (in Cordillera, Palawan, Davao, and Caraga regions) during the pilot implementation of the monitoring tool mentioned above.   | Prioritize IP-centric initiatives to help ensure proper monitoring and reporting of IP royalties.  Undertake development of other tools to build capacities of IPs.  |
|        | Improvement of NCIP's database.  Development of a database of information collected using the monitoring tool.  | NCIP issued a directive to all field offices to monitor activities of and agreements with companies that have Certification Precondition (CP).   | Request for updates on the implementation of the directive.  Request regional NCIP offices to write an annual progress narrative to be included in PH-EITI reports.  |

| Agency         | Recommendations from the 1st,<br>2nd, and 3rd Reports   | Updates/Progress   | MSG Recommendations   |
|----------------|---|--|---|
| DILG /<br>BLGF | Digitize and improve the reporting system of LGUs to reflect disaggregated data and include information on grants and donations from extractive companies.  BLGF to maintain regular coordination with PH-EITI and Philippine Poverty-Environment Initiative (PPEI) on possible enhancements/improvements of the Environment and Natural Resources Data Management Tool (ENRDMT). | The ENRDMT, an online reporting system for LGUs, has been implemented since 2016, after DOF's issuance of Department Order No. 049-2016 on 5 September 2016 – Inclusion of Environment and Natural Resources Data in the Electronic Statement of Receipts and Expenditures (eSRE) System for Local Treasurers. Local treasurers and accountants have been utilizing the tool to report payments made by extractive industries and detailed account of the shares in national wealth. | Enhance further the ENRDMT by incorporating benchmarking/indexing capabilities. The tool should be able to indicate how long it took for LGU shares to be released from the time the same was paid by the mining company. Benchmarking will give stakeholders a better appreciation of the speed and direction of improvements from the reforms PH-EITI has proposed/implemented. |
|                |   | BLGF maintains regular coordination with PH-EITI and PPEI, which resulted in the following:  1. Enhancements of ENRDMT, which can now capture:  • shares from government-owned and controlled corporations  • barangay shares from national wealth   | Conduct a study on tracking the national government/LGU spending of extractive industry revenue, especially those earmarked for specific purposes.  |
|                |   | <ul> <li>advance and late payments<br/>from industry players</li> <li>corporate programs and<br/>projects implemented using<br/>trust fund</li> <li>tax-exempt companies</li> </ul>  | Devise a mechanism to<br>present LGU expenditures<br>of their share in national<br>wealth.  |
|                |   | Creation of ENRDMT User's Manual     Conduct of refresher training on the ENRDMT System to the local treasurers for a more accurate and on-time ENR data submission  | Undertake an impact<br>assessment of national<br>wealth taxes, with a<br>view to identifying<br>tangible impacts to<br>local communities and<br>other stakeholders in<br>order to determine the   |
|                |   | On improving data quality:  BLGF already coordinated with the BTr to share the list of LGUs that receive shares from national wealth and their corresponding shares:  • Forest charges   | extent to which the<br>EITI has contributed<br>to improving public<br>financial management and<br>governance of the mining,<br>oil and gas sectors.   |
|                |   | Royalties and mineral reservations     Energy production resources     Mining taxes BTr agreed to regularly share the information with BLGF.   | Conduct a feasibility<br>study to assess viability<br>of PH-EITI disclosure as a<br>component of the Seal of<br>Good Local Governance<br>for LGUs hosting mining.   |

| Agency         | Recommendations from the 1st,<br>2nd, and 3rd Reports  | Updates/Progress  | MSG Recommendations  |
|----------------|--|---|--|
| DILG /<br>BLGF | Review legislation on revenue sharing between LGU where the head office is located and that of the LGU hosting the mining operation.                                       | There is ongoing review of the Local Government Code (LGC) and discussion of possible amendments thereto. BLGF is part of the TWG for the LGC Amendments.   |  |
|                | BLGF to continue active participation in consultation meetings/ workshops with regard to LGC amendments Provide the MSG with regular updates on this matter.               | The BLGF submitted its proposed amendments to the LGC, which included Sections 293 (Remittance of the Share of LGUs) and 294 (Development and Livelihood Projects). This proposal is part of the BLGF priority agenda.  |  |
| DOE            | Require reporting per company and not per service contract.  The MSG reiterated its recommendation from the first and second PH-EITI reports.                              | DOE Financial Services reported that in 2016 it requested the service contractors (SPEX, Galoc Production Co., and Philodrill) to make a revised format in the financial reports they regularly submit to DOE, in order to show the share of each Joint Venture (JV) partner in the revenues and expenditures. It said that DOE agrees to provide data on Government shares and other financial obligations on a per entity basis as long as the reports of the service contractors are presented that way.  However, DOE Financial Services also reiterated its initial stand that they cannot submit a report on a per entity basis, because all financial obligations are based on a per service contract basis and not per consortium member. The office explained that under the service contract regime, an operator is designated by the Joint Venture (JV) partners to manage the service contract operations. It is the operator who establishes and maintains the accounting records and has direct and primary responsibility and accountability in relation to DOE. The government share is remitted to DOE per service contract, and the corresponding official receipt is issued to the operator, not to all partners. As to expenditures The office also mentioned that this system simplifies coordination, data collation, and reporting for the entire petroleum operation of a certain |  |
|                |  | service contract.   |  |
|                | Require companies, including<br>Semirara Mining and Power<br>Corporation (SMPC), to participate<br>in the EITI process, through a<br>directive or an administrative order. | No update yet.  | Pursue measures to compel participation of SMPC in the EITI process. |

439

| Agency  | Recommendations from the 1st, 2nd, and 3rd Reports  | Updates/Progress   | MSG Recommendations  |
|---------|---|--|--|
|         | Disclose all oil and gas and coal contracts, including the contract with SMPC.  Centralize information on payments; develop an IT system for this purpose.  Maintain an online license register where all information on licenses and licensees are disclosed.                          | DOE is currently developing the Energy Data Center of the Philippines (EDCP) online inquiry site, a virtual storage facility for energy data and information involving energy exploration and development in the Philippines. The EDCP includes information on DOE licenses and license holders. (Link: https://www.doe.gov.ph/energy-data-center-philippines-edcp)  The EDCP has more than 120,000 analog and about 15,000 digital data holdings. |  |
|         |   | Other information in the DOE website include:  • List of petroleum service contracts. The list includes the service contract no., name of the contractor, effective date, expiration date and location.  • List of existing coal operating contract holders. The list includes the name of the contract holder, date of COC award and expiration, location of COC area and type of COC.  |  |
| DOF/BIR | Propose amendments to the Tax<br>Code or the National Internal<br>Revenue Code (NIRC) to make<br>disclosure of tax information<br>for EITI purposes an exception<br>to the prohibition on disclosure<br>(confidentiality provision).  | The proposed amendment to Section 270 of the NIRC (confidentiality provision) is included in the pending bills on the institutionalization of EITI (HB 4116, SB 1125). In each of the bills there is a section excepting extractive companies from the confidentiality clause insofar as their participation in the EITI process is concerned.   |  |
| вос     | Validate if all capital equipment are zero- rated. Provide the information to PH-EITI for inclusion in the Country Report.  |  |  |
| PPA     | Revise the system of reporting payments to indicate principals of subcontractors.  Provide update on the recommendation to issue a directive requiring companies to disclose the names of the subcontractors who transport their commodities to enable tracking of transportation fees. |  | Identify the effect/ implications of the Tax Incentives Management and Transparency Act (TIMTA) or RA 10708 on/for BOI's response/ position. |

# List of Annexes

| Annex A | EO No. 147 series 2013   | Annex X  | Details of SDMP Projects of<br>Participating Entities, 2016                             |
|---------|--|----------|---|
| Annex B | List of MSG Members  | Annex Y  | Details of CSR activities of participating companies, excluding PNOC EC and PMDC, 2015  |
| Annex C | List of TWG Members  | Annex Z  | Details of CSR activities of  |
| Annex D | List of PH-EITI Secretariat Members                                      |          | participating companies, excluding PNOC EC and PMDC, 2016                               |
| Annex E | Taxes and Fees Collected by Local<br>Government Units Hosting Extractive | Annex AA | 5-Year SDMP Plans of Participating Entities, 2015                                       |
|         | Operations Based on Local Tax<br>Codes (From received LGU reporting      | Annex AB | 5-Year SDMP Plans of Participating Entities, 2016                                       |
| Annex F | template)  Metallic Mining Companies Compliant                           | Annex AC | Estimated Population of IPs Ethnic Group by Province and Region                         |
| Annex G | to ISO 14001 List of Existing Exploration Permits                        | Annex AD | List of Mining Projects Issued with<br>Certification Precondition as of<br>October 2016 |
| Annex H | List of Existing MPSAs   | Annex AE | BIR waiver template   |
| Annex I | List of Existing FTAAs   | Annex AF | Approved reporting templates  |
| Annex J | List of Existing ISAGs   | Annex AG | Detailed reconciliation, 2015   |
| Annex K | Date of Application of Selected MPSAs                                    | Annex AH | Detailed reconciliation, 2016   |
| Annex L | Mining Contract Coordinates  | Annex Al | Information on other taxes, 2015  |
| Annex M | Service Contract Coordinates   | Annex AJ | Information on other taxes, 2016  |
| Annex N | Standard Mining Agreement  |          |   |
| Annex O | Standard Petroleum Service Contract                                      |          |   |
| Annex P | Standard Coal Operating Contract   |          |   |
| Annex Q | Coal Operating Contract Coordinates                                      |          |   |
| Annex R | Complete Text of Beneficial<br>Ownership Scoping Study                   |          |   |
| Annex S | Beneficial Ownership Roadmap   |          |   |
| Annex T | The Mining Multiplier and the Leontief Input-Output Model                |          |   |
| Annex U | DOF-DBM-DILG-DENR Joint Circular<br>No. 2010-1                           |          |   |
| Annex V | DOF-DBM-DILG-DENR Joint Circular<br>No. 2009-1                           |          |   |
| Annex W | Details of SDMP Projects of<br>Participating Entities, 2015              |          |   |
|         |  |          |   |

# Legal references

| 1     | 1987 Philippine Constitution |  |
|-------|------------------------------|--|
| 2     | RA 387                       | Petroleum Act Of 1949  |
| 3     | RA 2260                      | Civil Service Act of 1959  |
| 4     | RA 5455                      | An Act To Require That The Making Of Investments And The Doing Of Business Within The Philippines By Foreigners Or Business Organizations Owned In Whole Or In Part By Foreigners Should Contribute To The Sound And Balanced Development Of The National Economy On A Self-Sustaining Basis, And For Other Purposes |
| 5     | RA 6173                      | Oil Industry Commission Act  |
| 6     | RA 6969                      | An Act to Control Toxic Substances and Hazardous and Nuclear Wastes, Providing Penalties for Violations Thereof, and For Other Purposes  |
| 7     | RA 7076                      | People's Small-Scale Mining Act  |
| 8     | RA 7160                      | Local Government Code Of 1991  |
| 9     | RA 7638                      | Department Of Energy Act Of 1992   |
| 10    | RA 7918                      | An Act Amending Article 39, Title III Of Executive Order No. 226, Otherwise Known As "The Omnibus Investments Code Of 1987", As Amended, And For Other Purposes  |
| 11    | RA 7942                      | The Philippine Mining Act of 1995  |
| 12    | RA 8371                      | The Indigenous Peoples' Rights Act of 1997   |
| 13    | RA 8479                      | Downstream Oil Industry Deregulation Act of 1998   |
| 14    | RA 8799                      | Securities Regulation Code   |
| 15    | RA 9160                      | Anti-Money Laundering Act of 2001  |
| 16    | RA 9700                      | The Comprehensive Agrarian Reform of 1988  |
| 17    | RA 10021                     | Exchange Of Information On Tax Matters Act Of 2009   |
| 18    | RA 10066                     | The National Cultural Heritage Culture Act of 2009   |
| 19    | RA 10173                     | Data Privacy Act of 2012   |
| 20    | RA 10963                     | Tax Reform for Acceleration and Inclusion (TRAIN)  |
| 21    | RA 8424                      | Tax Reform Act of 1997   |
| 22    | Batas Pambansa Blg. 68       | The Corporation Code of the Philippines  |
| 23    | MMA Act No. 25               | An Act Providing for a Local Government Code of Autonomous Region in Muslim Mindanao   |
| 24    | MMA Act No. 49               | An Act providing for the Revenue Code of the Autonomous Region in Muslin Mindanao.   |
| Ехеси | tive Orders                  |  |
| 25    | EO 79                        | Institutionalizing And Implementing Reforms In The Philippine Mining Sector Providing Policies And Guidelines To Ensure Environmental Protection And Responsible Mining In The Utilization Of Mineral Resources  |
| 26    | EO 147                       | Creating The Philippine Extractive Industries Transparency Initiative  |

| 27     | EO 192                       | Providing For The Reorganization Of The Department Of Environment, Energy And Natural Resources, Renaming It As The Department Of Environment And Natural Resources, And For Other Purposes  |
|--------|------------------------------|--|
| 28     | EO 226                       | Omnibus Investments Code   |
| 29     | EO 292                       | Instituting The Administrative Code Of 1987  |
| 30     | EO 689                       | Transferring The Philippine Mining Development Corporation From The Office Of The President To The Department Of Environment And Natural Resources   |
| Presid | ential Decrees               |  |
| 31     | PD 87                        | Oil Exploration and Development Act of 1972  |
| 32     | PD 334                       | Creating The Philippine National Oil Company, Defining Its Powers And Functions, Providing Funds Therefor, And For Other Purposes  |
| 33     | PD 972                       | Coal Development Act of 1976   |
| 34     | PD 1174                      | Amending Presidential Decree Number Nine Hundred Seventy<br>Two, Otherwise Known As The "Coal Development Act Of<br>1976"  |
| 35     | PD 1857                      | An Act Granting New Incentives To Petroleum Service<br>Contractors, And For This Purpose Amending Certain Sections<br>Of Presidential Decree Numbered Eighty-Seven, As Amended,<br>Otherwise Known As "The Oil Exploration And Development<br>Act Of 1972"   |
| Admin  | istrative Issuances          |  |
| 36     | COA CIRCULAR NO.<br>2001-005 | New Government Accounting System   |
| 37     | DENR AO No. 2000-98          | Mine Safety and Health Standard  |
| 38     | DENR AO No. 2002-42          | Rationalizing the Implementation of the Philippine Environmental Impact Statement (EIS) System and Giving Authority, in addition to the Secretary of the Department of Environment and Natural Resources, to the Director and Regional Directors of the Environmental Compliance Certificates          |
| 39     | DENR AO No. 2003-38          | Guidelines for the implementation of Proclamation No. 297 - "Excluding a Certain Area from the Operation of Proclamation No. 369 dated February 27, 1931, and Declaring the Same as Mineral Reservation and as Environmentally Critical Area"  |
| 40     | DENR AO No. 2010-21          | Providing For A Consolidated Department Of Environment And Natural Resources Administrative Order For The Implementing Rules And Regulations Of Republic Act No. 7942, Otherwise Known As The "Philippine Mining Act Of 1995"  |
| 41     | DENR AO No. 2012-07          | Rules And Regulations To Implement Executive Order No. 79 Dated 06 July 2012 Entitled: Institutionalizing And Implementing Reforms In The Philippine Mining Sector Providing Policies And Guidelines To Ensure Environmental Protection And Responsible Mining In The Utilization Of Mineral Resources |
| 42     | DENR AO No. 2013-11          | Procedural Guidelines in the Filing and Processing of Applications for Exploration Permit Pursuant   |
| 43     | DENR AO No. 2014-06          | Amendment to DENR AO No. 2012-07   |
| 44     | DENR AO No. 2015-03          | Revised Implementing Rules and. Regulations of RA No. 7076, otherwise known as the "People's Small-Scaie Mining Act"   |
| 45     | DENR AO No. 2015-07          | Harmonization of the Implementation of the Philippine Environmental Impact Statement System and the Philippine Mining Act of 1995 in Relation to Mining Projects   |

| 46 | DENR AO No. 2016-07                               | DENR Manual of Authorities on Technical Matters  |
|----|---|--|
| 47 | DENR AO No. 2017-04                               | Amendment of DENR AO No. 2016-07   |
| 48 | DENR AO No. 2017-07                               | Mandating Mining Contractors to Participate in the Philippine Extractive Industries Transparency Initiative (PH-EITI)  |
| 49 | DENR AO No. 2017-10                               | Banning the Open Pit Method of Mining for Copper, Gold, Silver and Complex Ores in the Country   |
| 50 | DENR AO No. 2017-18                               | Suspension of the DENR AO No. 2017-04  |
| 51 | DENR MO No. 2013-01                               | Increasing the Minimum Capital Requirements for Mining Applicants  |
| 52 | DENR MO No. 2016-01                               | Audit of All Operating Mines and Moratorium on New Mining Projects   |
| 53 | DILG MC NO. 2010-83                               | Full Disclosure Of Local Budget And Finances, And Bids And<br>Public Offerings   |
| 54 | DILG MC NO. 2011-134                              | Amending DILG Memorandum Circular No. 2010-83, Series, 2010, Titled Full Disclosure Of Local Budget And Finances, And Bids And Public Offerings, As Amended  |
| 55 | DOE Circular No. 2007-04-003                      | Prescribing The Guidelines And Procedures For The Transfer Of Rights And Obligations In Petroleum Service Contracts Under Presidential Decree No. 87, As Amended   |
| 56 | DOE DC 2014-02-0005                               | Reiterating A Transparent And Competitive System Of<br>Awarding Service And Operating Contracts For Petroleum And<br>Coal Prospective Areas, Repealing For This Purpose Dc 2011-<br>12-0010 And Dc 2012-02-003 |
| 57 | DOE-DILG CIRCULAR<br>NO. 98-01                    | Guidelines And Procedures On The Utilization Of The Share<br>Of National Wealth Taxes, Fees, Royalties And Charges<br>Derived From Energy Resources  |
| 58 | DOF-DBM-DILG-DENR Joint Circular<br>No. 2009-1    | Updated Guidelines And Procedures On The Release Of The Share Of Local Government Units From The Collections Derived By The National Government From Mining Taxes  |
| 59 | DOF-DBM-DILG-DENR<br>JOINT CIRCULAR NO.<br>2010-1 | Revised Guidelines And Procedures On The Release Of<br>Share Of Local Government Units Derived By The National<br>Government From Royalty Income Collected From Mineral<br>Reservations                        |
| 60 | NCIP AO 3-2012                                    | The Revised Guidelines On The Exercise Of Free And Prior Informed Consent (FPIC) And Related Processes   |

# **Abbreviations**

| AFRIM | Alternate Forum for Research in Mindanao, Inc.       | DENR  | Department of Environment and<br>Natural Resources  |
|-------|--|-------|---|
| ARMM  | Autonomous Region of Muslim<br>Mindanao              | DMPF  | Declaration of Mining Project<br>Feasibility        |
| BCF   | Billion cubic feet                                   | DMT   | Dry metric ton                                      |
| BIR   | Bureau of Internal Revenue                           | DOA   | Deed of Assignment for MPSA                         |
| BMRI  | Black Stone Mineral Resources, Inc.                  | DOE   | Department of Energy                                |
| BOC   | Bureau of Customs                                    | DOST  | Department of Science and Technology                |
| BOI   | DTI-Bureau of Investments                            | DP    | Decommissioning Plan                                |
| BSP   | Bangko Sentral ng Pilipinas                          | DTI   | Department of Trade and Industry                    |
| BTU   | British thermal unit                                 | ECC   | Environmental Compliance Certificate                |
| CA    | Co-production Agreement                              | EDCP  | Energy Data Center of the Philippines               |
| CAR   | Cordillera Administrative Region                     | EIA   | Environmental Impact Assessment                     |
| CEMAP | Cement Manufacturers' Association of the Philippines | EIS   | Environmental Impact Statement                      |
| CENRO | City Environment and Natural<br>Resources Office     | EMB   | Environmental Management Bureau                     |
| CENRO | Community Environment and Natural Resources Office   | EMoP  | Environmental Monitoring Plan                       |
| CNG   | Compressed Natural Gas                               | EMP   | Environmental Management Plan                       |
| CO    | Central Office                                       | EO    | Executive Order                                     |
| COA   | Commission on Audit                                  | EP    | Exploration Permit                                  |
| COC   | Coal Operating Contracts                             | EPEP  | Environmental Protection and<br>Enhancement Program |
| CPC   | Century Peak Corp.                                   | EPRMP | Environmental Performance and Management Plan       |
| СР    | Certificate of Precondition                          | ERDB  | Energy Resource Development<br>Bureau               |
| CRC   | Community Relations and Communication                | FATF  | Financial Action Task Force                         |
| CSO   | Civil Society Organization                           | FMR   | Final Mine Rehabilitation                           |
| CSR   | Corporate Social Responsibility                      | FMRDF | Final Mine Rehabilitation and Decommissioning Fund  |
| DAO   | DENR Administrative Order                            | FPIA  | Filipino Participation Incentive<br>Allowance       |

| FPIC       | Free Prior and Consent   | MGB      | Mines and Geosciences Bureau                                |
|------------|--|----------|---|
| FTAA       | Financial or Technical Assistance<br>Agreement   | МНО      | Municipal Health Officers                                   |
| GDP        | Gross domestic product   | MICC     | Mining Industry Coordinating Council                        |
| GFS        | Government Finance Statistics  | MIMAROPA | Mindoro, Marinduque, Romblon and<br>Palawan                 |
| GOCC       | Government-Owned and Controlled Corporation  | MLGU     | Municipal Local Government Unit                             |
| HBN        | House Bill No.   | MMT      | Multi-partite Monitoring Team                               |
| ICCs       | Indigenous Cultural Communities  | MOA      | Memorandum of Agreement                                     |
| ICSID      | International Centre for Settlement of Investment Disputes                               | MPP      | Mineral Processing Permit                                   |
| IEC        | Information, Education, and Communication Campaign                                       | MPSA     | Mineral Production Sharing<br>Agreement                     |
| IMF        | International Monetary Fund  | MRF      | Mine Rehabilitation Fund                                    |
| IPO APSSOL | Indigenous Peoples Organization of<br>Alang, Pokis, Sabian, Sta. Fe, Olibba<br>and Lokan | MRFC     | Mine Rehabilitation Fund Committee                          |
| IRR        | Implementing Rules and Regulations   | MRMC     | Masada Resources & Mining Corp.                             |
| ISAG       | Industrial Sand and Gravel   | MRRU     | Mine Rehabilitation and Reforestation Unit                  |
| ISGP       | Industrial Sand and Gravel Permit  | MSESDD   | Mine Safety, Environment and Social<br>Development Division |
| ISHES      | Integrated, Safety and Health,<br>Environment and Social Development                     | MT       | metric ton  |
| ISO        | International Standards Organization   | MTSR     | Mining Tenements Statistics Report                          |
| JOA        | Joint Operating Agreement  | NCIP     | National Commission on Indigenous Peoples                   |
| JVA        | Joint Venture Agreement  | NDC      | National Development Corporation                            |
| KG         | Kilogram   | NEDA     | National Economic and Development Authority                 |
| LB         | Pound  | NGA      | National Government Agency                                  |
| LEIZ       | Leyte Ecological Industrial Zone   | NGAS     | New Government Accounting System                            |
| LGC        | Local Government Code  | NGO      | Non-Governmental Organizations                              |
| LGU        | Local Government Unit  | NGP      | National Greening Program                                   |
| MENRO      | Municipal Environment and Natural<br>Resources   | NIPAS    | National Integrated Protected Areas<br>System               |
| MFP        | Mining Forest Program  | NPC      | National Privacy Commission                                 |

| NRDC    | Natural Resources Development<br>Corporation               | SEF   | Special Education Fund                         |
|---------|--|-------|--|
| OA      | Operating Agreement  | SHP   | Safety and Health Program                      |
| PAP     | Petroleum Association of the Philippines                   | SMP   | Survey Mapping and Planning                    |
| PCECP   | Philippine Conventional Energy<br>Contracting Program      | SOE   | State-Owned Enterprises                        |
| PCO     | Pollution Control Office                                   | SPEX  | Shell Philippines Exploration B.V.             |
| PD      | Presidential Decree  | SRC   | Securities Regulation Code                     |
| PECR    | Philippine Energy Contracting Round                        | TIMTA | Tax Incentives Management and Transparency Act |
| PEP     | Politically exposed persons                                | TRAIN | Tax Reform for Acceleration and Inclusion      |
| PFM     | Public Financial Management                                | TRT   | Technical review teams                         |
| EITI    | Extractive Industries Transparency<br>Initiative           | TSF   | Tailings Storage Facility                      |
| PLGU    | Provincial Local Government Unit                           | TWG   | Technical Working Group                        |
| PMDC    | Philippine Mining Development Corp.                        | UN    | United Nations                                 |
| PMRB    | Provincial/City Mining Regulatory<br>Board                 | WFP   | Work and Financial Plan                        |
| PNOC EC | Philippine National Oil Company<br>Exploration Corporation | WMT   | Wet metric ton                                 |
| POs     | People's Organizations                                     | WTF   | Washburn Tunnel Facility                       |
| PSA     | Philippine Statistics Authority                            |       |  |
| RA      | Republic Act   |       |  |
| RCA     | Residual Containment Area                                  |       |  |
| REC     | Review and Evaluation Committee                            |       |  |
| RO      | Regional Office  |       |  |
| SAG     | Sand and Gravel  |       |  |
| SAGF    | Special Account in the General Fund                        |       |  |
| SBN     | Senate Bill No.  |       |  |
| SC      | Service Contract   |       |  |
| SDMP    | Social Development and<br>Management Program               |       |  |



At PwC, our purpose is to build trust in society and solve important problems. We're a network of firms in 158 countries with more than 236,000 people who are committed to delivering quality in assurance, advisory and tax services. Find out more and tell us what matters to you by visiting us at www.pwc.com.

© 2017 Isla Lipana & Co. All rights reserved. PwC refers to the Philippine member firm, and may sometimes refer to the PwC network. Each member firm is a separate legal entity. Please see www.pwc.com/structure for further details.